## **APPENDIX 5.2-1**

RCH Group. Air Quality Technical Report for the Ontario International Airport Cargo Development Project. February 23, 2023.

# Air Quality Technical Report for the Ontario International Airport Cargo Development Project

#### **PREPARED BY:**

RCH Group
Contact: Mike Ratte, Senior Air Quality Scientist



#### **PREPARED FOR:**

Meridian Consultants, LLC 920 Hampshire Road, Suite A5 Westlake Village, CA 91361

February 23, 2023

## **Table of Contents**

| 1.0     | Introduction  | 1  |
|---------|---|----|
| 2.0     | Project Overview  | 3  |
| 3.0     | Analysis Methodology  | 10 |
| 4.0     | Existing Conditions   | 12 |
| 5.0     | Regulatory Context  | 15 |
| 6.0     | Thresholds of Significance  | 27 |
| 7.0     | Construction Emissions Inventory                                    | 29 |
| 8.0     | Operational Emissions Inventory                                     | 36 |
| 9.0     | Ambient Air Concentration Impacts                                   | 45 |
| 10.0    | Health Risk Assessment  | 57 |
| 11.0    | Greenhouse Gas Emissions  | 68 |
| 12.0    | Odor Impacts  | 80 |
| 13.0    | Cumulative Impacts  | 81 |
| 14.0    | Summary   | 82 |
| Attachi | ment A: Construction and Operational Air Emissions Inventory        |    |
| Attach  | ment B: Air Quality Dispersion Modeling Methodology and Assumptions |    |
| Attach  | ment C: Health Risk Assessment Methodology and Assumptions          |    |
| Attach  | ment D: Electronic Modeling Files                                   |    |

## **List of Tables**

| 1  | Air Quality Data Summary (2018 - 2020)  | 14 |
|----|---|----|
| 2  | State and National Criteria Air Pollutant Standards, Effects, and Sources                         | 16 |
| 3  | Mass Daily Emissions Thresholds (pounds)  | 27 |
| 4  | Ambient Air Quality Significance Thresholds for Criteria Pollutants                               | 28 |
| 5  | Estimated Construction Schedule – Phase 1   | 31 |
| 6  | Estimated Construction Equipment Usage – Phase 1  | 32 |
| 7  | Estimated Construction Schedule – Phase 2   | 33 |
| 8  | Estimated Construction Equipment Usage – Phase 2  | 34 |
| 9  | Estimated Maximum Daily Construction Emissions (pounds) – Phase 1                                 | 35 |
| 10 | Estimated Maximum Daily Construction Emissions (pounds) – Phase 2                                 | 35 |
| 11 | Estimated Annual Operational Emissions (tons) – Baseline  | 40 |
| 12 | Estimated Annual Operational Emissions (tons) – Without Project                                   | 40 |
| 13 | Estimated Annual Operational Emissions (tons) – With Project                                      | 41 |
| 14 | Estimated Daily Operational Emissions (pounds) – Phase 1 With Project Compared to Baseline        | 41 |
| 15 | Estimated Daily Operational Emissions (pounds) – Phase 2 With Project Compared to Baseline        | 42 |
| 16 | Estimated Daily Operational Emissions (pounds) – Phase 1 With Project Compared to Without Project | 43 |
| 17 | Estimated Daily Operational Emissions (pounds) – Phase 2 With Project Compared to Without Project | 43 |
| 18 | Estimated Concentration Impacts from Construction Activities – Phase 1                            | 48 |
| 19 | Estimated Concentration Impacts from Construction Activities – Phase 2                            | 48 |

| <ul> <li>Estimated Concentration Impacts from Operational Activities – Phase 2 With Pr to Baseline</li> <li>Estimated Concentration Impacts from Operational Activities – Phase 1 With Pr to Without Project</li> <li>Estimated Concentration Impacts from Operational Activities – Phase 2 With Pr to Without Project</li> </ul> | -               |         |
|---|-----------------|---------|
| to Without Project  Estimated Concentration Impacts from Operational Activities – Phase 2 With Pr   | 5               | <br>51  |
| ·   | •               | <br>54  |
|   | -               | ا<br>54 |
| 24 Estimated Health Impacts from Construction Activities  | 6               | 53      |
| 25 Estimated Health Impacts from Operational Activities – With Project Compared   | d to Baseline 6 | 54      |
| <ul> <li>Estimated Health Impacts from Operational Activities – With Project Compared</li> <li>Project</li> </ul>   |                 | 56      |
| 27 Estimated Construction Greenhouse Gas Emissions for the Proposed Project (m $CO_2e$ )  |                 | 77      |
| 28 Estimated Annual Operational GHG Emissions (metric tons of CO₂e) − Baseline  | 7               | 77      |
| 29 Estimated Annual Operational GHG Emissions (metric tons of CO <sub>2</sub> e) – Without F  | Project 7       | 77      |
| 30 Estimated Annual Operational GHG Emissions (metric tons of CO <sub>2</sub> e) – With Proj  | ject 7          | 78      |
| Estimated Annual Operational GHG Emissions (metric tons of CO <sub>2</sub> e) – With Proj<br>Baseline   | •               | o<br>79 |
| Estimated Annual Operational GHG Emissions (metric tons of CO₂e) − With Proj<br>Without Project   |                 | o<br>30 |
| List of Figures   |                 |         |
| 1 Project Location Map  |                 | 5       |
| 2 Project Site Plan   |                 | 6       |

#### 1.0 INTRODUCTION

This document presents the Air Quality Technical Report associated with the proposed Ontario International Airport (Airport or ONT) Cargo Development (Proposed Project, South Airport Cargo Center, or SACC) in Ontario, California.

To support the Ontario International Airport Cargo Development Environmental Impact Report (EIR), three analyses were conducted: construction and operational emissions inventories, dispersion modeling to support an ambient air quality standards analysis, and a health risk assessment (HRA). The emission inventories, ambient air quality standards analysis, and HRA results are presented. The potential air quality and health impacts that would result from construction and operation of the Proposed Project have been identified.

To evaluate the potential impacts of the change in air quality conditions that would result from the Proposed Project, the following conditions were analyzed:

- No Project
- With Project

Three timeframes will be evaluated:

- Baseline Condition (2021)<sup>1</sup>
- Phase 1 (2025)
- Phase 2 (2029)<sup>2</sup>

The Baseline Condition accounts for aviation activity levels that are historically representative of operations at ONT and, as such, has been "normalized" to eliminate short-term depressions in activity levels attributable to the COVID-19 pandemic. To more accurately represent historically consistent existing conditions at ONT, and to avoid a potentially misleading comparison of project impacts, the air quality and GHG emissions are described and compared using a hybrid of 2019 and 2020 operations. The Baseline Conditions air quality impacts were developed using calendar year 2019 aircraft operations with modifications to reflect increased cargo operations experienced during 2020 and continuing into 2021. The existing/base year fleet mix is a hybrid of 2019 and 2020 operations and was based on the ONT ANOMS radar data from 2019 and 2020, and FAA Traffic Flow TFMSC and OSPNET. Specifically, passenger air carriers, air taxi, and GA operations were obtained from the 2019 ANOMS data and the all-cargo operations were obtained from the 2020 ANOMS data. The military operations were obtained from the FAA TFMSC data. This approach serves to normalize operations to represent Baseline Conditions recognizing that the temporary reduction in passenger air carrier and air taxi operations, due to the COVID-19 pandemic, is not indicative of baseline/existing conditions at ONT.

<sup>2</sup> Operational conditions during Phase 2 include Proposed Project activities from both Phase 1 and 2.

The supporting information, methodology, and assumptions used in the construction air emissions inventory, operational air emissions inventory, air quality dispersion modeling, and health risk assessment (including supporting project data and assumptions) are provided in the following:

- Attachment A: Emissions Inventory and Dispersion Modeling Methodology and Assumptions
- Attachment B: Construction and Operational Air Emissions Inventory
- Attachment C: Health Risk Assessment Methodology and Assumptions

Air quality impacts were determined for United States Environmental Protection Agency (USEPA) criteria pollutants and their precursors such as carbon monoxide (CO), nitrogen dioxide (NO<sub>2</sub>), sulfur dioxide (SO<sub>2</sub>), particulate matter less than 10 micrometers (coarse particulate or PM<sub>10</sub>), and particulate matter less than 2.5 micrometers (fine particulate or PM<sub>2.5</sub>). The air quality analysis was developed based on the South Coast Air Quality Management District (SCAQMD) Modeling Guidance for AERMOD,<sup>3</sup> the USEPA *Guideline on Air Quality Models*,<sup>4</sup> and the SCAQMD *Air Quality Handbook*.<sup>5</sup> The air quality analyses were conducted to determine the air quality impacts, in terms of air emissions and ambient pollutant concentrations, using the significance levels identified by SCAQMD.<sup>6</sup>

The HRA focuses on impacts on existing residences, offsite workers, and other sensitive populations (including onsite workers within the passenger terminal and other areas within the Airport) from emissions of air toxics or toxic air contaminants (TAC)<sup>7</sup> such as diesel particulate matter (DPM)<sup>8</sup> emissions from construction equipment and haul trucks associated with the Proposed Project construction activities and other air toxics emissions during aircraft operations. The HRA was conducted to determine the health impacts, in terms of excess cancer risk and noncancer hazards, using the significance levels identified by

-

<sup>3</sup> South Coast Air Quality Management District, SCAQMD Modeling Guidance for AERMOD, <a href="https://www.aqmd.gov/home/air-quality/meteorological-data/modeling-guidance">https://www.aqmd.gov/home/air-quality/meteorological-data/modeling-guidance</a>

<sup>4</sup> United States Environmental Protection Agency, Guideline on Air Quality Models (Revised), 40 Code of Federal Regulations, Part 51, Appendix W, November 2005.

<sup>5</sup> South Coast Air Quality Management District, CEQA Air Quality Handbook, <a href="http://www.aqmd.gov/home/rules-compliance/cega/air-quality-analysis-handbook">http://www.aqmd.gov/home/rules-compliance/cega/air-quality-analysis-handbook</a>

<sup>6</sup> South Coast Air Quality Management District, SCAQMD Air Quality Significance Thresholds, April 2019, http://www.aqmd.gov/ceqa/hdbk.html.

<sup>7</sup> Toxic air contaminants (TAC) are a broad class of compounds known to cause morbidity or mortality. TAC are found in ambient air, especially in urban areas, and are caused by industry, agriculture, fuel combustion, and commercial operations (e.g., gasoline service stations, dry cleaners). TAC are typically found in low concentrations, even near their source (e.g., diesel particulate matter near a freeway). Because chronic exposure can result in adverse health effects, TAC are regulated at the regional, state, and Federal level.

<sup>8</sup> In 1998, the California Air Resources Board classified diesel particulate matter as a toxic air contaminant, citing its potential to cause cancer and other health problems. The United States Environmental Protection Agency concluded that long-term exposure to diesel engine exhaust is likely to pose a lung cancer hazard to humans and can also contribute to other acute and chronic health effects.

the SCAQMD.<sup>9</sup> The HRA was prepared based on the California Office of Environmental Health Hazard Assessment (OEHHA)'s *Air Toxics Hot Spots Program Guidance Manual for Preparation of Health Risk Assessments*<sup>10</sup> and SCAQMD's *Risk Assessment Procedures for Rule 1401, 1401.1* and *212.*<sup>11</sup>

#### 2.0 PROJECT OVERVIEW

The City of Ontario and San Bernardino County formed the Ontario International Airport Authority (OIAA) in August 2012 by enacting a Joint Powers Agreement. The OIAA provides overall direction for the ownership, management, operations, development, and marketing of Ontario International airport (ONT or Airport) for the benefit of the Southern California economy and the residents of the airport's four-county catchment area.

ONT is located in San Bernardino County, approximately 35 miles east of Downtown Los Angeles in the center of Southern California and is considered part of the Inland Empire. The Airport resides on 1,757 acres of land with an established airport elevation of 944 feet above mean sea level. ONT is within the South Coast Air Basin.

Facilities on the Airport include two passenger terminals, general aviation facilities, air freight buildings, parking lots, and numerous airport and aircraft maintenance and support services. ONT has two parallel runways that are oriented in the east-west direction, Runways 8L-26R and 8R-26L. There are also two commercial terminal aprons, a general aviation apron and two primary air cargo ramps. UPS facilities are located in the southeast quadrant of the Airport (with most of their facilities outside of and adjacent to Airport property) and FedEx facilities are in the northwest quadrant of the Airport.

The three primary runway use configurations at ONT are (1) West Flow (depart and arrive on Runways 26L and 26R), (2) East Flow (depart and arrive on Runways 8L and 8R), and (3) Contra Flow (depart Runways 8L and 8R and arrive Runways 26L and 26R). Contra Flow is an operational noise mitigation strategy to minimize noise over residential areas to the west of the Airport at night and thus occurs daily between 10:00 PM and 7:00 AM when weather and wind conditions allow. The use of Contra Flow at ONT provides for noise abatement.

<sup>9</sup> South Coast Air Quality Management District, SCAQMD Air Quality Significance Thresholds, April 2019, http://www.aqmd.gov/ceqa/hdbk.html

Office of Environmental Health Hazard Assessment, Air Toxics Hot Spots Program Guidance Manual for Preparation of Health Risk Assessments, February 2015, <a href="http://oehha.ca.gov/air/hot\_spots/hotspots2015.html">http://oehha.ca.gov/air/hot\_spots/hotspots2015.html</a>

<sup>11</sup> South Coast Air Quality Management District, Risk Assessment Procedures for Rule 1401, 1401.1 and 212, September 1, 2017, <a href="http://www.aqmd.gov/docs/default-source/permitting/rule-1401-risk-assessment/riskassessproc-v8-1.pdf?sfvrsn=12">http://www.aqmd.gov/docs/default-source/permitting/rule-1401-risk-assessment/riskassessproc-v8-1.pdf?sfvrsn=12</a>

The project site consists of approximately 97 acres located within the south-central portion of ONT. The proposed air cargo center, illustrated in **Figure 1: Project Location Map** and **Figure 2: Project Site Plan**, includes a Cargo Sorting Building, truckyard, parking facilities, aircraft parking apron improvements, ground service equipment (GSE) parking, and aviation support facilities. The Cargo Sorting Building, proposed north of East Avion Street, would contain a sorting facility and office spaces. The aircraft parking apron would surround the building to the west, north, and east. A ground-level visitor parking lot and truckyard are proposed on the south side of the cargo building, with access from East Avion Street. A parking garage for employees is proposed south of East Avion Street with a pedestrian bridge connecting the parking garage to the office building.

The Proposed Project would be implemented in two phases. Phase 1 construction would include the demolition of existing structures and site improvements in the Phase 1 area, site preparation, and construction of all proposed improvements on the eastern 60 acres of the Project site, including the Cargo Sorting Building, aircraft apron improvements, and parking garage. Phase 2 would occur on the western 30 acres of the Project Site and include the demolition of structures and site improvements in the Phase 2 area, site preparation, and construction of the remaining improvements, including the expansion of the Cargo Sorting Building and aircraft apron improvements.

The Proposed Project would include a 857,000-square-foot Cargo Sorting Building and office spaces. A 210,000 square-foot truckyard would be located between the Cargo Sorting Building and East Avion Street and service 150 truck trips per day at Phase 1 (plus 24 fuel truck trips per day) and 224 truck trips per day at Phase 2. The project would include 933 automobile parking stalls, including 900 employee stalls in a parking garage and 2,531 employee trips per day.

The Proposed Project would introduce new flights to the Airport. At its opening in 2025, the Proposed Project would operate 44 daily flights (22 arrivals and 22 departures) at the Airport (with an annual average of 38 flights per day). These flights would arrive and depart throughout the day, every day of the week. By 2029, 22 daily flights (11 arrivals and 11 departures) would be added (with an annual average of 18 flights per day). At the buildout of Phase 2, the Proposed Project would operate 66 daily flights (33 arrivals and 33 departures) (with an annual average of 56 flights per day).

Construction of Phase 1 is projected to start in March of 2023 and be completed in December of 2024. Construction of Phase 2 is estimated to begin in September of 2025 (demolition), December of 2026 (site preparation), and August of 2027 (building construction), with completion in August of 2028, and would become operational in January of 2029. Typically, construction activities would occur between 5 a.m. and 3 p.m. (ten hours per day), on Monday through Friday.

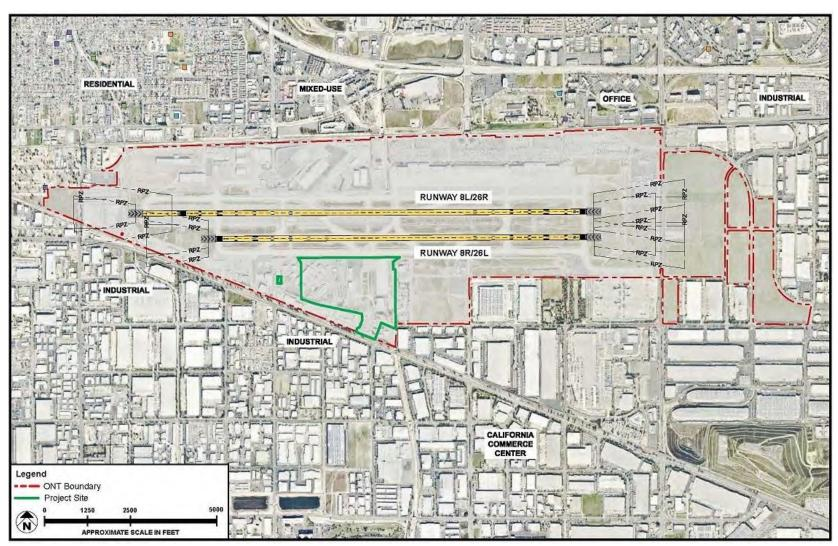


Figure 1
Project Location Map

Source: Meridian Consultants, February 2023

CARGO SORT FACILITY (PHASE 2) CARGO SORT FACILITY (PHASE 1)

Figure 2
Project Site Plan

Source: CHA, February 2023\_\_\_\_\_

The following project design feature (PDF) would be implemented during construction activities to reduce emissions and are quantified within the air quality analysis:

PDF AQ-1: The Applicant shall use equipment that meets the USEPA's Tier 4 emissions standards for offroad diesel-powered construction equipment with 50 horsepower (hp) or greater, for all phases of construction activity. To ensure that Tier 4 or the cleanest construction equipment available would be used during the Project's construction, the OIAA shall confirm that the Applicant includes this requirement in applicable bid documents, purchase orders, and contracts. Additionally, the OIAA shall confirm that the Applicant also requires periodic reporting and provision of written construction documents by construction contractor(s) and conducts regular inspections to the maximum extent feasible to ensure and enforce compliance.

This PDF results in the avoidance of 1.5 tons of VOC, 16.3 tons of  $NO_x$ , 0.8 tons of  $PM_{10}$ , and 0.7 tons of  $PM_{2.5}$  during the entire construction period.

PDF AQ-2: The Applicant shall conduct concrete/asphalt demolition on-site to reuse concrete/asphalt generated during construction. During Phase 1, demolition would involve removal of approximately 2,047,320 square feet of asphalt/concrete, which would be recycled within the project site and not require offsite haul truck trips (i.e., avoiding 2,616 haul truck trips). During Phase 2, demolition would involve removal of approximately 1,045,440 square feet of asphalt/concrete, which would be recycled within the project site and not require offsite haul truck trips (i.e., avoiding 910 haul truck trips).

This PDF results in the avoidance of 0.1 tons of CO and 0.2 tons of  $NO_x$  during the entire construction period.

The following PDFs would be implemented during operation to reduce emissions and are quantified within the air quality analysis:

PDF AQ-3: The Ground Support Equipment (GSE), including (but not limited to) aircraft tugs, baggage tugs, belt loaders, cargo loaders, forklifts, and ground power units, ramp support carts/vans, servicing aircrafts shall be electric by Phase 2.

This PDF results in the avoidance of 0.7 tons of VOC, 1.7 tons of CO, 1.6 tons of NO<sub>x</sub>, and 0.1 tons of PM<sub>10</sub> and PM<sub>2.5</sub> compared to the use of diesel fueled ground support equipment.

PDF AQ-4: A portion of the proposed Project's aircraft fleet shall include electric cargo aircraft. (See Table 3.4 in Section 3.0: Project Description.)

This PDF results in the avoidance of 3.8 tons of VOC, 23.0 tons of CO, 25.5 tons of  $NO_x$ , and 0.2 tons of  $PM_{10}$  and  $PM_{2.5}$  compared to the use of jet-fueled aircraft similar to the project fleet.

**PDF AQ-5:** All new aircraft parking positions shall be equipped with ground power and preconditioned air, therefore reducing the need to operate auxiliary power units.

This PDF results in the avoidance of 0.2 tons of VOC, 2.7 tons of CO, 3.3 tons of NO<sub>x</sub>, and 0.5 tons of PM<sub>10</sub> and PM<sub>2.5</sub> compared to without the gate infrastructure.

**PDF AQ-6:** The Applicant shall conduct maintenance and/or testing on each of the seven standby generators on separate days to limit daily emissions from maintenance/testing activities.

This PDF results in the avoidance of 13.5 pounds of VOC, 185 pounds of CO, 35.5 pounds of NO<sub>x</sub>, and 2.1 pounds of PM<sub>10</sub> and PM<sub>2.5</sub> when compared to testing all seven generators on the same day.

Moreover, additional PDFs not quantified within the air quality analysis include:

PDF AQ-7: The Air Cargo Sort Building shall meet Leadership in Energy and Environmental Design (LEED) certification standards, shall include enhanced building automation systems, and shall utilize advanced low energy HVAC systems.

PDF AQ-8: The visitor parking lot shall include 29 parking stalls, 6 of which shall have access to electric charging points. The employee parking structure shall include 932 parking stalls, 300 of which shall have access to electric charging points.

It should be noted that, over time new technologies or systems will emerge, or will become more costeffective or user-friendly, which will further reduce the reliance upon nonrenewable natural resources. For example, future implementation of the Clean Fuel Standard and the Renewable Portfolio Standard are expected to decrease the use of nonrenewable fossil fuels. Similarly, efforts made by the FAA and SFO to increase usage of alternative jet fuels are expected to occur during the lifetime of the Proposed Project.

As discussed above, air quality emissions from construction would not result in any significant impacts. However, the Proposed Project's operational emissions during Phase 1 and Phase 2 would exceed SCAQMD significance thresholds for CO, VOC,  $NO_x$  and  $SO_2$  (Phase 2 only), primarily due to aircraft, followed by employee vehicles, delivery trucks, and emergency generators. There are no feasible

mitigation measures that would reduce operational emissions to below significant thresholds. However, the Proposed Project would incorporate the following mitigation measures to reduce air quality emissions:

While not quantifiable, the following mitigation measures would reduce air quality emissions during construction.

- MM AQ-1: The Applicant shall require that construction vendors, contractors, and/or haul truck operators commit to using 2010 model year trucks (e.g., material delivery trucks and soil import/export with a gross vehicle weight rating of at least 14,001 pounds), that meet CARB's 2010 engine emissions standards or newer, cleaner trucks. The OIAA shall confirm that the Applicant includes this requirement in applicable bid documents, purchase orders, and contracts. Operators shall maintain records of all trucks associated with Project construction to document that each truck used meets these emission standards and make the records available for inspection.
- MM AQ-2: The Applicant shall require that construction equipment such as concrete/industrial saws, pumps, aerial lifts, light stands, air compressors, and forklifts be electric or alternative-fueled (i.e., non-diesel), where feasible. Pole power shall be utilized at the earliest feasible point in time and shall be used to the maximum extent feasible in lieu of generators.
- MM AQ-3: The Applicant shall support and encourage ridesharing and transit incentives for the construction crew by providing crews with the resources needed to organize rideshares, such as bulletin boards or email announcements. The Applicant shall also partially subsidize transit fares or passes for the construction crew members who can feasibly use transit. The Applicant shall set a goal to achieve ten percent total construction worker participation in ridesharing programs and transit use.

While not quantifiable, the following mitigation measures as well as mitigation measures **TRANS-1** through **TRANS-5** in Section 5.12, Transportation of this Draft EIR would reduce air quality emissions during operation.

- MM AQ-4: The Applicant shall require, in addition to the GSE noted within PDF AQ-3, all other onsite cargo-handling equipment, such as yard trucks, holsters, yard goats, pallet jacks, and similar equipment, to be electric, with the necessary electrical charging stations provided.
- MM AQ-5: The Applicant shall require, where feasible, the use of zero-emission Project-related delivery trucks as part of business operations beginning in 2025 (within at least 25 percent of the Project fleet).

The Applicant also shall require, where feasible, the use of zero-emission Project-related delivery trucks as part of the business operations beginning in 2029 (within at least 50 percent of the Project fleet).

MM AQ-6: The Applicant shall include in the design requirements for the Project that a cool roof be installed at the parking structure to reduce energy use and urban heat island effects. This requirement shall not apply if solar panels are installed on the parking structure.

**MM AQ-7:** The Applicant shall encourage the use of single engine taxi operations for Project aircraft.

#### 3.0 ANALYSIS METHODOLGY

Regulatory models used to estimate air quality and health impacts from construction and operations include:

- California Air Pollution Officers Association (CAPCOA) CalEEMod (California Emissions Estimator Model Version 2020.4.0)<sup>12</sup> land use emissions model estimates emissions due to demolition and construction activities and operations for land use development. A newer version of CalEEMod, Version 2022 was fully released in December 22 of 2022. CalEEMod Version 2020 was used for the air quality analysis, as it was the available model version on issue of the Notice of Preparation.
- California Air Resources Board's (CARB) EMFAC<sup>13</sup>emissions inventory model. EMFAC is the latest
  emission inventory model that calculates emission inventories and emission rates for motor vehicles
  operating on roads in California. This model reflects CARB's current understanding of how vehicles
  travel and how much they emit. EMFAC can be used to show how California motor vehicle emissions
  have changed over time and are projected to change in the future.
- CARB OFFROAD<sup>14</sup> emissions inventory model. OFFROAD is the latest emission inventory model that calculates emission inventories and emission rates for off-road equipment such as loaders, excavators, and off-road haul trucks operating in California. This model reflects CARB's current understanding of how equipment operates and how much they emit. OFFROAD can be used to show how California off-road equipment emissions have changed over time and are projected to change in the future.

<sup>12</sup> California Air Pollution Officers Association, *California Emissions Estimator Model User's Guide*, May 2021, http://www.aqmd.gov/docs/default-source/caleemod/user-guide-2021/01 user-39-s-guide2020-4-0.pdf?sfvrsn=6

California Air Resources Board, EMFAC2021 User's Guide, January 15, 2021, <a href="https://ww2.arb.ca.gov/sites/default/files/2021-01/EMFAC202x Users Guide 01112021 final.pdf">https://ww2.arb.ca.gov/sites/default/files/2021-01/EMFAC202x Users Guide 01112021 final.pdf</a>

<sup>14</sup> California Air Resources Board, OFFROAD Instructions, http://www.arb.ca.gov/msprog/ordiesel/info\_1085/oei\_write\_up.pdf

• United States Environmental Protection Agency (USEPA) AP-42, Compilation of Air Pollutant Emission Factors, has been published since 1972 as the primary compilation of USEPA's emission factor information. It contains emission factors and process information for more than 200 air pollution source categories. A source category is a specific industry sector or group of similar emitting sources. The emission factors have been developed and compiled from source test data, material balance studies, and engineering estimates. Fugitive dust emissions from project onsite asphalt/concrete recycling were based on AP-42.

FAA's Aviation Environmental Design Tool (AEDT, Version 3d) was used to prepare airport operational emission estimates for aircraft, auxiliary power units (APU), GSE, and stationary sources. <sup>16</sup> <sup>17</sup> Since the Notice of Preparation, the FAA released an updated version of AEDT (Version 3e, released May 9 of 2022). A review of the new features of Version 3e indicates that the updated model would not provide aircraft air quality results that would differ greatly from those derived using Version 3d. AEDT uses airport-specific information and aircraft fleet databases. The aircraft fleet database contains more than 3,000 aircraft (airframe and engine combinations).

• American Meteorological Society/USEPA Regulatory Model (AERMOD). AERMOD (Version 21112, released April 22 of 2021) is an atmospheric dispersion model which can simulate point, area, volume, and line emissions sources and has the capability to include simple, intermediate, and complex terrain along with meteorological conditions and multiple receptor locations. <sup>18</sup> <sup>19</sup> AERMOD is commonly executed to yield 1-hour maximum and annual average concentrations (in parts per million or ppm and micrograms per cubic meter or μg/m³) at each receptor. AERMOD is used to estimate air concentrations at nearby receptors resulting from the activities associated with an air emission source. Plot files from AERMOD using unitized emissions (one gram per second) for each air toxics source category were imported into CARB's Hotspots Analysis and Reporting Program (HARP), Risk Assessment Standalone Tool (RAST, Version 22118). Using the AERMOD plot files and the emissions

\_

<sup>&</sup>lt;sup>15</sup> US Environmental Protection Agency, AP 42, Compilation of Air Pollutant Emission Factors, Fifth Edition, Volume I, https://www.epa.gov/air-emissions-factors-and-quantification/ap-42-compilation-air-emissions-factors

<sup>16</sup> Federal Aviation Administration, Aviation Environmental Design Tool (AEDT) User's Manual, March 29, 2021, https://aedt.faa.gov/Documents/AEDT3d UserManual.pdf

Federal Aviation Administration, Aviation Environmental Design Tool (AEDT) Version 3d Technical Manual, https://aedt.faa.gov/3d\_information.aspx

<sup>18</sup> United States Environmental Protection Agency Preferred/Recommended Models, AERMOD Modeling System, <a href="https://www.epa.gov/scram/air-quality-dispersion-modeling-preferred-and-recommended-models#aermod">https://www.epa.gov/scram/air-quality-dispersion-modeling-preferred-and-recommended-models#aermod</a>

<sup>19</sup> Title 40 CFR Part 51, Revision to the Guideline on Air Quality Models: Adoption of a Preferred General Purpose (Flat and Complex Terrain) Dispersion Model and Other Revisions; Final Rule.

inventory, the ADMRT calculates ground-level concentrations of air toxics.<sup>20</sup> For this analysis, HARP2 equations and calculation methods were used to address project-specific impacts.

#### 4.0 EXISTING CONDITIONS

The Proposed Project is in San Bernardino County within the South Coast Air Basin (SCAB or Basin). The Basin is bounded by the Pacific Ocean to the west and the San Gabriel, San Bernardino, and San Jacinto Mountains to the north and east. The Basin includes all of Orange County and the non-desert portions of Los Angeles, Riverside, and San Bernardino counties.

## **Regional Meteorology**

Air quality is affected by the rate, amount, and location of pollutant emissions and the associated meteorological conditions that influence pollutant movement and dispersal. Atmospheric conditions, including wind speed, wind direction, stability, and air temperature, in combination with local surface topography (i.e., geographic features such as mountains, valleys, and Pacific Ocean), determine the effect of air pollutant emissions on local air quality.

In general, Southern California has a warm, dry Mediterranean climate; hot in the summer and mild in the winter. Temperatures are cooler near the coast and hotter near inland areas. Most of the precipitation occurs as rain during the winter months, although rain showers are common during the summer in higher-elevation desert areas. Average annual precipitation is approximately 19 inches and temperatures reach 90 degrees Fahrenheit 100 days of the year on average. August daily highs average 95 degrees while daily lows average 64 degrees Fahrenheit. January typically exhibits average daily highs of 68 degrees and average daily lows of 43 degrees Fahrenheit. The predominant wind directions are either out of the southwest or northeast. Gusts greater than 15 miles per hour occur infrequently, approximately two percent of the time.

Basin climate increases the potential to create air pollution problems. Air quality within the Basin generally rates from fair to poor. Sinking or subsiding air from the Pacific High-Pressure System creates a temperature inversion (known as a subsidence inversion), which acts as a lid to vertical movement of air masses and dispersion of pollutants. The lower bound of this inversion at any given time is known as the "mixing height." Restricted maximum mixing heights are 3,500 feet above sea level or less. Weak summertime pressure gradients suppress winds and further limit horizontal dispersion of pollutants in the mixed layer below the subsidence inversion. Poorly dispersed anthropogenic (human-made) emissions, combined with strong sunshine, lead to photochemical reactions that create ozone (O<sub>3</sub>) in this surface

<sup>20</sup> California Air Resources Board, HARP Risk Assessment Standalone Tool, Released April 28, 2022, <a href="https://ww2.arb.ca.gov/resources/documents/harp-risk-assessment-standalone-tool">https://ww2.arb.ca.gov/resources/documents/harp-risk-assessment-standalone-tool</a>

layer. Daytime onshore air flow (i.e., sea breeze) and nighttime offshore flow (i.e., land breeze) are quite common in Southern California. The sea breeze helps to moderate daytime temperatures and leads to air pollutants being blown out to sea at night and returning to land the following day. A mixing height of 2,402 feet was used for the air quality analysis.<sup>21</sup>

### **Sensitive Receptors**

Land uses such as schools, children's daycare centers, hospitals, and convalescent homes are considered to be more sensitive than the general public to poor air quality because the population groups associated with these uses have increased susceptibility to respiratory distress. Persons engaged in strenuous work or exercise also have increased sensitivity to poor air quality. The CARB and SCAQMD has identified the following people as most likely to be affected by air pollution: children less than 14 years of age, the elderly over 65 years of age, athletes, and those with cardiovascular and chronic respiratory diseases. These groups are classified as sensitive population groups.

Residential areas are considered more sensitive to air quality conditions than commercial and industrial areas because people generally spend longer periods of time at their residences, resulting in greater exposure to ambient air quality conditions. Recreational uses are also considered sensitive, due to the greater exposure to ambient air quality conditions and because the presence of pollution detracts from the recreational experience. Offsite workers are also considered sensitive receptors by the SCAQMD.

#### **Local Air Quality**

The SCAQMD maintains a network of monitoring stations within the Air Basin that monitor air quality and compliance with applicable ambient standards. The nearest air monitoring station which measures CO,  $NO_2$ , and  $PM_{10}$  is located at 1350 San Bernardino Road in Upland (Northwest San Bernardino Valley, Station # 5175), four miles to the north of the project site. The nearest air monitoring station which measures  $SO_2$  and  $PM_{2.5}$  is located at 14360 Arrow Boulevard in Fontana (Central San Bernardino Valley 1, Station # 5197), seven miles to the northeast of the project site.

<sup>21 2016</sup> AQMP Draft Aircraft Emissions Inventory for South Coast Air Quality Management District, August 2016, https://www.aqmd.gov/home/air-quality/clean-air-plans/air-quality-mgt-plan/final-2016-aqmp

Table 1: Air Quality Data Summary summarizes the most recent three years of data (2018 through 2020) from the nearby air monitoring stations; reported in parts per million (ppm) or micrograms per cubic meter ( $\mu$ g/m³). The ozone standard was exceeded in 2018, 2019, and 2020. The State annual PM<sub>10</sub> standard was exceeded in 2018, 2019, and 2020 and the State 24-hour PM<sub>10</sub> standard was exceeded in 2018, 2019, and 2020. CO, NO<sub>2</sub>, and PM<sub>2.5</sub> standards were not exceeded during 2018, 2019, and 2020. As of July of 2022, the CARB had not published air monitoring results for 2021.

Table 1
Air Quality Data Summary (2018 - 2020)

|                                   | Monitoring Data by Year |             |             |             |  |  |
|-----------------------------------|-------------------------|-------------|-------------|-------------|--|--|
| Pollutant                         | Standard                | 2018        | 2019        | 2020        |  |  |
| Ozone                             |                         |             |             |             |  |  |
| Highest 1-Hour Average (ppm)      | 0.09                    | 0.141       | 0.131       | 0.158       |  |  |
| Days over State Standard          | _                       | 38          | 41          | 82          |  |  |
| Highest 8-Hour Average (ppm)      | 0.070                   | 0.111/0.106 | 0.109/0.097 | 0.123/0.116 |  |  |
| Days over State/National Standard | _                       | 52          | 67          | 114         |  |  |
| Nitrogen Dioxide                  |                         |             |             |             |  |  |
| Highest 1-Hour Average (ppm)      | 0.180/0.100             | 0.063/0.056 | 0.076/0.058 | 0.066/0.058 |  |  |
| Days over State Standard          | _                       | 0           | 0           | 0           |  |  |
| Annual Average (ppm)              | 0.030/0.053             | 0.018       | 0.017       | 0.019       |  |  |
| Carbon Monoxide                   |                         |             |             |             |  |  |
| Highest 1-Hour Average (ppm)      | 20.0                    | 1.9         | 2.7         | 1.5         |  |  |
| Days over State Standard          | _                       | 0           | 0           | 0           |  |  |
| Highest 8-Hour Average (ppm)      | 9.0                     | 1.2         | 1.1         | 1.1         |  |  |
| Days over State Standard          | _                       | 0           | 0           | 0           |  |  |
| Particulate Matter (PM10)         |                         |             |             |             |  |  |
| Highest 24-Hour Average (μg/m³)   | 50/150                  | 73          | 125         | 63          |  |  |
| Days over State Standard          | _                       | 14          | 7           | 12          |  |  |
| Days over National Standard       |                         | 0           | 0           | 0           |  |  |
| State Annual Average (μg/m³)      | 20                      | 34.1        | 34.8        | 30.5        |  |  |
| Particulate Matter (PM2.5)        |                         |             |             |             |  |  |
| Highest 24-Hour Average (μg/m³)   | 35                      | 29.2/26.8   | 46.5/29.7   | 46.1/27.4   |  |  |
| Days over National Standard       | _                       | 0           | 0           | 0           |  |  |
| State Annual Average (μg/m³)      | 12                      | 14.3        | 12.7        | 14.4        |  |  |

Notes: Values in  ${\it bold}$  are in excess of at least one applicable standard.

Generally, State and national standards are not to be exceeded more than once per year.

 $ppm = parts per million; \mu g/m^3 = micrograms per cubic meter.$ 

 $PM_{10}$  is not measured every day of the year. Number of estimated days over the standard is based on 365 days per year.

Source: South Coast Air Quality Management District, Annual Air Quality Summaries, <a href="http://www.aqmd.qov/home/air-quality/air-quality-data-studies/historical-data-by-year">http://www.aqmd.qov/home/air-quality/air-quality-data-studies/historical-data-by-year</a>

The air monitoring data from 2018 through 2020 indicates as follows:

- CO: No exceedances of federal or state standards (1-hour and 8-hour).
- Ozone: On average between 2018 and 2020, the 2015 federal and state 8-hour standard is exceeded 20 percent of the time (14 to 31 percent). On average between 2018 and 2020, the state 1-hour standard is exceeded 13 percent of the time (7 to 22 percent). Exceedances of all ozone standards more than doubled in 2020 as compared to 2018 and 2019 (likely due to the extensive wildfires in San Bernardino and neighboring counties in 2020).
- NO<sub>2</sub>: Exceedance of federal 1-hour standard (100 ppb) in 2020 and exceedance of state annual standard (30 ppb) in 2018.
- PM<sub>10</sub>: No exceedances of the federal 24-hour standard. Exceedance of state annual standard (20 μg/m³) each year and minimal exceedances of the state 24-hour standard each year.
- PM<sub>2.5</sub>: Minimal exceedance of the federal 24-hour standard (35  $\mu$ g/m³), and exceedance of the federal and state annual standard (12  $\mu$ g/m³) each year.

#### 5.0 REGULATORY CONTEXT

United States Environmental Protection Agency (USEPA) has established the National Ambient Air Quality Standards (NAAQS) under the Clean Air Act (CAA) for six common air pollutants known as "criteria pollutants." These air pollutants consist of CO, NO<sub>2</sub>, ozone (O<sub>3</sub>), particulate matter (PM<sub>10</sub> and PM<sub>2.5</sub>), SO<sub>2</sub>, and lead (Pb). An ambient air quality standard establishes the concentration above which the pollutant is known to cause adverse health effects to sensitive groups within the population such as children and the elderly. Ambient air quality standards are classified as either "primary" or "secondary" standards. Primary standards define levels of air quality, including an adequate margin of safety, necessary to protect public health. Secondary ambient air quality standards define levels of air quality necessary to protect the public welfare from any known or anticipated adverse effects of a pollutant. The ambient air quality standards are shown in **Table 2: State and National Criteria Air Pollutant Standards**, **Effects**, and **Sources**.

<sup>22</sup> United States Environmental Protection Agency, Six Common Air Pollutants, https://www.epa.gov/criteria-air-pollutants

Table 2
State and National Criteria Air Pollutant Standards, Effects, and Sources

|  | Averaging                             | State                          | National                                      |   |  |
|--|---------------------------------------|--------------------------------|---|---|--|
| Pollutant  | Time                                  | Standard                       | Standard                                      | Pollutant Health and Atmospheric Effects  | Major Pollutant Sources  |
| Ozone  | 1 Hour<br>8 Hour                      | 0.09 ppm<br>0.07 ppm           | _<br>0.070 ppm                                | High concentrations can directly affect lungs, causing irritation. Long—term exposure may cause damage to lung tissue.  | Formed when reactive organic gases and nitrogen oxides react in the presence of sunlight. Major sources include on–road motor vehicles, solvent evaporation, and commercial / industrial mobile equipment.                         |
| Carbon<br>Monoxide<br>(CO)                                 | 1 Hour<br>8 Hour                      | 20 ppm<br>9.0 ppm              | 35 ppm<br>9.0 ppm                             | Classified as a chemical asphyxiant, carbon monoxide interferes with the transfer of fresh oxygen to the blood and deprives sensitive tissues of oxygen.                      | Internal combustion engines, primarily gasoline–powered motor vehicles.  |
| Nitrogen<br>Dioxide<br>(NO₂)                               | 1 Hour<br>Annual                      | 0.18 ppm<br>0.03 ppm           | 0.10 ppm<br>0.053 ppm                         | Irritating to eyes and respiratory tract. Colors atmosphere reddish-brown.  | Motor vehicles, petroleum–refining operations, industrial sources, aircraft, ships, and railroads.   |
| Sulfur<br>Dioxide<br>(SO <sub>2</sub> )                    | 1 Hour<br>3 Hour<br>24 Hour<br>Annual | 0.25 ppm<br>-<br>0.04 ppm<br>- | 0.075 ppm<br>0.5 ppm<br>0.14 ppm<br>0.030 ppm | Irritates upper respiratory tract; injurious to lung tissue. Can yellow the leaves of plants, destructive to marble, iron, and steel. Limits visibility and reduces sunlight. | Fuel combustion, chemical plants, sulfur recovery plants, and metal processing.  |
| Respirable<br>Particulate<br>Matter<br>(PM <sub>10</sub> ) | 24 Hour<br>Annual                     | 50 μg/m³<br>20 μg/m³           | 150 μg/m³<br>–                                | May irritate eyes and respiratory tract, decreases in lung capacity, cancer and increased mortality. Produces haze and limits visibility.                                     | Dust and fume–producing industrial and agricultural operations, combustion, atmospheric photochemical reactions, and natural activities (e.g., wind–raised dust and ocean sprays).   |
| Fine<br>Particulate<br>Matter<br>(PM <sub>2.5</sub> )      | 24 Hour<br>Annual                     | –<br>12 μg/m³                  | 35.0 μg/m³<br>12.0 μg/m³                      | Increases respiratory disease, lung damage, cancer, and premature death. Reduces visibility and results in surface soiling.   | Fuel combustion in motor vehicles, equipment, and industrial sources; residential and agricultural burning; Also, formed from photochemical reactions of other pollutants, including nitrogen oxides, sulfur oxides, and organics. |
| Lead (Pb)  | Month<br>Rolling 3<br>Month           | 1.5 μg/m³<br>–                 | –<br>0.15 μg/m³                               | Disturbs gastrointestinal system, and causes anemia, kidney disease, and neuromuscular and neurological dysfunction.  | Present sources: lead smelters, battery manufacturing & recycling facilities. Past source: combustion of leaded gasoline.  |

Source: Air Quality Standards, <a href="https://ww2.arb.ca.gov/resources/background-air-quality-standards">https://ww2.arb.ca.gov/resources/background-air-quality-standards</a>

Under the federal CAA, USEPA designates air basins where NAAQS are exceeded as "nonattainment" areas. If standards are met, the area is designated as an "attainment" area. If there are inadequate or inconclusive data to make a definitive attainment designation, they are considered "unclassified." Areas where air pollution levels persistently exceed the State or national ambient air quality standards are designated "nonattainment." Federal nonattainment areas are further designated as marginal, moderate, serious, severe, or extreme as a function of deviation from standards. The South Coast Air Basin portion of San Bernardino County is in nonattainment status for the federal ozone and PM<sub>2.5</sub>; and in attainment for the federal CO, lead, NO<sub>2</sub>, SO<sub>2</sub>, and PM<sub>10</sub>.<sup>23</sup>

CARB manages air quality, regulates mobile emissions sources, and oversees the activities of county and regional Air Pollution Control Districts and Air Quality Management Districts. CARB regulates local air quality indirectly by establishing State ambient air quality standards and vehicle emissions and fuel standards; and by conducting research, as well as planning and coordinating activities. California has adopted ambient standards (known as California Ambient Air Quality Standards or CAAQS) that are more stringent than the federal standards for some criteria air pollutants. Under the California Clean Air Act patterned after the CAA, areas have been designated as attainment or nonattainment with respect to the State standards. The South Coast Air Basin portion of San Bernardino County is in nonattainment status for the State ozone, PM<sub>10</sub>, and PM<sub>2.5</sub>; and is in attainment status for CO, NO<sub>2</sub>, and SO<sub>2</sub>.<sup>24, 25</sup>

The SCAQMD has jurisdiction over an area of approximately 10,743 square miles. The South Coast Air Basin is a sub-region of the SCAQMD jurisdiction. While air quality in this area has improved, the Basin requires continued diligence to meet air quality standards. The SCAQMD has adopted a series of Air Quality Management Plans to meet the CAAQS and NAAQS. These plans require control technology for existing sources, control programs for area sources and indirect sources, a SCAQMD permitting system designed to allow no net increase in emissions from any new or modified permitted emission sources and transportation control measures.

On March 3, 2017, the SCAQMD adopted the 2016 Air Quality Management Plan (AQMP) which includes strategies and measures needed to meet the CAAQS and NAAQS. The AQMP demonstrates attainment of the ozone CAAQS and NAAQS as well as the latest PM<sub>2.5</sub> standards.<sup>26</sup> The SCAQMD also adopts rules and

\_

<sup>23</sup> United States Environmental Protection Agency, The Green Book Nonattainment Areas for Criteria Pollutants, https://www.epa.gov/green-book

<sup>24</sup> California Air Resources Board, Area Designations Maps/State and National, http://www.arb.ca.gov/desig/adm/adm.htm

<sup>25</sup> South Coast Air Quality Management District, NAAQS and CAAQS Attainment Status for the South Coast Air Basin, February 2016, <a href="http://www.aqmd.gov/docs/default-source/clean-air-plans/air-quality-management-plans/naaqs-caaqs-feb2016.pdf">http://www.aqmd.gov/docs/default-source/clean-air-plans/air-quality-management-plans/naaqs-caaqs-feb2016.pdf</a>

<sup>26</sup> South Coast Air Quality Management District, 2016 Air Quality Management Plan, March 1, 2017, http://www.aqmd.gov/home/air-quality/clean-air-plans/air-quality-mgt-plan

regulations to implement portions of the AQMP. The 2016 AQMP is the applicable State Implementation Plan. On October 1, 2015, the USEPA strengthened the NAAQS for ground-level ozone, lowering the primary and secondary ozone standard levels to 70 ppb. The South Coast Air Basin is classified as an "extreme" nonattainment area and the Coachella Valley is classified as a "severe-15" nonattainment area for the 2015 Ozone NAAQS. In May of 2022, the SCAQMD released the Draft 2022 AQMP to address the requirements for meeting this standard. In October of 2022, the SCAQMD released the Revised Draft 2022 AQMP.

In 2019, the Airport developed a voluntary Air Quality Improvement Plan (AQIP)<sup>27</sup> as part of a collaborative effort between SCAQMD and other airports in the South Coast Air Basin to minimize and reduce emissions from mobile source activities at the Airport. The AQIP was developed to address a measure presented in the 2016 AQMP, Facility- Based Measure for Mobile Sources Measure for the Emissions Reductions at Commercial Airports (MOB-04). MOB-04 requires Basin airports to reduce non-aircraft emission sources at their facilities. The Airport's AQIP identifies efforts related to MOB-04 and programs to address air quality at the Airport. As it relates to construction projects, the AQIP includes a Construction Equipment Policy (RM7), which requires contractors under contract with OIAA to utilize Tier 4 Final construction equipment. Use of Tier 4 Final construction equipment would result in a reduction in NOx and PM emissions from construction activities.

In December 2019, SCAQMD and the Airport signed a Memorandum of Understanding (MOU) which outlines how the Airport will quantify NOx emission reductions through implementation measures outlined in ONT's AQIP.

SCAQMD adopts rules and regulations to implement portions of the AQMP. For the Proposed Project, the relevant SCAQMD rules and regulations include:

- Rules 201 and 203 (Permits to Construct and Operate): These rules require that owners of applicable
  construction or operation equipment obtain written permits from the SCAQMD prior to construction
  and operation.
- Rule 402 (Nuisance): This rule states that a person shall not discharge from any source whatsoever such quantities of air contaminants or other material which cause injury, detriment, nuisance, or annoyance to any considerable number of persons or to the public, or which endanger the comfort,

\_

<sup>27</sup> Alta Environmental, Air Quality Improvement Plan, Ontario International Airport, September 17, 2019, https://www.aqmd.gov/docs/default-source/clean-air-plans/air-quality-management-plans/facility-based-mobile-source-measures/draft-aqip-ont.pdf?sfvrsn=7

repose, health or safety of any such persons or the public, or which cause, or have a natural tendency to cause, injury or damage to business or property.

- Rule 403 (Fugitive Dust): This rule requires fugitive dust sources to implement Best Available Control Measures for all sources, and all forms of visible particulate matter are prohibited from crossing any property line. SCAQMD Rule 403 is intended to reduce PM<sub>10</sub> emissions from any transportation, handling, construction, or storage activity that has the potential to generate fugitive dust. A fugitive dust control program pursuant to the provisions of SCAQMD Rules 402 and 403 shall be implemented. This program shall include, but not be limited to the following:
  - Prior to start of the initial on-site construction, the City Engineer shall confirm that the proposed construction plan follows SCAQMD Rule 403, and fugitive dust shall be controlled by the applicable best available control measures listed in Table 1 of Rule 403.
  - Water or a stabilizing agent shall be applied at least three times daily, preferably in the midmorning, afternoon, and after work is done for the day, to exposed surfaces including graded and disturbed areas in enough quantity to prevent generation of dust plumes.
  - Track-out shall not extend 25 feet or more from an active operation and track-out shall be removed at the conclusion of each workday. The contractor shall use a gravel apron, 25 feet long by road width, or a pipe-grid track-out control device to reduce mud/dirt track-out from active operations and unpaved truck exit routes.
  - A wheel washing system shall be installed and used to remove bulk material from tires and vehicle undercarriages before vehicles exit the project alignment.
  - All trucks hauling dirt, sand, soil, or other loose materials are to be covered (e.g., with fabric tarps or other enclosures that would reduce fugitive dust emissions) and maintain a freeboard height of 12 inches, in accordance with California Vehicle Code Section 23114 (freeboard means vertical space between the top of the load and top of the trailer).
  - Traffic speeds on unpaved roads shall be limited to 15 miles per hour.
  - o Operations on unpaved surfaces shall be suspended when winds exceed 25 miles per hour.
  - On-site stockpiles shall be covered or watered at least twice per day.
  - A publicly visible sign shall be posted with the telephone number and person to contact at the
     City of Ontario regarding dust complaints. This person shall respond and take corrective action

within 24 hours. The SCAQMD's phone number shall also be visible to ensure compliance with applicable regulations.

- Rule 1110.2 (Emissions from Gaseous- and Liquid-Fueled Engines): This rule was adopted to reduce NO<sub>x</sub>, VOC, and CO emissions from stationary and portable engines over 50 horsepower, including standby generators. All standby generators used for Project operations would be selected from the SCAQMD certified generators list and meet applicable federal standards for diesel emissions. For after-treatment of engine exhaust air, a diesel particulate filter shall be provided to meet the emission level requirements of SCAQMD.
- Rule 1113 (Architectural Coatings): This rule requires manufacturers, distributors, and end-users of architectural and industrial maintenance coatings to reduce volatile organic compounds (VOC) emissions from the use of these coatings, primarily by placing limits on the VOC content of various coating categories. Per Rule 1113 no person shall apply or solicit the application of any architectural coating within the SCAQMD with VOC content in excess of the values specified in a table incorporated in Rule 1113. All paints shall be applied using either high-volume low-pressure spray equipment or by hand application.
- Rule 2202 (Employee Commute Reduction Program Guidelines): This rule is designed to assist employers in understanding the development and implementation requirements of the Employee Commute Reduction Program (ECRP) at their worksites. The ECRP focuses on reducing work related vehicle trips and vehicle miles traveled to a worksite with the purpose of achieving and maintaining the employers' designated average vehicle ridership targets.
- Rule 2305 (Warehouse Indirect Source Rule): In May of 2021, SCAQMD adopted Rule 2305 to reduce emissions associated with warehouses and mobile sources attracted to warehouses. This rule applies to all existing and proposed warehouses over 100,000 square feet located in SCAQMD. Rule 2305 requires warehouse operators to track annual vehicle miles traveled associated with truck trips to and from the warehouse. These trip miles are used to calculate the warehouses' WAIRE (Warehouse Actions and Investments to Reduce Emissions) Points Compliance Obligation. WAIRE Points are earned based on emission reduction measures and warehouse operators are required to submit an annual WAIRE Report which includes truck trip data and emission reduction measures. Reduction strategies listed in the WAIRE menu include acquire zero emission (ZE) or near zero emission (NZE) trucks; require ZE/NZE truck visits; require ZE yard trucks; install on-site ZE charging/fueling infrastructure; install on-site energy systems; and install filtration systems in residences, schools, and other buildings in the adjacent community. Warehouse operators that do not earn enough WAIRE

points to satisfy the WAIRE Points Compliance Obligation are required to pay a mitigation fee. This Proposed Project would comply with the adopted Rule 2305 (Warehouse Indirect Source Rule).

The Applicant shall also require construction contractors to implement the following regulatory compliance measures during construction to reduce exhaust emissions:

- Idling times shall be minimized either by shutting equipment off when not in use or reducing the
  maximum idling time to five minutes (as required by the California airborne toxics control measure
  Title 13, Section 2485 of California Code of Regulations). Clear signage shall be provided for
  construction workers at all access points.
- All construction equipment must be properly tuned and maintained in accordance with the
  manufacturer's specifications and documentation demonstrating proper maintenance, in accordance
  with the manufacturer's specifications, shall be maintained on site. Tampering with construction
  equipment to increase horsepower or to defeat emission control devices must be prohibited.<sup>28</sup>
- All streets located within the construction site area shall be swept at least once a day using SCAQMD
   Rule 1186 certified street sweepers if visible soil materials are carried to adjacent streets.
- The Applicant would require construction contractors to recycle or salvage a minimum of 65 percent
  of the non-hazardous construction and demolition waste generated directly from construction and
  demolition of the Project per CalGreen Construction Waste Management Requirements.

#### **Criteria Air Pollutants**

The following provides a summary of the potential health and welfare effects and typical sources of each of the criteria air pollutants.

#### Ozone

Ozone is a respiratory irritant and an oxidant that increases susceptibility to respiratory infections and that can cause substantial damage to vegetation and other materials.  $O_3$  is not emitted directly into the atmosphere but is a secondary air pollutant produced in the atmosphere through a complex series of photochemical reactions involving VOC and  $NO_x$ . VOC and  $NO_x$  are known as precursor compounds for  $O_3$ . Substantial ozone production generally requires  $O_3$  precursors to be present in a stable atmosphere with strong sunlight for approximately three hours.  $O_3$  is a regional air pollutant because it is not emitted directly by sources but is formed downwind of sources of VOC and  $NO_x$  under the influence of wind and

<sup>28</sup> Code of Federal Regulations, Part 1068 – General Compliance Provisions for Highway, Stationary, and Nonroad Programs, https://www.ecfr.gov/current/title-40/chapter-l/subchapter-U/part-1068.

sunlight.  $O_3$  concentrations tend to be higher in the late spring, summer, and fall, when long sunny days combine with regional air subsidence inversions to create conditions conducive to the formation and accumulation of secondary photochemical compounds.

#### Carbon Monoxide

CO is a nonreactive pollutant that is a product of incomplete combustion of organic material, and is mostly associated with motor vehicle traffic, and in wintertime, with wood—burning stoves and fireplaces. High CO concentrations develop primarily during winter when periods of light winds combine with the formation of ground—level temperature inversions (typically from the evening through early morning). These conditions result in reduced dispersion of vehicle emissions. Motor vehicles also exhibit increased CO emission rates at low air temperatures.

When inhaled at high concentrations, CO combines with hemoglobin in the blood and reduces its oxygen-carrying capacity, resulting in reduced levels of oxygen reaching the brain, heart, and other body tissues. This condition is especially critical for people with cardiovascular diseases, chronic lung disease, or anemia. CO measurements and modeling were important in the early 1980s when CO levels were regularly exceeded throughout California, but in more recent years, CO measurements and modeling are not a priority in most California air districts due to the retirement of older vehicles, fewer emissions from new vehicles, and improvements to fuels.

## Nitrogen Oxides

When combustion temperatures are extremely high, as in aircraft, truck and automobile engines, atmospheric nitrogen combines with oxygen to form various oxides of nitrogen. Nitric oxide (NO) and  $NO_2$  are the most significant air pollutants generally referred to as  $NO_x$ . Nitric oxide is a colorless and odorless gas that is relatively harmless to humans, quickly converts to  $NO_2$  and can be measured. Nitrogen dioxide has been found to be a lung irritant capable of producing pulmonary edema. Inhaling  $NO_2$  can lead to respiratory illnesses such as bronchitis and pneumonia.

## **Volatile Organic Compounds**

VOC means any compound of carbon, excluding carbon monoxide, carbon dioxide (CO<sub>2</sub>), carbonic acid, metallic carbides or carbonates, and ammonium carbonate, which participates in atmospheric photochemical reactions and thus, a precursor of ozone formation. VOC are any reactive compounds of carbon, excluding methane, CO, CO<sub>2</sub>, carbonic acid, metallic carbides or carbonates, ammonium carbonate, and other exempt compounds.

VOC includes a variety of chemicals, some of which may have short- and long-term adverse health effects. VOC are emitted by a wide array of products numbering in the thousands. Examples include paints and lacquers, paint strippers, cleaning supplies, building materials and furnishings, as well as fuel storage and use.

VOC can cause eye, nose, and throat irritation; headaches, loss of coordination, nausea; and damage to liver, kidney, and central nervous system. Some organics can cause cancer in animals; some are suspected or known to cause cancer in humans. The ability of organic chemicals to cause health effects varies greatly from those that are highly toxic, to those with no known health effect. As with other pollutants, the extent and nature of the health effect would depend on many factors including level of exposure and length of time exposed. Eye and respiratory tract irritation, headaches, dizziness, visual disorders, and memory impairment are among the immediate symptoms that some people have experienced soon after exposure to some organics.

#### Particulate Matter

PM<sub>10</sub> and PM<sub>2.5</sub> consist of airborne particles that measure 10 micrometers or less in diameter and 2.5 micrometers or less in diameter, respectively. PM<sub>10</sub> and PM<sub>2.5</sub> represent fractions of particulate matter that can be inhaled into the air passages and the lungs, causing adverse health effects. Particulate matter in the atmosphere results from many kinds of dust- and fume-producing industrial and agricultural operations, fuel combustion, wood burning stoves and fireplaces, and atmospheric photochemical reactions. Some sources of particulate matter, such as demolition, construction activities and mining, are more local in nature, while others such as vehicular traffic and wood burning stoves and fireplaces, have a more regional effect.

Very small particles of certain substances (e.g., sulfates and nitrates) can cause lung damage directly, or can contain adsorbed gases (e.g., chlorides or ammonium) that may be injurious to health. Particulates can also damage materials and reduce visibility. Dust comprised of large particles (diameter greater than 10 micrometers) settles out rapidly and is easily filtered by human breathing passages. This dust is of concern more as a soiling nuisance rather than a health hazard. The remaining fractions, PM<sub>10</sub> and PM<sub>2.5</sub>, are a health concern particularly at levels above the federal and California ambient air quality standards. PM<sub>2.5</sub> (including diesel exhaust particles) is thought to have greater effects on health, because these particles are so small and thus penetrate to the deepest parts of the lungs.

Acute and chronic health effects associated with high particulate levels include the aggravation of chronic respiratory diseases, heart and lung disease, coughing, bronchitis, and respiratory illnesses in children. Mortality studies since the 1990s have shown a statistically significant direct association between mortality (premature deaths) and daily concentrations of particulate matter in the air. Despite important

gaps in scientific knowledge and continued reasons for some skepticism, a comprehensive evaluation of the research findings provides persuasive evidence that exposure to fine particulate air pollution has adverse effects on cardiopulmonary health. The CARB has estimated that achieving the ambient air quality standards for  $PM_{10}$  could reduce premature mortality rates by 6,500 cases per year.

While current regulations are focused on both PM<sub>10</sub> and PM<sub>2.5</sub>, there has been growing concern in the public health community about the contribution of ultrafine particles (UFP) to the overall health impacts of PM. These very minute particles (consisting primarily of organic material, soot, and trace elements) have a different chemical composition than the larger PM fractions (PM<sub>2.5</sub> and PM<sub>10</sub>). UFP are emitted from almost every fuel combustion process, including diesel, gasoline, and jet engines. Although there are many sources of UFP in the atmosphere, vehicle exhaust is the major contributor to UFP concentrations in urban areas, particularly in proximity to major roads. Consequently, there is growing concern that people living near roadways with high traffic volumes and other sources of combustion-related pollutants (e.g., airports, refineries, and railyards) may be exposed to high levels of UFP.<sup>29</sup>

#### Sulfur Dioxide

 $SO_2$  is a combustion product of sulfur or sulfur–containing fuels such as coal and diesel.  $SO_2$  is also a precursor to the formation of atmospheric sulfate and particulate matter and contributes to potential atmospheric sulfuric acid formation that could precipitate downwind as acid rain.

#### Lead

Ambient lead concentrations meet both the federal and State standards in the Project area. Lead has a range of adverse neurotoxin health effects and was released into the atmosphere via leaded gasoline products. The phase-out of leaded gasoline in California has resulted in dramatically decreased levels of atmospheric lead. Metal processing is currently the primary source of lead emissions in the SCAB. The highest concentrations of lead in air are generally found near lead smelters and general aviation airports, where piston aircraft use leaded fuel. Other stationary sources that generate lead emissions include waste incinerators, utilities, and lead-acid battery manufacturers. The maximum lead concentrations recorded in the Project area are below federal and California standards. Notably, diesel fuel does not contain lead emissions and gasoline fuel is unleaded. Although lead is a criteria air pollutant, it was not evaluated because the Proposed Project would not involve piston aircraft and the use of aviation gasoline (avgas), a common source of lead emissions and therefore, would have a negligible impact on ambient lead levels in the South Coast Air Basin.

<sup>29</sup> South Coast Air Quality Management District, Multiple Air Toxics Exposure Study (MATES-V) in the South Coast Air Basin, August 2021, <a href="http://www.aqmd.gov/home/air-quality/air-quality-studies/health-studies/mates-v">http://www.aqmd.gov/home/air-quality/air-quality-studies/health-studies/mates-v</a>

#### **Toxic Air Contaminants**

Non-criteria air pollutants or toxic air contaminants are airborne substances that can cause short-term (acute) and/or long-term (chronic or carcinogenic, i.e., cancer causing) adverse human health effects (i.e., injury or illness). TAC includes both organic and inorganic chemical substances. They may be emitted from a variety of common sources including gasoline stations, automobiles, dry cleaners, industrial operations, and painting operations. The current California list of TAC includes approximately 240 compounds, including particulate emissions from diesel-fueled engines and asbestos.

In August of 1998, CARB identified particulate emissions from diesel-fueled engines as TAC. CARB developed the *Risk Reduction Plan to Reduce Particulate Matter Emissions from Diesel-Fueled Engines and Vehicles*<sup>30</sup>, and *Risk Management Guidance for the Permitting of New Stationary Diesel-Fueled Engines*. The document represents a proposal to reduce diesel particulate emissions, with the goal to reduce emissions and the associated health risk by 75 percent in 2010 and 85 percent in 2020. The program aims to require the use of state-of-the-art catalyzed diesel particulate filters and ultra-low sulfur diesel fuel on diesel-fueled engines.

DPM is the most complex of diesel emissions. Diesel particulates, as defined by most emission standards, are sampled from diluted and cooled exhaust gases. This definition includes both solid and liquid material that condenses during the dilution process. The basic fractions of DPM are elemental carbon; heavy hydrocarbons derived from the fuel and lubricating oil and hydrated sulfuric acid derived from the fuel sulfur. DPM contains a large portion of the polycyclic aromatic hydrocarbons (PAH) found in diesel exhaust. Diesel particulates include small nuclei particles of diameters below 0.04 micrometers ( $\mu$ m) and their agglomerates of diameters up to 1  $\mu$ m. DPM is a major factor in total TAC exposure in California.

California State law defines TAC as air pollutants having carcinogenic effects. A total of 243 substances have been designated as TAC under California law; they include the 187 (federal) hazardous air pollutants (HAP) adopted in accordance with AB 2728. The Air Toxics "Hot Spots" Information and Assessment Act of 1987 (AB 2588) seeks to identify and evaluate risk from air toxics sources, but AB 2588 does not regulate air toxics emissions. TAC emissions from individual facilities are quantified and prioritized. Depending on the risk levels, emitting facilities are required to implement varying levels of risk reduction measures.

<sup>30</sup> California Air Resources Board, *Risk Reduction Plan to Reduce Particulate Matter Emissions from Diesel-Fueled Engines and Vehicles*, October 2000, <a href="http://www.arb.ca.gov/diesel/documents/rrpfinal.pdf">http://www.arb.ca.gov/diesel/documents/rrpfinal.pdf</a>

<sup>31</sup> California Air Resources Board, Risk Management Guidance for the Permitting of New Stationary Diesel-Fueled Engines, October 2000.

<sup>32</sup> Generally, there was a 60 percent reduction in health risks from 2005 through 2015, based on the SCAQMD Multiple Air Toxics Exposure Study.

The FAA's Aviation Emissions and Air Quality Handbook, Chapter 6,<sup>33</sup> lists potential HAP to be included in an airport emissions inventory. Typically, aircraft HAP emissions include formaldehyde in the greatest amount, followed by acetaldehyde, acrolein, benzene, methyl alcohol, and 1,3-butadiene. **Attachment C: Health Risk Assessment Methodology and Assumption** contains further information on the development of the aircraft HAP emissions inventory.

In 2005, the SCAQMD conducted a comprehensive study on air toxics in the SCAB called the Multiple Air Toxics Exposure Study (MATES-III). The monitoring program measured more than 30 air pollutants, including both gas and particulates. The monitoring study was accompanied by a computer modeling study in which SCAQMD estimated the risk of cancer from breathing toxic air pollution throughout the region based on emissions and weather data. MATES-III found that the average cancer risk in the region from carcinogenic air pollutants ranges from approximately 870 in a million to 1,400 in a million, with an average regional risk of approximately 1,200 in a million.<sup>34</sup>

In 2015, the Multiple Air Toxics Exposure Study IV (MATES IV) is a follow up to previous air toxics studies in the Basin. The MATES IV Study includes an updated emissions inventory of toxic air contaminants and a modeling effort to characterize risk across the SCAB. The study focuses on the carcinogenic risk from exposure to air toxics but does not estimate mortality or other health effects from particulate exposures. An additional focus of MATES IV is the inclusion of measurements of ultrafine particle concentrations. Results for MATES-IV show that trends in monitored levels air toxics continue to decline, modeled exposures and risks were substantially lower compared to MATES III (approximately 60 percent decrease), and DPM remains the largest component of air toxics estimated risk, at approximately 68 percent of the South Coast Air Basin wide cancer risk of 418 per million persons, ranging from 320 to 480 per million persons. Based on data within MATES-IV, the Proposed Project is within an area with an estimated cancer risk of 1,000 to 1,200 per million persons.<sup>35</sup>

In August of 2021, the Multiple Air Toxics Exposure Study V (MATES V)<sup>36</sup> was released. MATES V focuses on measurements during 2018 and 2019 with a comprehensive modeling analysis and emissions inventory based on 2018 data. In addition to new measurements and updated modeling results, several key updates were implemented in MATES V. First, MATES V estimates cancer risks by considering multiple exposure

\_

<sup>33</sup> Federal Aviation Administration, Aviation Emissions and Air Quality Handbook, January 2015, https://www.faa.gov/regulations\_policies/policy\_guidance/envir\_policy/airquality\_handbook

<sup>34</sup> South Coast Air Quality Management District, Multiple Air Toxics Exposure Study (MATES-III) in the South Coast Air Basin, September 2008, https://www.aqmd.gov/home/air-quality/air-quality-studies/health-studies/mates-iii

South Coast Air Quality Management District, Multiple Air Toxics Exposure Study (MATES-IV) in the South Coast Air Basin, May 1, 2015, <a href="http://www.aqmd.gov/home/air-quality/air-quality-studies/health-studies/mates-iv">http://www.aqmd.gov/home/air-quality/air-quality-studies/health-studies/mates-iv</a>

<sup>36</sup> South Coast Air Quality Management District, Multiple Air Toxics Exposure Study (MATES-V) in the South Coast Air Basin, August 2021, http://www.aqmd.gov/home/air-quality/air-quality-studies/health-studies/mates-v

pathways, which includes inhalation and non-inhalation pathways. Previous MATES studies quantified the cancer risks based on the inhalation pathway only. Second, along with cancer risk estimates, MATES V includes information on the chronic non-cancer risks from inhalation and non-inhalation pathways for the first time. As in previous MATES iterations, DPM is the largest contributor to overall air toxics cancer risk. However, the average levels of DPM in MATES V are 50 percent lower at the ten monitoring sites compared to MATES IV and 86 percent lower since MATES II based on monitored data. According to the MATES-V Data Visualization interactive tool, the area around Ontario International Airport has a cumulative cancer risk ranging from 560 to 625 per million persons.<sup>37</sup>

#### 6.0 THRESHOLDS OF SIGNIFICANCE

Because of the SCAQMD's regulatory role in the Air Basin, the significance thresholds and analysis methodologies in the SCAQMD's *CEQA Air Quality Handbook* were used in evaluating project impacts for construction, operations, and air toxics.<sup>38</sup> These significance thresholds, under which the Proposed Project was evaluated, are described within the following section.

SCAQMD has identified thresholds to determine the significance of regional air quality emissions for construction activities and project operation, as shown in **Table 3: Mass Daily Emissions Thresholds**.

Table 3
Mass Daily Emissions Thresholds (pounds)

| Pollutant         | Construction | Operation |
|-------------------|--------------|-----------|
| VOC               | 75           | 55        |
| NO <sub>x</sub>   | 100          | 55        |
| СО                | 550          | 550       |
| SO <sub>2</sub>   | 150          | 150       |
| PM <sub>10</sub>  | 150          | 150       |
| PM <sub>2.5</sub> | 55           | 55        |
| Lead              | 3            | 3         |

Source: South Coast Air Quality Management District, SCAQMD Air Quality Significance Thresholds, April 2019, http://www.aqmd.gov/cega/hdbk.html

.

<sup>37</sup> South Coast Air Quality Management District, Multiple Air Toxics Exposure Study (MATES-V) in the South Coast Air Basin, August 2021, <a href="http://www.aqmd.gov/home/air-quality/air-quality-studies/health-studies/mates-v">http://www.aqmd.gov/home/air-quality/air-quality-studies/health-studies/mates-v</a>

<sup>38</sup> South Coast Air Quality Management District, SCAQMD Air Quality Significance Thresholds, April 2019, <a href="http://www.aqmd.gov/ceqa/hdbk.html">http://www.aqmd.gov/ceqa/hdbk.html</a>

Secondly, the Proposed Project would result in a significant construction and/or operational air quality impact if the Project exceeds the ambient concentration significance thresholds set forth in **Table 4: Ambient Air Quality Significance Thresholds for Criteria Pollutants**.

Table 4
Ambient Air Quality Significance Thresholds for Criteria Pollutants

| Pollutant           | Averaging Period   | Pollutant Concentration Threshold   |  |  |
|---------------------|--|---|--|--|
| со                  | SCAQMD is in attainment (federal and state); project is significant if it causes or contributes to an exceedance of the attainment standards of 20 ppm (1-hour) and 9 ppm (8-hour) |   |  |  |
| $NO_2$              | 1-hour   | SCAQMD is in attainment (federal and state); project is significant if causes or contributes to an exceedance of the following attainment standard 0.18 ppm (state) |  |  |
| •                   | Annual   | 0.03 ppm (state) and 0.0534 ppm (federal)   |  |  |
| PM <sub>10</sub>    | 24-hour  | 10.4 μg/m <sup>3</sup> (construction) and 2.5 μg/m <sup>3</sup> (operation)   |  |  |
| F 1V1 <sub>10</sub> | Annual   | 1.0 μg/m <sup>3</sup> (construction and operation)  |  |  |
| PM <sub>2.5</sub>   | 24-hour  | 10.4 μg/m <sup>3</sup> (construction) and 2.5 μg/m <sup>3</sup> (operation)   |  |  |
| 50                  | 1-hour   | 0.25 ppm (State) and 0.075 ppm (federal)  |  |  |
| SO <sub>2</sub>     | 24-hour  | 0.04 ppm (State)  |  |  |
|                     | 30-day Average   | 1.5 μg/m³ (State)   |  |  |
| Lead                | Rolling 3-month Average  | 0.15 μg/m <sup>3</sup> (federal)  |  |  |

Source: South Coast Air Quality Management District, SCAQMD Air Quality Significance Thresholds, April 2019, http://www.agmd.gov/cega/hdbk.html

Per SCAQMD guidance, the evaluated concentrations of CO, NO<sub>2</sub>, and SO<sub>2</sub> included both the Project contribution plus background concentrations. The total concentration is then compared to the significance thresholds. For CO, NO<sub>2</sub>, and SO<sub>2</sub>, these significance thresholds are reflective of the CAAQS and NAAQS. Per SCAQMD guidance, the Project contribution of PM<sub>10</sub> and PM<sub>2.5</sub> is compared to the significance thresholds without adding background concentrations. Further information on the background concentrations is provided in **Attachment A: Emissions Inventory and Dispersion Modeling Methodology and Assumptions**.

The Proposed Project would also result in a significant health impact if the carcinogenic or toxic air contaminants individually or cumulatively are equal to or exceed the maximum individual cancer risk of

ten in one million persons or a chronic and acute hazard index of 1.0 or the cancer burden of 0.5 excess cancer cases (in areas greater than or equal to one in one million).<sup>39</sup>

#### 7.0 CONSTRUCTION EMISSIONS INVENTORY

Intermittent (short-term construction emissions that occur from activities, such as site-grading, paving, and building construction) air quality impacts related to the construction of the Proposed Project were evaluated. The air quality analysis focuses on daily emissions from construction (mobile, area, stationary, and fugitive sources) activities. CARB's CalEEMod and AP-42 (for asphalt/concrete recycling plant fugitive dust emissions) was used to quantify construction-related emissions. CalEEMod output worksheets are included in **Attachment B: Construction and Operational Air Emissions Inventory**. The emissions generated from these construction activities include:

- Dust (including PM<sub>10</sub> and PM<sub>2.5</sub>) primarily from "fugitive" sources (i.e., emissions released through means other than through a stack or tailpipe) such as material handling for demolition and soil movement and travel on unpaved surfaces; and
- Combustion exhaust emissions of criteria air pollutants and their precursors (ROG, NO<sub>x</sub>, CO, PM<sub>10</sub>, and PM<sub>2.5</sub>) primarily from operation of heavy off-road construction equipment, haul trucks, (primarily diesel-operated), and construction worker automobile trips (primarily gasoline-operated).
- VOC as ROG primarily from "fugitive" sources such as architectural coating and paving.

Construction-related fugitive dust emissions would vary from day to day, depending on the level and type of activity, silt content of the soil, and the weather. High winds (greater than 10 miles per hour) occur infrequently in the area, less than two percent of the time. In the absence of mitigation, construction activities may result in significant quantities of dust, and as a result, local visibility and  $PM_{10}$  concentrations may be adversely affected on a temporary and intermittent basis during construction. In addition, the fugitive dust generated by construction would include not only  $PM_{10}$ , but also larger particles, which would fall out of the atmosphere within several hundred feet of the Project site and could result in nuisance-type impacts.

Erosion control measures and water programs are typically undertaken to minimize these fugitive dust and particulate emissions. A dust control efficiency of over 50 percent due to daily watering and other

\_

<sup>39</sup> South Coast Air Quality Management District, Risk Assessment Procedures for Rule 1401, 1401.1 and 212, September 1, 2017, http://www.aqmd.gov/docs/default-source/permitting/rule-1401-risk-assessment/riskassessproc-v8-1.pdf?sfvrsn=12

measures (e.g., limiting vehicle speed to 15 mph, management of stockpiles, screening process controls, etc.) was used. Based on CalEEMod, one water application per day reduces fugitive dust by 34 percent, two water applications per day reduces fugitive dust by 55 percent, and three water applications per day reduces fugitive dust by 61 percent.

Construction worker trips were modeled using the light-duty auto/truck classification. Construction worker trips are a composite of gasoline and diesel vehicles. Construction worker vehicles were assumed to be 14.7 miles per one-way trip per CalEEMod. Haul trucks were modeled as diesel combination long-haul trucks, which is a heavy-heavy duty truck emission factor for public vehicles. Distance traveled was assumed to be 20 miles per one-way trip for construction haul trucks per CalEEMod. The particulate emissions include paved road dust, brake wear, and tire wear particulate emissions. For haul trucks, exhaust particulate emissions are approximately 15 percent of the total particulate emissions.

An on-site asphalt/concrete recycling operation would be expected to be located on the south side of East Avion Street on a partially paved and flat parcel that is, flanked by East Mission Boulevard (and railroad tracks) to the south, and industrial abandoned (industrial) uses on either side (which is within the project site). The recycling operations would reduce the total vehicle miles traveled needed for asphalt/concrete delivery trucks but would require delivery of some raw materials (i.e., asphalt, Portland cement, and aggregate) to mix the materials on-site. The construction emissions inventory includes an analysis of fugitive dust emissions associated with asphalt/concrete recycling operation (i.e., cold milling machine for asphalt and crushing processing equipment for concrete) as well as the exhaust emissions associated with the equipment engines (approximately 170 horsepower) and haul trucks (approximately 20 miles per trip). The asphalt/concrete recycling operation would contain various crusher, conveyors, and screens. These emissions were summed with the construction emissions developed in CalEEMod to represent the total construction emissions for the Proposed Project.

During Phases 1 and 2, the on-site asphalt/concrete recycling operation would have a capacity rating of 650 tons per hour (325 cubic yards per hour) with asphalt recycling at 200 cubic yards per hour and concrete recycling at 125 cubic yards per hour. Recycling would occur over approximately 23 and 8 days during Phase 1 and 2, respectively; processing a total of 119,600 and 41,600 tons during Phase 1 and 2, respectively.

The following provides the estimated construction schedule and associated emissions. Notably, project delays that affect the corresponding time period in which construction of Phase 1 and Phase 2 would occur would result in lower emission factors due to regulatory requirements and greater engine efficiencies, and thus, lower emission estimates.

During Phase 1, construction activities are estimated to begin in March of 2023, completion in September of 2024, and after Material Handling Equipment (MHE) testing, would become operational in January of 2025. **Table 5: Estimated Construction Schedule – Phase 1** provides the estimated construction schedule during Phase 1. Typically, construction activities would occur between 5 a.m. and 3 p.m. (ten hours per day), on Monday through Friday.

Table 5
Estimated Construction Schedule – Phase 1

| Phase                 | Start      | End        | Working Days |
|-----------------------|------------|------------|--------------|
| Demolition            | 03/01/2023 | 06/29/2023 | 87           |
| Site Preparation      | 05/26/2023 | 11/13/2023 | 122          |
| Garage Construction   | 07/03/2023 | 02/01/2024 | 154          |
| Building Construction | 09/01/2023 | 09/04/2024 | 264          |
| Apron Paving          | 11/15/2023 | 06/18/2024 | 155          |
| MHE Installation      | 03/15/2024 | 12/31/2024 | 208          |

Source: CalEEMod and Information from project proponent, May 12, 2022.

Demolition would involve removal of approximately 192,484 square feet of buildings requiring approximately 875 haul truck trips (or approximately ten haul truck trips per day) per CalEEMod. Demolition would also involve removal of approximately 2,047,320 square feet of asphalt/concrete, which would be recycled within the project site and not require offsite haul truck trips (i.e., avoiding 2,616 haul truck trips). The preparation would consist of land clearing and grading resulting in approximately 107,000 cubic yards of import materials requiring approximately 13,375 haul truck trips (or approximately 102 haul truck trips per day) based on a haul truck capacity of eight cubic yards. Phase 1 would require a maximum of 280 construction employee trips and 100 vender trips per day during building construction and less trips during the other phases. The estimated construction equipment associated with the Proposed Project along with the number of pieces of diesel equipment, daily hours of operation, horsepower (hp), and load factor (i.e., percent of full throttle) are shown in **Table 6: Estimated Construction Equipment Usage – Phase 1**. Phase 1 would include construction of the following component details of the Proposed Project:

- 508,675 square feet within Cargo Sort Facility
- 27,000 square feet within Aviation Line Maintenance Garage
- 101,500 square feet within Cargo Sort Facility Office

RCH Group Page **31** of **82** February 23, 2023

<sup>40</sup> Assuming asphalt depth of four inches and concrete depth of eight inches; resulting in 30,510 cubic yards and based on eight cubic yards of haul truck capacity per CalEEMod.

- 7,000 square feet within South Secure Airport Access Point
- 2,047,320 square feet of aircraft apron
- 900 parking spaces and 271,000 square feet within parking garage
- 33 parking spaces and 15,300 square feet within surface parking lot
- 39 truck docks and 122,200 square feet within truck yard area
- Project area of 62 acres (including parking garage of four acres)

Table 6
Estimated Construction Equipment Usage – Phase 1

| Phase                        | Equipment                         | Amount | Daily Hours | НР  | Load Factor |
|------------------------------|-----------------------------------|--------|-------------|-----|-------------|
| Demolition                   | Excavators                        | 3      | 8           | 450 | 0.38        |
| Demolition                   | Other Construction Equipment      | 3      | 8           | 425 | 0.42        |
| Demolition                   | Rubber Tired Dozers               | 2      | 8           | 247 | 0.40        |
| Demolition                   | Other Material Handling Equipment | 2      | 8           | 168 | 0.40        |
| Site Preparation             | Excavators                        | 3      | 8           | 425 | 0.38        |
| Site Preparation             | Off-Highway Trucks                | 3      | 8           | 300 | 0.38        |
| Site Preparation             | Plate Compactors                  | 2      | 8           | 250 | 0.43        |
| Site Preparation             | Rollers                           | 2      | 8           | 120 | 0.38        |
| Site Preparation             | Rubber Tired Dozers               | 2      | 8           | 250 | 0.40        |
| Site Preparation             | Skid Steer Loaders                | 2      | 8           | 225 | 0.37        |
| Garage Construction          | Cranes                            | 2      | 7           | 231 | 0.29        |
| Garage Construction          | Pumps                             | 1      | 8           | 200 | 0.74        |
| Garage Construction          | Tractors/Loaders/Backhoes         | 2      | 8           | 120 | 0.37        |
| <b>Building Construction</b> | Aerial Lifts                      | 5      | 8           | 75  | 0.31        |
| <b>Building Construction</b> | Cranes                            | 2      | 7           | 231 | 0.29        |
| <b>Building Construction</b> | Generator Sets                    | 1      | 8           | 84  | 0.74        |
| <b>Building Construction</b> | Pumps                             | 1      | 8           | 200 | 0.74        |
| <b>Building Construction</b> | Tractors/Loaders/Backhoes         | 3      | 7           | 97  | 0.37        |
| <b>Building Construction</b> | Tractors/Loaders/Backhoes         | 2      | 8           | 120 | 0.37        |
| Building Construction        | Welders                           | 1      | 8           | 46  | 0.45        |
| Apron Paving                 | Graders                           | 1      | 8           | 200 | 0.41        |
| Apron Paving                 | Other Construction Equipment      | 1      | 8           | 385 | 0.42        |
| Apron Paving                 | Pavers                            | 2      | 8           | 350 | 0.42        |
| Apron Paving                 | Paving Equipment                  | 2      | 8           | 132 | 0.36        |
| Apron Paving                 | Rollers                           | 2      | 8           | 120 | 0.38        |
| MHE Installation             | Aerial Lifts                      | 3      | 8           | 75  | 0.31        |
| MHE Installation             | Forklifts                         | 3      | 8           | 50  | 0.20        |
| MHE Installation             | Tractors/Loaders/Backhoes         | 1      | 8           | 120 | 0.37        |
| MHE Installation             | Welders                           | 2      | 8           | 10  | 0.45        |

Source: CalEEMod and Information from project proponent, December 15, 2021.

During Phase 2, construction activities are estimated to begin in September of 2025 (demolition), December of 2026 (site preparation), and August of 2027 (building construction), with completion in August of 2028, and would become operational in January of 2029. **Table 7: Estimated Construction** 

**Schedule – Phase 2** provides the estimated construction schedule during Phase 2. Typically, construction activities would occur between 5 a.m. and 3 p.m. (ten hours per day), on Monday through Friday.

Table 7
Estimated Construction Schedule – Phase 2

| Phase                 | Start      | End        | Working Days |
|-----------------------|------------|------------|--------------|
| Demolition            | 09/14/2025 | 01/13/2026 | 87           |
| Site Preparation      | 12/06/2026 | 05/25/2027 | 122          |
| Building Construction | 08/08/2027 | 08/10/2028 | 264          |
| Apron Paving          | 10/25/2027 | 05/26/2028 | 155          |
| MHE Installation      | 02/20/2028 | 12/06/2028 | 208          |

Source: CalEEMod and Information from project proponent, May 25, 2022.

Demolition would involve removal of approximately 432,295 square feet of buildings requiring approximately 1,966 haul truck trips (or approximately 23 haul truck trips per day). Demolition would also involve removal of approximately 1,045,440 square feet of asphalt/concrete, which would be recycled within the project site and not require offsite haul truck trips (i.e., avoiding 910 haul truck trips). <sup>41</sup> Site preparation would consist of land clearing and grading resulting in approximately 50,000 cubic yards of import materials requiring approximately 6,250 haul truck trips (or approximately 51 haul truck trips per day) based on a haul truck capacity of eight cubic yards. Phase 2 would require a maximum of 240 construction employee trips and 100 vender trips per day during building construction and less trips during the other phases. The estimated construction equipment associated with the Proposed Project along with the number of pieces of diesel equipment, daily hours of operation, horsepower (hp), and load factor (i.e., percent of full throttle) are shown in **Table 8: Estimated Construction Equipment Usage** – **Phase 2** would include construction of the following elements of the Proposed Project:

- 246,825 square feet within Cargo Sort Facility
- 27,000 square feet within GSE Maintenance Building
- 1,045,440 square feet of aircraft apron
- 28 truck docks and 87,800 square feet within truck yard area
- Project area of 35 acres

RCH Group Page **33** of **82** February 23, 2023

<sup>41</sup> Assuming asphalt depth of four inches and concrete depth of eight inches; resulting in 12,800 cubic yards and based on eight cubic yards of haul truck capacity per CalEEMod.

Table 8
Estimated Construction Equipment Usage – Phase 2

| Phase                        | Equipment                         | Amount | Daily Hours | НР  | Load Factor |
|------------------------------|-----------------------------------|--------|-------------|-----|-------------|
| Demolition                   | Excavators                        | 3      | 8           | 450 | 0.38        |
| Demolition                   | Other Construction Equipment      | 3      | 8           | 425 | 0.42        |
| Demolition                   | Rubber Tired Dozers               | 2      | 8           | 247 | 0.40        |
| Demolition                   | Other Material Handling Equipment | 2      | 8           | 168 | 0.40        |
| Site Preparation             | Excavators                        | 3      | 8           | 425 | 0.38        |
| Site Preparation             | Off-Highway Trucks                | 3      | 8           | 300 | 0.38        |
| Site Preparation             | Plate Compactors                  | 2      | 8           | 250 | 0.43        |
| Site Preparation             | Rollers                           | 2      | 8           | 120 | 0.38        |
| Site Preparation             | Rubber Tired Dozers               | 2      | 8           | 250 | 0.40        |
| Site Preparation             | Skid Steer Loaders                | 2      | 8           | 225 | 0.37        |
| <b>Building Construction</b> | Aerial Lifts                      | 5      | 8           | 75  | 0.31        |
| <b>Building Construction</b> | Cranes                            | 2      | 7           | 231 | 0.29        |
| <b>Building Construction</b> | Generator Sets                    | 1      | 8           | 84  | 0.74        |
| <b>Building Construction</b> | Pumps                             | 1      | 8           | 200 | 0.74        |
| <b>Building Construction</b> | Tractors/Loaders/Backhoes         | 3      | 7           | 97  | 0.37        |
| <b>Building Construction</b> | Tractors/Loaders/Backhoes         | 2      | 8           | 120 | 0.37        |
| <b>Building Construction</b> | Welders                           | 1      | 8           | 46  | 0.45        |
| Apron Paving                 | Graders                           | 1      | 8           | 200 | 0.41        |
| Apron Paving                 | Other Construction Equipment      | 1      | 8           | 385 | 0.42        |
| Apron Paving                 | Pavers                            | 2      | 8           | 350 | 0.42        |
| Apron Paving                 | Paving Equipment                  | 2      | 8           | 132 | 0.36        |
| Apron Paving                 | Rollers                           | 2      | 8           | 120 | 0.38        |
| MHE Installation             | Aerial Lifts                      | 3      | 8           | 75  | 0.31        |
| MHE Installation             | Forklifts                         | 3      | 8           | 50  | 0.20        |
| MHE Installation             | Tractors/Loaders/Backhoes         | 1      | 8           | 120 | 0.37        |
| MHE Installation             | Welders                           | 2      | 8           | 10  | 0.45        |

Source: CalEEMod and Information from project proponent, December 15, 2021.

Basically, construction emission estimates are a function of the type of equipment, an emission factor (typically in grams per horsepower-hour), its horsepower, and the number of hours it is used. Construction emissions from onroad vehicles are a function of the type of vehicle, an emission factor (typically in grams per mile), and the estimated number of miles traveled. The maximum daily construction emissions represent the maximum values from CALEEMOD for either summer or winter time periods.

**Table 9: Estimated Maximum Daily Construction Emissions (pounds) – Phase 1** shows the estimated maximum daily emissions for construction related activities (including combustion engine and fugitive dust emissions) for the Proposed Project. For Phase 1, the maximum daily construction emissions would not exceed the SCAQMD thresholds of significance.

Table 9
Estimated Maximum Daily Construction Emissions (pounds) – Phase 1

| Construction Year       | VOC  | СО   | NO <sub>x</sub> | PM <sub>10</sub> | PM <sub>2.5</sub> | SO <sub>2</sub> |
|-------------------------|------|------|-----------------|------------------|-------------------|-----------------|
| 2023                    | 3.67 | 114  | 30.0            | 35.8             | 8.38              | 0.31            |
| 2024                    | 3.53 | 96.9 | 17.9            | 7.15             | 2.13              | 0.22            |
| Significance Thresholds | 75   | 550  | 100             | 150              | 55                | 150             |
| Significant?            | No   | No   | No              | No               | No                | No              |

Source: RCH Group, 2022

**Table 10: Estimated Maximum Daily Construction Emissions (pounds) – Phase 2** shows the estimated maximum daily emissions for construction related activities (including combustion engine and fugitive dust emissions) for the Proposed Project. For Phase 2, the maximum daily construction emissions would not exceed the SCAQMD thresholds of significance.

Table 10
Estimated Maximum Daily Construction Emissions (pounds) – Phase 2

| Construction Year       | VOC  | СО   | NO <sub>x</sub> | PM <sub>10</sub> | PM <sub>2.5</sub> | SO <sub>2</sub> |
|-------------------------|------|------|-----------------|------------------|-------------------|-----------------|
| 2025                    | 1.56 | 58.5 | 9.27            | 26.9             | 4.30              | 0.13            |
| 2026                    | 1.56 | 58.5 | 11.7            | 6.34             | 3.16              | 0.13            |
| 2027                    | 2.29 | 76.8 | 11.6            | 6.35             | 3.17              | 0.16            |
| 2028                    | 3.13 | 93.4 | 17.4            | 7.15             | 2.13              | 0.21            |
| Significance Thresholds | 75   | 550  | 100             | 150              | 55                | 150             |
| Significant?            | No   | No   | No              | No               | No                | No              |

Source: RCH Group, 2022

Based on the CalEEMod and using standard fuel consumption estimates, construction activities during Phase 1 would require approximately 241,710 gallons of diesel fuel (onsite equipment) and approximately 87,625 gallons of diesel fuel (offsite haul/vender trucks) along with 62,415 gallons of gasoline fuel (employee trips) while during Phase 2 would require approximately 219,540 gallons of diesel fuel (onsite equipment) and approximately 62,820 gallons of diesel fuel (offsite haul/vender trucks) along with 54,220 gallons of gasoline fuel (employee trips).<sup>42</sup>

Fuel usage is estimated using the CalEEMod output for CO2, and a 10.15 kgCO2/gallon conversion factor for diesel fuel and 8.91 kgCO2/gallon conversion factor for gasoline fuel, <a href="https://www.epa.gov/sites/production/files/2018-03/documents/emission-factors">https://www.epa.gov/sites/production/files/2018-03/documents/emission-factors</a> mar 2018 0.pdf

# **Summary of Construction Emissions Inventory Results**

The following concluding statements can be made about the construction emissions inventory results:

• The construction emissions would not exceed the significance threshold and would be a *less than* significant impact for all pollutants.

#### 8.0 OPERATIONAL EMISSIONS INVENTORY

The sources of airport-related air pollutant emissions are aircraft, APU, GSE, stationary sources such as emergency generators, and motor vehicles (employee and deliveries), as well as area sources (consumer products and landscaping), and energy usage (natural gas and electrical). For aircraft, APU, and GSE, the operational emission inventories were prepared using Version 3d of the Federal Aviation Administration's (FAA's) Aviation Environmental Design Tool (AEDT).<sup>43</sup> For employee vehicles and delivery trucks, the operational emission inventories were prepared using CARB's EMFAC emissions model. The air quality analysis of operations includes a review of criteria pollutant emissions such as CO, NO<sub>x</sub>, SO<sub>x</sub>, VOC as ROG, coarse particulate or PM<sub>10</sub>, and fine particulate or PM<sub>2.5</sub>. AEDT output worksheets are included in **Attachment B: Construction and Operational Air Emissions Inventory**. The following describes each emission source associated with the Proposed Project:

Aircraft – Exhaust gases from aircraft engines are predominantly comprised of nitrogen, oxygen, and water vapor, compounds not normally considered air pollutants. Aircraft also emit CO, VOC, NO<sub>x</sub>, SO<sub>x</sub>, PM<sub>10</sub>, and PM<sub>2.5</sub>. The amount of pollutant emitted depends on factors such as engine type, aircraft type, and operational mode (i.e., taxi/idle, approach, climb-out, or takeoff).

The aircraft activities comprising a landing/take-off cycle produce ground-based emissions (i.e., emissions in aircraft taxi/idle mode) and emissions that occur above ground level (i.e., during aircraft modes of approach, climb-out, and takeoff). While the taxi/idle mode and portions of the approach and climb-out modes occur within the immediate area—for the purpose of estimating the level of emissions that could impact air pollutants—extends beyond the area described up to the atmospheric mixing height (i.e., the height above ground in which a pollutant disperses). In the Ontario area, the atmospheric mixing height is 2,402 feet above ground level.<sup>44</sup> To be at this altitude, arriving aircraft would be approximately six miles from the Airport (i.e., the evaluation

<sup>43</sup> Federal Aviation Administration, Aviation Environmental Design Tool (AEDT) Users Guide, September 2017, <a href="https://aedt.faa.gov/">https://aedt.faa.gov/</a>

<sup>44</sup> South Coast Air Quality Management District, Draft Aircraft Emissions Inventory for South Coast Air Quality Management District, August 2016, <a href="http://www.aqmd.gov/docs/default-source/planning/fbmsm-docs/aircraft-emissions-inventory-for-the-south-coast-air-quality-management-district.pdf">http://www.aqmd.gov/docs/default-source/planning/fbmsm-docs/aircraft-emissions-inventory-for-the-south-coast-air-quality-management-district.pdf</a>

includes all aircraft activity occurring approximately six miles from the end of any of the airport's runways).

The number of annual aircraft operations and the aircraft fleet mix for the Baseline (2021) and future conditions (2025 and 2029) was used in the air quality analysis. <sup>45</sup> AEDT default emission factors were used to estimate aircraft emissions for all aircraft. The factors are provided by aircraft engine type and operational mode (i.e., take-off, climb out, approach, and taxi/idle). <sup>46</sup> Aircraft emissions are described within several operational modes: engine startup, taxi in and taxi out, climb (aboveground within takeoff and climb-out) and descend (aboveground within approach and landing). AEDT default times were used for each mode except for ground taxi/delay movements. Times in mode for taxi-in (for arrivals) and taxi-out (for departures) were based on airfield simulation modeling using AirTOP. <sup>47</sup> Of note, the Proposed Project anticipates some operation of electric cargo aircraft. <sup>48</sup> Attachment A: Emissions Inventory and Dispersion Modeling Methodology and Assumptions provides information related to aircraft operations used in the air quality analysis.

Notably, the Proposed Project would increase the taxi-in times and taxi-out times associated with non-project aircraft operations. This is a result of the greater number of aircraft operations which decreases airfield taxi efficiency. Therefore, the air quality analysis includes the impacts due to project-related and non-project related aircraft operations.

APU – APU are small turbine engines on an aircraft that are used to start the main engines; provide
electrical power to aircraft radios, lights, and other equipment; and power the onboard air
conditioning (heating and cooling) system.

Use of a GPU or gate connections eliminates the need for aircraft to use their own power at the gate except for short periods of time during engine start-up and shut-down. Terminal gates/aprons without pre-conditioned air (PCA)/ground power typically assume an APU operating

<sup>45</sup> Aircraft operations which are not directly part of the proposed project are included in the analysis because the project aircraft results in changes in taxi movements and speeds for all airport aircraft (passenger and other cargo operations).

<sup>46</sup> For the purposes of the emissions inventories, a landing and take-off cycle is comprised of the following AEDT operational mode categories:

<sup>•</sup> Descend Below Mixing Height: The modes in this category are associated with an aircraft's arrival, beginning at the atmospheric mixing height, and including descend emissions below 1,000 feet, the landing ground roll, and arrival taxi (i.e., taxi-in) emissions.

Climb Below Mixing Height: The modes in this category are associated with an aircraft's departure, beginning with startup
and including climb taxi (i.e., taxi-out), takeoff ground roll, climb below 1,000 feet and climb to the atmospheric mixing
height.

<sup>47</sup> Transoft Solutions, AirTOP, <a href="https://www.airtop-software.com/">https://www.airtop-software.com/</a>

<sup>48</sup> Eviation Aircraft, <a href="https://www.eviation.com/">https://www.eviation.com/</a>

time of 26 minutes (13 minutes during taxi in and 13 minutes during taxi out). Terminal gates/aprons with PCA/ground power typically assume an APU operating time of seven minutes (3.5 minutes during taxi in and 3.5 minutes during taxi out).<sup>49</sup> All of the passenger terminal gates at Ontario International Airport provide PCA and gate power to aircraft.<sup>50</sup> The Proposed Project would provide aircraft parking position power within the Project site which would reduce APU operating times from 26 to seven minutes.

• **GSE** – GSE are equipment used to service aircraft between flights (e.g., cargo loaders, baggage tugs, tow tugs, belt loaders). GSE emissions depend on the level of fuel consumption and distance traveled/operating time. The Proposed Project would include the use and operation of electric-powered equipment, including forklifts, loaders, tugs, ground power units, and ramp support (vans/carts) that would be stored and charged in designated areas in the cargo building and aircraft apron. For the preparation of emissions for GSE, default AEDT emission factors were used and default AEDT operating times were used. The estimated annual fuel usage for the GSE is approximately 8,000 gallons of diesel during Phase 1 while no fuel is used for GSE in Phase 2. The following provides a list of expected GSE associated with the Proposed Project:

| Ground Support Equipment  | Fuel Type | Number of Units |
|---------------------------|-----------|-----------------|
| Loaders (Commander 30)    | Electric  | 12              |
| Belt Loaders              | Electric  | 8               |
| Ground Power Units        | Electric  | 8               |
| Push back Tugs            | Electric  | 5               |
| Stairs (B737)             | None      | 3               |
| Stairs (B747/B767)        | None      | 8               |
| Tugs                      | Electric  | 25              |
| Dollies                   | None      | 450             |
| Tow bars                  | None      | 15              |
| Ramp Support (Vans/Carts) | Electric  | 5               |
| Large Dollies             | None      | 10              |
| Forklifts                 | Electric  | 27              |

• Stationary sources – Airports have a variety of stationary sources, including heating and refrigeration plants, boilers, generators, aircraft engine testing, and fuel storage/transfer

<sup>49</sup> Federal Aviation Administration, Aviation Emissions and Air Quality Handbook Version 3 Update 1, January 2015, https://www.faa.gov/regulations\_policies/policy\_guidance/envir\_policy/airquality\_handbook/

<sup>50</sup> APU/GSE associated with passenger, FedEx and UPS aircraft and other similar activities are not affected by the proposed project and therefore, were not included in the analysis.

APU/GSE associated with passenger, FedEx and UPS aircraft and other similar activities are not affected by the proposed project and therefore, were not included in the analysis.

<sup>52</sup> Diesel-powered fuel trucks would be used during Phase 1 and replaced with electric hydrant carts within Phase 2.

facilities. Emission levels from some stationary sources are regulated through regulatory permits. The Proposed Project includes seven 2.0-megawatt (MW) diesel-engine driven emergency generators; five generators during Phase 1 and an additional two generators within Phase 2.<sup>53</sup> The Applicant shall comply with Rule 201 and 203 (Authority to Construct and Permit to Operate) which require that owners of applicable construction or operation equipment obtain air quality permits from the SCAQMD prior to construction and operation. The facility is being designed to not use any natural gas.

Phase 1 of the proposed Project would require approximately 8.5 MW of power with Phase 2 requiring another 4 MW of power. At full development, the Proposed Project would require approximately 12.5 MW of power.

The Proposed Project would include a 1.5-MW Solar PV Panel system on the rooftop of the Cargo Sorting Building and Parking Structure. Approximately 20 percent of the electrical usage (2,378,973 kilowatts)<sup>54</sup> would be generated by the Solar PV Panel system.

The estimated annual fuel usage, assuming each generator operates 50 hours per year (2 hours per day) is approximately 34,760 gallons of diesel fuel during Phase 1 and approximately 48,660 gallons of diesel fuel during Phase 2.55

Motor vehicles – Project-related motor vehicle activity includes employee and delivery trucks. <sup>56</sup> Emissions factors for these sources were obtained from the EMFAC model. For the Proposed Project, electric charging stations would be provided in the employee and visitor parking lots, and truckyard. The motor vehicle fleet mix and fuel type were based on information within EMFAC. Employees would conduct 2,531 trips per day resulting in 35,402 miles per day during Phase 1 and 35,540 miles per day during Phase 2. Delivery trucks would conduct 150 trips per day resulting in 9,889 miles per day during Phase 1 and 224 trips per day resulting in 14,623 miles per day during Phase 2. Employee vehicles would travel 14 miles per trip. Full delivery trucks would travel 90.6 miles per trip during Phase 1 and 88.3 miles per trip during Phase 2. Empty delivery trucks would travel 14 miles per trip.

Passenger terminal (as well as FedEx and UPS) boilers, generators, and other stationary sources are not affected by the proposed project and therefore, were not included in the analysis.

<sup>54</sup> Igssolar, Solar Energy Analysis for DHL Southern California, December 15, 2021.

<sup>55</sup> Vender Specifications for Standby Generator, <a href="https://www.cat.com/en\_US/products/new/power-systems/electric-power.html">https://www.cat.com/en\_US/products/new/power-systems/electric-power.html</a>

<sup>56</sup> Airport passenger associated motor vehicles, terminal deliveries, FedEx and UPS delivery trucks, and other similar activities are not affected by the proposed project and therefore, were not included in the analysis.

To evaluate the potential impacts of the change in air quality conditions that would result from the Proposed Project, the following conditions were be analyzed:

- No Project
- With Project

Three timeframes will be evaluated:

- Baseline Condition (2021)
- Phase 1 (2025)
- Phase 2 (2029)<sup>57</sup>

The following provides the estimated operational emissions. Notably, project delays that affect the corresponding time period in which Phase 1 and Phase 2 would become operational would likely result in lower emission due to regulatory requirements and greater aircraft engine efficiencies and changes in aircraft fleet mix.

**Table 11: Estimated Annual Operational Emissions (tons) – Baseline** presents the annual criteria air pollutant emissions for the Baseline Condition (2021).

Table 11
Estimated Annual Operational Emissions (tons) – Baseline

| СО      | VOC | NO <sub>x</sub> | SO <sub>2</sub> | PM <sub>10</sub> | PM <sub>10</sub> |
|---------|-----|-----------------|-----------------|------------------|------------------|
| <br>589 | 121 | 574             | 48.6            | 5.32             | 5.32             |

Source: RCH Group, 2022

**Table 12: Estimated Annual Operational Emissions (tons) – Without Project** presents the annual criteria air pollutant emissions without the Proposed Project.

Table 12
Estimated Annual Operational Emissions (tons) – Without Project

| Condition | СО  | VOC | NO <sub>x</sub> | SO <sub>2</sub> | PM <sub>10</sub> | PM <sub>10</sub> |
|-----------|-----|-----|-----------------|-----------------|------------------|------------------|
| Phase 1   | 677 | 135 | 672             | 54.2            | 5.69             | 5.69             |
| Phase 2   | 717 | 142 | 782             | 59.7            | 6.07             | 6.07             |

Source: RCH Group, 2022

<sup>57</sup> Operational conditions during Phase 2 include Proposed Project activities from both Phase 1 and 2.

**Table 13: Estimated Annual Operational Emissions (tons) – With Project** presents the annual criteria air pollutant emissions with the Proposed Project.

Table 13
Estimated Annual Operational Emissions (tons) – With Project

| Condition | СО  | VOC | NO <sub>x</sub> | SO <sub>2</sub> | PM <sub>10</sub> | PM <sub>10</sub> |
|-----------|-----|-----|-----------------|-----------------|------------------|------------------|
| Phase 1   | 872 | 168 | 838             | 67.1            | 7.34             | 7.09             |
| Phase 2   | 991 | 189 | 1,042           | 79.7            | 8.45             | 8.18             |

Source: RCH Group, 2022

For the emissions inventory, in order to determine the Proposed Project-related operational impacts associated with air pollutant emissions, the total emissions associated with the Proposed Project that would occur in Phase 1 and Phase 2 including other aircraft operations not associated with the project were compared to the Baseline emissions. The difference between these two conditions was used to determine the significance of the Proposed Project when compared to the SCAQMD thresholds.

- Phase 1 With Project operations compared to the Baseline Condition
- Phase 2 With Project operations compared to the Baseline Condition

Table 14: Estimated Daily Operational Emissions (pounds) – Phase 1 With Project Compared to Baseline presents the daily criteria air pollutant emissions when compared With Project to the Baseline Condition during Phase 1. As shown, the Proposed Project operational emissions during Phase 1 would exceed SCAQMD significance thresholds for CO, VOC, and NO<sub>x</sub>, primarily due to aircraft, followed by employee vehicles, delivery trucks, and emergency generators.

Table 14
Estimated Daily Operational Emissions (pounds) – Phase 1 With Project Compared to Baseline

| Emission Source                | СО    | VOC  | NO <sub>x</sub> | SO <sub>2</sub> | PM <sub>10</sub> | PM <sub>10</sub> |
|--------------------------------|-------|------|-----------------|-----------------|------------------|------------------|
| Aircraft                       | 1,438 | 238  | 1,421           | 97.9            | 6.58             | 6.58             |
| APU                            | 12.7  | 1.00 | 15.4            | 1.89            | 2.07             | 2.07             |
| GSE                            | 0.11  | 0.12 | 0.16            | <0.01           | 0.01             | 0.01             |
| <b>Employee Motor Vehicles</b> | 60.8  | 0.96 | 5.43            | 0.23            | 1.82             | 0.74             |
| Delivery Trucks                | 28.8  | 0.97 | 2.45            | 0.09            | 0.47             | 0.19             |
| <b>Emergency Generators</b>    | 30.7  | 2.25 | 5.91            | 4.34            | 0.35             | 0.35             |
| Area Sources                   | 0.37  | 15.6 | < 0.01          | < 0.01          | < 0.01           | < 0.01           |
| Grand Total                    | 1,571 | 259  | 1,451           | 104             | 11.3             | 9.94             |
| Significance Thresholds        | 550   | 55   | 55              | 150             | 150              | 55               |
| Significant?                   | Yes   | Yes  | Yes             | No              | No               | No               |

Values reflect rounding of totals. Source: RCH Group, 2022 Table 15: Estimated Daily Operational Emissions (pounds) – Phase 2 With Project Compared to Baseline presents the daily criteria air pollutant emissions when compared With Project to the Baseline Condition. As shown, the Proposed Project operational emissions during Phase 2 would exceed SCAQMD significance thresholds for CO, VOC, NO<sub>x</sub>, and SO<sub>2</sub>, primarily due to aircraft, followed by employee vehicles, delivery trucks, and emergency generators. Notably, Phase 2 operations would not require fuel trucks and thus, the GSE emissions would be zero.

Table 15
Estimated Daily Operational Emissions (pounds) – Phase 2 With Project Compared to Baseline

| Emission Source                | СО    | VOC  | NO <sub>x</sub> | SO <sub>2</sub> | PM <sub>10</sub> | PM <sub>10</sub> |
|--------------------------------|-------|------|-----------------|-----------------|------------------|------------------|
| Aircraft                       | 2,097 | 346  | 2,529           | 165             | 11.2             | 11.2             |
| APU                            | 20.0  | 1.54 | 24.4            | 3.03            | 3.38             | 3.38             |
| GSE                            | -     | -    | -               | -               | -                | -                |
| <b>Employee Motor Vehicles</b> | 49.6  | 0.68 | 3.80            | 0.21            | 1.77             | 0.69             |
| Delivery Trucks                | 25.5  | 0.37 | 1.97            | 0.12            | 0.66             | 0.26             |
| <b>Emergency Generators</b>    | 30.7  | 2.25 | 5.91            | 4.34            | 0.35             | 0.35             |
| Area Sources                   | 0.57  | 22.2 | < 0.01          | <0.01           | < 0.01           | < 0.01           |
| <b>Grand Total</b>             | 2,223 | 373  | 2,565           | 173             | 17.3             | 15.8             |
| Significance Thresholds        | 550   | 55   | 55              | 150             | 150              | 55               |
| Significant?                   | Yes   | Yes  | Yes             | Yes             | No               | No               |

Values reflect rounding of totals. Source: RCH Group, 2022

However, this comparison of the project to the Baseline is influenced by factors that are not attributable to the Project itself. Specifically, the comparison contains future aircraft operations from background growth that are projected to occur with or without the Proposed Project. In order to remove the contribution of background aircraft growth, for CEQA purposes, a second comparison was provided for the Proposed Project and without Proposed Project. This comparison was made for informational purposes only.

- Phase 1 With Project operations compared to the Phase 1 Without Project operations
- Phase 2 With Project operations compared to the Phase 2 Without Project operations

Table 16: Estimated Daily Operational Emissions (pounds) – Phase 1 With Project Compared to Phase 1 Without Project presents the daily criteria air pollutant emissions when compared With Project to the Without Project during Phase 1. As shown, the Proposed Project operational emissions during Phase 1 would exceed SCAQMD significance thresholds for CO, VOC, and NO<sub>x</sub>, primarily due to aircraft, followed by employee vehicles, delivery trucks, and emergency generators.

Table 16
Estimated Daily Operational Emissions (pounds) – Phase 1 With Project Compared to Without Project

| Emission Source                | СО    | VOC  | NO <sub>x</sub> | SO <sub>2</sub> | PM <sub>10</sub> | PM <sub>10</sub> |
|--------------------------------|-------|------|-----------------|-----------------|------------------|------------------|
| Aircraft                       | 955   | 158  | 886             | 67.2            | 4.55             | 4.55             |
| APU                            | 12.7  | 1.00 | 15.4            | 1.89            | 2.07             | 2.07             |
| GSE                            | 0.11  | 0.12 | 0.16            | < 0.01          | 0.01             | 0.01             |
| <b>Employee Motor Vehicles</b> | 60.8  | 0.96 | 5.43            | 0.23            | 1.82             | 0.74             |
| Delivery Trucks                | 28.8  | 0.97 | 2.45            | 0.09            | 0.47             | 0.19             |
| <b>Emergency Generators</b>    | 30.7  | 2.25 | 5.91            | 4.34            | 0.35             | 0.35             |
| Area Sources                   | 0.37  | 15.6 | < 0.01          | <0.01           | < 0.01           | < 0.01           |
| <b>Grand Total</b>             | 1,089 | 179  | 915             | 73.8            | 9.27             | 7.91             |
| Significance Thresholds        | 550   | 55   | 55              | 150             | 150              | 55               |
| Significant?                   | Yes   | Yes  | Yes             | No              | No               | No               |

Values reflect rounding of totals. Source: RCH Group, 2022

Table 17: Estimated Daily Operational Emissions (pounds) – Phase 2 With Project Compared to Without Project presents the daily criteria air pollutant emissions when compared With Project to the Without Project during Phase 2. As shown, the Proposed Project operational emissions during Phase 2 would exceed SCAQMD significance thresholds for CO, VOC, and NO<sub>x</sub>, primarily due to aircraft, followed by employee vehicles, delivery trucks, and emergency generators.

Table 17
Estimated Daily Operational Emissions (pounds) – Phase 2 With Project Compared to Without Project

| Emission Source                | СО    | VOC  | NO <sub>x</sub> | SO <sub>2</sub> | PM <sub>10</sub> | PM <sub>10</sub> |
|--------------------------------|-------|------|-----------------|-----------------|------------------|------------------|
| Aircraft                       | 1,392 | 232  | 1,390           | 104             | 7.05             | 7.05             |
| APU                            | 20.0  | 1.54 | 24.4            | 3.03            | 3.38             | 3.38             |
| GSE                            | -     | -    | -               | -               | -                | -                |
| <b>Employee Motor Vehicles</b> | 49.6  | 0.68 | 3.80            | 0.21            | 1.77             | 0.69             |
| Delivery Trucks                | 25.5  | 0.37 | 1.97            | 0.12            | 0.66             | 0.26             |
| <b>Emergency Generators</b>    | 30.7  | 2.25 | 5.91            | 4.34            | 0.35             | 0.35             |
| Area Sources                   | 0.51  | 22.2 | < 0.01          | <0.01           | < 0.01           | < 0.01           |
| <b>Grand Total</b>             | 1,518 | 259  | 1,426           | 112             | 13.2             | 11.7             |
| Significance Thresholds        | 550   | 55   | 55              | 150             | 150              | 55               |
| Significant?                   | Yes   | Yes  | Yes             | No              | No               | No               |

Values reflect rounding of totals. Source: RCH Group, 2022

The values comparing the With Project to the Without Project are lower than the previously compared With Project to the Baseline Condition; accountable to the baseline aircraft growth which is not related to the Proposed Project.

### **Standby Generators**

The Proposed Project requires that the entire facility be backed up on generator power to provide emergency power primarily for lighting and other emergency building systems. To accomplish this, it is estimated that seven 2.0-megawatt diesel-engine driven generators are required.

Emergency generator emissions were calculated based on compliance with applicable federal emissions standards and compliance with SCAQMD Rule 1470 (Requirements for Stationary Diesel-Fueled Internal Combustion and Other Compression Ignition Engines) mandated emission limits and operating hour constraints. This analysis also assumed that the standby generators would operate up to two hours per day and a total of 50 hours per year for testing and maintenance (per SCAQMD Rule 1470 limit). SCAQMD requires that all internal combustion engines (ICE) greater than 50 brake horsepower (bhp) and gas turbines greater than 2,975,000 Btu per hour obtain a permit to construct prior to installation of the engines at a site.

SCAQMD defines a standby ICE or turbine for non-utility power generation as one that does not operate more than 200 hours a year and is only operated in the event of an emergency power failure or for routine testing and maintenance is considered a standby backup generator for power generation. Operators should petition the SCAQMD's Hearing Board for a variance to operate in excess of the allowed 200 hours before it is anticipated that the hours may be exceeded.

- The internal combustion engines must meet SCAQMD's BACT requirements.
- It is advisable before purchasing any equipment to consult with the SCAQMD and apply for approval of a Permit to Construct from the SCAQMD prior to installation of the engine. Typically, the SCAQMD either issues a Permit to Construct or a Permit to Construct/Operate.
- The Applicant would conduct maintenance and/or testing on each of the seven standby generators on separate days to limit daily emissions from maintenance/testing activities.

# **Summary of Operational Emissions Inventory Results**

The following concluding statements can be made about the operational emissions inventory results:

• The operational emissions would exceed the significance threshold for CO, VOC, NOx, and SO<sub>2</sub> and would be a *significant and unavoidable impact on regional air quality*.

#### 9.0 AMBIENT AIR CONCENTRATION IMPACTS

Dispersion is the process by which atmospheric pollutants spread due to wind and vertical stability. The base data for this type of analysis is emissions inventories. A dispersion model uses an emissions inventory to estimate concentrations of pollutants at specific locations. Dispersion models use hourly average meteorological data, terrain elevation data, and source emission release characteristics to compute downwind pollutant concentrations over periods that can range from one hour to one year.

The dispersion model used for the air quality analysis, USEPA's AERMOD (Version 21112), is state-of-the-art. Given the accuracy of the input data, the model results offer the best available estimates with which to predict ambient concentrations of air pollutants. AERMOD simulates point, area, volume, and line emissions sources. AERMOD was executed using regulatory default options for stack-tip downwash, buoyancy-induced dispersion, and final plume rise, default wind speed profile categories, default potential temperature gradients, and—except for an analysis that was performed to convert predicted concentrations of NO<sub>x</sub> to concentrations of NO<sub>2</sub>—no pollutant decay.

A dispersion modeling analysis was conducted to assess project-related impacts to local air concentrations of CO, NO<sub>2</sub>, PM<sub>10</sub>, PM<sub>2.5</sub>, and SO<sub>2</sub>. Concentrations were compared to SCAQMD's significance thresholds and California/National Ambient Air Quality Standards (CAAQS/NAAQS). The Proposed Project would result in a significant construction and/or operational air quality impact if concentrations from the Proposed Project exceed the significance concentration and operational thresholds set forth in **Table 2**: **Ambient Air Quality Standards for Criteria Pollutants**.

The SCAQMD's recommended thresholds are based on the difference between the maximum monitored ambient pollutant concentrations in the area and the CAAQS and NAAQS. Therefore, the thresholds depend upon the concentrations of pollutants monitored locally with respect to the Project site. For pollutants that already exceed the CAAQS and NAAQS (e.g., PM<sub>10</sub> and PM<sub>2.5</sub>), the thresholds are based on SCAQMD Rule 403 for construction and Rule 1303 for operations. Because the concentration thresholds are designed to attain or maintain the CAAQS and NAAQS, they are set at levels that would protect human health.

Attachment A: Emissions Inventory and Dispersion Modeling Methodology and Assumptions provides documentation of the Ontario International Airport Cargo Development Air Quality Modeling Protocol, which has been reviewed by the SCAQMD, and describes the data used within the air quality modeling and how the air quality modeling would be performed.

The methodology for CO, NO<sub>2</sub>, and SO<sub>2</sub> requires that the project-related contributions for these pollutants be added to existing background concentrations and the summation be compared to the appropriate

threshold. The significance thresholds for  $PM_{10}$  and  $PM_{2.5}$  represent the allowable increase in concentrations above background levels that would not cause or contribute to an exceedance of the CAAQS and NAAQS.

For the air quality analysis, the construction and operational emissions due to the Proposed Project were assessed with respect to the thresholds using dispersion modeling:

- CO The significance thresholds for CO are the 1-hour and 8-hour CAAQS of 23 milligrams per cubic meter (mg/m³) and 10 mg/m³, respectively (or 20 and 9 ppm). For CO, the CAAQS are at least as stringent as the NAAQS, therefore, compliance with CAAQS indicates compliance with NAAQS. The project incremental concentrations were added to background concentrations before comparison to the ambient standards.
- $NO_2$  The significance thresholds for the 1-hour  $NO_2$  concentration is the 1-hour  $NO_2$  CAAQS of 339  $\mu g/m^3$  (0.18 ppm). The significance thresholds for the 1-hour  $NO_2$  concentration is the 1-hour  $NO_2$  CAAQS of 57  $\mu g/m^3$  (0.03 ppm), which is more stringent than the annual  $NO_2$  NAAQS of 100  $\mu g/m^3$  (0.053 ppm), therefore, compliance with CAAQS indicates compliance with NAAQS. The project incremental concentrations were added to background concentrations before comparison to the ambient standards.
- $SO_2$  The significance thresholds for the 1-hour  $SO_2$  concentration is the 1-hour  $SO_2$  CAAQS of 655  $\mu$ g/m³ (0.25 ppm) and the 1-hour  $SO_2$  NAAQS of 196  $\mu$ g/m³ (0.075 ppm). The significance thresholds for the daily  $SO_2$  concentration is the 24-hour  $SO_2$  CAAQS of 105  $\mu$ g/m³ (0.04 ppm). The 3-hour NAAQS for  $SO_2$  is 1,300  $\mu$ g/m³ (0.5 ppm), which is double the value of the 1-hour  $SO_2$  CAAQS, therefore, the significance determination for the 1-hour  $SO_2$  CAAQS represents the significance determination of the 3-hour  $SO_2$  for NAAQS. The project incremental concentrations were added to background concentrations before comparison to the ambient standards.
- PM<sub>10</sub> and PM<sub>2.5</sub> The significance thresholds for PM<sub>10</sub> and PM<sub>2.5</sub> concentrations ate the CEQA thresholds developed by the SCAQMD. For both PM<sub>10</sub> and PM<sub>2.5</sub>, SCAQMD develop separate daily thresholds for construction (10.4 μg/m³) and operations (2.5 μg/m³). SCAQMD also developed an annual threshold for PM<sub>10</sub> of 1.0 μg/m³ applicable to both construction and operations. These thresholds are relative to the project incremental impacts; thus, project-related concentrations were not added to background constriction before comparing to these thresholds.

**Table 18: Estimated Concentration Impacts from Construction Activities – Phase 1** provides the Proposed Project air concentrations from construction activities for nearby receptors.

### **Ambient Air Quality Concentrations Due to Construction Activities**

An air quality analysis was conducted to determine the ambient concentrations at nearby receptors which would result from project construction activities. **Attachment A: Emissions Inventory and Dispersion Modeling Methodology and Assumptions** provides detailed information about the location of air quality receptors used in the dispersion modeling analysis of criteria pollutants (NO<sub>2</sub>, CO, SO<sub>2</sub>, PM<sub>10</sub>, and PM<sub>2.5</sub>). These receptors are designed to represent offsite locations where a person has access and can be situated for an hour or longer at a time (which is different from the HRA receptors which are designed to represent specific residences, schools, daycares, and offsite worker locations). The ambient air quality standards analysis results are presented for Phase 1 and 2. The maximum impacts due to construction activities occur near the Project site along the Airport boundary and dissipate moderately within 1,000 feet of the Project site. Phase 1 construction activities would occur during 2023 and 2024 while Phase 2 construction activities would occur from 2025 through 2029.

As shown in Table 18: Estimated Concentration Impacts from Construction Activities – Phase 1, for the air quality receptors during project construction during Phase 1, the maximum incremental 1-hour NO<sub>2</sub> impacts, including background concentrations, would be 0.09 ppm, which is below the State threshold of 0.18 ppm. The maximum project construction incremental annual NO<sub>2</sub> impacts including background concentrations would be 0.02 ppm, which is below the thresholds of 0.03 ppm (state) and below the threshold of 0.053 ppm (federal). Therefore, construction activities would not exceed the 1-hour and annual NO<sub>2</sub> thresholds and would be a *less than significant air quality impact of NO<sub>2</sub> due to construction activities during Phase 1*.

As shown in **Table 18: Estimated Concentration Impacts from Construction Activities – Phase 1**, for the air quality receptors during Project construction during Phase 1, the maximum incremental 24-hour and annual  $PM_{10}$  impacts would be  $3.67 \, \mu g/m^3$  and  $0.09 \, \mu g/m^3$ , respectively. Impacts would be below the 24-hour  $PM_{10}$  threshold of  $10.4 \, \mu g/m^3$  and the annual  $PM_{10}$  threshold of  $1.0 \, \mu g/m^3$ . The Project construction maximum incremental 24-hour  $PM_{2.5}$  impacts would be  $0.97 \, \mu g/m^3$ , which would be below the 24-hour  $PM_{2.5}$  threshold of  $10.4 \, \mu g/m^3$ . Therefore, construction activities would result in a *less than significant air quality impact of PM\_{10} and PM\_{2.5} due to construction activities Phase 1. The PM\_{10} and PM\_{2.5} concentrations include construction exhaust and fugitive dust.* 

Additionally, as shown in **Table 18: Estimated Concentration Impacts from Construction Activities – Phase 1**, for the air quality receptors during project construction, the maximum incremental  $SO_2$  and CO impacts including background concentrations would be well below the significance thresholds and would be a *less than significant air quality impact of SO\_2 and CO due to construction activities during Phase 1.* 

Table 18
Estimated Concentration Impacts from Construction Activities – Phase 1

| Criteria                             | CAAQS<br>1-Hour<br>NO <sub>2</sub><br>(ppm) | CAAQS<br>Annual<br>NO <sub>2</sub><br>(ppm) | NAAQS<br>Annual<br>NO <sub>2</sub><br>(ppm) | 24-Hour<br>PM <sub>10</sub><br>(μg/m <sup>3</sup> ) | Annual<br>PM <sub>10</sub><br>(μg/m <sup>3</sup> ) | 24-Hour<br>PM <sub>2.5</sub><br>(μg/m <sup>3</sup> ) | CAAQS<br>1-Hour<br>SO <sub>2</sub><br>(ppm) | NAAQS<br>1-Hour<br>SO <sub>2</sub><br>(ppm) | 24-Hour<br>SO <sub>2</sub><br>(ppm) | 1-Hour<br>CO<br>(ppm) | 8-Hour<br>CO<br>(ppm) |
|--------------------------------------|---|---|---|---|--|--|---|---|-------------------------------------|-----------------------|-----------------------|
| Phase 1 Project Increment            | 0.02  | < 0.01                                      | <0.01                                       | 3.67  | 0.09   | 0.97   | <0.01                                       | <0.01                                       | < 0.01                              | 0.12                  | 0.01                  |
| Background Concentration             | 0.08  | 0.02  | 0.02  |   |  |  | <0.01                                       | <0.01                                       | <0.01                               | 2.70                  | 1.20                  |
| Total Concentration                  | 0.09  | 0.02  | 0.02  | 3.67  | 0.09   | 0.97   | <0.01                                       | <0.01                                       | <0.01                               | 2.82                  | 1.21                  |
| Significance Threshold               | 0.18  | 0.03  | 0.053                                       | 10.4  | 1.00   | 10.4   | 0.25  | 0.075                                       | 0.04                                | 20.0                  | 9.00                  |
| Potentially Significant (Yes or No)? | No  | No  | No  | No  | No   | No   | No  | No  | No                                  | No                    | No                    |
| Percent of Threshold                 | 52  | 63  | 36  | 35  | 9  | 9  | 1   | 4   | 3                                   | 14                    | 13                    |

Source: RCH Group, 2022

Total concentrations reflect rounding of values. Per SCAQMD guidance,  $PM_{10}$  and  $PM_{2.5}$  impacts do not include background concentrations.

Table 19
Estimated Concentration Impacts from Construction Activities – Phase 2

| Criteria                             | CAAQS<br>1-Hour<br>NO <sub>2</sub><br>(ppm) | CAAQS<br>Annual<br>NO <sub>2</sub><br>(ppm) | NAAQS<br>Annual<br>NO <sub>2</sub><br>(ppm) | 24-Hour<br>PM <sub>10</sub><br>(μg/m <sup>3</sup> ) | Annual<br>PM <sub>10</sub><br>(μg/m <sup>3</sup> ) | 24-Hour<br>PM <sub>2.5</sub><br>(μg/m <sup>3</sup> ) | CAAQS<br>1-Hour<br>SO <sub>2</sub><br>(ppm) | NAAQS<br>1-Hour<br>SO <sub>2</sub><br>(ppm) | 24-Hour<br>SO <sub>2</sub><br>(ppm) | 1-Hour<br>CO<br>(ppm) | 8-Hour<br>CO<br>(ppm) |
|--------------------------------------|---|---|---|---|--|--|---|---|-------------------------------------|-----------------------|-----------------------|
| Phase 2 Project Increment            | 0.02  | <0.01                                       | <0.01                                       | 3.66  | 0.11   | 0.65   | <0.01                                       | <0.01                                       | <0.01                               | 0.14                  | 0.01                  |
| Background Concentration             | 0.08  | 0.02  | 0.02  |   |  |  | 0.10  | 1.03  | <0.01                               | 2.70                  | 1.20                  |
| Total Concentration                  | 0.09  | 0.02  | 0.02  | 3.66  | 0.11   | 0.65   | <0.01                                       | <0.01                                       | <0.01                               | 2.84                  | 1.21                  |
| Significance Threshold               | 0.18  | 0.03  | 0.053                                       | 10.4  | 1.00   | 10.4   | 0.25  | 0.075                                       | 0.04                                | 20.0                  | 9.00                  |
| Potentially Significant (Yes or No)? | No  | No  | No  | No  | No   | No   | No  | No  | No                                  | No                    | No                    |
| Percent of Threshold                 | 51  | 63  | 36  | 35  | 11   | 6  | 1   | 4   | 3                                   | 14                    | 13                    |

Source: RCH Group, 2022

 $Total\ concentrations\ reflect\ rounding\ of\ values.\ Per\ SCAQMD\ guidance,\ PM_{10}\ and\ PM_{2.5}\ impacts\ do\ not\ include\ background\ concentrations.$ 

**Table 19: Estimated Concentration Impacts from Construction Activities – Phase 2** provides the Proposed Project air concentrations from construction activities for nearby receptors.

As shown in Table 19: Estimated Concentration Impacts from Construction Activities – Phase 2, for the air quality receptors during project construction during Phase 2, the maximum incremental 1-hour NO<sub>2</sub> impacts, including background concentrations, would be 0.09 ppm, which is below the State threshold of 0.18 ppm. The maximum project construction incremental annual NO<sub>2</sub> impacts including background concentrations would be 0.02 ppm, which is below the thresholds of 0.03 ppm (state) and below the threshold of 0.053 ppm (federal). Therefore, construction activities would not exceed the 1-hour and annual NO<sub>2</sub> thresholds and would be a *less than significant air quality impact of NO<sub>2</sub> due to construction activities during Phase 2*.

For the air quality receptors during project construction during Phase 2, the maximum incremental 24-hour and annual  $PM_{10}$  impacts would be 3.66  $\mu g/m^3$  and 0.11  $\mu g/m^3$ , respectively. The project construction maximum incremental 24-hour  $PM_{2.5}$  impacts would be 0.65  $\mu g/m^3$ , which would be below the 24-hour  $PM_{2.5}$  threshold of 10.4  $\mu g/m^3$ . Therefore, construction activities would result in a *less than significant air quality impact of PM\_{10} and PM\_{2.5} due to construction activities during Phase 2. The PM\_{10} and PM\_{2.5} concentrations include construction exhaust and fugitive dust.* 

Additionally, as shown in **Table 19: Estimated Concentration Impacts from Construction Activities – Phase 2**, for the air quality receptors during project construction during Phase 2, the maximum incremental  $SO_2$  and CO impacts including background concentrations would be well below the significance thresholds and would be a *less than significant air quality impact of*  $SO_2$  *and CO due to construction activities during Phase* 2.

As discussed previously, the federal and State standards have been set at levels considered safe to protect public health, including the health of "sensitive" populations, such as asthmatics, children, and the elderly with a margin of safety; and to protect public welfare, including protection against decreased visibility and damage to animals, crops, vegetation, and buildings. Based on the results shown in **Table 18: Estimated Concentration Impacts from Construction Activities – Phase 1** and **Table 19: Estimated Concentration Impacts from Construction Activities – Phase 2**, construction of the proposed Project is not likely to result in adverse health effects as a result of its criteria air pollutant emissions.

# **Ambient Air Quality Concentrations Due to Operational Activities**

An air quality analysis was conducted to determine the ambient concentrations at nearby receptors which would result from project operations. Proposed Project includes the operation of aircraft, APU, GSE, stationary sources, and employee vehicles and delivery trucks. For the air dispersion modeling, to evaluate

impacts associated with the Proposed Project in isolation (i.e., without including impacts associated with existing airport operations), concentrations associated with the Baseline Condition was subtracted from future year with project concentrations (i.e., project-related concentrations). Then, to determine the total concentrations for CO, SO<sub>2</sub>, and NO<sub>2</sub>, these project-related concentrations were added to a background concentration (i.e., representing other nearby emission sources not associated with the airport or the project) based on nearby existing ambient monitoring station(s). For 1-hour NO<sub>2</sub> concentrations, the background concentrations were based on seasonal/temporal computations. For CO, SO<sub>2</sub>, and NO<sub>2</sub>, these total concentrations were compared to the California and National AAQS. Per SCAQMD guidance, the project-related concentrations of PM<sub>10</sub> and PM<sub>2.5</sub> were compared to the SCAQMD significance thresholds for PM<sub>10</sub> and PM<sub>2.5</sub> (without adding background concentrations). Further information on the background concentrations is provided in Attachment A: Emissions Inventory and Dispersion Modeling Methodology and Assumptions.

- Phase 1 With Project operations compared to the Baseline Condition
- Phase 2 With Project operations compared to the Baseline Condition

Table 20: Estimated Operational Concentration Impacts – Phase 1 With Project Compared to Baseline provides the Proposed Project air concentrations during Phase 1 With Project compared to the Baseline Condition.

**Table 21: Estimated Operational Concentration Impacts – Phase 2 With Project Compared to Baseline** provides the Proposed Project air concentrations during Phase 2 With Project compared to the Baseline Condition.

As shown in Table 20: Estimated Operational Concentration Impacts – Phase 1 With Project Compared to Baseline, for the air quality receptors during project operations, the incremental 1-hour NO<sub>2</sub> impacts, including background concentrations, would be a maximum of 0.13 ppm, which is below the State threshold of 0.18 ppm. The maximum project operation incremental annual NO<sub>2</sub> impacts, including background concentrations, would be 0.02 ppm, which is below the thresholds of 0.03 ppm (state) and below the threshold of 0.053 ppm (federal). Therefore, operation activities would not exceed the 1-hour and annual NO<sub>2</sub> thresholds and would result in a *less than significant air quality impact of 1-hour and annual NO<sub>2</sub> due to operation activities during Phase 1*.

Table 20
Estimated Concentration Impacts from Operational Activities – Phase 1 With Project Compared to Baseline

| Criteria   | CAAQS<br>1-Hour<br>NO <sub>2</sub><br>(ppm) | CAAQS<br>Annual<br>NO <sub>2</sub><br>(ppm) | NAAQS<br>Annual<br>NO <sub>2</sub><br>(ppm) | 24-Hour<br>PM <sub>10</sub><br>(μg/m <sup>3</sup> ) | Annual<br>PM <sub>10</sub><br>(μg/m <sup>3</sup> ) | 24-Hour<br>PM <sub>2.5</sub><br>(μg/m <sup>3</sup> ) | CAAQS<br>1-Hour<br>SO <sub>2</sub><br>(ppm) | NAAQS<br>1-Hour<br>SO <sub>2</sub><br>(ppm) | 24-Hour<br>SO <sub>2</sub><br>(ppm) | 1-Hour<br>CO<br>(ppm) | 8-Hour<br>CO<br>(ppm) |
|--|---|---|---|---|--|--|---|---|-------------------------------------|-----------------------|-----------------------|
| Project Increment  |   | <0.01                                       | < 0.01                                      | 0.64  | 0.20   | 0.39   | < 0.01                                      | < 0.01                                      | < 0.01                              | 0.18                  | 0.05                  |
| Background Concentration                                     |   | 0.02  | 0.02  |   |  |  | < 0.01                                      | < 0.01                                      | < 0.01                              | 2.70                  | 1.20                  |
| Total Concentration  | 0.13  | 0.02  | 0.02  | 0.64  | 0.20   | 0.39   | <0.01                                       | <0.01                                       | <0.01                               | 2.88                  | 1.25                  |
| Significance Threshold                                       | 0.18  | 0.03  | 0.0534                                      | 2.5   | 1.0  | 2.5  | 0.25  | 0.075                                       | 0.04                                | 20.0                  | 9.00                  |
| Potentially Significant (Yes or No)?<br>Percent of Threshold | No<br>70                                    | No<br>69                                    | No<br>39                                    | No<br>26  | No<br>20   | No<br>16   | No<br>3                                     | No<br>10                                    | No<br>2                             | No<br>14              | No<br>14              |

Source: RCH Group, 2022

The incremental peak concentration was determined by calculating the difference between the With Project and the Baseline Condition at each receptor, then selecting the maximum value across all receptors. Total concentrations reflect rounding of values. Per SCAQMD guidance,  $PM_{10}$  and  $PM_{2.5}$  impacts do not include background concentrations.

Background NO2 concentrations were included in the AERMOD (as seasonal/temporal values); thus, AERMOD directly calculated the total Project plus background.

Table 21
Estimated Concentration Impacts from Operational Activities – Phase 2 With Project Compared to Baseline

| Criteria                             | CAAQS<br>1-Hour<br>NO <sub>2</sub><br>(ppm) | CAAQS<br>Annual<br>NO <sub>2</sub><br>(ppm) | NAAQS<br>Annual<br>NO <sub>2</sub><br>(ppm) | 24-Hour<br>PM <sub>10</sub><br>(μg/m <sup>3</sup> ) | Annual<br>PM <sub>10</sub><br>(μg/m <sup>3</sup> ) | 24-Hour<br>PM <sub>2.5</sub><br>(μg/m <sup>3</sup> ) | CAAQS<br>1-Hour<br>SO <sub>2</sub><br>(ppm) | NAAQS<br>1-Hour<br>SO <sub>2</sub><br>(ppm) | 24-Hour<br>SO <sub>2</sub><br>(ppm) | 1-Hour<br>CO<br>(ppm) | 8-Hour<br>CO<br>(ppm) |
|--------------------------------------|---|---|---|---|--|--|---|---|-------------------------------------|-----------------------|-----------------------|
| Project Increment                    |   | <0.01                                       | < 0.01                                      | 0.98  | 0.22   | 0.83   | < 0.01                                      | < 0.01                                      | < 0.01                              | 0.21                  | 0.08                  |
| <b>Background Concentration</b>      |   | 0.02  | 0.02  |   |  |  | < 0.01                                      | < 0.01                                      | < 0.01                              | 2.70                  | 1.20                  |
| Total Concentration                  | 0.16  | 0.02  | 0.02  | 0.98  | 0.22   | 0.83   | <0.01                                       | <0.01                                       | <0.01                               | 2.91                  | 1.28                  |
| Significance Threshold               | 0.18  | 0.03  | 0.0534                                      | 2.5   | 1.0  | 2.5  | 0.25  | 0.075                                       | 0.04                                | 20.0                  | 9.00                  |
| Potentially Significant (Yes or No)? | No  | No  | No  | No  | No   | No   | No  | No  | No                                  | No                    | No                    |
| Percent of Threshold                 | 86  | 75  | 42  | 39  | 22   | 33   | 3   | 9   | 3                                   | 15                    | 14                    |

Source: RCH Group, 2022

The incremental peak concentration was determined by calculating the difference between the With Project and the Baseline Condition at each receptor, then selecting the maximum value across all receptors. Total concentrations reflect rounding of values. Per SCAQMD guidance,  $PM_{10}$  and  $PM_{2.5}$  impacts do not include background concentrations.

Background NO2 concentrations were included in the AERMOD (as seasonal/temporal values); thus, AERMOD directly calculated the total Project plus background.

As shown in Table 20: Estimated Operational Concentration Impacts – Phase 1 With Project Compared to Baseline, for the air quality receptors during project operation, the maximum incremental 24-hour and annual  $PM_{10}$  impacts would be  $0.64 \, \mu g/m^3$  and  $0.20 \, \mu g/m^3$ , respectively; impacts would be below the 24-hour  $PM_{10}$  threshold of  $2.5 \, \mu g/m^3$  and below the annual  $PM_{10}$  threshold of  $1.0 \, \mu g/m^3$ . The project operation maximum incremental 24-hour  $PM_{2.5}$  impacts would be  $0.39 \, \mu g/m^3$ , which would be below the 24-hour  $PM_{2.5}$  threshold of  $2.5 \, \mu g/m^3$ . Therefore, operation activities would result in a *less than significant* air quality impact of  $PM_{10}$  and  $PM_{2.5}$  due to operation activities during Phase 1.

Additionally, as shown in **Table 20: Estimated Operational Concentration Impacts** – **Phase 1 With Project Compared to Baseline**, for the air quality receptors during project operation, the maximum incremental  $SO_2$  and CO impacts including background concentrations would be well below the significance thresholds and would be a *less than significant air quality impact of SO\_2 and CO due to operation activities during <i>Phase 1*.

As shown in Table 21: Estimated Operational Concentration Impacts – Phase 2 With Project Compared to Baseline, for the air quality receptors during project operations, the incremental 1-hour  $NO_2$  impacts, including background concentrations, would be a maximum of 0.16 ppm, which is below the State threshold of 0.18 ppm. The maximum project operation incremental annual  $NO_2$  impacts, including background concentrations, would be 0.02 ppm, which is below the thresholds of 0.03 ppm (state) and below the threshold of 0.053 ppm (federal). Therefore, operation activities would not exceed the 1-hour and annual  $NO_2$  thresholds and would result in a less than significant air quality impact of 1-hour and annual  $NO_2$  due to operation activities during Phase 2.

As shown in Table 21: Estimated Operational Concentration Impacts – Phase 2 With Project Compared to Baseline, for the air quality receptors during project operation, the maximum incremental 24-hour and annual  $PM_{10}$  impacts would be  $0.98 \, \mu g/m^3$  and  $0.22 \, \mu g/m^3$ , respectively; impacts would be below the 24-hour  $PM_{10}$  threshold of  $2.5 \, \mu g/m^3$  and below the annual  $PM_{10}$  threshold of  $1.0 \, \mu g/m^3$ . The project operation maximum incremental 24-hour  $PM_{2.5}$  impacts would be  $0.83 \, \mu g/m^3$ , which would be below the 24-hour  $PM_{2.5}$  threshold of  $2.5 \, \mu g/m^3$ . Therefore, operation activities would result in a less than significant air quality impact of  $PM_{10}$  and  $PM_{2.5}$  due to operation activities during Phase 2.

Additionally, as shown in **Table 21: Estimated Operational Concentration Impacts** – **Phase 2 With Project Compared to Baseline**, for the air quality receptors during project operation, the maximum incremental  $SO_2$  and CO impacts including background concentrations would be well below the significance thresholds and would be a *less than significant air quality impact of SO\_2 and CO due to operation activities during <i>Phase 2*.

As with the emissions inventory results, a second comparison was made in order to remove the influence of background airport growth by comparing the concentrations from future year with Proposed Project and the future year without Proposed Project. This comparison was made for informational purposes only.

- Phase 1 With Project operations compared to the Phase 1 Without Project operations
- Phase 2 With Project operations compared to the Phase 2 Without Project operations

Table 22: Estimated Operational Concentration Impacts – Phase 1 With Project Compared to Without Project provides the Proposed Project air concentrations during Phase 1 With Project compared to Without Project.

Table 23: Estimated Operational Concentration Impacts – Phase 2 With Project Compared to Without Project provides the Proposed Project air concentrations during Phase 2 With Project compared to Without Project.

As shown in Table 22: Estimated Operational Concentration Impacts – Phase 1 With Project Compared to Without Project, for the air quality receptors during project operations, the incremental 1-hour NO<sub>2</sub> impacts, including background concentrations, would be a maximum of 0.08 ppm, which is below the State threshold of 0.18 ppm. The maximum project operation incremental annual NO<sub>2</sub> impacts, including background concentrations, would be 0.02 ppm, which is below the thresholds of 0.03 ppm (state) and 0.053 ppm (federal). Therefore, operation activities would not exceed the 1-hour and annual NO<sub>2</sub> thresholds and would result in a *less than significant air quality impact of 1-hour and annual NO<sub>2</sub> due to operation activities during Phase 1*.

As shown in Table 22: Estimated Operational Concentration Impacts – Phase 1 With Project Compared to Without Project, for the air quality receptors during project operation, the maximum incremental 24-hour and annual  $PM_{10}$  impacts would be  $0.65 \, \mu g/m^3$  and  $0.20 \, \mu g/m^3$ , respectively; impacts would be below the 24-hour  $PM_{10}$  threshold of  $2.5 \, \mu g/m^3$  and below the annual  $PM_{10}$  threshold of  $1.0 \, \mu g/m^3$ . The project operation maximum incremental 24-hour  $PM_{2.5}$  impacts would be  $0.40 \, \mu g/m^3$ , which would be below the 24-hour  $PM_{2.5}$  threshold of  $2.5 \, \mu g/m^3$ . Therefore, operation activities would result in a *less than significant air quality impact of PM\_{10} and PM\_{2.5} due to operation activities during Phase 1.* 

Table 22
Estimated Concentration Impacts from Operational Activities – Phase 1 With Project Compared to Without Project

| Criteria  | CAAQS<br>1-Hour<br>NO <sub>2</sub><br>(ppm) | CAAQS<br>Annual<br>NO <sub>2</sub><br>(ppm) | NAAQS<br>Annual<br>NO <sub>2</sub><br>(ppm) | 24-Hour<br>PM <sub>10</sub><br>(μg/m <sup>3</sup> ) | Annual<br>PM <sub>10</sub><br>(μg/m <sup>3</sup> ) | 24-Hour<br>PM <sub>2.5</sub><br>(μg/m <sup>3</sup> ) | CAAQS<br>1-Hour<br>SO <sub>2</sub><br>(ppm) | NAAQS<br>1-Hour<br>SO <sub>2</sub><br>(ppm) | 24-Hour<br>SO <sub>2</sub><br>(ppm) | 1-Hour<br>CO<br>(ppm) | 8-Hour<br>CO<br>(ppm) |
|---|---|---|---|---|--|--|---|---|-------------------------------------|-----------------------|-----------------------|
| Project Increment   |   | <0.01                                       | <0.01                                       | 0.65  | 0.20   | 0.40   | < 0.01                                      | < 0.01                                      | < 0.01                              | 0.15                  | 0.04                  |
| Background Concentration                                  |   | 0.02  | 0.02  |   |  |  | < 0.01                                      | < 0.01                                      | < 0.01                              | 2.70                  | 1.20                  |
| Total Concentration                                       | 0.08  | 0.02  | 0.02  | 0.65  | 0.20   | 0.40   | <0.01                                       | <0.01                                       | <0.01                               | 2.85                  | 1.24                  |
| Significance Threshold                                    | 0.18  | 0.03  | 0.0534                                      | 2.5   | 1.0  | 2.5  | 0.25  | 0.075                                       | 0.04                                | 20.0                  | 9.00                  |
| Potentially Significant (Yes or No)? Percent of Threshold | No<br>47                                    | No<br>66                                    | No<br>37                                    | No<br>26  | No<br>20   | No<br>16   | No<br>3                                     | No<br>8                                     | No<br>1                             | No<br>14              | No<br>14              |

Source: RCH Group, 2022

The incremental peak concentration was determined by calculating the difference between the With Project and the Without Project at each receptor, then selecting the maximum value across all receptors. Total concentrations reflect rounding of values. Per SCAQMD guidance,  $PM_{10}$  and  $PM_{2.5}$  impacts do not include background concentrations.

Background NO2 concentrations were included in the AERMOD (as seasonal/temporal values); thus, AERMOD directly calculated the total Project plus background.

Table 23
Estimated Concentration Impacts from Operational Activities – Phase 2 With Project Compared to Without Project

| Criteria                             | CAAQS<br>1-Hour<br>NO <sub>2</sub><br>(ppm) | CAAQS<br>Annual<br>NO <sub>2</sub><br>(ppm) | NAAQS<br>Annual<br>NO <sub>2</sub><br>(ppm) | 24-Hour<br>PM <sub>10</sub><br>(μg/m <sup>3</sup> ) | Annual<br>PM <sub>10</sub><br>(μg/m <sup>3</sup> ) | 24-Hour<br>PM <sub>2.5</sub><br>(μg/m <sup>3</sup> ) | CAAQS<br>1-Hour<br>SO <sub>2</sub><br>(ppm) | NAAQS<br>1-Hour<br>SO <sub>2</sub><br>(ppm) | 24-Hour<br>SO <sub>2</sub><br>(ppm) | 1-Hour<br>CO<br>(ppm) | 8-Hour<br>CO<br>(ppm) |
|--------------------------------------|---|---|---|---|--|--|---|---|-------------------------------------|-----------------------|-----------------------|
| Project Increment                    |   | < 0.01                                      | < 0.01                                      | 0.96  | 0.21   | 0.82   | < 0.01                                      | < 0.01                                      | < 0.01                              | 0.37                  | 0.12                  |
| Background Concentration             |   | 0.02  | 0.02  |   |  |  | <0.01                                       | < 0.01                                      | < 0.01                              | 2.70                  | 1.20                  |
| <b>Total Concentration</b>           | 0.09  | 0.02  | 0.02  | 0.96  | 0.21   | 0.82   | <0.01                                       | <0.01                                       | <0.01                               | 3.07                  | 1.32                  |
| Significance Threshold               | 0.18  | 0.03  | 0.0534                                      | 2.5   | 1.0  | 2.5  | 0.25  | 0.075                                       | 0.04                                | 20.0                  | 9.00                  |
| Potentially Significant (Yes or No)? | No  | No  | No  | No  | No   | No   | No  | No  | No                                  | No                    | No                    |
| Percent of Threshold                 | 51  | 71  | 40  | 38  | 21   | 33   | 3   | 9   | 2                                   | 15                    | 15                    |

Source: RCH Group, 2022

The incremental peak concentration was determined by calculating the difference between the With Project and the Without Project at each receptor, then selecting the maximum value across all receptors. Total concentrations reflect rounding of values. Per SCAQMD guidance,  $PM_{10}$  and  $PM_{2.5}$  impacts do not include background concentrations.

Background NO2 concentrations were included in the AERMOD (as seasonal/temporal values); thus, AERMOD directly calculated the total Project plus background.

Additionally, as shown in Table 22: Estimated Operational Concentration Impacts – Phase 1 With Project Compared to Without Project, for the air quality receptors during project operation, the maximum incremental  $SO_2$  and CO impacts including background concentrations would be well below the significance thresholds and would be a *less than significant air quality impact of SO\_2 and CO due to operation activities during Phase 1.* 

Table 23: Estimated Operational Concentration Impacts – Phase 2 With Project Compared to Without Project provides the Proposed Project air concentrations during Phase 2 With Project compared to Without Project.

As shown in Table 23: Estimated Operational Concentration Impacts – Phase 2 With Project Compared to Without Project, for the air quality receptors during project operations, the incremental 1-hour NO<sub>2</sub> impacts, including background concentrations, would be a maximum of 0.09 ppm, which is below the State threshold of 0.18 ppm. The maximum project operation incremental annual NO<sub>2</sub> impacts, including background concentrations, would be 0.02 ppm, which is below the thresholds of 0.03 ppm (state) and 0.053 ppm (federal). Therefore, operation activities would not exceed the 1-hour and annual NO<sub>2</sub> thresholds and would result in a *less than significant air quality impact of 1-hour and annual NO<sub>2</sub> due to operation activities during Phase 2*.

As shown in Table 23: Estimated Operational Concentration Impacts – Phase 2 With Project Compared to Without Project, for the air quality receptors during project operation, the maximum incremental 24-hour and annual  $PM_{10}$  impacts would be  $0.96 \, \mu g/m^3$  and  $0.21 \, \mu g/m^3$ , respectively; impacts would be below the 24-hour  $PM_{10}$  threshold of  $2.5 \, \mu g/m^3$  and below the annual  $PM_{10}$  threshold of  $1.0 \, \mu g/m^3$ . The project operation maximum incremental 24-hour  $PM_{2.5}$  impacts would be  $0.82 \, \mu g/m^3$ , which would be below the 24-hour  $PM_{2.5}$  threshold of  $2.5 \, \mu g/m^3$ . Therefore, operation activities would result in a *less than significant air quality impact of PM\_{10} and PM\_{2.5} due to operation activities during Phase 2.* 

Additionally, as shown in Table 23: Estimated Operational Concentration Impacts – Phase 2 With Project Compared to Without Project, for the air quality receptors during project operation, the maximum incremental  $SO_2$  and CO impacts including background concentrations would be well below the significance thresholds and would be a *less than significant air quality impact of SO\_2 and CO due to operation activities during Phase 2.* 

As discussed previously, the federal and State standards have been set at levels considered safe to protect public health, including the health of "sensitive" populations, such as asthmatics, children, and the elderly with a margin of safety; and to protect public welfare, including protection against decreased visibility and damage to animals, crops, vegetation, and buildings. Based on the results shown in **Table 20** through **Table** 

**23**, operation of the Proposed Project is not likely to result in adverse health effects as a result of its criteria air pollutant emissions.

# **Ambient Air Quality Concentrations Associated with Roadway Intersections**

Localized CO concentrations associated with motor vehicle travel on area roadways were evaluated using a screening method based on the California Line Source Dispersion Model (CALINE-4) microscale dispersion model, developed by Caltrans, in combination with EMFAC2021 emission factors. In traffic studies, the term "level of service" (LOS) describes traffic performance at roadway intersections and is generally expressed as a letter grade (A through F, with an F grade reflecting highly congested traffic conditions).

To establish a more accurate record of baseline CO concentrations affecting the Basin, a CO "hot spot" analysis was conducted in 2003 for four busy intersections in Los Angeles at the peak morning and afternoon time periods. The busiest intersection evaluated was at Wilshire Boulevard and Veteran Avenue, which has a daily traffic volume of approximately 100,000 vehicles per day. The SCAQMD 2003 AQMP estimated that the 1-hour concentration for this intersection was 4.6 ppm, which indicates that the most stringent 1-hour CO standard (20.0 ppm) would likely not be exceeded until the daily traffic at the intersection exceeded more than 400,000 vehicles per day. Additionally, the SCAQMD also recommends an evaluation of potential localized CO impacts when a project causes the LOS at a study intersection to worsen from C to D, or if a project increases the V/C ratio at any intersection rated D or worse by 2 percent or more.

None of the Project's studied intersections would exceed 400,000 vehicles per day. Additionally, none of the Project's study intersections worsen from C to D or increase the V/C ratio at any intersection rated D or worse by two percent or more. As such, the Project would not produce the volume of traffic required to generate a CO hot spot in the context of the 2003 AQMP hot spot study.

To further support this conclusion, CO concentration levels were forecasted at the Project's three most potentially impacted intersections using the CALINE-4 dispersion model developed by Caltrans, peak-hour traffic volumes, and conservative meteorological assumptions. The following intersections were evaluated because the Proposed Project's transportation study found that they would operate below LOS standards (i.e., LOS E/F):

1. Euclid Avenue/SR-83 at Mission Boulevard

\_

<sup>58</sup> South Coast Air Quality Management District, 2003 AQMP Appendix V, August 2003.

- Bon View Avenue at Mission Boulevard
- 3. Airport Drive at Haven Avenue

Project-generated traffic volumes are forecasted to have a negligible effect on the projected 1-hour and 8-hour CO concentrations at each of the three intersection locations analyzed. Thus, the project would not cause any new or exacerbate any existing CO hot spots, and, as a result, health impacts related to localized mobile-source CO emissions would not be considered significant. **Attachment A: Emissions Inventory and Dispersion Modeling Methodology and Assumptions** contains a memorandum concerning the CO intersection analysis and detailed results.

### **Summary of Air Quality Concentration Assessment Results**

The following concluding statements can be made about the ambient air quality analysis results:

- The maximum concentrations of the 1-hour and annual NO<sub>2</sub> impacts including background concentrations would not exceed the significance threshold and would be a *less than significant* impact for all offsite receptors due to construction and operational activities during Phase 1 and 2.
- The maximum concentrations of 24-hour and annual PM<sub>10</sub> and 24-hour PM<sub>2.5</sub> would not exceed the significance threshold and would be *less than significant impact for all offsite receptors due to construction and operational activities during Phase 1 and 2.*
- The maximum concentrations of SO<sub>2</sub> and CO including background concentrations would be well below the significance thresholds and would be a *less than significant air quality impact of SO<sub>2</sub> and CO on all nearby receptors due to construction and operational activities during Phase 1 and 2.*

#### 10.0 HEALTH RISK ASSESSMENT

The Proposed Project is expected to emit a variety of air toxics and a health risk assessment (HRA) was completed to evaluate the health impacts of the Proposed Project as required by the SCAQMD. The Proposed Project would constitute a new emission source of diesel particulate matter (DPM) due to its construction activities and haul trucks. Studies have demonstrated that DPM from diesel-fueled engines is a human carcinogen and that chronic (long-term) inhalation exposure to DPM poses a chronic health risk. Secondly, various air toxics would be emitted by the aircraft during operations.<sup>59</sup> The HRA focuses on

<sup>59</sup> Toxic air contaminants are a broad class of compounds known to cause morbidity or mortality. TAC are found in ambient air, especially in urban areas, and are caused by industry, agriculture, fuel combustion, and commercial operations (e.g., gasoline service stations, dry cleaners). TAC are typically found in low concentrations, even near their source (e.g., diesel particulate matter near a freeway). Because chronic exposure can result in adverse health effects, TAC are regulated at the regional, state, and federal level.

impacts on existing residences, schools, offsite workers, and other sensitive populations (including onsite workers within the passenger terminal and other areas within the Airport).

Health effects from carcinogenic air toxics are usually described in terms of individual cancer risk. Individual cancer risk is the likelihood that a person exposed to air toxic concentrations over a 30-year lifetime will contract cancer, based on the use of standard risk-assessment methodology. The maximally exposed individual (MEI) represents the worst—case risk estimate, based on a theoretical person continuously exposed for a lifetime at the point of highest compound concentration in the air. This is a highly conservative assumption since most people do not remain at home all day and on average residents change residences every 11 to 12 years. In addition, this assumption assumes that residents are experiencing outdoor concentrations for the entire exposure period.

The HRA was conducted following methodologies in OEHHA's *Air Toxics Hot Spots Program Guidance Manual for Preparation of Health Risk Assessments*<sup>60</sup> and SCAQMD's *Risk Assessment Procedures for Rule 1401, 1401.1 and 212.*<sup>61</sup> This was accomplished by applying the estimated concentrations at the receptors analyzed to the established cancer risk estimates and acceptable reference concentrations for noncancer health effects.

Recent OEHHA's revisions to its Guidance Manual were primarily designed to ensure that the greater sensitivity of children to cancer and other health risks is reflected in the HRA. For example, OEHHA now recommends that risks be analyzed separately for multiple age groups, focusing especially on young children and teenagers, rather than the past practice of analyzing risks to the general population, without distinction by age. OEHHA also now recommends that statistical "age sensitivity factors" be incorporated into an HRA, and that children's relatively high breathing rates be accounted for. On the other hand, the Guidance Manual revisions also include some changes that would reduce calculated health risks. For example, under the former guidance, OEHHA recommended that residential cancer risks be assessed by assuming 70 years of exposure at a residential receptor; under the Guidance Manual, this assumption is lessened to 30 years.

CARB and OEHHA have identified the following groups of individuals as the most likely to be affected by air pollution: the elderly over 65, children under 14, infants (including in utero in the third trimester of pregnancy), and persons with cardiovascular and chronic respiratory diseases such as asthma,

Office of Environmental Health Hazard Assessment, Air Toxics Hot Spots Program Guidance Manual for Preparation of Health Risk Assessments, February 2015, <a href="http://oehha.ca.gov/air/hot\_spots/hotspots2015.html">http://oehha.ca.gov/air/hot\_spots/hotspots2015.html</a>

<sup>61</sup> South Coast Air Quality Management District, Risk Assessment Procedures for Rule 1401, 1401.1 and 212, September 1, 2017, <a href="http://www.aqmd.gov/docs/default-source/permitting/rule-1401-risk-assessment/riskassessproc-v8-1.pdf?sfvrsn=12">http://www.aqmd.gov/docs/default-source/permitting/rule-1401-risk-assessment/riskassessproc-v8-1.pdf?sfvrsn=12</a>

emphysema, and bronchitis. Some land uses are considered more sensitive to air pollution than others due to the types of population groups or activities involved and are referred to as sensitive receptors. Examples of these sensitive receptors are residences, schools, hospitals, and daycare centers. For health risk assessments, the health impacts are analyzed for individual residents assumed to be standing in their primary outdoor spaces closest to the source of air toxics and for individual offsite workers assumed to be standing outside of a commercial or industrial building.

Land uses surrounding the Airport are primarily industrial/commercial. Distances from the Airport boundary to residential zoned areas are approximately 1,200 feet (0.23 miles) to the northwest, 1,300 feet (0.25 miles) to the southwest, 2,800 feet (0.53 miles) to the north, 3,600 feet (0.68 miles) to the west, and 6,500 feet (1.2 miles) to the south. However, there also are some residences located within the industrial/ commercial areas to the west and south. The closest existing sensitive receptor to the project is a single-family residence on South Grove Avenue, approximately 200 feet north of the airport boundary (approximately 2,000 feet northwest of Runway 8L – 26R). The closest school is the Mariposa Elementary School, approximately 2,000 feet (0.38 miles) north of the airport boundary. The closest hospital is the Kaiser Permanente Ontario Vineyard hospital, approximately 5,300 feet (one mile) south of the airport boundary. Notably, the typical emission sources associated with the Proposed Project are located well within the Airport boundary and are generally located within the southern portion of the Airport (Runway 8R – 26L and south), therefore, the distances from the project emission sources and the receptors are further than noted.

Attachment C: Health Risk Assessment Methodology and Assumptions provides additional methodologies and assumptions.

#### **Health Impacts**

Health risks were not quantified for Existing Conditions as the specific health risks associated with the Airport cannot be assessed independent of all sources of pollutants which contribute to the community's overall risk. However, SCAQMD has conducted studies on carcinogenic risk from exposure to air toxics in the SCAB. The most recent is the Multiple Air Toxics Exposure Study V (MATES V). According to the MATES Data Visualization interactive tool, the area around Ontario has a cumulative cancer risk of 600 per million persons. <sup>62</sup>

The Proposed Project would constitute a new emission source of DPM due to its construction activities. Studies have demonstrated that DPM from diesel-fueled engines is a human carcinogen and that chronic

South Coast Air Quality Management District, Multiple Air Toxics Exposure Study (MATES-V) in the South Coast Air Basin, August 2021, <a href="http://www.aqmd.gov/home/air-quality/air-quality-studies/health-studies/mates-v">http://www.aqmd.gov/home/air-quality/air-quality-studies/health-studies/mates-v</a>

(long-term) inhalation exposure to DPM poses a chronic health impact. Health effects from carcinogenic air toxics are usually described in terms of individual cancer risk. Individual cancer risk is the likelihood that a person exposed to air toxic concentrations over a 70-year lifetime will contract cancer, based on the use of standard risk-assessment methodology and a 30-year exposure duration. The maximally exposed individual (MEI) represents the worst—case risk estimate, based on a theoretical person exposed for a period of 30 years at the highest concentration. This is a highly conservative assumption since most people do not remain in place all day and on average residents change residences every 11 to 12 years and do not stay in the same place of work for 25 years. In addition, this assumes that individuals are experiencing outdoor concentrations for the entire exposure period (even when indoors). A school child exposure duration is between ages 2 and 16 years old, which again, is conservative because the elementary, middle, and high school are not often located at the same location.

The Proposed Project would also constitute a new emission source of DPM due to its delivery truck activities and air toxics due to aircraft operations.

A further description of the sensitive receptors included in the dispersion modeling analysis is provided in **Attachment A: Emissions Inventory and Dispersion Modeling Methodology and Assumptions**.

Peak daily emission estimates were used to estimate short-term air concentrations (1-hour, 8-hour, and 24-hour) while annual emission estimates were used to estimate annual air concentrations. DPM (reported as exhaust emissions of PM<sub>2.5</sub>) and other air toxics emission rates were utilized along with derived concentrations from USEPA's AERMOD atmospheric dispersion model (using a unit emission rate of 1) to calculate air concentrations at receptors in the Project vicinity. The HRA is intended to provide a worst–case estimate of the increased exposure by employing a standard emission estimation program, an accepted pollutant dispersion model, approved toxicity factors, and conservative exposure parameters.

In accordance with OEHHA *Air Toxics Hot Spots Program Guidance Manual for Preparation of Health Risk Assessments*, this HRA was accomplished by applying the highest estimated concentrations of specific air toxics at the receptors analyzed to the established cancer potency factors and acceptable reference concentrations for noncancer health effects. Increased cancer risks were calculated using the modeled concentrations and OEHHA-recommended methodologies for both child exposure (3<sup>rd</sup> trimester through two years of age and ages two through 16 years) and adult exposure (16 to 30 years). The cancer risk calculations were based on applying the OEHHA-recommended age sensitivity factors and breathing rates, as well as the fraction of time at home (100 percent for child and 73 percent for adult), and an exposure duration of 30 years, to the concentration exposures; over a 70-year lifetime. As a conservative assumption, children are assumed to attend a daycare or school near their home and no discount should be taken for time spent outside of the area (i.e., 100 percent fraction of time) affected by the project's

emissions. For worker exposures, it is assumed that the working age begins at 16 years, and that exposures to Project emissions occur during the work shift which is typically up to eight hours per day during workdays. Age-sensitivity factors reflect the greater sensitivity of infants and small children to cancer causing air pollutants.

Per Education Code Section 17213 (School Site Selection and Approval Guide), a school shall only be located where, "the health risks from the facilities or other pollution sources do not and will not constitute an actual or potential endangerment of public health to persons who would attend or be employed at the school." Projects located within ¼ mile of a school that involve the construction or alteration of a facility that might reasonably be anticipated to emit hazardous air emissions, or the handling of an extremely hazardous substance or mixture containing extremely hazardous substances in a quantity equal to or greater than the state threshold quantity specified in subdivision (j) of HSC Section §25532, and that may impose a health or safety hazard to persons who would attend or would be employed at the school, must meet all requirements per CEQA Guidelines §15186 (b)(1)(2).

These conservative methodologies overestimate both noncarcinogenic and carcinogenic health risk, possibly by an order of magnitude or more. Therefore, for carcinogenic risks, the actual probabilities of cancer formation in the populations of concern due to exposure to carcinogenic pollutants are likely to be lower than the risks derived using the HRA methodology. The extrapolation of toxicity data in animals to humans, the estimation of concentration prediction methods within dispersion models; and the variability in lifestyles, fitness and other confounding factors of the human population also contribute to the overestimation of health impacts. Therefore, the results of this HRA, although conducted in accordance with all regulatory agency protocols, are highly overstated. Cancer risk estimates do not mean, and should not be interpreted to mean, that a person will develop cancer from estimated exposures to toxic air pollutants.

SCAQMD currently does not require the evaluation of long-term cancer risk or chronic health impacts for a short-term construction project.<sup>63</sup> The Proposed Project's construction activities would occur over six years (2023 through 2028). The relatively short duration when compared to the 30-year exposure duration would limit exposures to offsite receptors. Secondly, exhaust emissions associated with the construction activities would not exceed the air concentrations significance thresholds (see **Section 10**) and thus, it is anticipated that construction emissions would not pose a threat to health impacts at nearby receptors. Nevertheless, a construction-related health risk assessment was completed.

<sup>63</sup> SCAQMD is currently reviewing and developing guidance for the health risk assessment of construction activities.

For the residential cancer risk, each year of Proposed Project implementation was evaluated separately with an exposure duration of one year, starting with the age bin for infants in utero in the third trimester of pregnancy. The cancer risk results for each year were summed to calculate the total cancer risk during the Proposed Project construction period. The Proposed Project's incremental increase in cancer risk is based on the emissions associated with the Proposed Project's implementation. For non-cancer chronic and acute health risks, the maximum hazard index (HI) was calculated for each year of construction for the Proposed Project. The highest HI for all years would be the maximum HI during the Proposed Project construction period. The Proposed Project's incremental increase in non-cancer chronic and acute health risks is based on the emissions associated with the Proposed Project's implementation. The model conservatively assumes that residents would be standing and breathing outdoors at the location of the property line or primary outdoor space closest to the airport or flight paths between 17 and 21 hours per day (depending on the age group), starting with infants in utero in the third trimester of pregnancy for the first year of Proposed Project implementation. For offsite worker cancer risk, an exposure duration of one year was selected with an assumption of eight hours per day, five days per week of exposure while standing outside, in accordance with the OEHHA guidelines.

The SCAQMD thresholds of significance applied to assess project-level health impacts are the exposure of persons to substantial levels of air toxics resulting in (a) a cancer risk level greater than 10 per one million persons or (b) a noncancerous risk (chronic or acute) hazard index greater than 1 or (c) a cancer burden of greater than 0.5 excess cancer cases. <sup>64</sup>For this threshold, sensitive receptors include residential uses, schools, daycare centers, nursing homes, medical centers, and offsite workers.

# **Health Impacts for Construction Activities**

The SCAQMD currently does not require a HRA to be conducted for short-term emissions from construction equipment. Nevertheless, an analysis was conducted for the proposed project. **Table 24: Estimated Health Impacts from Construction Activities** provides the Proposed Project's health impacts from construction activities for nearby sensitive receptors (i.e., onsite workers, offsite workers, and residence at Hofer Ranch). Notably, the construction health impacts are very low and the influence area is very small, due in large part to the size of construction and the implementation of emissions reduction measures. There is very little geographical overlap between construction health impacts and the operational health impacts.

RCH Group Page **62** of **82** February 23, 2023

South Coast Air Quality Management District, Risk Assessment Procedures for Rule 1401, 1401.1 and 212, September 1, 2017, <a href="http://www.aqmd.gov/docs/default-source/permitting/rule-1401-risk-assessment/riskassessproc-v8-1.pdf?sfvrsn=12">http://www.aqmd.gov/docs/default-source/permitting/rule-1401-risk-assessment/riskassessproc-v8-1.pdf?sfvrsn=12</a>

Table 24
Estimated Health Impacts from Construction Activities

| Criteria                             | Cancer Risk | Chronic Impact |
|--------------------------------------|-------------|----------------|
| Offsite Worker                       | 0.06        | <0.01          |
| Onsite Worker                        | 0.58        | 0.01           |
| Residence                            | 0.06        | <0.01          |
| Significance Threshold               | 10          | 1.0            |
| Potentially Significant (Yes or No)? | No          | No             |

Note: Values in **bold** are in excess of applicable standard.

Source: RCH Group, 2022

As shown in Table 24: Estimated Health Impacts from Construction Activities, the maximum cancer risk from Proposed Project construction emissions would be 0.6 per one million persons for the onsite worker (located to the west of the project site) and less than 0.1 per one million persons for the offsite worker and residence. The maximum chronic health impact modeled would be 0.01.

#### **Health Impacts for Operational Activities**

The HRA focuses on impacts on existing residences, offsite workers, and other sensitive populations (including onsite workers within the passenger terminal and other areas within the Airport) from emissions of air toxics during aircraft operations. Typically, aircraft HAP emissions include formaldehyde in the greatest amount, followed by acetaldehyde, acrolein, benzene, methyl alcohol, and 1,3-butadiene. Attachment C: Health Risk Assessment Methodology and Assumption contains further information on the development of the aircraft HAP emissions inventory and detailed results.

As with the previous air quality dispersion modeling analyses, the project-related health impacts were compared to the SCAQMD significance thresholds:

- Phase 1 With Project operations compared to the Baseline Condition
- Phase 2 With Project operations compared to the Baseline Condition

However, this comparison of the Project to the Baseline is influenced by factors that are not attributable to the Project itself. Specifically, the comparison contains future aircraft operations from background growth that are projected to occur with or without the Proposed Project.<sup>65</sup>

Concentrations increase between Phase 1 and 2, due to the difference between Phase 1 and Phase 2 emissions. Due to the increase of concentrations in later years, the HRA was conducted for a receptor exposed starting with Phase 1 and starting with Phase 2; each for 30 years.

Table 25: Estimated Health Impacts from Operational Activities – With Project Compared to Baseline provides the Proposed Project's health impacts from operational activities for nearby sensitive receptors.

Table 25
Estimated Health Impacts from Operational Activities – With Project Compared to Baseline

| Criteria                             | Cancer Risk | Acute Impact | Chronic Impact |
|--------------------------------------|-------------|--------------|----------------|
|                                      | Pł          | nase 1       |                |
| Residence                            | 2.52        | 0.30         | 0.02           |
| Offsite Worker                       | 0.24        | 0.25         | 0.02           |
| Onsite Worker (non-Terminal)         | 1.98        | 0.40         | 0.19           |
| Onsite Worker (Terminal)             | 0.86        | 0.24         | 0.08           |
| School                               | 0.33        | 0.05         | <0.01          |
| Significance Threshold               | 10          | 1.0          | 1.0            |
| Potentially Significant (Yes or No)? | No          | No           | No             |
|                                      | Pł          | nase 2       |                |
| Residence                            | 4.66        | 0.22         | 0.03           |
| Offsite Worker                       | 0.43        | 0.27         | 0.04           |
| Onsite Worker (non-Terminal)         | 3.22        | 0.66         | 0.31           |
| Onsite Worker (Terminal)             | 0.91        | 0.21         | 0.09           |
| School                               | 0.57        | 0.03         | 0.01           |
| Significance Threshold               | 10          | 1.0          | 1.0            |
| Potentially Significant (Yes or No)? | No          | No           | No             |

Note: Values in **bold** are in excess of applicable standard.

Source: RCH Group, 2022

As shown, the maximum cancer risk from project operations for residence, offsite worker (such as office buildings, retail centers, hotels, hospitals), onsite worker, and school would be 2.5, 0.2, 2.0, and 0.3 per one million persons, respectively (Phase 1) and would be 4.7, 0.4, 3.2, and 0.6 per one million persons, respectively (Phase 2). The maximum exposed residence is located at Hofer Ranch (receptor 1) and secondarily, is located north of the terminal complex (receptor 18). The maximum exposed onsite worker is located to the west of the project site. Thus, the cancer risk for sensitive receptors due to operational activities would be below the SCAQMD threshold of 10 per one million persons and would be *less than significant health impacts for all sensitive receptors due to operational activities*.

Attachment A: Emissions Inventory and Dispersion Modeling Methodology and Assumptions describes and displays the receptors used within the HRA.

The maximum acute health impact modeled to occur at a residence, offsite worker, onsite worker, and school would be less than 0.4 (Phase 1) and 0.7 (Phase 2). The maximum chronic health impact (Phase 1)

modeled to occur at a residence, offsite worker, onsite worker, and school would be less than 0.2 (Phase 1) and 0.3 (Phase 2). Thus, the acute and chronic health impact due to operational activities at all sensitive receptors would be below the project-level threshold of 1 and would be *less than significant for all sensitive receptors due to operational activities*.

Notably, a portion of the health impacts, especially associated with the onsite terminal worker receptor, are attributed to airport growth which would occur with or without the Proposed Project. As shown in Table 25: Estimated Health Impacts from Operational Activities – With Project Compared to Baseline, the cancer risk associated with offsite worker and school receptors are less than one per million. However, the cancer risk associated with residence and onsite worker receptors would be greater than one per million, although in only a limited geographical area. The cancer burden is the estimated increase in the occurrence of cancer cases in a population as a result of exposures to air toxics emissions from the project source over a 70-year exposure duration. The cancer burden for a population unit (city, census tract, subarea or grid) is the product of the number of persons in the population and the estimated individual risk from TAC. The cancer burden only needs to be calculated if the resulting cancer estimates from a 30-year exposure duration is greater than one in one million. For the cancer risks from operational activities compared to baseline, the zone of impact is approximately 2,520 meters (or 7.7 square miles) from the center of the airport (Phase 1) and 3,400 meters (or 13.9 square miles) (Phase 2). The respective population within the zone impact areas are 5,530 and 41,200, respectively, or 722 and 2,966 persons per square mile. 66 Generally, the residential population in the Air Basin is less than 10,360 persons per square mile, but some areas are as high as 18,130 persons per square mile. However, the population density is lower surrounding the project site given the open space and industrial land uses. In general, the population density in Ontario is 3,576 people per square mile. The cancer burden due to operations would be 0.02 (Phase 1) and 0.22 (Phase 2) and therefore, below the SCAQMD threshold of 0.5 excess cancer cases and would therefore be less than significant due to operational activities.

A second comparison was made to remove the influence of background airport growth by comparing the health impacts from future year with Proposed Project and the future year without Proposed Project. This comparison was made for informational purposes only and in which the significance of the Project impacts is not based.

• Phase 1 With Project operations compared to the Phase 1 Without Project operations

RCH Group Page **65** of **82** February 23, 2023

<sup>66</sup> Center for International Earth Science Information Network - CIESIN - Columbia University. 2018. Population Estimation Service, Version 3 (PES-v3). Palisades, NY: NASA Socioeconomic Data and Applications Center, <a href="https://sedac.ciesin.columbia.edu/data/collection/gpw-v4/population-estimation-service">https://sedac.ciesin.columbia.edu/data/collection/gpw-v4/population-estimation-service</a>

Phase 2 With Project operations compared to the Phase 2 Without Project operations

Generally, it would be expected that the impacts when comparing the With Project to Without Project would be less than the impacts when comparing the With Project to Baseline and that Phase 2 impacts would be greater than Phase 1 impacts.

**Table 26: Estimated Health Impacts from Operational Activities – With Compared to Without Project** provides the Proposed Project's health impacts from operational activities for nearby sensitive receptors.

Table 26
Estimated Health Impacts from Operational Activities – With Project Compared to Without Project

| Criteria                             | Cancer Risk | Acute Impact | Chronic Impact |
|--------------------------------------|-------------|--------------|----------------|
|                                      | Pl          | nase 1       |                |
| Residence                            | 2.02        | 0.09         | 0.01           |
| Offsite Worker                       | 0.32        | 0.21         | 0.03           |
| Onsite Worker (non-Terminal)         | 2.34        | 0.56         | 0.23           |
| Onsite Worker (Terminal)             | 0.21        | 0.09         | 0.02           |
| School                               | 0.34        | 0.04         | <0.01          |
| Significance Threshold               | 10          | 1.0          | 1.0            |
| Potentially Significant (Yes or No)? | No          | No           | No             |
|                                      | Pl          | hase 2       |                |
| Residence                            | 3.20        | 0.13         | 0.02           |
| Offsite Worker                       | 0.52        | 0.46         | 0.05           |
| Onsite Worker (non-Terminal)         | 3.38        | 0.73         | 0.32           |
| Onsite Worker (Terminal)             | 0.02        | <0.01        | <0.01          |
| School                               | 0.56        | 0.02         | 0.01           |
| Significance Threshold               | 10          | 1.0          | 1.0            |
| Potentially Significant (Yes or No)? | No          | No           | No             |

Note: Values in **bold** are in excess of applicable standard.

Source: RCH Group, 2022

As shown, the maximum cancer risk from project (Phase 1) operations for residence, offsite worker (such as office buildings, retail centers, hotels, hospitals), onsite worker, and school would be 2.0, 0.3, 2.3, and 0.3 per one million persons, respectively (Phase 1) and would be 3.2, 0.5, 3.4, and 0.6 per one million persons, respectively (Phase 2). The maximum exposed residence is located at Hofer Ranch (receptor 1) and secondarily, is located south-southwest of the airport (receptor 5). The maximum exposed onsite worker is located to the west of the project site. Thus, the cancer risk for sensitive receptors due to operational activities would be below the SCAQMD threshold of 10 per one million persons and would be less than significant health impacts for all sensitive receptors due to operational activities.

The maximum acute health impact modeled to occur at a residence, offsite worker, onsite worker, and school would be less than 0.6 (Phase 1) and 0.7 (Phase 2). The maximum chronic health impact (Phase 1) modeled to occur at a residence, offsite worker, onsite worker, and school would be less than 0.2 (Phase 1) and 0.3 (Phase 2). Thus, the acute and chronic health impact due to operational activities at all sensitive receptors would be below the project-level threshold of 1 and would be *less than significant for all sensitive receptors due to operational activities*.

As shown in Table 26: Estimated Health Impacts from Operational Activities – With Project Compared to Without Project, the cancer risk associated with offsite worker and school receptors are less than one per million. However, the cancer risk associated with residence and onsite worker receptors would be greater than one per million, although in only a very limited geographical area. The maximum exposed residence is at the Hofer Ranch and all other residence cancer risk is less than one per million over a 70-year exposure duration. Therefore, the cancer burden due to operations would be less than 0.01 and below the SCAQMD threshold of 0.5 excess cancer cases and would therefore be *less than significant due to operational activities*.

# **Summary of Health Risk Assessment Results**

The following concluding statements can be made about the health risk assessment results:

- The cancer risk for offsite worker receptors due to construction activities would be below the SCAQMD threshold of 10 per one million persons and would be less than significant health impacts for all offsite worker receptors due to construction activities.
- The cancer risk for all sensitive receptors due to operational activities would be below the SCAQMD
  threshold of 10 per one million persons and would be less than significant health impacts for all
  sensitive receptors due to operational activities.
- The acute and chronic health impacts for offsite worker receptors due to construction activities would be below the SCAQMD threshold of 1 and would be less than significant health impacts for all offsite worker receptors due to construction activities.
- The acute and chronic health impacts for all sensitive receptors due to operational activities would be below the SCAQMD threshold of 1 and would be less than significant health impacts for all sensitive receptors due to operational activities.

## 11.0 GREENHOUSE GAS EMISSIONS

"Global warming" and "global climate change" are the terms used to describe the increase in the average temperature of the earth's near-surface air and oceans since the mid-20th century and its projected continuation. Warming of the climate system is now considered to be unequivocal (IPCC, 2007), with global surface temperature increasing approximately 1.33 degrees Fahrenheit (°F) over the last 100 years. Continued warming is projected to increase global average temperature between 2 and 11°F over the next 100 years.

Natural processes and human actions have been identified as the causes of this warming. The International Panel on Climate Change (IPCC) concludes that variations in natural phenomena such as solar radiation and volcanoes produced most of the warming from pre-industrial times to 1950 and had a small cooling effect afterward. After 1950, however, increasing GHG concentrations resulting from human activity such as fossil fuel burning, and deforestation have been responsible for most of the observed temperature increase.<sup>67</sup> These basic conclusions have been endorsed by more than 45 scientific societies and academies of science, including all of the national academies of science of the major industrialized countries. Since 2007, no scientific body of national or international standing has maintained a dissenting opinion.

Increases in GHG concentrations in the earth's atmosphere are thought to be the main cause of human-induced climate change. GHG naturally trap heat by impeding the exit of solar radiation that has hit the earth and is reflected back into space. Some GHG occur naturally and are necessary for keeping the earth's surface inhabitable. However, increases in the concentrations of these gases in the atmosphere during the last 100 years have decreased the amount of solar radiation that is reflected back into space, intensifying the natural greenhouse effect and resulting in the increase of global average temperature.<sup>68</sup>

Gases that trap heat in the atmosphere are referred to as GHG because they capture heat radiated from the sun as it is reflected back into the atmosphere, much like a greenhouse does. The accumulation of GHG has been implicated as the driving force for global climate change. The primary GHG are carbon dioxide  $(CO_2)$ , methane  $(CH_4)$ , and nitrous oxide  $(N_2O)$ , ozone, and water vapor.

<sup>67</sup> International Panel on Climate Change, 2014: Climate Change 2014: Synthesis Report. Contribution of Working Groups I, II and III to the Fifth Assessment Report of the Intergovernmental Panel on Climate Change [Core Writing Team, R.K. Pachauri and L.A. Meyer (eds.)]. IPCC, Geneva, Switzerland, 151 pp. <a href="https://www.ipcc.ch/site/assets/uploads/2018/05/SYR">https://www.ipcc.ch/site/assets/uploads/2018/05/SYR</a> AR5 FINAL full wcover.pdf

International Panel on Climate Change, 2014: Climate Change 2014: Synthesis Report. Contribution of Working Groups I, II and III to the Fifth Assessment Report of the Intergovernmental Panel on Climate Change [Core Writing Team, R.K. Pachauri and L.A. Meyer (eds.)]. IPCC, Geneva, Switzerland, 151 pp. https://www.ipcc.ch/site/assets/uploads/2018/05/SYR AR5 FINAL full wcover.pdf

While the presence of the primary GHG in the atmosphere are naturally occurring,  $CO_2$ ,  $CH_4$ , and  $N_2O$  are also emitted from human activities, accelerating the rate at which these compounds occur within earth's atmosphere. Emissions of  $CO_2$  are largely by-products of fossil fuel combustion, whereas methane results from off-gassing associated with agricultural practices and landfills. Other GHG include hydrofluorocarbons, perfluorocarbons, and sulfur hexafluoride, and are generated in certain industrial processes. Greenhouse gases are typically reported in "carbon dioxide-equivalent" measures ( $CO_2e$ ). <sup>69</sup>

There is international scientific consensus that human-caused increases in GHG have and will continue to contribute to global warming. Potential global warming impacts may include, but are not limited to, loss in snowpack, sea level rise, more extreme heat days per year, more high ozone days, more large forest fires, and more drought years. Secondary effects are likely to include a global rise in sea level, impacts to agriculture, changes in disease vectors, and changes in habitat and biodiversity.

# **City of Ontario Climate Action Plan**

The City of Ontario prepared and adopted a Climate Action Plan (CAP). <sup>70</sup> The City prepared the CAP to achieve compliance with State mandates and focus on feasible actions the City can take to minimize adverse impacts on growth and development on global climate change. The CAP contains detailed strategies and measures that will be implemented to reduce GHG emissions. The City's CAP proposes a 2020 emissions reduction target equivalent to 15 percent below 2005 emissions levels and a 2035 emissions reduction target equivalent to 50 percent below 2005 emissions levels.

The City's GHG Emissions Inventory shows building energy use, transportation, commercial and industrial uses, residential uses, waste/wastewater and water use in the city generated 2,503,816 metric tons of  $CO_2e$  in 2008 and 3,127,987 metric tons of  $CO_2e$  in 2020 (projected). Of the sources in this total, the largest contributors include building energy use, transportation, and agriculture sector emissions, which contribute approximately 40 percent, 39 percent, and 10 percent, respectively.

GHG emission reduction measures specified in the CAP include performance standards for projects emitting more the 3,000 metric tons of CO<sub>2</sub>e, building energy efficiency programs, renewable energy requirements, waste diversion, and transportation management.

<sup>69</sup> Because of the differential heat absorption potential of various GHG, GHG emissions are frequently measured in "carbon dioxide-equivalents," which present a weighted average based on each gas's heat absorption (or "global warming") potential.

<sup>70</sup> City of Ontario, *Climate Action Plan*, Adopted November 2014, <a href="https://www.ontarioca.gov/sites/default/files/Ontario-Files/Planning/Applications/Community%20Climate%20Action%20Plan.pdf">https://www.ontarioca.gov/sites/default/files/Ontario-Files/Planning/Applications/Community%20Climate%20Action%20Plan.pdf</a>

# **California Green Building Standards Code**

The California Green Building Standards Code or CALGreen is a regulatory code for all residential, commercial, and school buildings to meet uniform standards in building design intended to minimize impacts on climate change.

CALGreen does not prevent a local jurisdiction from adopting a more stringent code, as State law provides methods for local enhancements. CALGreen recognizes that many jurisdictions have developed existing construction and demolition ordinances, and defers to them as the ruling guidance provided, they provide a minimum 50-percent diversion requirement. CALGreen also provides exemptions for areas not served by construction and demolition recycling infrastructure. State building code provides the minimum standard, which buildings need to meet in order to be certified for occupancy. Enforcement is generally done by the local building official.

The development of CALGreen is intended to cause a reduction in GHG emissions from buildings; promote environmentally responsible, cost-effective, healthier places to live and work; reduce energy and water consumption; and respond to directives issued by the Governor, such as Assembly Bill 32, calling for the reduction of Statewide GHG emissions to 1990 levels by 2020. In short, CALGreen was established to reduce construction waste; make buildings more efficient in the use of materials and energy; and reduce environmental impacts during and after project construction.

CALGreen contains requirements for construction site selection, storm water control during construction, construction waste reduction, indoor water use reduction, material selection, natural resource conservation, site irrigation conservation, and more. CALGreen provides design options allowing a project designer to determine how best to achieve compliance for a given site or building condition. CALGreen also requires building commissioning, which is a process for verifying that all building systems, like heating and cooling equipment and lighting systems, are functioning at their maximum efficiency. The 2023 CALGreen code went into effect January 1, 2023.

# **California Environmental Quality Act and Climate Change**

Under CEQA, lead agencies are required to disclose the reasonably foreseeable adverse environmental effects of projects they are considering for approval. GHG emissions have the potential to affect the environment because they contribute to global climate change. In turn, global climate change has the potential to cause sea level rise, alter rainfall and snowfall patterns, and affect habitat.

## **Executive Order S-3-05**

Governor Schwarzenegger established Executive Order S-3-05 in 2005, in recognition of California's vulnerability to the effects of climate change. Executive Order S-3-05 set forth a series of target dates by which Statewide emissions of GHG would be progressively reduced, as follows:

- By 2010, reduce GHG emissions to 2000 levels;
- By 2020, reduce GHG emissions to 1990 levels; and
- By 2050, reduce GHG emissions to 80 percent below 1990 levels.

The executive order directed the Secretary of the CalEPA to coordinate a multiagency effort to reduce GHG emissions to the target levels. The Secretary will also submit biannual reports to the governor and California Legislature describing the progress made toward the emissions targets, the impacts of global climate change on California's resources, and mitigation and adaptation plans to combat these impacts. To comply with the executive order, the secretary of CalEPA created the California Climate Action Team, made up of members from various State agencies and commissions. The team released its first report in March 2006. The report proposed to achieve the targets by building on the voluntary actions of California businesses, local governments, and communities and through State incentive and regulatory programs.

# Assembly Bill 32 (California Global Warming Solutions Act of 2006)

California passed the California Global Warming Solutions Act of 2006 (AB 32; California Health and Safety Code Division 25.5, Sections 38500 - 38599). AB 32 establishes regulatory, reporting, and market mechanisms to achieve quantifiable reductions in GHG emissions and establishes a cap on Statewide GHG emissions. AB 32 requires that Statewide GHG emissions be reduced to 1990 levels by 2020. This reduction will be accomplished by enforcing a Statewide cap on GHG emissions that will be phased in starting in 2012. To effectively implement the cap, AB 32 directs CARB to develop and implement regulations to reduce Statewide GHG emissions from stationary sources. AB 32 specifies that regulations adopted in response to AB 1493 should be used to address GHG emissions from vehicles. However, AB 32 also includes language stating that if the AB 1493 regulations cannot be implemented, then CARB should develop new regulations to control vehicle GHG emissions under the authorization of AB 32.

AB 32 requires CARB to adopt a quantified cap on GHG emissions representing 1990 emissions levels and disclose how it arrived at the cap; institute a schedule to meet the emissions cap; and develop tracking, reporting, and enforcement mechanisms to ensure that the State reduces GHG emissions enough to meet the cap. AB 32 also includes guidance on instituting emissions reductions in an economically efficient manner, along with conditions to ensure that businesses and consumers are not unfairly affected by the

reductions. Using these criteria to reduce Statewide GHG emissions to 1990 levels by 2020 would represent an approximate 25 to 30 percent reduction in current emissions levels. However, CARB has discretionary authority to seek greater reductions in more significant and growing GHG sectors, such as transportation, as compared to other sectors that are not anticipated to significantly increase emissions. Under AB 32, CARB must adopt regulations to achieve reductions in GHG to meet the 1990 emissions cap by 2020.

# **Climate Change Scoping Plan**

AB 32 required CARB to develop a Scoping Plan that describes the approach California will take to reduce GHG to achieve the goal of reducing emissions to 1990 levels by 2020. The Scoping Plan was first approved by CARB in 2008 and must be updated every five years. The initial AB 32 Scoping Plan contains the main strategies California will use to reduce the GHG that cause climate change. The initial Scoping Plan has a range of GHG reduction actions which include direct regulations, alternative compliance mechanisms, monetary and nonmonetary incentives, voluntary actions, market-based mechanisms such as a cap-and-trade system, and an AB 32 program implementation fee regulation to fund the program. In August 2011, the initial Scoping Plan was approved by CARB.

The 2013 Scoping Plan Update builds upon the initial Scoping Plan with new strategies and recommendations. The 2013 Update identifies opportunities to leverage existing and new funds to further drive GHG emission reductions through strategic planning and targeted low carbon investments. The 2013 Update defines CARB climate change priorities for the next five years and sets the groundwork to reach California's long-term climate goals set forth in Executive Orders S-3-05 and B-16-2012. The 2013 Update highlights California progress toward meeting the near-term 2020 GHG emission reduction goals defined in the initial Scoping Plan. In the 2013 Update, nine key focus areas were identified (energy, transportation, agriculture, water, waste management, and natural and working lands), along with short-lived climate pollutants, green buildings, and the cap-and-trade program. On May 22, 2014, the First Update to the Climate Change Scoping Plan was approved by the Board, along with the finalized environmental documents. The 2017 Scoping Plan, approved on December 14, 2017, outlines options to meet California's aggressive goals to reduce GHGs by 40 percent below 1990 levels by 2030.

In November of 2022, CARB released the Final 2022 Scoping Plan Update to provide a path to achieving carbon neutrality no later than 2045.<sup>71</sup>

RCH Group Page **72** of **82** February 23, 2023

<sup>71</sup> California Air Resources Board, *Draft 2022 Scoping Plan Update*, May 10, 2022, <a href="https://ww2.arb.ca.gov/ourwork/programs/ab-32-climate-change-scoping-plan#:~:text=The%20Draft%202022%20Scoping%20Plan,neutrality%20no%20later%20than%202045">https://ww2.arb.ca.gov/ourwork/programs/ab-32-climate-change-scoping-plan#:~:text=The%20Draft%202022%20Scoping%20Plan,neutrality%20no%20later%20than%202045</a>

## **Executive Order No. B-30-15**

On April 29, 2015, Executive Order No. B-30-15 was issued to establish a California GHG reduction target of 40 percent below 1990 levels by 2030. Executive Order No. B-30-15 sets a new, interim, 2030 reduction goal intended to provide a smooth transition to the existing ultimate 2050 reduction goal set by Executive Order No. S-3-05 (signed by Governor Schwarzenegger in June 2005). It is designed so State agencies do not fall behind the pace of reductions necessary to reach the existing 2050 reduction goal. Executive Order No. B-30-15 orders "All State agencies with jurisdiction over sources of GHG emissions shall implement measures, pursuant to statutory authority, to achieve reductions of GHG emissions to meet the 2030 and 2050 targets." The Executive Order also states that "CARB shall update the Climate Change Scoping Plan to express the 2030 target in terms of million metric tons of carbon dioxide equivalent." The CARB is currently moving forward with a second update to the Climate Change Scoping Plan to reflect the 2030 reduction target. The updated Scoping Plan will provide a framework for achieving the 2030 target. In September of 2016, the AB 32 was extended to achieve reductions in GHG of 40 percent below 1990 levels by 2030. The new plan, outlined in SB 32, involves increasing renewable energy use, putting more electric cars on the road, improving energy efficiency, and curbing emissions from key industries.

## **Federal Vehicle Standards**

In addition to the regulations applicable to cars and light-duty trucks described above, in 2011, the USEPA and NHTSA announced fuel economy and GHG standards for medium- and heavy-duty trucks for model years 2014 through 2018. The standards for CO<sub>2</sub> emissions and fuel consumption are tailored to three main vehicle categories: combination tractors, heavy-duty pickup trucks and vans, and vocational vehicles. According to the USEPA, this regulatory program will reduce GHG emissions and fuel consumption for the affected vehicles by 6 to 23 percent over the 2010 baselines.

In August 2016, the USEPA and NHTSA announced the adoption of the phase two program related to the fuel economy and GHG standards for medium- and heavy-duty trucks. The phase two program will apply to vehicles with model year 2018 through 2027 for certain trailers, and model years 2021 through 2027 for semi-trucks, large pickup trucks, vans, and all types and sizes of buses and work trucks. The final standards are expected to lower CO<sub>2</sub> emissions by approximately 1.1 billion metric tons and reduce oil consumption by up to 2 billion barrels over the lifetime of the vehicles sold under the program. On September 27, 2019, the USEPA and the NHTSA published the "Safer Affordable Fuel-Efficient (SAFE) Vehicles Rule Part One: One National Program." (84 Fed. Reg. 51,310 (Sept. 27, 2019.) The Part One Rule revokes California's authority to set its own GHG emissions standards and set zero-emission vehicle mandates in California. On March 31, 2020, the USEPA and NHTSA finalized rulemaking for SAFE Part Two, which sets CO<sub>2</sub> emissions standards and corporate average fuel economy (CAFE) standards for passenger vehicles and light duty trucks, covering model years 2021 through 2026.

## **Federal Aviation Standards**

The USEPA and the FAA traditionally work within the standard setting process of the International Civil Aviation Organization's (ICAO's) Committee on Aviation Environmental Protection (CAEP). The ICAO/CAEP leads the effort to establish international emission standards and related requirements that individual nations later adopt into domestic law.

In 2016, the ICAO/CAEP agreed on the first-ever international standards to regulate CO<sub>2</sub> emissions from aircraft. In the same year, the USEPA formally announced that GHG emissions from certain classes of aircraft engines contribute to climate change.<sup>72</sup> In 2017, the ICAO adopted a new aircraft CO<sub>2</sub> emission standard intended to reduce the impact of aviation GHG emissions on the global climate. The USEPA adopted the same GHG emissions standard on January 11, 2021, the first aircraft GHG-related standard in U.S. history.<sup>73</sup> The standard applies to civil subsonic jet aircraft and larger civil subsonic propeller-driven aircraft designed after January 2020 or in production by 2028.

On November 15, 2021, the USEPA filed a motion to govern in the litigation on a rule that put in place commercial aircraft GHG emission standards, which USEPA promulgated in early 2021. That rule implemented the historic international agreement the Obama Administration negotiated in 2016 through ICAO to set the first-ever GHG emission standards for airplanes.

At the same time, in order to effectively address the climate crisis, the Biden Administration recognizes more action is necessary across the transportation sector and in the aviation sector specifically to significantly reduce GHG emissions. As such, the U.S. will press for ambitious new international CO<sub>2</sub> standards at the upcoming round of ICAO negotiations. The Biden Administration announced a series of actions aimed at boosting the development of sustainable aviation fuel and released the U.S. Aviation Climate Action Plan at COP26.<sup>74</sup>

# **Greenhouse Gas Regional Emission Estimates**

In 2019, the United States emitted about 6,558 million metric tons of CO<sub>2</sub>e. Emissions increased from 2018 to 2019 by 1.7 percent. This decrease was driven largely by a decrease in emissions from fossil fuel

RCH Group Page **74** of **82** February 23, 2023

<sup>72</sup> United States Environmental Protection Agency, Final Rule for Finding That Greenhouse Gas Emissions From Aircraft Cause or Contribute to Air Pollution That May Reasonably Be Anticipated To Endanger Public Health and Welfare, (August 15, 2016), <a href="https://www.epa.gov/regulations-emissions-vehicles-and-engines/final-rule-finding-greenhouse-gas-emissions-aircraft">https://www.epa.gov/regulations-emissions-vehicles-and-engines/final-rule-finding-greenhouse-gas-emissions-aircraft</a>

<sup>73</sup> United States Environmental Protection Agency, Control of Air Pollution From Airplanes and Airplane Engines: GHG Emission Standards and Test Procedures, (January 11, 2021), <a href="https://www.epa.gov/regulations-emissions-vehicles-and-engines/control-air-pollution-airplanes-and-airplane-engines-ghg">https://www.epa.gov/regulations-emissions-vehicles-and-engines/control-air-pollution-airplanes-and-airplane-engines-ghg</a>

<sup>74</sup> United States Environmental Protection Agency, Statement on Airplane Greenhouse Gas Emissions Standards Litigation, <a href="https://www.epa.gov/regulations-emissions-vehicles-and-engines/statement-airplane-greenhouse-gas-emissions-standards">https://www.epa.gov/regulations-emissions-vehicles-and-engines/statement-airplane-greenhouse-gas-emissions-standards</a>

combustion resulting from a decrease in total energy use in 2019 compared to 2018 and a continued shift from coal to natural gas and renewables in the electric power sector.<sup>75</sup> GHG emissions in 2018 (after accounting for sequestration from the land sector) were 10.2 percent below 2005 levels. GHG emissions in 2019 (after accounting for sequestration from the land sector) were 13 percent below 2005 levels.

According to the USEPA, a shift from coal to natural gas and the use of renewables in the electric power sector largely drove the reduction. In 2019, the transportation sector (i.e., motor vehicles, aircraft, trains, and ships/boats) contributed 1,876 million metric tons (approximately 29 percent of total emissions) of  $CO_2e$  to those 6,558 million metric tons, with aircraft emissions representing approximately ten percent of the transportation sector's emissions (i.e., approximately 188 million metric tons of  $CO_2e$ ). <sup>76</sup>

In 2019, California emitted approximately 418.2 million metric tons of  $CO_2e$ , 7.0 million metric tons of  $CO_2e$  lower than 2018 levels and 12.8 million metric tons of  $CO_2e$  below the 2020 GHG Limit of 431 million metric tons of  $CO_2e$ ).<sup>77</sup> Consistent with recent years, these reductions have occurred while California's economy has continued to grow and generate jobs. The transportation sector remains the largest source of GHG emissions in the state with 40 percent of the emissions in 2019 but saw a decrease in emissions compared to 2018.<sup>78</sup>

Emissions from the electricity sector account for 14 percent of the inventory and showed a decrease. California in 2019 used more electricity from zero-GHG sources (for the purpose of the GHG inventory, these include hydro, solar, wind, and nuclear energy) than from GHG-emitting sources for both in-state generation and total (in-state plus imports) generation. The industrial sector has seen steady emissions in the past few years and remains at 21 percent of the inventory.<sup>79</sup>

# **Thresholds of Significance**

To date, national standards have not been established for nationwide GHG reduction targets, nor have any regulations or legislation been enacted specifically to address climate change and GHG emissions

<sup>75</sup> United States Environmental Protection Agency, *Inventory of U.S. Greenhouse Gas Emissions and Sinks*, April 2021, <a href="https://www.epa.gov/ghgemissions/inventory-us-greenhouse-gas-emissions-and-sinks-1990-2019">https://www.epa.gov/ghgemissions/inventory-us-greenhouse-gas-emissions-and-sinks-1990-2019</a>

<sup>76</sup> United States Environmental Protection Agency, Inventory of U.S. Greenhouse Gas Emissions and Sinks, April 2021, <a href="https://www.epa.gov/ghgemissions/inventory-us-greenhouse-gas-emissions-and-sinks">https://www.epa.gov/ghgemissions/inventory-us-greenhouse-gas-emissions-and-sinks</a>

<sup>77</sup> California Air Resources Board, *Emissions Trends Report 2000-2019 (2021 Edition)*, <a href="https://ww2.arb.ca.gov/ghg-inventory-data">https://ww2.arb.ca.gov/ghg-inventory-data</a>

<sup>78</sup> California Air Resources Board, Emissions Trends Report 2000-2019 (2021 Edition), https://www2.arb.ca.gov/ghg-inventory-data

<sup>79</sup> California Air Resources Board, Emissions Trends Report 2000-2019 (2021 Edition), https://ww2.arb.ca.gov/ghg-inventory-data

reduction at the Project level. Various efforts have been promulgated at the federal level to improve fuel economy and energy efficiency to address climate change and its associated effects.

The standards of significance applied to the analysis of potential GHG impacts are based on Appendix G of the *CEQA Guidelines*. According to Appendix G evaluation thresholds, the Proposed Project would be considered to have significant air quality impacts if it were to:

- Generate greenhouse gas emissions, either directly or indirectly, that may have a significant effect on the environment; or
- Conflict with an applicable plan, policy, or regulation adopted for the purpose of reducing the emissions of greenhouse gases.

The City of Ontario has not adopted a numerical significance threshold for assessing impacts related to GHG emissions and has not formally adopted a qualified local plan for reducing GHG emissions. Nor have SCAQMD, OPR, CARB, CAPCOA, or any other State or regional agency adopted a numerical significance threshold for assessing GHG emissions that is applicable to the Proposed Project. Assessing the significance of a project's contribution to cumulative global climate change involves: (1) developing pertinent inventories of GHG emissions, and (2) considering project consistency with applicable emission reduction strategies and goals.

To identify if the Proposed Project would "generate GHG, either directly or indirectly, that may have a significant impact on the environment" this analysis looks at whether the Proposed Project would result in a net increase in GHG emissions. This approach reflects the fact that neither USEPA nor CARB nor SCAQMD have established a numeric threshold for determining the significance of GHG emissions.

The estimated construction GHG emissions for the Proposed Project are 7,248 metric tons of CO<sub>2</sub>e. Given the six years of construction, the annual construction GHG emissions for the Proposed Project are 1,208 metric tons of CO<sub>2</sub>e. As indicated, the 30-year amortized construction related GHG emissions would be approximately 242 metric tons of CO<sub>2</sub>e per year. The results of the comparison are presented in **Table 27**: **Estimated Construction Greenhouse Gas Emissions for the Proposed Project (metric tons of CO<sub>2</sub>e).** 

Table 27
Estimated Construction Greenhouse Gas Emissions for the Proposed Project (metric tons of CO₂e)

| Construction Year                              | metric tons of CO₂e |
|--|---------------------|
| 2023   | 2,161               |
| 2024   | 1,737               |
| 2025   | 469                 |
| 2026   | 166                 |
| 2027   | 1,213               |
| 2028   | 1,501               |
| <b>Total Construction Emissions</b>            | 7,248               |
| Total 30-Year Amortized Construction Emissions | 242                 |

Source: RCH Group, 2022

Table 28: Estimated Annual Operational GHG Emissions (metric tons of CO₂e) – Baseline presents the GHG emissions from aircraft for the Baseline Condition (2021).

Table 28
Estimated Annual Operational GHG Emissions (metric tons of CO₂e) − Baseline

| metric tons of CO₂e |  |
|---------------------|--|
| 115,733             |  |

Source: RCH Group, 2022

Table 29: Estimated Annual Operational GHG Emissions (metric tons of CO₂e) – Without Project presents the GHG emissions from aircraft without the Proposed Project.

Table 29
Estimated Annual Operational GHG Emissions (metric tons of CO₂e) – Without Project

| Condition | metric tons of CO₂e |
|-----------|---------------------|
| Phase 1   | 129,057             |
| Phase 2   | 142,451             |

Source: RCH Group, 2022

Table 30: Estimated Annual Operational GHG Emissions (metric tons of CO₂e) – With Project presents the GHG emissions from aircraft and other project-related sources with the Proposed Project.

Table 30
Estimated Annual Operational GHG Emissions (metric tons of CO₂e) − With Project

| Condition | metric tons of CO₂e |
|-----------|---------------------|
| Phase 1   | 195,289             |
| Phase 2   | 243,548             |

Source: RCH Group, 2022

As with the criteria air pollutant emissions inventory, in order to determine the Proposed Project-related operational impacts associated with GHG emissions, the total emissions associated with the Proposed Project that would occur in Phase 1 and Phase 2 including other aircraft operations not associated with the project were compared to the Baseline emissions. The difference between these two conditions was used to determine the significance of the Proposed Project.

- Phase 1 With Project operations compared to the Baseline Condition
- Phase 2 With Project operations compared to the Baseline Condition

Table 31: Estimated Annual Operational GHG Emissions (metric tons of CO<sub>2</sub>e) – With Project Compared to Baseline presents the annual GHG emissions during Phase 1 and 2 when comparing the With Project and Baseline. The Proposed Project operations would result in an increase in GHG emissions of 79,556 metric tons of CO<sub>2</sub>e annually for Phase 1 and 127,815 metric tons of CO<sub>2</sub>e annually for Phase 2 when compared to the Baseline. A majority of the Proposed Project GHG emissions are related to aircraft operations. Based on FAA's AEDT and when comparing With Project to Baseline, the estimated aircraft fuel usage for Phase 1 is 6,437,288 gallons and for Phase 2 is 10,642,404 gallons.

Therefore, the Proposed Project would result in a significant and unavoidable impact from operational GHG emissions.

Table 31
Estimated Annual Operational GHG Emissions (metric tons of CO₂e) − With Project Compared to
Baseline

| Source                         | Phase 1 | Phase 2 |
|--------------------------------|---------|---------|
| Aircraft                       | 62,283  | 103,019 |
| APU                            | 994     | 1,592   |
| GSE                            | 82      | -       |
| <b>Employee Motor Vehicles</b> | 3,902   | 3,622   |
| Delivery Trucks                | 1,528   | 2,064   |
| Emergency Generators           | 353     | 494     |
| Area Sources                   | <1      | <1      |
| Electrical                     | 9,525   | 15,770  |
| Waste                          | 317     | 446     |
| Water                          | 574     | 807     |
| Total Operational Emissions    | 79,556  | 127,815 |

Source: RCH Group, 2022

However, this comparison of the project to the Baseline is influenced by factors that are not attributable to the Project itself. Specifically, the comparison contains future aircraft operations from background growth that are projected to occur with or without the Proposed Project. In order to remove the contribution of background aircraft growth, for CEQA purposes, a second comparison was provided for the Proposed Project and without Proposed Project. This comparison was made for informational purposes only.

- Phase 1 With Project operations compared to the Phase 1 Without Project operations
- Phase 2 With Project operations compared to the Phase 2 Without Project operations

Table 32: Estimated Annual Operational GHG Emissions (metric tons of CO₂e) – With Project Compared to Without Project presents the annual GHG emissions during Phase 1 and 2 when comparing the With Project and Without Project. The Proposed Project operations would result in an increase in GHG emissions of 66,232 metric tons of CO₂e annually for Phase 1 and 101,096 metric tons of CO₂e annually for Phase 2 when compared to the Without Project. Based on FAA's AEDT and when comparing With Project to Without Project, the estimated aircraft fuel usage for Phase 1 is 5,081,761 gallons and for Phase 2 is 7,924,196 gallons.

The employee vehicles and delivery trucks would use approximately 437,890 gallons of gasoline and 150,560 gallons of diesel during Phase 1, respectively. The employee vehicles and delivery trucks would use approximately 406,610 gallons of gasoline and 203,380 gallons of diesel during Phase 2, respectively.

The estimated annual fuel usage for the GSE is 7,975 gallons of diesel during Phase 1. The estimated annual fuel usage, assuming each generator operates of 50 hours per year (2 hours per day) is approximately 34,760 gallons of diesel fuel during Phase 1 and approximately 48,660 gallons of diesel fuel during Phase 2.80 Phase 1 of the proposed Project would require approximately 8.5 MW of power with Phase 2 requiring another 4 MW of power. At full development, the Proposed Project would require approximately 12.5 MW of power.

Table 32
Estimated Annual Operational GHG Emissions (metric tons of CO₂e) – With Project Compared to
Without Project

| Source                         | Phase 1 | Phase 2 |
|--------------------------------|---------|---------|
| Aircraft                       | 48,959  | 76,300  |
| APU                            | 994     | 1,592   |
| GSE                            | 82      | -       |
| <b>Employee Motor Vehicles</b> | 3,902   | 3,622   |
| Delivery Trucks                | 1,528   | 2,064   |
| Emergency Generators           | 353     | 494     |
| Area Sources                   | <1      | <1      |
| Electrical                     | 9,525   | 15,570  |
| Waste                          | 317     | 446     |
| Water                          | 574     | 807     |
| Total Operational Emissions    | 66,232  | 101,096 |

Source: RCH Group, 2022

The Proposed Project would include a 1.5-MW Solar PV Panel system on the rooftop of the Cargo Sorting Building and Parking Structure. Approximately 20 percent of the electrical usage (2,378,973 kilowatts)<sup>81</sup> would be generated by the Solar PV Panel system.

# 12.0 ODOR IMPACTS

The potential for the Proposed Project to generate objectionable odors has also been considered. Land uses generally associated with odor complaints include agricultural uses (livestock and farming), wastewater treatment plants, food processing plants, chemical plants, composting operations, refineries, landfills, dairies, and fiberglass molding facilities. The Proposed Project does not contain land uses typically associated with emitting objectionable odors. Potential odor sources associated with the Proposed Project may result from construction equipment exhaust and the application of asphalt and

<sup>80</sup> Vender Specifications for Standby Generator, <a href="https://www.cat.com/en\_US/products/new/power-systems/electric-power.html">https://www.cat.com/en\_US/products/new/power-systems/electric-power.html</a>

<sup>81</sup> Igssolar, Solar Energy Analysis for DHL Southern California, December 15, 2021.

architectural coatings during construction activities and the temporary storage of typical solid waste (refuse) associated with the Proposed Project's (long-term operational) uses. Standard construction requirements would minimize odor impacts. The construction odor emissions would be temporary, short-term, and intermittent in nature and would cease upon completion of the respective phase of construction and is thus considered less than significant. It is expected that Project-generated refuse would be stored in covered containers and removed at regular intervals in compliance with the City's solid waste regulations. The Proposed Project would also be required to comply with SCAQMD Rule 402 to prevent occurrences of public nuisances. Therefore, odors associated with the Proposed Project construction and operations would be less than significant and no mitigation is required.

# 13.0 CUMULATIVE IMPACTS

The Airport serves an important role in Southern California's supply chain network. The Airport has been modernizing and implementing infrastructure upgrades to meet local and regional demands.

The SCAQMD CEQA Air Quality Handbook states: "[f]rom an air quality perspective, the impact of a project is determined by examining the types and levels of emissions generated by the project and its impact on factors that affect air quality. As such, projects should be evaluated in terms of air pollution thresholds established by the District." According to the SCAQMD, if an individual project results in air emissions of criteria pollutants that exceed the SCAQMD's recommended daily thresholds for project specific impacts, then the project would also result in a cumulatively considerable net increase of these criteria pollutants.

The OIAA recently published a Draft SEIR for the rehabilitation of ONT's Runway 8R-26L and associated airfield improvements. These improvements are proposed so that the airfield meets current FAA standards, safety is improved, and the efficiency of the airfield is enhanced. To implement the improvements, temporary runway closures would be required and the only change in the use of the airfield would result from FAA Air Traffic Control imposed restrictions on the use of Contra Flow operations during nighttime hours (10 p.m. to 7 a.m.).

The Runway 8R-26L runway rehabilitation/reconstruction project is scheduled to begin in 2023 and end in 2025, one of the same years for which the Proposed Project was evaluated. The Runway 8R-26L runway rehabilitation/reconstruction project would not increase operational activities at the Airport and would result in a less than significant impact from construction emissions.

Generally, cumulative air quality conditions in the South Coast Air Basin are considered significant, as the Air Basin is in nonattainment with certain federal and state ambient air quality standards. SCAQMD has provided guidance on an acceptable approach to addressing the cumulative impacts issue for air quality. This guidance states as follows: "As a lead agency, the SCAQMD uses the same significance thresholds for

project-specific and cumulative impacts for all environmental topics analyzed in an Environmental Assessment or Environmental Impact Report ... Projects that exceed the project-specific significance thresholds are considered by the SCAQMD to be cumulatively considerable ... Conversely, projects that do not exceed the project-specific thresholds are generally not considered to be cumulatively significant.

During construction, the Proposed Project's daily criteria pollutant emissions would not exceed SCAQMD thresholds. Implementation of emission reduction measures would further reduce potential construction-related Proposed Project's daily emissions. As such, air quality impacts from the construction of the Proposed Project would be less than significant and would not result in a cumulatively considerable increase of air emissions during the construction period. Construction activities would not exceed the ambient air quality standards at nearby receptors and cumulative impacts would be less than significant.

During operations, the Proposed Project's daily criteria pollutant emissions would exceed SCAQMD thresholds for CO, VOC, SO<sub>2</sub>, and NO<sub>x</sub>. As such, impacts from the Proposed Project would be significant and unavoidable and would result in a cumulatively considerable increase of air emissions during operations. Operations would not exceed the ambient air quality standards at nearby receptors. The maximum cancer risk from construction and operations for existing sensitive receptors would be less than the SCAQMD threshold of 10 per one million persons. The Proposed Project would result in a significant and unavoidable impact from operational GHG emissions.

Based on SCAQMD methodology, the Proposed Project's operational emissions would represent a cumulatively considerable contribution, and thus the Project would also result in a cumulatively significant impact.

## 14.0 SUMMARY

In summary, daily construction emissions would not exceed the SCAQMD significance thresholds, as described in **Section 7**. These impacts are largely due to off-road construction equipment and to a much lesser degree due to offsite construction haul trucks. As shown in **Section 8**, operational emissions would exceed the SCAQMD significance thresholds for CO, VOC, NOx, and SO<sub>2</sub>. However, as presented in **Section 9**, the ambient air concentration impacts due to project construction and operations would be less than significant at all nearby receptors for all pollutants. As shown in **Section 10**, the incremental health impacts associated with construction activities and operations would not exceed significance thresholds at residences, offsite worker, and onsite worker locations. As shown in **Section 11**, the GHG emissions associated with construction and operational activities would be significant and unavoidable.

# Attachment A

# **Emissions Inventory and Dispersion Modeling Methodology** and **Assumptions**

The information in this attachment supplements the air quality analysis and is comprised of the following:

- Operational Emissions Inventory and Dispersion Modeling Supporting Data Describes the data
  and methodologies used to prepare emission inventories and perform air pollutant dispersion
  analysis to evaluate the Proposed Project on the criteria air pollutants/pollutant precursors.
- Air Quality Modeling Protocol Provides documentation of the Ontario International Airport
  Cargo Development Air Quality Modeling Protocol, which has been reviewed by the South Coast Air
  Quality Management District (SCAQMD).

#### **Emission Inventories**

For the assessment of the Proposed Project, daily and annual emissions of carbon monoxide (CO), nitrogen dioxide ( $NO_2$ ), sulfur dioxide ( $SO_2$ ), particulate matter less than 10 micrometers in diameter (coarse or  $PM_{10}$ ), and particulate matter less than 2.5 micrometers in diameter (fine or  $PM_{2.5}$ ) were prepared. Although lead is a criteria pollutant, it was not evaluated because the Proposed Project would not involve piston aircraft and the use of aviation gasoline (avgas), a common source of lead emissions and would have a negligible impact on lead levels in the South Coast Air Basin. To evaluate  $O_3$ , estimates of volatile organic compounds (VOC) and nitrogen oxides ( $NO_x$ )—the precursors to the air pollutant  $O_3$ —were prepared. Emission inventories were also prepared for hazardous air pollutants (HAP) and greenhouse gases (GHG).

The operational emissions inventories were evaluated using the following regulatory models:

California Air Resources Board's (CARB) EMFAC¹ emissions inventory model. EMFAC is the latest
emission inventory model that calculates emission inventories and emission rates for motor vehicles
operating on roads in California. This model reflects CARB's current understanding of how vehicles
travel and how much they emit. EMFAC can be used to show how California motor vehicle emissions
have changed over time and are projected to change in the future.

<sup>1</sup> California Air Resources Board, EMFAC2021 User's Guide, January 15, 2021, https://ww2.arb.ca.gov/sites/default/files/2021-01/EMFAC202x Users Guide 01112021 final.pdf

- CARB OFFROAD<sup>2</sup> emissions inventory model. OFFROAD is the latest emission inventory model that
  calculates emission inventories and emission rates for off-road equipment such as loaders,
  excavators, and off-road haul trucks operating in California. This model reflects CARB's current
  understanding of how equipment operates and how much they emit. OFFROAD can be used to show
  how California off-road equipment emissions have changed over time and are projected to change in
  the future.
- United States Environmental Protection Agency (USEPA) AP-42, Compilation of Air Pollutant Emission Factors, has been published since 1972 as the primary compilation of USEPA's emission factor information. It contains emission factors and process information for more than 200 air pollution source categories. A source category is a specific industry sector or group of similar emitting sources. The emission factors have been developed and compiled from source test data, material balance studies, and engineering estimates.<sup>3</sup>

The aircraft emission inventories were prepared using Version 3d of the Federal Aviation Administration's (FAA's) Aviation Environmental Design Tool (AEDT, Version 3c).<sup>4</sup> The following describe the data used to prepare the emission estimates for aircraft, ground support equipment (GSE), auxiliary power units (APU), motor vehicles (i.e., employee vehicles and delivery trucks), and stationary sources (i.e., emergency generators).

#### **Aircraft Fleet Mix**

The number of aircraft operations and the aircraft fleet mix for the Baseline Condition (2021), Phase 1 (2025) and Phase 2 (2029) are presented in **Table A-1**.<sup>5</sup> In addition to the number of aircraft operations, aircraft fleet mix, and engine assignments, AEDT uses departure stage lengths (manifested as departure aircraft weight). The stage lengths assumed in the air quality analysis were a weighted average of the stage lengths used to prepare the aircraft noise analysis.<sup>6</sup>

California Air Resources Board, OFFROAD Instructions, http://www.arb.ca.gov/msprog/ordiesel/info 1085/oei write up.pdf

United States Environmental Protection Agency, AP 42, Compilation of Air Pollutant Emission Factors, Fifth Edition, Volume I, https://www.epa.gov/air-emissions-factors-and-quantification/ap-42-compilation-air-emissions-factors

<sup>4</sup> Federal Aviation Administration, Aviation Environmental Design Tool (AEDT) Users Guide, September 2017, <a href="https://aedt.faa.gov/">https://aedt.faa.gov/</a>.

<sup>5</sup> An aircraft operation is either a landing or a takeoff; a landing/takeoff cycle or LTO equals 2 operations

<sup>6</sup> Aircraft operations which are not directly part of the proposed project are included in the analysis because the project aircraft results in changes in taxi movements and speeds for all airport aircraft (passenger and other cargo operations).

Table A-1
Aircraft Operations/Fleet Mix/Engine Assignments

|                             |                          | Number o  | of Annual O | perations | Depa      | rture Stage L | ength   |
|-----------------------------|--------------------------|-----------|-------------|-----------|-----------|---------------|---------|
|                             |                          | Baseline  | Phase 1     | Phase 2   | Baseline  | Phase 1       | Phase 2 |
| Aircraft                    | Engine                   | Condition | (2025)      | (2029)    | Condition | (2025)        | (2029)  |
| Airbus A320-NEO             | LEAP-1A26/26E1           | 1,048     | 1,622       | 824       | 3         | 3             | 3       |
| Airbus A321-NEO             | LEAP-1A35A/33/33B2/32/30 | -         | 2,592       | 6,690     | -         | 2             | 2       |
| Airbus A321-NEO             | PW1133G-JM               | -         | 808         | 1,478     | -         | 2             | 2       |
| Airbus A300F4-600 Series    | PW4158                   | 5,768     | 6,226       | 6,750     | 3         | 3             | 3       |
| Airbus A319-100 Series      | CFM56-5B6/2P             | 454       | 522         | 708       | 1         | 2             | 2       |
| Airbus A319-100 Series      | CFM56-5B7/P              | -         | -           | 506       | -         |               | 2       |
| Airbus A319-100 Series      | CFM56-5B9/2P             | -         | -           | 436       | -         |               | 2       |
| Airbus A319-100 Series      | V2522-A5                 | 558       | -           | -         | 1         |               | -       |
| Airbus A320-200 Series      | V2527-A5                 | 678       | 730         | 634       | 3         | 2             | 3       |
| Airbus A320-200 Series      | CFM56-5B4/2              | 1,450     | 1,156       | 820       | 3         | 2             | 3       |
| Airbus A320-200 Series      | CFM56-5B4/3              | 526       | -           | -         | 3         |               | -       |
| Airbus A320-200 Series      | V2527-A5                 | 944       | 830         | 750       | 3         | 2             | 3       |
| Airbus A321-200 Series      | CFM56-5B3/P              | -         | -           | 496       | -         |               | 3       |
| Airbus A321-100 Series      | V2530-A5                 | 474       | -           | -         | 2         |               | -       |
| Airbus A350-900 series      | Trent XWB-84             | 634       | -           | 906       | 8         |               | 8       |
| Raytheon Beech 1900-C       | PT6A-67B                 | 516       | 556         | 602       | 1         | 1             | 1       |
| Raytheon Super King Air 300 | PT6A-60AG                | -         | 466         | -         |           | 1             | -       |
| Boeing 737-7                | LEAP-1B23                | -         | -           | 8,634     |           |               | 1       |
| Boeing 737-8                | LEAP-1B27                | -         | 4,602       | 3,990     |           | 3             | 2       |
| Boeing 737-8                | LEAP-1B28B2C             | -         | 4,714       | 6,122     |           | 3             | 2       |
| Boeing 737-9                | LEAP-1B28/28B2/28B1/28B3 | -         | 460         | 922       |           | 1             | 1       |
| Boeing 737-9                | LEAP-1B28B2C             | -         | -           | 744       |           |               | 1       |
| Boeing 737-700 Series       | CFM56-7B20               | 15,484    | 13,808      | 8,926     | 1         | 1             | 1       |
| Boeing 737-700 Series       | CFM56-7B22               | 1,462     | 1,302       | 838       | 1         | 1             | 1       |
| Boeing 737-700 Series       | CFM56-7B24               | 5,908     | 5,258       | 3,390     | 1         | 1             | 1       |
| Boeing 737-700 Series       | CFM56-7B24/3             | 1,582     | 1,408       | 908       | 1         | 1             | 1       |
| Boeing 737-800 Series       | CFM56-7B24               | 2,440     | 1,030       | 538       | 2         | 2             | 2       |
| Boeing 737-800 Series       | CFM56-7B27               | 5,166     | 2,994       | 1,962     | 2         | 2             | 2       |
| Boeing 737-800 Series       | CFM56-7B24/3             | 1,034     | -           | -         | 2         |               | -       |
| Boeing 737-800 Series       | CFM56-7B26               | -         | 434         | 472       | -         | 2             | 2       |
| Boeing 737-800 Series       | CFM56-7B27E/B1           | 3,870     | 4,168       | 4,518     | 2         | 2             | 2       |

|                                 |                   | Number of Annual Operations |         |         | Depa      | rture Stage L | ength   |
|---------------------------------|-------------------|-----------------------------|---------|---------|-----------|---------------|---------|
|                                 |                   | Baseline                    | Phase 1 | Phase 2 | Baseline  | Phase 1       | Phase 2 |
| Aircraft                        | Engine            | Condition                   | (2025)  | (2029)  | Condition | (2025)        | (2029)  |
| Boeing 737-900 Series           | CFM56-7B26/3      | 466                         | -       | -       | 2         | -             | -       |
| Boeing 737-900-ER               | CFM56-7B27E/B1    | 2,356                       | 1,174   | 1,052   | 2         | 2             | 3       |
| Boeing 747-400 Series Freighter | CF6-80C2B1F       | 744                         | 806     | 862     | 4         | 4             | 4       |
| Boeing 747-8F                   | GEnx-2B67         | 926                         | 1,000   | 1,084   | 4         | 4             | 4       |
| Boeing 757-200 Series Freighter | RB211-535E4       | 2,410                       | 2,602   | 2,822   | 3         | 3             | 3       |
| Boeing 757-200 Series Freighter | PW2040            | 2,120                       | 2,288   | 2,444   | 3         | 3             | 3       |
| Boeing 767-200 Series Freighter | CF6-80A           | 1,374                       | 1,484   | 1,608   | 4         | 4             | 4       |
| Boeing 767-200 Series Freighter | CF6-80A2          | 838                         | 904     | 980     | 4         | 4             | 4       |
| Boeing 767-200 Series Freighter | JT9D-7R4D, -7R4D1 | -                           | -       | 438     | -         | -             | 4       |
| Boeing 767-300 ER Freighter     | CF6-80C2B6F       | 11,902                      | 16,278  | 17,584  | 3         | 3             | 3       |
| Boeing 767-300 ER Freighter     | CF6-80C2B7F       | 434                         | 472     | 568     | 3         | 3             | 3       |
| Boeing 767-300 ER Freighter     | PW4062            | 1,074                       | 1,160   | 1,400   | 3         | 3             | 3       |
| Boeing 777-200-LR               | GE90-110B1        | -                           | 990     | 1,074   | -         | 3             | 3       |
| Boeing 777-300 ER               | GE90-115B         | -                           | 426     | -       | -         | 8             | -       |
| Raytheon Beech 99               | PT6A-28           | 2,336                       | 2,522   | 2,734   | 1         | 1             | 1       |
| Cessna 172 Skyhawk              | IO-360-B          | 2,122                       | 2,480   | 2,296   | 1         | 1             | 1       |
| Cessna 206                      | TIO-540-J2B2      | 440                         | 480     | 472     | 2         | 2             | 2       |
| Cessna 208 Caravan              | PT6A-114A         | 5,730                       | 6,194   | 6,676   | 1         | 1             | 1       |
| Gulfstream G400                 | JT15D-1 series    | -                           | 490     | 542     | -         | 1             | 1       |
| Cessna 525C Citation Jet        | UNKNOWN           | -                           | 462     | 614     | -         | 1             | 1       |
| Cessna 525 Citation Jet         | JT15D-1 series    | 506                         | 694     | 622     | 1         | 1             | 1       |
| Cessna 560 Citation Excel       | PW530             | 662                         | 960     | 950     | 1         | 1             | 1       |
| Cessna 750 Citation X           | AE3007C           | 496                         | 696     | 660     | 2         | 2             | 2       |
| Bombardier Challenger 300       | AE3007A1          | 698                         | 1,094   | 1,200   | 2         | 2             | 2       |
| Bombardier Challenger 600       | CF34-3B/-3B1      | 650                         | 630     | 550     | 1         | 1             | 1       |
| Bombardier CRJ-200              | CF34-3A1          | 2,940                       | 1,916   | -       | 1         | 1             | -       |
| Bombardier CRJ-900              | CF34-8C5          | 2,316                       | 2,168   | 1,376   | 1         | 1             | 1       |
| Boeing MD-10-1 Freighter        | CF6-6D            | 880                         | -       | -       | 2         | -             | -       |
| Embraer EMB120 Brasilia         | PW118             | 564                         | 608     | 660     | 1         | 1             | 2       |
| Embraer ERJ145                  | AE3007A1/1        | -                           | 860     | 968     | -         | 1             | 1       |
| Embraer ERJ175-LR               | CF34-8E5          | 1,310                       | 1,218   | 3,208   | 2         | 2             | 2       |
| Embraer ERJ175                  | CF34-8E5          | 1,600                       | 1,490   | 1,290   | 2         | 2             | 2       |
| Dassault Falcon 900             | TFE731-3          | 438                         | 484     | 1       | 2         | 2             | -       |

|                                     | Number of Annual Operations Departure Stage Ler |           |         | Number of Annual Operations |           |         | ength   |
|-------------------------------------|---|-----------|---------|-----------------------------|-----------|---------|---------|
|                                     |   | Baseline  | Phase 1 | Phase 2                     | Baseline  | Phase 1 | Phase 2 |
| Aircraft                            | Engine  | Condition | (2025)  | (2029)                      | Condition | (2025)  | (2029)  |
| Dassault Falcon 50                  | TFE731-3  | 578       | 620     | 678                         | 2         | 2       | 2       |
| Boeing MD-11 Freighter              | CF6-80C2D1F                                     | 1,876     | 1,328   | 1,492                       | 3         | 3       | 3       |
| Boeing MD-11 Freighter              | PW4460  | 1,418     | 934     | 1,128                       | 3         | 3       | 3       |
| Boeing MD-11                        | CF6-80C2D1F                                     | 924       | 748     | 524                         | 3         | 3       | 3       |
| Boeing MD-11 Freighter              | PW4062  | 1,718     | 1,174   | 1,296                       | 3         | 3       | 3       |
| Piper PA-31 Navajo                  | TIO-540-J2B2                                    | 590       | 638     | 692                         | 1         | 1       | 1       |
| Pilatus PC-12                       | PT6A-67B  | -         | 440     | -                           | -         | 1       | -       |
| Raytheon Premier I                  | JT15D-1 series                                  | 594       | 604     | 454                         | 1         | 1       | 1       |
| Cirrus SR22                         | TIO-540-J2B2                                    | -         | 424     | 560                         | -         | 1       | 1       |
|                                     | Without Project Subtotal                        | 106,026   | 117,626 | 127,122                     |           |         |         |
| Boeing 737-400 Series Freighter     | CFM56-3-B1                                      | -         | 2,496   | 3,744                       | -         | 2       | 2       |
| Boeing 747 8F                       | GEnx-2B67                                       | -         | 1,248   | 2,496                       | -         | 7       | 6       |
| Boeing 767-200 Series Freighter     | CF6-80A   | -         | 1,872   | 3,120                       | -         | 3       | 3       |
| Boeing 767-300 ER Freighter         | CF6-80C2B7F                                     | -         | 1,872   | 3,120                       | -         | 2       | 2       |
| Boeing 777 Freighter                | GE90-110B1                                      | -         | 4,368   | 6,240                       | -         | 6       | 6       |
| Alice Eviation                      | Electric  | -         | 1,872   | 1,872                       | _         | 1       | 1       |
|                                     | Project Subtotal                                | -         | 13,728  | 20,592                      |           |         |         |
| Grand Total 106,026 131,354 147,714 |   |           |         |                             |           |         |         |

Sources: FAA, Operations Network (OPSNET), January 2022 (Actuals), ONT ANOMS, SACC projected operations, and HNTB Analysis, 2022.

With the exception of the number of operations, and for consistency, the aircraft operational data (i.e., fleet, aircraft engine assignments, and runway use) input to the AEDT were data developed in support of the noise analysis. Aircraft with at least 183 operations annually (more than 0.5 operations daily) were retained in the fleet mix for air quality analysis as they represent most of the operations. The retained operations were scaled up to match the total number of operations developed in the fleet mix. The average weighted departure stage lengths were applied. Default GSE and APU assignments in AEDT were applied. Because it is customary for criteria air pollutant and pollutant precursor inventories to be reported in tons on an annual basis, the number of operations were factored to reflect the actual annual (year 2019/2020) and future forecast (year 2023, 2024, and 2025) level of operations for the air quality analysis.

**Table A-2** presents the aircraft operations (i.e., aircraft type, engine assignments<sup>7</sup>, stage lengths<sup>8</sup>, and daily/annual operations), associated with Phase 1 (2025) of the Proposed Action. **Table A-3** presents the aircraft operations associated with Phase 2 (2029) of the Proposed Action.

Table A-2
Proposed Action Aircraft Operations – Phase 1 (2025)

|   |             | Departure    | Annual   | Annual     | Daily    | Daily      |
|---|-------------|--------------|----------|------------|----------|------------|
| Aircraft Description                      | Engine      | Stage Length | Arrivals | Departures | Arrivals | Departures |
| Boeing 737-400 Series Freighter           | CFM56-3-B1  | 2            | 1,248    | 1,248      | 4        | 4          |
| Boeing 747 8F                             | GEnx-2B67   | 7            | 624      | 624        | 2        | 2          |
| Boeing 767-200 Series Freighter           | CF6-80A     | 3            | 936      | 936        | 3        | 3          |
| Boeing 767-300 ER Freighter               | CF6-80C2B7F | 2            | 936      | 936        | 3        | 3          |
| Boeing 777 Freighter                      | GE90-110B1  | 6            | 2,184    | 2,184      | 7        | 7          |
| Alice Eviation                            | -           | 1            | 936      | 936        | 3        | 3          |
|   |             | Total        | 6,864    | 6,864      | 22       | 22         |
| Sources: SACC projected operations, 2022. |             |              |          |            |          |            |

Recommendations from both the FAA and Airlines for America.

<sup>&</sup>lt;sup>8</sup> Great circle distances to each destination were calculated and then matched to the stage length brackets in the FAA air quality model. The stage length was then weighted by the number of operations in each distance bracket to estimate the average stage length.

Table A-3
Proposed Action Aircraft Operations – Phase 2 (2029)

| Aircraft Description                  | Engine                                    | Departure<br>Stage Length | Annual<br>Arrivals | Annual<br>Departures | Daily<br>Arrivals | Daily<br>Departures |
|---------------------------------------|---|---------------------------|--------------------|----------------------|-------------------|---------------------|
| Boeing 737-400 Series Freighter       | CFM56-3-B1                                | 2                         | 1,872              | 1,872                | 6                 | 6                   |
| Boeing 747 8F                         | GEnx-2B67                                 | 6                         | 1,248              | 1,248                | 4                 | 4                   |
| Boeing 767-200 Series Freighter       | CF6-80A                                   | 3                         | 1,560              | 1,560                | 5                 | 5                   |
| Boeing 767-300 ER Freighter           | CF6-80C2B7F                               | 2                         | 1,560              | 1,560                | 5                 | 5                   |
| Boeing 777 Freighter                  | GE90-110B1                                | 6                         | 3,120              | 3,120                | 10                | 10                  |
| Alice Eviation                        | -   | 1                         | 936                | 936                  | 3                 | 3                   |
|                                       |   | Total                     | 10,296             | 10,296               | 33                | 33                  |
| Sources: SACC projected operations, 2 | Sources: SACC projected operations, 2022. |                           |                    |                      |                   |                     |

#### **Aircraft Emission Factors**

AEDT default emission factors were used to estimate aircraft emissions for all aircraft.

#### Aircraft Time-in-Mode

Aircraft have four operational modes—approach, taxi, takeoff, and climbout. AEDT default times in mode were assumed for the approach, takeoff, and climbout modes. Times in mode for taxi-in (for arrivals) and taxi-out (for departures) for the Baseline Condition were obtained from the FAA's Aviation System Performance Metrics (ASPM) database. The taxi times for Phase 1 and Phase were developed by HNTB using airfield simulation models.

Except for ground-based taxi-in/taxi-out, including apron idling and departure runway queue delay, the default aircraft operating times in AEDT by aircraft mode (e.g., approach, take-off, climbout) were used. For the Baseline Conditions, airport-specific times-in-mode for taxi-in and taxi-out were obtained from the FAA Aviation System Performance Metrics (ASPM) database. It was determined that the Baseline Conditions airfield-wide average taxi-in time was 5 minutes and 17 seconds, and the average taxi-out time was 12 minutes and 11 seconds.

Future scenario taxi-in/taxi-out times were obtained through simulations using AirTOP. AirTOP is a gate-to-gate air traffic and airport simulation and assessment software. Future scenario simulations were set up in a way that was consistent with taxiway improvements in the future years. The taxi time outputs from future scenario simulations were compared with the Baseline Conditions simulation output and adjustment factors were calculated. The adjustment factors were applied to the Baseline Conditions annual average taxi times from FAA ASPM database to obtain the future scenario taxi times.<sup>9</sup>

<sup>&</sup>lt;sup>9</sup> AirTOP is a planning tool used to recreate air traffic operations for the Terminal Control Area and the airfield system. It is an advanced network-based model in which the airspace and ground structures are defined with a respective sequence of waypoints and taxiway points. Aircraft movements are then conducted over the points and segments that make up the

**Table A-4** provides the taxi-in/taxi-out time inputs to AEDT by year and alternative. As shown, the Proposed Project would increase the taxi-in times and taxi-out times. This is a result of the greater number of aircraft operations which decreases airfield taxi efficiency.

Table A-4
Aircraft Taxi Times

|  |                     | Taxi Time (Minutes) |                       |  |  |
|--|---------------------|---------------------|-----------------------|--|--|
| Condition  | Alternative         | Taxi In (Arrivals)  | Taxi Out (Departures) |  |  |
| Baseline   |                     | 5:17                | 12:11                 |  |  |
| Dhana 1 (2025)   | No Action           | 5:20                | 13:36                 |  |  |
| Phase 1 (2025)   | No Action with SACC | 5:26                | 14:26                 |  |  |
| Dhana 2 (2020)   | No Action           | 5:21                | 13:39                 |  |  |
| Phase 2 (2029)  No Action with SACC 5:26 14                                      |                     |                     |                       |  |  |
| Source: FAA's Aviation System Performance Metrics (ASPM) database and HNTB, 2022 |                     |                     |                       |  |  |

## **Ground Support Equipment (GSE)/Auxiliary Power Units (APU)**

GSE includes ground equipment essential for passenger and aircraft services, such as aircraft tractors, baggage tractors, belt loader, cargo loader, fuel hydrant cart. and various service trucks. APU provides power to sufficiently large commercial aircraft. In addition to aircraft emissions, GSE and APU are also sources of CO, VOC, NOx, SO<sub>2</sub>, PM<sub>10</sub>, and PM<sub>2.5</sub>, among other pollutants.<sup>10</sup>

#### **GSE/APU Emission Factors**

Default AEDT emission factors were used to prepare emissions for GSE and APU.

## **GSE/APU Operating Time**

Default AEDT operating times were used to prepare emissions for GSE and APU.

The Proposed Project would use electric GSE. The Proposed Project would provide aircraft gate power within the Project site which would reduce APU operating times to less than 26 minutes.

airspace and ground networks. Travel time and delay information is recorded by AirTOP as the input flights traverse the points and segments. To develop the baseline conditions, OIAA worked closely with FAA to accurately represent operations at ONT, which included many meetings with FAA Air Traffic Control Tower staff and ONT Operations staff to review assumptions on taxi routes, speeds, runway occupancy times, in-trail separations, use of airspace routes, runway operating configurations, and specific pilot behaviors. The baseline conditions simulation was calibrated by sharing simulation animations and output statistics with stakeholders for review and comment. Following several rounds of review, a well-calibrated model was established. Future scenario simulations were set up while incorporating potential future ONT projects (e.g., runway closures, temporary suspension of contra flow during construction, and taxiway improvements) in the future years.

<sup>10</sup> APU/GSE associated with passenger, FedEx and UPS aircraft and other similar activities are not affected by the proposed project and therefore, were not included in the analysis.

#### **Ground Access Vehicles**

Project-related ground access vehicles include employee-owned vehicles and delivery trucks.<sup>11</sup> Emissions factors for this airport source were obtained from the EMFAC model. For the proposed project, electric charging stations would be provided in the employee and visitor parking lots, and truckyard. The motor vehicle fleet mix and fuel type were based on information within EMFAC. Employees would conduct 2,531 trips per day resulting in 35,402 miles per day during Phase 1 and 35,540 trips per day during Phase 2. Delivery trucks would conduct 150 trips per day resulting in 9,889 miles per day during Phase 1 (excluding fuel trucks during Phase 1 which were includes as ground support equipment with 48 trips per day at three miles per trip) and 224 trips per day resulting in 14,623 trips per day during Phase 2. Employee vehicles would travel 14 miles per trip. Full delivery trucks would travel 90.6 miles per trip during Phase 1 and 88.3 miles per trip during Phase 2. Empty delivery trucks would travel 14 miles per trip.

Project-related employee and delivery truck volumes per intersection/roadway segment were used to estimate the air quality impacts along nearby intersections/roadways

#### **Stationary Sources**

The Proposed Project requires that the entire facility be backed up on generator power to provide emergency power primarily for lighting and other emergency building systems. To accomplish this, it is estimated that seven 2.0-megawatt diesel-engine driven generators are required.<sup>12</sup>

#### **Aircraft Engine Run-ups**

Airlines routinely inspect and maintain their aircraft to ensure the safety of the traveling public. Each aircraft is on a stringent maintenance schedule based on its number of hours in operation. As part of this regularly scheduled maintenance, the FAA requires aircraft engine ground run-ups. Run-ups are routine aircraft engine maintenance tests that require the operation of an engine at various power settings for several minutes on the ground. The Airport provided detailed engine 2019 run-up logs. There were less than 100 run-ups during 2019. No Proposed Project aircraft operations would be expected to conduct engine run-up maintenance, and therefore, were not included in the analysis.

<sup>&</sup>lt;sup>11</sup> Airport passenger associated motor vehicles, terminal deliveries, FedEx and UPS delivery trucks, and other similar activities are not affected by the proposed project and therefore, will not be included in the analysis.

<sup>12</sup> Passenger terminal (as well as FedEx and UPS) boilers, generators, and other stationary sources are not affected by the Proposed Project and therefore, were not included in the analysis.

## **Dispersion Modeling**

Dispersion is the process by which atmospheric pollutants spread due to wind and vertical stability. The base data for this type of analysis is emissions inventories. A dispersion model uses an emissions inventory to estimate concentrations of pollutants at specific locations. Dispersion models use hourly average meteorological data, terrain elevation data, and source emission release characteristics to compute downwind pollutant concentrations over periods that can range from one hour to one year.

The dispersion model used for the air quality analysis, USEPA's AERMOD (Version 21112), is state-of-the-art. Given the accuracy of the input data, the model results offer the best available estimates with which to predict ambient concentrations of air pollutants. AERMOD simulates point, area, volume, and line emissions sources. AERMOD was executed using regulatory default options for stack-tip downwash, buoyancy-induced dispersion, and final plume rise, default wind speed profile categories, default potential temperature gradients, and—except for an analysis that was performed to convert predicted concentrations of NO<sub>x</sub> to concentrations of NO<sub>2</sub>—no pollutant decay.

The selection of the appropriate dispersion coefficients depends on the land use within three kilometers (km) of the project site. The types of land use were based on the classification method defined by Auer (1978), using pertinent United States Geological Survey (USGS) 1:24,000 scale (7.5 minute) topographic maps of the area. If the Auer land use types of heavy industrial, light-to-moderate industrial, commercial, and compact residential account for 50 percent or more of the total area, the USEPA *Guideline on Air Quality Models*. Tecommends using urban dispersion coefficients; otherwise, the appropriate rural coefficients can be used. Per SCAQMD guidance, urban dispersion coefficients were applied within AERMOD. For this Proposed Project, all emissions sources were modeled with urban effects using the population of 2,035,210 for San Bernardino County. Technical coefficients were applied within three kilometers and the land use were based on the classification method defined by Auer (1978), and the proposed project states of land use were based on the classification method defined by Auer (1978), and the proposed in the proposed project states of land use were based on the classification method defined by Auer (1978), and the proposed land use were based on the classification method defined by Auer (1978), and the proposed land use were based on the classification method defined by Auer (1978), and the proposed land use were based on the classification method defined by Auer (1978), and the proposed land use were based on the classification method defined by Auer (1978), and the proposed land use were based on the classification method defined by Auer (1978), and the proposed land use were based on the classification method defined by Auer (1978), and the proposed land use were based on the classification method defined by Auer (1978), and the proposed land use were based on the classification method defined by Auer (1978), and the proposed land use were based on the classification method defined by Auer (197

#### **Aircraft Emission Release Characteristics**

As stated previously, AERMOD simulates point, area, volume, and line emissions sources. AEDT was used to prepare the AERMOD input files and was used to develop the aircraft operational emissions sources as area sources.

AEDT aligns the y axis of the surface voxel grid<sup>15</sup> with the runway. The x spacing of the surface voxel grid is set to 20 meters and corresponds to the width of each area source. The y spacing of the voxel grid is

<sup>13</sup> United States Environmental Protection Agency, Guideline on Air Quality Models (Revised), 40 Code of Federal Regulations, Part 51, Appendix W, November 2005

<sup>14</sup> South Coast Air Quality Management District, *SCAQMD Modeling Guidance for AERMOD*, <a href="https://www.aqmd.gov/home/air-quality/meteorological-data/modeling-guidance">https://www.aqmd.gov/home/air-quality/meteorological-data/modeling-guidance</a>

<sup>15</sup> A unit of graphic information that defines a point in three-dimensional space.

calculated based on the runway length and corresponds to the length of each area source. The result is a series of area sources along the runway and taxiways.

AEDT aligns the y axis of the three-dimensional voxel grid with the runway. The x spacing of the three-dimensional voxel grid is set to 20 meters and corresponds to the width of each airborne area source. The y spacing of the three-dimensional voxel grid is set to 200 meters and corresponds to the length of each airborne area source. AEDT then sets the emissions release height (12 meters) of the runway and airborne area sources. The result is a series of area sources along the airborne flight paths extending for miles beyond the runway ends.

The initial vertical dispersion parameter, Sigma-z describes the vertical concentration distribution at the source. The initial distribution is a Gaussian "bell-curve" whose meaning is the release height and whose standard deviation is equal to the Initial Sigma-z (4.1 meters). In dispersion, this provides the model with an initial finite concentration of pollutant.

AEDT produces raw hourly emissions (HRE files) for airborne operations, taxi operations, ground (runways) operations, and gate/apron operations. These hourly emissions are a function of the aircraft operations, operational profiles, runway usage, assigned taxiways, and meteorological data. AEDT also produces an AERMOD input file; the hourly emissions, input, and meteorological data are then used by AERMOD to estimate ambient concentrations at a select list of receptors.

**Figure A-1** displays the modeling emission sources associated with aircraft operations, including gate/apron positions, taxiways, and airborne approach/climb out/takeoff. The airborne approach/climb out/takeoff elements extend well beyond the airport boundary and above the ground.

## **Meteorological Data**

AERMOD uses both surface and upper air meteorological conditions. The dispersion modeling analysis used hourly meteorological data collected at Ontario International Airport for a five-year period (2012 through 2016) and provided by SCAQMD. Figure A-2 provides the wind rose for this time period. As shown, wind directions are dominantly from the west-southwest with average wind speed conditions of 6.4 miles per hour (2.9 meters per second). Figure A-3 provides the wind speed distribution showing a large percentage of calm or light wind speeds.

<sup>16</sup> South Coast Air Quality Management District, SCAQMD Modeling Guidance for AERMOD, <a href="https://www.aqmd.gov/home/air-quality/meteorological-data/modeling-guidance">https://www.aqmd.gov/home/air-quality/meteorological-data/modeling-guidance</a>

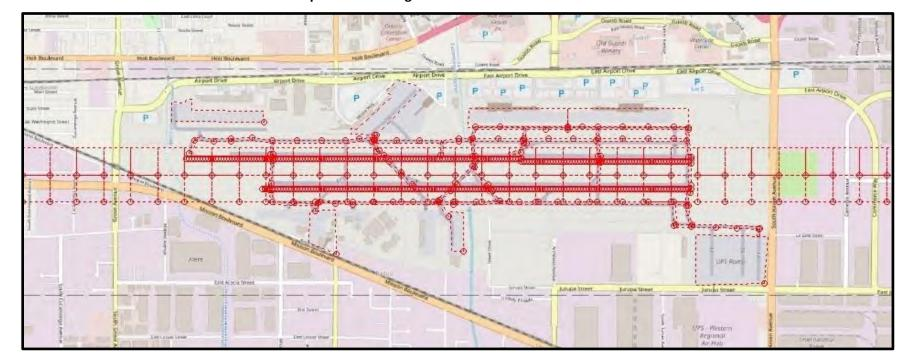



Figure A-1
Dispersion Modeling Aircraft Emission Source Locations



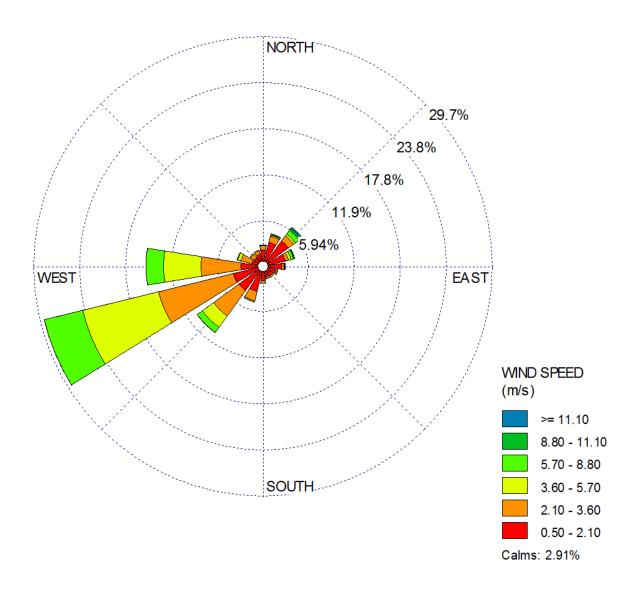
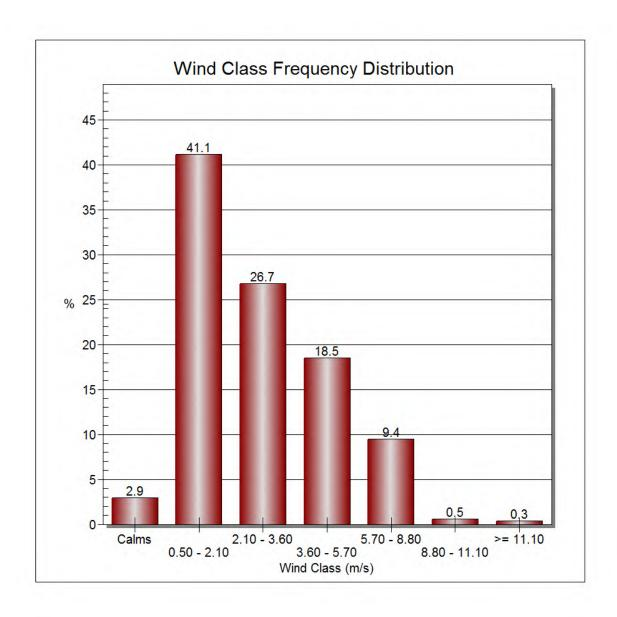


Figure A-3
Wind Speed Distribution for Ontario International Airport form 2012 through 2016



The term "atmospheric mixing height" generally describes the height above ground level where the mixing of most air pollutants in the ambient (i.e., outdoor) air occurs. Within the atmosphere, this height is determined by an assortment of environmental factors including temperature, humidity, solar radiation, wind speed, and topographic features on the ground (i.e., valleys, mountains, water bodies, etc.). The atmospheric mixing height is dynamic and moves up or down both spatially and temporally throughout the day, season, and year with corresponding changes in these abovementioned factors. The mixing height (i.e., the top of the layer of unstable or neutral air above ground) determines the limits of vertical transport and diffusion of pollutants. A value of 2,402 feet was used for the mixing height.<sup>17</sup> Notably, the mixing height is used by AEDT in the calculation of air pollutant/pollutant precursor emissions inventories. The mixing height value is not specifically used within the AERMOD dispersion model.

To determine the year of meteorological data that would result in the greatest predicted pollutant concentrations, a screening analysis was performed. Because it was anticipated that the predicted concentrations of NO<sub>2</sub> would be closest to the National Ambient Air Quality Standard (NAAQS), the screening analysis was performed for one-hour and annual NO<sub>2</sub> concentrations. The meteorological year resulting in the highest one-hour and annual NO<sub>2</sub> concentrations was the year 2013. This year was used to evaluate all pollutants and averaging periods for Baseline Condition, Phase 1, and Phase 2.<sup>18</sup>

## **Receptors**

For the air quality dispersion analysis, concentrations were predicted at enough locations (referred to as receptors)<sup>19</sup> to identify maximum concentrations. Because the AEDT/AERMOD run time is significant when many receptors are evaluated, a strategy was developed to balance the number of receptors while optimizing the fidelity of the results. The following lists the types of receptors that were evaluated:

• **Boundary and Cartesian receptors** — Boundary receptors were in areas along the Airport boundary at a spacing of approximately 10 degrees. This distribution of receptors is standard when conducting an airport air quality assessment. Additionally, evenly receptors (known as Cartesian receptors) were placed beyond the boundary. **Figure A-4** displays the boundary and Cartesian

<sup>17</sup> South Coast Air Quality Management District, Draft Aircraft Emissions Inventory for South Coast Air Quality Management District, August 2016, <a href="http://www.aqmd.gov/docs/default-source/planning/fbmsm-docs/aircraft-emissions-inventory-for-the-south-coast-air-quality-management-district.pdf">http://www.aqmd.gov/docs/default-source/planning/fbmsm-docs/aircraft-emissions-inventory-for-the-south-coast-air-quality-management-district.pdf</a>

The emission distribution for NOx is like the emission distribution for CO, SO<sub>2</sub>, PM<sub>10</sub>, and PM<sub>2.5</sub> because most of the emissions result from aircraft and the temporal operational profiles for aircraft are the same regardless of pollutant. The one-hour and annual NO<sub>2</sub> concentration is worst-case for the same meteorological year. As such, the worst-case concentrations of CO, SO<sub>2</sub>, PM<sub>10</sub>, and PM<sub>2.5</sub> for both short- and long-term averaging periods occur in the same year. Of note, based on experience, the percentage of the airport/project contribution to the total concentration (airport/project plus background) are highest for NO<sub>2</sub> and the closest to the NAAQS compared to the other pollutants. Therefore, it is unlikely that use of a different year of meteorological data would substantially change the resulting conclusions for CO, SO<sub>2</sub>, PM<sub>10</sub>, or PM<sub>2.5</sub>.

<sup>19</sup> The term *receptor* generically describes outdoor land uses or activities which it can be reasonably expected that the public would occupy for a period ranging from one hour to one year.

receptors used in the ambient air quality standards analysis. Additional receptors may be assigned surrounding the location of the maximum concentration to further augment the receptor grid and inline with the runway ends/beyond the Airport boundary at a spacing recommended within the Modeling Guidance for AERMOD.

- Sensitive receptors Sensitive receptors include schools, parks, residential areas, and health-/day-care centers located in the vicinity of the Airport. Figure A-5 displays the off-site worker receptors. Receptors were also placed to represent onsite workers within the passenger terminal areas), as shown in Figure A-6. Figure A-7 displays the residential areas surrounding the Airport. Figure A-8 displays the residential and school receptors used in the health risk assessment.
- Worst-case receptors Worst-case receptors were also selected near air emissions sources such as near runway ends. These receptors represent sites where the pollutant concentrations are expected to be the highest and the public would reasonably be expected to occupy the area for a period of one hour or more.

The maximum project-related concentrations occur in-line and directly beyond the runway ends and nearest to the project site and along the Airport boundary. As such, receptors were generally limited to within two miles of the Airport boundary, in-line with the runway ends, and near the project site (i.e., on the south side of the Airport).

For the ambient air quality dispersion modeling, the height of each receptor was assumed to be ground level consistent with SCAQMD modeling guidance.

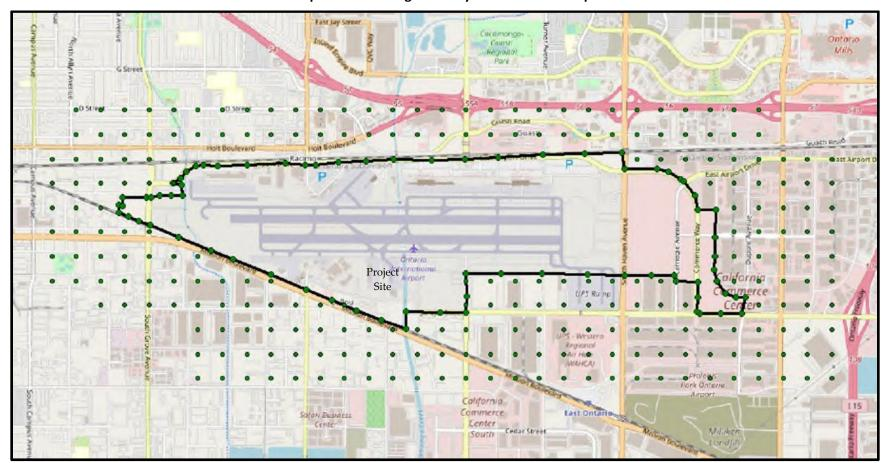


Figure A-4
Air Dispersion Modeling Boundary and Cartesian Receptors

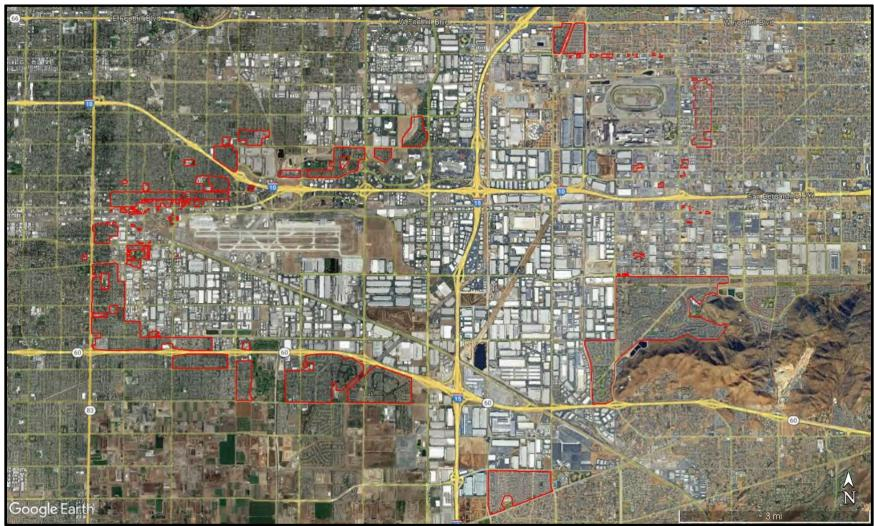


Figure A-5
Air Dispersion Modeling Off-Site Worker Receptors



Figure A-6
Air Dispersion Modeling Onsite Worker Receptors

Figure A-7 Residential Areas Surrounding the Airport



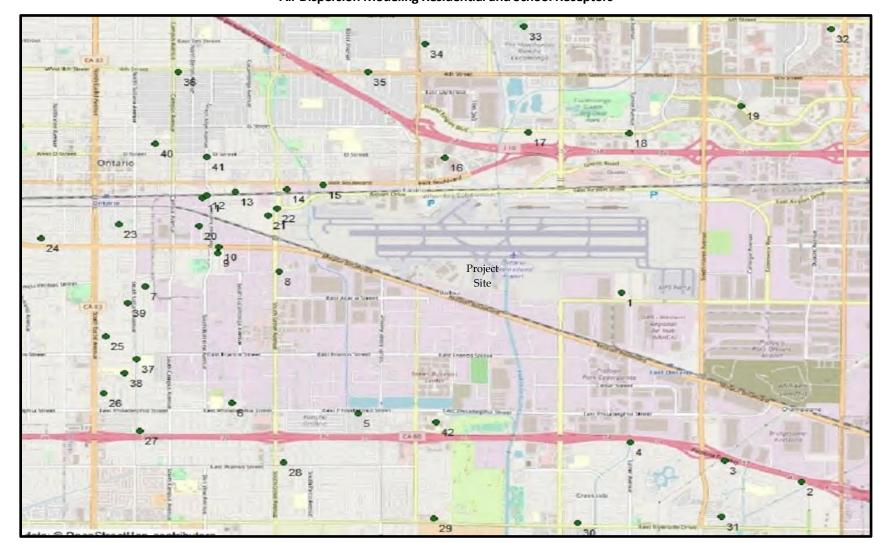


Figure A-8
Air Dispersion Modeling Residential and School Receptors

# **Operational Profile**

An operational profile, which is comprised of temporal factors, were used to describe the relationship of one period to another period of time (i.e., the relationship of the activity during one-hour to the activity during a 24-hour period). In AEDT, temporal factors are applied to represent varying levels of activity as a fraction of a peak hour. The use of temporal factors gives the model the ability to more accurately reflect real world conditions during an entire year.

To represent actual aircraft activity at the Airport throughout the entire calendar year, hour-of-day, day-of-week, and month-of-year operational profiles were used in the air quality analysis. These profiles were used by AEDT in its dispersion mode to calculate concentrations for each hour of the evaluated years at each receptor location.

The hour of the day, day of the week, and monthly operational profiles for the Baseline Condition were developed using airport-specific activity data from FAA's Operations and Performance Data (OPSNET) for the years of 2018 through 2020 (**Table A-5**). As shown, the peak aircraft operations not associated with the Proposed Project would occur during 7 am (departures) and 7 pm (arrivals) during Tuesday in December. Future year operational profiles for non-project aircraft operations were assigned as the same as for the Baseline Condition. Project aircraft operational profiles were based on anticipated operating schedules and reflective of a greater number of nighttime/early morning operations for the project compared to non-project aircraft operations (**Tables A-6 and A-7**). As shown, peak Proposed Project aircraft operations would occur during the early morning/noon/nighttime on a Thursday in December.

Table A-5
Ontario International Airport Aircraft Operational Profiles

| Hour         | Arrival        | Departure       | Operations       |      | Day               | Profile       |       | Month          | Profile |
|--------------|----------------|-----------------|------------------|------|-------------------|---------------|-------|----------------|---------|
| 1            | 0.1691         | 0.4706          | 0.4851           |      | Sunday            | 0.5950        |       | January        | 0.9042  |
| 2            | 0.0399         | 0.2179          | 0.1963           |      | Monday            | 0.7726        |       | February       | 0.8359  |
| 3            | 0.0785         | 0.3620          | 0.3351           |      | Tuesday           | 1.0000        |       | March          | 0.8852  |
| 4            | 0.1778         | 0.1805          | 0.2693           |      | Wednesday         | 0.9938        |       | April          | 0.7950  |
| 5            | 0.1773         | 0.1415          | 0.2391           |      | Thursday          | 0.9844        |       | May            | 0.8355  |
| 6            | 0.1752         | 0.3911          | 0.4288           |      | Friday            | 0.8723        |       | June           | 0.8746  |
| 7            | 0.1532         | 1.0000          | 0.8790           |      | Saturday          | 0.6262        |       | July           | 0.8995  |
| 8            | 0.3122         | 0.8435          | 0.8763           |      |                   |               | _     | August         | 0.9417  |
| 9            | 0.4739         | 0.5175          | 0.7457           |      |                   |               |       | September      | 0.8806  |
| 10           | 0.6002         | 0.4351          | 0.7758           |      |                   |               |       | October        | 0.9436  |
| 11           | 0.4771         | 0.5312          | 0.7586           |      |                   |               |       | November       | 0.9065  |
| Noon         | 0.4556         | 0.4875          | 0.7093           |      |                   |               |       | December       | 1.0000  |
| 1            | 0.4074         | 0.4650          | 0.6565           |      |                   |               |       |                |         |
| 2            | 0.3704         | 0.4245          | 0.5982           |      |                   |               |       |                |         |
| 3            | 0.4088         | 0.3679          | 0.5832           |      |                   |               |       |                |         |
| 4            | 0.5268         | 0.4186          | 0.7090           |      |                   |               |       |                |         |
| 5            | 0.5882         | 0.3977          | 0.7382           |      |                   |               |       |                |         |
| 6            | 0.7270         | 0.3279          | 0.7871           |      |                   |               |       |                |         |
| 7            | 1.0000         | 0.3432          | 1.0000           |      |                   |               |       |                |         |
| 8            | 0.5324         | 0.5017          | 0.7767           |      |                   |               |       |                |         |
| 9            | 0.5311         | 0.2763          | 0.6031           |      |                   |               |       |                |         |
| 10           | 0.6768         | 0.2834          | 0.7159           |      |                   |               |       |                |         |
| 11           | 0.5885         | 0.1715          | 0.5651           |      |                   |               |       |                |         |
| Midnight     | 0.3402         | 0.1866          | 0.3937           |      |                   |               |       |                |         |
| Sources: Tra | affic Flow Mar | nagement System | Counts (TEMSC) A | viat | ion System Perfor | mance Metrico | : (Δ9 | PM) and Operat | tions   |

Sources: Traffic Flow Management System Counts (TFMSC), Aviation System Performance Metrics (ASPM), and Operations Network (OPSNET)

Table A-6
Ontario International Airport SACC Aircraft Operational Profiles for Phase 1

| Hour     | Arrival | Departure | Operations |
|----------|---------|-----------|------------|
| 1        | -       | -         | -          |
| 2        | 0.3333  | -         | 0.2500     |
| 3        | -       | 0.3333    | 0.2500     |
| 4        | -       | 0.3333    | 0.2500     |
| 5        | 0.3333  | 1.0000    | 1.0000     |
| 6        | 0.6667  | 0.6667    | 1.0000     |
| 7        | 0.6667  | 0.3333    | 0.7500     |
| 8        | 0.3333  | 0.3333    | 0.5000     |
| 9        | -       | 1.0000    | 0.7500     |
| 10       | 0.3333  | -         | 0.2500     |
| 11       | 0.3333  | -         | 0.2500     |
| Noon     | 1.0000  | -         | 0.7500     |
| 1        | -       | 1.0000    | 0.7500     |
| 2        | -       | -         | -          |
| 3        | -       | -         | -          |
| 4        | 0.3333  | -         | 0.2500     |
| 5        | -       | -         | -          |
| 6        | -       | 0.3333    | 0.2500     |
| 7        | -       | -         | -          |
| 8        | 0.3333  | -         | 0.2500     |
| 9        | -       | -         | -          |
| 10       | 0.3333  | 0.3333    | 0.5000     |
| 11       | 0.6667  | 0.3333    | 0.7500     |
| Midnight | 0.6667  | 0.3333    | 0.7500     |

| Day       | Profile |                | Month     | Profile |
|-----------|---------|----------------|-----------|---------|
| Sunday    | 0.6111  | 0.6111 January |           | 0.5333  |
| Monday    | 0.7222  |                | February  | 0.4667  |
| Tuesday   | 0.8889  |                | March     | 0.6000  |
| Wednesday | 0.9444  |                | April     | 0.6000  |
| Thursday  | 1.0000  |                | May       | 0.6000  |
| Friday    | 0.7778  |                | June      | 0.6000  |
| Saturday  | 0.6111  |                | July      | 0.5333  |
|           |         |                | August    | 0.6000  |
|           |         |                | September | 0.6667  |
|           |         |                | October   | 0.6667  |
|           |         |                | November  | 0.7333  |

December

1.0000

Sources: SACC ONT Air Schedule, December 12, 2021, and Patrick Shryock, December 20, 2021

Table A-7
Ontario International Airport SACC Aircraft Operational Profiles for Phase 2

**Profile** 

0.6111

0.7222

0.9444

1.0000

0.7778

0.6111

| Hour     | Arrival | Departure | Operations | Day       |
|----------|---------|-----------|------------|-----------|
| 1        | -       | 1         | -          | Sunday    |
| 2        | 0.3333  | ı         | 0.2000     | Monday    |
| 3        | -       | 0.2000    | 0.2000     | Tuesday   |
| 4        | -       | 0.2000    | 0.2000     | Wednesday |
| 5        | 0.3333  | 0.6000    | 0.8000     | Thursday  |
| 6        | 0.6667  | 0.4000    | 0.8000     | Friday    |
| 7        | 0.6667  | 0.2000    | 0.6000     | Saturday  |
| 8        | 0.3333  | 0.2000    | 0.4000     |           |
| 9        | 0.6667  | 0.6000    | 1.0000     |           |
| 10       | 1.0000  | 0.4000    | 1.0000     |           |
| 11       | 1.0000  | ı         | 0.6000     |           |
| Noon     | 1.0000  | ı         | 0.6000     |           |
| 1        | -       | 0.6000    | 0.6000     |           |
| 2        | -       | 0.4000    | 0.4000     |           |
| 3        | 1.0000  | -         | 0.6000     |           |
| 4        | 0.3333  | ı         | 0.2000     |           |
| 5        | -       | 1.0000    | 1.0000     |           |
| 6        | -       | 0.2000    | 0.2000     |           |
| 7        | 0.6667  | 1         | 0.4000     |           |
| 8        | 0.3333  | -         | 0.2000     |           |
| 9        | -       | 1         | -          |           |
| 10       | 0.3333  | 0.6000    | 0.8000     |           |
| 11       | 0.6667  | 0.2000    | 0.6000     |           |
| Midnight | 0.6667  | 0.2000    | 0.6000     |           |
|          |         |           |            |           |

| Month     | Profile |
|-----------|---------|
| January   | 0.5333  |
| February  | 0.4667  |
| March     | 0.6000  |
| April     | 0.6000  |
| May       | 0.6000  |
| June      | 0.6000  |
| July      | 0.5333  |
| August    | 0.6000  |
| September | 0.6667  |
| October   | 0.6667  |
| November  | 0.7333  |
| December  | 1.0000  |

Sources: SACC ONT Air Schedule, December 12, 2021, and Patrick Shryock, December 20, 2021

## Nitrogen Oxides (NO<sub>x</sub>) to Nitrogen Dioxide (NO<sub>2</sub>) Conversion

The results of the dispersion modeling provide predicted concentrations of NO<sub>x</sub> which, for comparison to the ambient air quality standards, were converted to concentrations of NO<sub>2</sub>. While AERMOD is generally considered a non-chemistry model, it offers three methods for modeling NO<sub>2</sub> formation from NO<sub>x</sub> emissions: (i) the Ambient Ratio Method (ARM-2), (ii) the Ozone Limiting Method (OLM), and (iii) the Plume Volume Molar Ratio Method (PVMRM). As discussed in USEPA's Appendix W, PVMRM is most appropriate for analyses with relatively isolated and elevated sources. OLM is more appropriate for analyses with area sources, near-surface releases, or where plume overlap from multiple sources would occur. Moreover, USEPA's *Guideline on Air Quality Models*<sup>20</sup>, recommends a three-tiered screening approach to estimate ambient concentrations of NO<sub>2</sub>:

<sup>20</sup> Appendix W to Part 51 – Guideline on Air Quality Models, <a href="http://www.ecfr.gov/cgi-bin/text-idx?SID=e6a5b817b94abf58460f48c032d9a39c&node=40:2.0.1.1.2.23.11.5.37&rgn=div9">http://www.ecfr.gov/cgi-bin/text-idx?SID=e6a5b817b94abf58460f48c032d9a39c&node=40:2.0.1.1.2.23.11.5.37&rgn=div9</a>

- Tier 1 Assumes complete (100 percent) conversion of all emitted  $NO_x$  to  $NO_2$  based on application of an appropriate refined modeling technique under Section 4.2.2 of Appendix W (of the USEPA's Guideline) to estimate ambient  $NO_x$  concentrations.
- Tier 2 Ambient Ratio Method (ARM-2), where model predicted NO<sub>x</sub> concentrations are multiplied by a NO<sub>2</sub>/NO<sub>x</sub> ambient ratio, derived from ambient monitoring data.
  - ARM-2 incorporates a variable ambient ratio that is a function of model predicted one-hour  $NO_x$  concentration, based on an analysis of nationwide hourly ambient  $NO_x$  monitoring data from approximately 580 stations over the period 2001 through 2010.
- Tier 3 Performs a detailed analysis on a case-by-case basis by employing the OLM or PVMRM. These methods require the most detailed level of analysis and produce the least conservative, and presumably the most representative results. Tier 3 requires information such as in stack NO<sub>2</sub>/NO<sub>x</sub> ratio and ambient ozone concentrations.

The dispersion modeling was performed using the ARM-2 and using the USEPA default  $NO_2$  to  $NO_x$  minimum and maximum ambient ratios of 0.5 to 0.9 per SCAQMD and USEPA guidance.<sup>21</sup> The dispersion modeling was also performed using  $NO_2$  to  $NO_x$  ambient ratios of 0.2 to 0.9 (for informational purposes only); as several studies have shown that a minimum ambient ratio of 0.2 better represents aircraft exhaust environments, which tend to be at higher exhaust temperature.

Extensive emission testing has been conducted on a wide range of aircraft engines in the last decade. This research has shown that the aircraft-related  $NO_2/NO_x$  emission ratio differs markedly from most other  $NO_x$  sources.<sup>22</sup> For aircraft, the  $NO_2$  fraction of  $NO_x$  decreases with power, from over 98 percent at the lowest power setting (four percent rated thrust or taxi/idle) to under 10 percent at higher power settings (65 to 100 percent rated thrust for climb out/takeoff).<sup>23</sup> Overall, the amount of  $NO_x$  emissions emitted by aircraft was assumed to be 3.3 kilogram (kg) per engine per LTO, of which 0.8 kg is emitted in the form of  $NO_2$ .<sup>24</sup> **Table A-8** lists the  $NO_2/NO_x$  emission ratios for each aircraft operating mode. As shown, aircraft emissions tend to range with an emissions ratio of 0.1 to 0.9, therefore, ambient ratios within airport environments have shown within ambient monitoring data to range from 0.2 to 0.9. As a result, the air

<sup>&</sup>lt;sup>21</sup> Clarification on the Use of AERMOD Dispersion Modeling for Demonstrating Compliance with the NO<sub>2</sub> National Ambient Air Quality Standard, September 30, 2014.

<sup>22</sup> Aircraft Particulate Emissions eXperiment - APEX (2004), JETS-APEX2 (2005), and APEX3 (2005).

<sup>23</sup> Wormhoudt, Joda, Scott Herndon, Paul Yelvington, Richard Miake-Lye, and Changlie Wey. *Nitrogen Oxide (NO/NO2/HONO) Emissions Measurements in Aircraft Exhausts*. Journal of Propulsion and Power 23, no. 5 (2007): 906-11.

<sup>24</sup> Wood, Ezra, Scott Herndon, Michael Timko, Paul Yelvington, and Richard Miake-Lye. Speciation and Chemical Evolution of Nitrogen Oxides in Aircraft Exhaust Near Airports. Environmental Science & Technology, 2008, 42, 1884-1891.

quality analysis was performed using the default and non-default ambient ratios for the conversion of  $NO_x$  to  $NO_2$ .

Table A-8 Aircraft NO<sub>2</sub> to NO<sub>x</sub> Emission Ratios

| Operating Mode | erating Mode NO2/NOx Ratio (kg/kg) |      | NOx Emissions (kg) |
|----------------|------------------------------------|------|--------------------|
| Idle           | 0.914                              | 0.53 | 0.58               |
| Approach       | 0.155                              | 0.08 | 0.49               |
| Takeoff        | 0.081                              | 0.06 | 0.70               |
| Climb out      | 0.088                              | 0.13 | 1.53               |

Source: Wood, Ezra, Scott Herndon, Michael Timko, Paul Yelvington, and Richard Miake-Lye. *Speciation and Chemical Evolution of Nitrogen Oxides in Aircraft Exhaust Near Airports*. Environmental Science & Technology, 2008, 42, 1884-1891.

### **Runways**

AEDT requires that the runway layout be defined, usually in the form of points of latitude and longitude. The runway layout was set up in AEDT using current runway coordinates. **Table A-9** provides the runway end locations for the airfield. There are no differences in the runways for the Baseline Condition and future year alternatives.

Table A-9
Runway Coordinates

|                     | Centerline E      | Centerline Endpoint |                              |                     |  |  |
|---------------------|-------------------|---------------------|------------------------------|---------------------|--|--|
| Runway Endpoint     | Latitude<br>(deg) | Longitude<br>(deg)  | Crossing<br>height<br>(feet) | Threshold<br>(feet) |  |  |
| 08L                 | 34.05687919       | -117.6228218        | 62                           | 997                 |  |  |
| 26R                 | 34.05689608       | -117.5825571        | 75                           | 0                   |  |  |
| 08R                 | 34.05496053       | -117.6162283        | 65                           | 0                   |  |  |
| 26L                 | 34.05497258       | -117.5825551        | 74                           | 0                   |  |  |
| Source: HNTB, 2022. |                   |                     |                              |                     |  |  |

## **Background Concentrations**

Because the dispersion modeling addresses emissions from project-related sources only, background concentrations were added to the results to account for air emission sources not included in the dispersion modeling.

The SCAQMD maintains a network of monitoring stations within the Air Basin that monitor air quality and compliance with applicable ambient standards. The nearest air monitoring station which measures CO,  $NO_2$ , and  $PM_{10}$  is located at 1350 San Bernardino Road in Upland (Northwest San Bernardino Valley, Station

# 5175), four miles to the north of the project site. The nearest air monitoring station which measures  $SO_2$  and  $PM_{2.5}$  is located at 14360 Arrow Boulevard in Fontana (Central San Bernardino Valley 1, Station # 5197), seven miles to the northeast of the project site.

As shown in **Table A-10**, the background concentrations were derived from air monitoring data collected in 2018, 2019, and 2020 as the maximum values within the last three years.

Table A-10
Background Concentrations

| Pollutant  | 2018                      | 2019             | 2020    |
|--|---------------------------|------------------|---------|
| Nitrogen Dioxide (NO₂)                                       |                           |                  |         |
| Highest 1-Hour Average (ppm) <sup>b</sup>                    | 0.063                     | 0.076            | 0.066   |
| Highest 98 <sup>th</sup> % 1-Hour Average (ppm) <sup>b</sup> | 0.056                     | 0.058            | 0.058   |
| Annual Average (μg/m³)                                       | 0.018                     | 0.017            | 0.019   |
| Carbon Monoxide (CO)   |                           |                  |         |
| Highest 1-Hour Average (ppm)                                 | 1.9                       | 2.7              | 1.5     |
| Highest 8-Hour Average (ppm)                                 | 1.2                       | 1.1              | 1.1     |
| Sulfur Dioxide (SO <sub>2</sub> )                            |                           |                  |         |
| Highest 1-Hour Average (ppb)                                 | 2.9                       | 2.4              | 2.5     |
| Highest 99 <sup>th</sup> % 1-Hour Average (ppb)              | 2.5                       | 1.9              | 1.7     |
| Source: Analysis of USEPA ambient monitoring of              | data ( <i>AIRData – I</i> | Monitor Values R | eports, |

Source: Analysis of USEPA ambient monitoring data (AIRData – Monitor Values Reports, http://www.epa.gov/air/data/index.html), 2021.

To account for the variance in background NO<sub>2</sub> concentrations over time, seasonal/temporal background concentrations for NO<sub>2</sub> from the Northwest San Bernardino Valley monitoring station from 2018 through 2020 were derived following USEPA guidance.<sup>25</sup> As shown in **Table A-11**, the estimated NO<sub>2</sub> 1-hour background concentrations vary by season and by time of day with a tendency for higher concentrations during fall and winter and nighttime periods. These seasonal/temporal NO<sub>2</sub> background concentrations were used for the 1-Hour NO<sub>2</sub> dispersion analysis. Notably, SCAQMD defines seasons as calendar quarters; Winter is January through March, Spring is defined as April through June, Summer is defined as July through September, and Fall is defined as October through December.<sup>26</sup> **Figure A-9** displays the hourly 1-hour NO<sub>2</sub> background concentrations by season for CAAQS.

<sup>25</sup> Additional Clarification Regarding Application of Appendix W Modeling Guidance for the one-hour NO<sub>2</sub> National Ambient Air Quality Standard, March 1, 2011 (<a href="https://www.epa.gov/sites/production/files/2015-07/documents/appwno2">https://www.epa.gov/sites/production/files/2015-07/documents/appwno2</a> 2.pdf) and Clarification on the Use of AERMOD Dispersion Modeling for Demonstrating Compliance with the NO<sub>2</sub> National Ambient Air Quality Standard, September 30, 2014 (<a href="https://www.epa.gov/sites/default/files/2020-10/documents/no2">https://www.epa.gov/sites/default/files/2020-10/documents/no2</a> clarification memo-20140930.pdf)

The AERMET meteorological processer using the following definitions for seasons: Winter is defined as December, January, and February. Springs is defined as March, April, May. Summer is defined as June, July, August. Fall is defined as September, October, and November.

Table A-11
One-Hour NO₂ Seasonal/Temporal Background Concentration (μg/m³)

| Hour | Winter | Spring | Summer | Fall |
|------|--------|--------|--------|------|
| 1    | 71.2   | 46.2   | 55.2   | 74.8 |
| 2    | 71.2   | 45.1   | 53.5   | 67.6 |
| 3    | 71.3   | 41.7   | 56.9   | 64.4 |
| 4    | 66.2   | 47.1   | 57.7   | 64.5 |
| 5    | 64.1   | 62.1   | 62.0   | 65.3 |
| 6    | 68.6   | 66.8   | 70.8   | 70.9 |
| 7    | 70.8   | 66.9   | 72.8   | 74.1 |
| 8    | 69.6   | 72.0   | 81.4   | 70.7 |
| 9    | 75.3   | 77.1   | 84.6   | 81.4 |
| 10   | 76.9   | 67.1   | 81.9   | 84.4 |
| 11   | 78.2   | 54.7   | 72.1   | 87.3 |
| 12   | 73.8   | 37.3   | 52.6   | 79.4 |
| 13   | 67.8   | 37.9   | 38.6   | 65.8 |
| 14   | 54.4   | 29.8   | 31.5   | 53.2 |
| 15   | 56.6   | 25.1   | 28.1   | 62.0 |
| 16   | 62.9   | 29.2   | 32.5   | 71.0 |
| 17   | 70.0   | 28.7   | 52.8   | 84.8 |
| 18   | 88.0   | 35.0   | 58.3   | 90.2 |
| 19   | 98.6   | 35.8   | 54.4   | 91.7 |
| 20   | 92.6   | 42.3   | 53.5   | 95.1 |
| 21   | 88.0   | 46.3   | 54.0   | 94.0 |
| 22   | 84.1   | 48.5   | 60.7   | 94.3 |
| 23   | 76.9   | 54.5   | 59.7   | 89.1 |
| 24   | 73.1   | 49.5   | 57.6   | 82.3 |

Source: Analysis of USEPA ambient monitoring data (*AIRData – Monitor Values Reports*, <a href="http://www.epa.gov/air/data/index.html">http://www.epa.gov/air/data/index.html</a>), 2021.

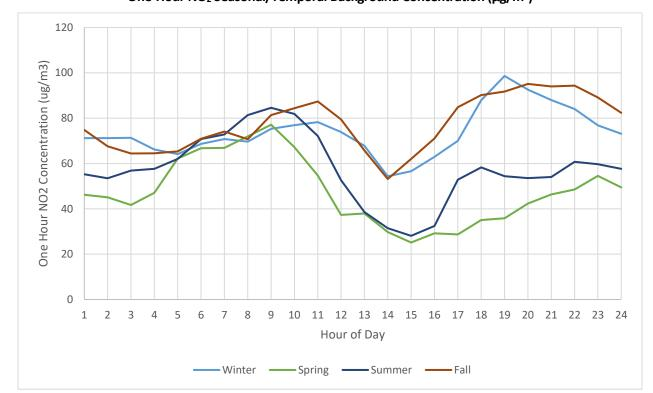


Figure A-9
One-Hour NO₂ Seasonal/Temporal Background Concentration (μg/m³)

### **Airfield Capacity and Operating Configurations**

In AEDT, the capacity of the airfield, which can affect emissions via ground travel delay, is defined as the highest number of hourly departures, which can occur during the peak hour of arrivals and the highest number of hourly arrivals, which can occur during the peak hour of departures.

Operating configurations specify the pattern of aircraft arrivals and departures on specific runways over the course of a year, depending on weather conditions and airfield capacity. Specifying configurations allows for aircraft to be assigned to runways based on aircraft size (i.e., small, large, and heavy), a similar method to that employed in an actual airport operating environment. For the air quality analysis, the day/evening and night configurations were included to account for airport operating conditions representing non-contra flow and contra flow to model real-world conditions. Day is defined as between the hours of 7 a.m. and 7 p.m., evening is defined as between the hours of 7 p.m. and 10 p.m., and night is defined as between the hours of 10 p.m. and 7 a.m.

This information is used to distribute aircraft arrival and departure operations to each runway end. As required by AEDT, the runway usage by aircraft size (small, large, and heavy), flow (non-contra and contra) and time of day (day/evening and night) were used for the air quality analysis. The day/evening and night flow runway use data for arrivals and departures, used in the air quality

analysis is provided in **Tables A-12 and A-13** for the Baseline Condition, **Table A-14 and A-15** for the Phase 1 Without Project, **Table A-16 and A-17** for the Phase 1 With Project, **Table A-18 and A-19** for the Phase 2 Without Project, and **Table A-20 and A-21** for the Phase 2 With Project.

Table A-12
Runway Use for Baseline Condition for Day/Evening

|                | Arrival                          |       |        |        |       | Depa  | rture  |        |
|----------------|----------------------------------|-------|--------|--------|-------|-------|--------|--------|
| Aircraft Size  | 08L                              | 08R   | 26L    | 26R    | 08L   | 08R   | 26L    | 26R    |
| All Aircraft   | 4.13%                            | 1.74% | 44.46% | 49.66% | 3.10% | 3.12% | 37.67% | 56.12% |
| Small          | 1.95%                            | 3.92% | 76.77% | 17.37% | 1.21% | 4.21% | 69.44% | 25.14% |
| Large          | 4.54%                            | 0.98% | 22.45% | 72.03% | 4.11% | 1.69% | 19.09% | 75.10% |
| Heavy          | 5.54%                            | 1.23% | 63.35% | 29.88% | 2.42% | 6.04% | 53.31% | 38.22% |
| Source: RCH Gr | Source: RCH Group and HNTB, 2022 |       |        |        |       |       |        |        |

Table A-13
Runway Use for Baseline Condition for Night

|                | Arrival    |          |        |        |  |        | Depa   | rture  |        |
|----------------|------------|----------|--------|--------|--|--------|--------|--------|--------|
| Aircraft Size  | 08L        | 08R      | 26L    | 26R    |  | 08L    | 08R    | 26L    | 26R    |
| All Aircraft   | 5.73%      | 0.97%    | 46.33% | 46.96% |  | 23.50% | 35.31% | 15.56% | 25.63% |
| Small          | 1.74%      | 8.03%    | 74.35% | 15.87% |  | 1.20%  | 14.40% | 68.03% | 16.37% |
| Large          | 6.01%      | 0.45%    | 23.55% | 69.99% |  | 31.08% | 11.96% | 10.05% | 46.91% |
| Heavy          | 5.82%      | 0.83%    | 66.69% | 26.65% |  | 21.51% | 61.67% | 8.84%  | 7.99%  |
| Source: RCH Gr | oup and HN | TB, 2022 |        |        |  |        |        |        |        |

Table A-14
Runway Use for Phase 1 Without Project for Day/Evening

|                 | Arrival    |           |        |        |  |       | Depa  | rture  |        |
|-----------------|------------|-----------|--------|--------|--|-------|-------|--------|--------|
| Aircraft Size   | 08L        | 08R       | 26L    | 26R    |  | 08L   | 08R   | 26L    | 26R    |
| All Aircraft    | 4.57%      | 1.81%     | 44.41% | 49.22% |  | 3.73% | 3.07% | 35.94% | 57.27% |
| Small           | 2.29%      | 4.01%     | 75.19% | 18.51% |  | 1.13% | 4.58% | 67.85% | 26.44% |
| Large           | 5.13%      | 0.94%     | 22.40% | 71.52% |  | 4.92% | 1.43% | 16.25% | 77.40% |
| Heavy           | 5.88%      | 1.33%     | 62.04% | 30.75% |  | 3.66% | 6.00% | 52.07% | 38.27% |
| Source: RCH Gro | oup and HI | NTB, 2022 |        |        |  |       |       |        |        |

Table A-15
Runway Use for Phase 1 Without Project for Night

|                | Arrival    |           |        |        |   | Departure |        |        |        |
|----------------|------------|-----------|--------|--------|---|-----------|--------|--------|--------|
| Aircraft Size  | 08L        | 08R       | 26L    | 26R    |   | 08L       | 08R    | 26L    | 26R    |
| All Aircraft   | 6.60%      | 1.12%     | 48.11% | 44.17% |   | 33.62%    | 37.97% | 13.77% | 14.64% |
| Small          | 2.81%      | 9.10%     | 69.98% | 18.11% |   | 1.48%     | 18.88% | 62.34% | 17.30% |
| Large          | 8.01%      | 0.52%     | 25.81% | 65.66% |   | 56.05%    | 14.47% | 6.24%  | 23.25% |
| Heavy          | 5.62%      | 0.88%     | 67.61% | 25.89% |   | 22.13%    | 62.25% | 8.87%  | 6.75%  |
| Source: RCH Gr | oup and HI | NTB, 2022 | •      | •      | • | •         |        | •      |        |

Table A-16
Runway Use for Phase 1 With Project for Day/Evening

|                 |                                  | Ar    | rival  |        |  |       | Depa  | rture  |        |
|-----------------|----------------------------------|-------|--------|--------|--|-------|-------|--------|--------|
| Aircraft Size   | 08L                              | 08R   | 26L    | 26R    |  | 08L   | 08R   | 26L    | 26R    |
| All Aircraft    | 4.37%                            | 1.98% | 46.64% | 47.01% |  | 3.44% | 3.28% | 40.41% | 52.88% |
| Small           | 2.29%                            | 4.01% | 75.19% | 18.51% |  | 1.13% | 4.58% | 67.85% | 26.44% |
| Large           | 5.01%                            | 1.06% | 24.18% | 69.76% |  | 4.79% | 1.54% | 18.29% | 75.37% |
| Heavy           | 5.09%                            | 1.93% | 66.36% | 26.63% |  | 2.67% | 5.94% | 63.50% | 27.89% |
| Source: RCH Gro | Source: RCH Group and HNTB, 2022 |       |        |        |  |       |       |        |        |

Table A-17
Runway Use for Phase 1 With Project for Night

|                 | Arrival                          |       |        |        |  | Departure |        |        |        |
|-----------------|----------------------------------|-------|--------|--------|--|-----------|--------|--------|--------|
| Aircraft Size   | 08L                              | 08R   | 26L    | 26R    |  | 08L       | 08R    | 26L    | 26R    |
| All Aircraft    | 5.01%                            | 0.85% | 60.65% | 33.50% |  | 29.31%    | 45.91% | 12.01% | 12.77% |
| Small           | 2.81%                            | 9.10% | 69.98% | 18.11% |  | 1.48%     | 18.88% | 62.34% | 17.30% |
| Large           | 7.19%                            | 0.47% | 33.35% | 58.99% |  | 51.41%    | 21.55% | 5.72%  | 21.32% |
| Heavy           | 3.62%                            | 0.56% | 79.13% | 16.68% |  | 18.01%    | 69.27% | 7.22%  | 5.50%  |
| Source: RCH Gro | Source: RCH Group and HNTB, 2022 |       |        |        |  |           |        |        |        |

Table A-18
Runway Use for Phase 2 Without Project for Day/Evening

|                | Arrival    |           |        |        |  |       | Depa  | rture  |        |
|----------------|------------|-----------|--------|--------|--|-------|-------|--------|--------|
| Aircraft Size  | 08L        | 08R       | 26L    | 26R    |  | 08L   | 08R   | 26L    | 26R    |
| All Aircraft   | 4.35%      | 1.79%     | 45.73% | 48.13% |  | 3.56% | 3.03% | 34.99% | 58.42% |
| Small          | 2.33%      | 4.06%     | 75.04% | 18.57% |  | 1.12% | 4.62% | 67.96% | 26.30% |
| Large          | 4.73%      | 0.94%     | 25.44% | 68.90% |  | 4.55% | 1.39% | 15.35% | 78.71% |
| Heavy          | 5.68%      | 1.34%     | 62.30% | 30.68% |  | 3.73% | 5.99% | 52.04% | 38.25% |
| Source: RCH Gr | oup and Hi | NTB, 2022 |        |        |  |       |       |        |        |

Table A-19
Runway Use for Phase 2 Without Project for Night

|       | Ar                      | rival   |  | Departure   |   |   |  |  |
|-------|-------------------------|---|--|---|---|---|--|--|
| 08L   | 08R                     | 26L   | 26R  |   | 08L   | 08R   | 26L  | 26R  |
| 6.35% | 1.11%                   | 48.65%  | 43.89%   |   | 33.50%  | 38.70%  | 13.93%   | 13.87%   |
| 3.08% | 9.65%                   | 70.21%  | 17.05%   |   | 1.48%   | 18.77%  | 62.83%   | 16.93%   |
| 7.48% | 0.49%                   | 26.06%  | 65.97%   |   | 57.97%  | 14.55%  | 6.21%  | 21.28%   |
| 5.60% | 0.88%                   | 67.66%  | 25.86%   |   | 21.23%  | 62.40%  | 9.09%  | 7.29%  |
|       | 6.35%<br>3.08%<br>7.48% | 08L         08R           6.35%         1.11%           3.08%         9.65%           7.48%         0.49% | 6.35%     1.11%     48.65%       3.08%     9.65%     70.21%       7.48%     0.49%     26.06% | 08L         08R         26L         26R           6.35%         1.11%         48.65%         43.89%           3.08%         9.65%         70.21%         17.05%           7.48%         0.49%         26.06%         65.97% | 08L         08R         26L         26R           6.35%         1.11%         48.65%         43.89%           3.08%         9.65%         70.21%         17.05%           7.48%         0.49%         26.06%         65.97% | 08L         08R         26L         26R         08L           6.35%         1.11%         48.65%         43.89%         33.50%           3.08%         9.65%         70.21%         17.05%         1.48%           7.48%         0.49%         26.06%         65.97%         57.97% | 08L         08R         26L         26R         08L         08R           6.35%         1.11%         48.65%         43.89%         33.50%         38.70%           3.08%         9.65%         70.21%         17.05%         1.48%         18.77%           7.48%         0.49%         26.06%         65.97%         57.97%         14.55% | 08L         08R         26L         26R         08L         08R         26L           6.35%         1.11%         48.65%         43.89%         33.50%         38.70%         13.93%           3.08%         9.65%         70.21%         17.05%         1.48%         18.77%         62.83%           7.48%         0.49%         26.06%         65.97%         57.97%         14.55%         6.21% |

Table A-20
Runway Use for Phase 2 With Project for Day/Evening

|                | Arrival                          |       |        |        |  | Departure |       |        |        |
|----------------|----------------------------------|-------|--------|--------|--|-----------|-------|--------|--------|
| Aircraft Size  | 08L                              | 08R   | 26L    | 26R    |  | 08L       | 08R   | 26L    | 26R    |
| All Aircraft   | 3.91%                            | 2.19% | 50.58% | 43.31% |  | 3.09%     | 3.40% | 42.85% | 50.66% |
| Small          | 2.33%                            | 4.06% | 75.04% | 18.57% |  | 1.12%     | 4.62% | 67.96% | 26.30% |
| Large          | 4.52%                            | 1.15% | 28.48% | 65.85% |  | 4.34%     | 1.59% | 19.02% | 75.05% |
| Heavy          | 4.07%                            | 2.60% | 71.30% | 22.02% |  | 2.22%     | 5.91% | 69.05% | 22.82% |
| Source: RCH Gr | Source: RCH Group and HNTB, 2022 |       |        |        |  |           |       |        |        |

Table A-21
Runway Use for Phase 2 With Project for Night

|                 | Arrival                          |       |        |        |  | Departure |        |        |        |
|-----------------|----------------------------------|-------|--------|--------|--|-----------|--------|--------|--------|
| Aircraft Size   | 08L                              | 08R   | 26L    | 26R    |  | 08L       | 08R    | 26L    | 26R    |
| All Aircraft    | 4.89%                            | 0.86% | 60.42% | 33.83% |  | 29.46%    | 46.09% | 12.25% | 12.20% |
| Small           | 3.08%                            | 9.65% | 70.21% | 17.05% |  | 1.48%     | 18.77% | 62.83% | 16.93% |
| Large           | 6.75%                            | 0.45% | 33.26% | 59.55% |  | 53.33%    | 21.38% | 5.71%  | 19.58% |
| Heavy           | 3.73%                            | 0.58% | 78.47% | 17.21% |  | 17.58%    | 68.86% | 7.52%  | 6.04%  |
| Source: RCH Gro | Source: RCH Group and HNTB, 2022 |       |        |        |  |           |        |        |        |

### **Gate Assignments, Taxiways, and Taxipaths**

Within AEDT, each aircraft is assigned a terminal/apron location (i.e., Terminal 1, 2, or 4 as well as FedEx, UPS, or SACC) to which the aircraft proceeds after landing and where servicing (e.g., baggage handling, fueling, catering, etc.) is conducted. The aircraft then departs from the same terminal/apron for a takeoff runway end. For the air quality analysis, the taxiway assignments were based on the common and forecast routing paths that ground traffic controllers are known to assign and airfield simulation modeling. The series of assigned taxiways is called the taxipath. The aircraft speed for most taxiways was set at 15 knots, some of the acute angle taxiways allow for a higher taxi speed (45 knots). In addition, the speed for the apron taxi lanes (within the non-movement area boundary) was set at 5 knots.

### **Construction Activities**

The construction emissions inventories and dispersion modeling were evaluated using the following regulatory model:

- California Air Pollution Officers Association (CAPCOA) CalEEMod (California Emissions Estimator Model Version 2020.4.0)<sup>27</sup> land use emissions model estimates emissions due to demolition and construction activities and operations for land use development.
- California Air Resources Board's (CARB) EMFAC<sup>28</sup> emissions inventory model. EMFAC is the latest
  emission inventory model that calculates emission inventories and emission rates for motor vehicles
  operating on roads in California. This model reflects CARB's current understanding of how vehicles
  travel and how much they emit. EMFAC can be used to show how California motor vehicle emissions
  have changed over time and are projected to change in the future.
- CARB OFFROAD<sup>29</sup> emissions inventory model. OFFROAD is the latest emission inventory model that calculates emission inventories and emission rates for off-road equipment such as loaders, excavators, and off-road haul trucks operating in California. This model reflects CARB's current understanding of how equipment operates and how much they emit. OFFROAD can be used to show how California off-road equipment emissions have changed over time and are projected to change in the future.

<sup>27</sup> California Air Pollution Officers Association, *California Emissions Estimator Model User's Guide*, May 2021, http://www.aqmd.gov/docs/default-source/caleemod/user-guide-2021/01 user-39-s-guide2020-4-0.pdf?sfvrsn=6

<sup>28</sup> California Air Resources Board, EMFAC2021 User's Guide, January 15, 2021, https://ww2.arb.ca.gov/sites/default/files/2021-01/EMFAC202x Users Guide 01112021 final.pdf

<sup>29</sup> California Air Resources Board, OFFROAD Instructions, http://www.arb.ca.gov/msprog/ordiesel/info 1085/oei write up.pdf

Construction equipment activities were treated as an area source. The release height of the off-road equipment exhaust was 5.0 meters (16.4 feet) and an initial vertical dimension of 1.4 meters 4.6 feet), which reflects the height of the equipment plus an additional height of the exhaust plume above the exhaust point to account for plume rise due to buoyancy and momentum. Fugitive dust-generating activities were treated as an area source. The release height of the fugitive dust was 0.0 meters (0.0 feet) and an initial vertical dimension of 1.0 meter (3.3 feet). Haul trucks were treated as a line source (i.e., volume sources placed at regular intervals) located along an access road. The haul trucks were assigned a release height of 5.0 meters (16.4 feet) and an initial vertical dimension of 1.4 meters (4.6 feet), which accounts for dispersion from the movement of vehicles.<sup>30</sup> <sup>31</sup> The on-site asphalt/concrete recycling operations were treated as a circular area source with a release height of 12 meters (39.4 feet) and a radius of 100 meters (330 feet). Typically, construction activities would occur between 5 a.m. and 3 p.m. (ten hours per day), on Monday through Friday.

An on-site asphalt/concrete recycling operation would be expected to be located on the south side of East Avion Street on a partially paved and flat parcel that is, flanked by East Mission Boulevard (and railroad tracks) to the south, and industrial abandoned (industrial) uses on either side (which is within the project site). The recycling operations would reduce the total vehicle miles traveled needed for asphalt/concrete delivery trucks but would require delivery of some raw materials (i.e., asphalt, Portland cement, and aggregate) to mix the materials on-site. The construction emissions inventory includes an analysis of fugitive dust emissions associated with asphalt/concrete recycling operation (i.e., cold milling machine for asphalt and crushing processing equipment for concrete) as well as the exhaust emissions associated with the equipment engines (approximately 170 horsepower) and haul trucks (approximately 20 miles per trip). The asphalt/concrete recycling operation would contain various crusher, conveyors, and screens. These emissions were summed with the construction emissions developed in CalEEMod to represent the total construction emissions for the Proposed Project.

During Phases 1 and 2, the on-site asphalt/concrete recycling operation would have a capacity rating of 650 tons per hour (325 cubic yards per hour) with asphalt recycling at 200 cubic yards per hour and concrete recycling at 125 cubic yards per hour.

<sup>30</sup> While haul truck emissions contribute substantially to overall project emissions, they are spread over many miles. Hence, the portion of trucking emissions that would impact one receptor is much smaller than the emissions that the clustered offroad activity at the project site would impact a receptor near the site. For example, the DPM emissions from truck travel within 1,000 feet of the project are less than 1 percent of the total off-road DPM emissions.

<sup>31</sup> South Coast Air Quality Management District, Final Localized Significance Threshold Methodology. July 2008, <a href="http://www.aqmd.gov/docs/default-source/ceqa/handbook/localized-significance-thresholds/final-lst-methodology-document.pdf?sfvrsn=2">http://www.aqmd.gov/docs/default-source/ceqa/handbook/localized-significance-thresholds/final-lst-methodology-document.pdf?sfvrsn=2</a>

During Phase 1, demolition would involve removal of approximately 2,047,320 square feet of asphalt/concrete, a portion of which would be recycled within the project site and not require offsite haul truck trips (i.e., avoiding up to 2,616 haul truck trips).<sup>32</sup> During Phase 1, the on-site asphalt/concrete recycling operation would be expected to operate for eight hours per day and a total of 23 days.

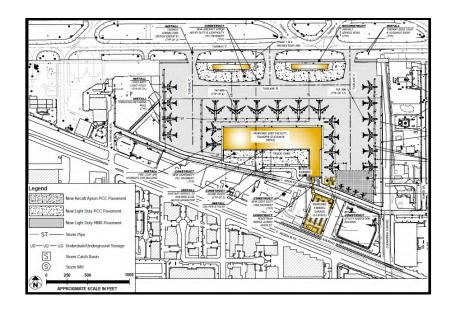
During Phase 2, demolition would involve removal of approximately 1,045,440 square feet of asphalt/concrete, a portion of which would be recycled within the project site and not require offsite haul truck trips (i.e., avoiding up to 910 haul truck trips).<sup>33</sup> During Phase 2, the on-site asphalt/concrete recycling operation would be expected to operate for eight hours per day and a total of eight days.

-

Assuming asphalt depth of four inches and concrete depth of eight inches; resulting in 30,510 cubic yards and based on eight cubic yards of haul truck capacity per CalEEMod.

Assuming asphalt depth of four inches and concrete depth of eight inches; resulting in 12,800 cubic yards and based on eight cubic yards of haul truck capacity per CalEEMod.

# Ontario International Airport Proposed South Airport Cargo Center Project Environmental Impact Report Air Quality Modeling Protocol



# **PREPARED FOR:**

Meridian Consultants, LLC 920 Hampshire Road, Suite A5 Westlake Village, CA 91361

# **PREPARED BY:**

**RCH Group** 

Contact: Mike Ratte, Senior Air Quality Scientist

# **TABLE OF CONTENTS**

|             |  | <u>Page</u> |
|-------------|--|-------------|
| 1.0         | Introduction   | 1           |
| 2.0         | Project Overview   | 1           |
| 3.0         | Regulatory Background  | 3           |
| 4.0         | Air Quality Assessment Methodology   | 6           |
| 5.0         | Dispersion Modeling  | 11          |
| 6.0         | Health Risk Assessment   | 20          |
| 7.0         | Greenhouse Gas Emissions   | 22          |
|             | LIST OF TABLES   |             |
| <u>No</u> . | <u>Title</u>   | Page        |
| 1           | California and National Criteria Air Pollutant Standards, Effects, and Sources | 4           |
| 2           | Mass Daily Emission Thresholds   | 5           |
| 3           | Ambient Air Quality Significance Thresholds for Criteria Pollutants            | 6           |
| 4           | One-Hour NO <sub>2</sub> Seasonal / Temporal Background Concentrations         | 13          |
| 5           | Aircraft Operational Profiles  | 17          |
|             | LIST OF FIGURES  |             |
| <u>No</u> . | <u>Title</u>   | Page        |
| 1           | Site Plan  | 2           |
| 2           | Windrose for 2012 through 2016   | 14          |
| 3           | Air Dispersion Modeling Boundary Receptors                                     | 16          |

# 1. INTRODUCTION

The Ontario International Airport Authority (OIAA) is preparing an Environmental Impact Report (EIR) for the Proposed South Airport Cargo Center Project (proposed project) at Ontario International Airport (Ontario or Airport). In accordance with the California Environmental Quality Act (CEQA), the EIR will address the potential impacts to environmental factors associated with the proposed project, including potential impacts to air quality.

This *Air Quality Modeling Protocol* provides an overview of the technical approach for conducting the air quality analysis in support of the EIR. Notably, the information provided in this protocol is a synopsis of the technical approach to the air quality analysis, which will be expanded upon in the EIR and supporting documentation.

The focus of the air quality analysis will be the air pollutants for which there are ambient air quality standards and for which there are reasonable methods of deriving predicted concentrations of these pollutants. These air pollutants are carbon monoxide (CO), nitrogen dioxide (NO<sub>2</sub>), sulfur dioxide (SO<sub>2</sub>), particulate matter less than 10 micrometers (coarse particulate or PM<sub>10</sub>), particulate matter less than 2.5 micrometers (fine particulate or PM<sub>2.5</sub>), and lead (Pb).

### **Impact Analysis Overview**

To evaluate the potential impacts of the change in conditions at Ontario that would result from the project, the following conditions will be analyzed:

- No Project
- With Project

Three timeframes will be evaluated:

- Baseline Condition (2021)<sup>1</sup>
- Phase 1 (2025)
- Phase 2 (2029)

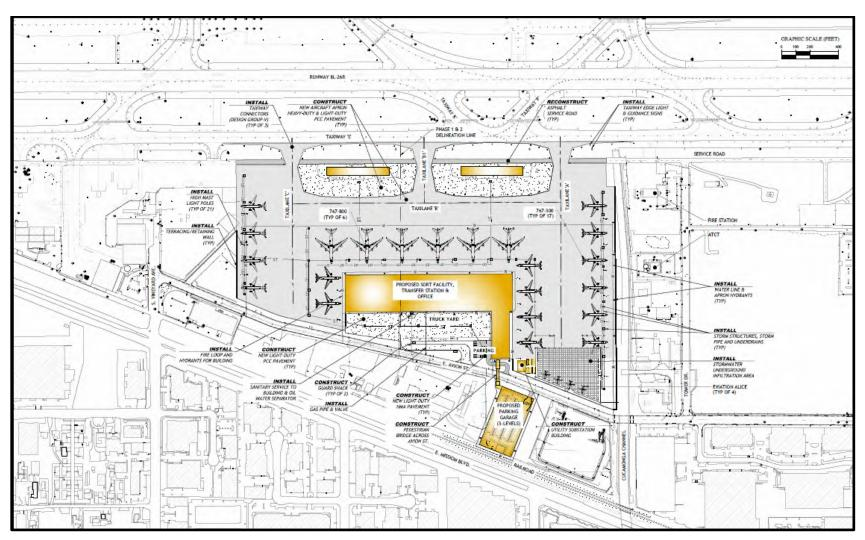
When appropriate, the concurrent construction plus operational impacts will be addressed.

# 2. PROJECT OVERVIEW

The project site consists of approximately 97 acres located at Ontario International Airport in the City of Ontario, San Bernardino County. The proposed project would replace existing, underutilized airport related buildings and site improvements with an air cargo center. The proposed air cargo center includes a Cargo Sorting Building, truckyard, parking facilities, aircraft parking apron improvements, ground service equipment parking, and aviation support facilities, as shown in **Figure 1**.

<sup>&</sup>lt;sup>1</sup> The Baseline Condition accounts for aviation activity levels that are historically representative of operations at the Airport and, as such, has been "normalized" to eliminate short-term depressions in activity levels attributable to the COVID-19 pandemic.

Figure 1 Site Plan



Source: CHA, February 2022

The project would include a 857,000-square-foot Cargo Sorting Building and office spaces. A 210,000 square-foot truckyard would be located between the Cargo Sorting Building and East Avion Street and service 224 truck trips per day and 2,520 employee trips per day at Phase 2. The project would include 933 automobile parking stalls, including 900 employee stalls in a parking garage.

The project would introduce new flights to the Airport. At its opening in 2025, the Proposed Project would operate 44 daily flights (22 arrivals and 22 departures) at the Airport (with an annual average of 38 flights per day). These flights would arrive and depart throughout the day, every day of the week. By 2029, 22 daily flights (11 arrivals and 11 departures) would be added (with an annual average of 18 flights per day). At the buildout of Phase 2, the Proposed Project would operate 66 daily flights (33 arrivals and 33 departures) (with an annual average of 56 flights per day).

Construction of Phase 1 is projected to start in March of 2023 and be completed in December of 2024. Construction of Phase 2 is estimated to begin in September of 2025 (demolition), December of 2026 (site preparation), and August of 2027 (building construction), with completion in August of 2028, and would become operational in January of 2029. Typically, construction activities would occur between 5 a.m. and 3 p.m. (ten hours per day), on Monday through Friday.

### 3. REGULATORY BACKGROUND

This section describes existing air quality conditions in the South Coast Air Basin and identifies the regulatory criteria that will be applied to the results of the air quality analysis.

# **Attainment / Nonattainment Designations**

The South Coast Air Basin is in nonattainment status for the State ozone,  $PM_{10}$ , and  $PM_{2.5}$ ; and is in attainment status for CO, NO<sub>2</sub>, and SO<sub>2</sub>.<sup>2 3</sup> The South Coast Air Basin is in nonattainment status for the federal ozone, lead (Pb), and  $PM_{2.5}$ ; and in attainment for the federal CO, NO<sub>2</sub>, SO<sub>2</sub>, and  $PM_{10}$ .<sup>4</sup>

# Regulatory Standards and Criteria for Air Quality

The regulatory standards and criteria that are relevant to the air quality analysis are discussed in the following sections of this protocol.

### **Federal and State Standards**

Ambient air quality standards are classified as either "primary" or "secondary" standards. Primary standards define levels of air quality, including an adequate margin of safety, necessary

...

<sup>&</sup>lt;sup>2</sup> California Air Resources Board, Area Designations Maps/State and National, http://www.arb.ca.gov/desig/adm/adm.htm

South Coast Air Quality Management District, NAAQS and CAAQS Attainment Status for the South Coast Air Basin, February 2016, <a href="http://www.aqmd.gov/docs/default-source/clean-air-plans/air-quality-management-plans/naaqs-caaqs-feb2016.pdf">http://www.aqmd.gov/docs/default-source/clean-air-plans/air-quality-management-plans/naaqs-caaqs-feb2016.pdf</a>

<sup>&</sup>lt;sup>4</sup> United States Environmental Protection Agency, The Green Book Nonattainment Areas for Criteria Pollutants, <a href="https://www.epa.gov/green-book">https://www.epa.gov/green-book</a>

to protect the public health. Secondary ambient air quality standards define levels of air quality necessary to protect the public welfare from any known or anticipated adverse effects of a pollutant. California and National Ambient Air Quality Standards (CAAQS and NAAQS) are shown in **Table 1**.

# **Applicable SCAQMD Regulatory Actions and Requirements**

On March 3, 2017, the SCAQMD adopted the 2016 Air Quality Management Plan (AQMP) which includes strategies and measures needed to meet the NAAQS. The AQMP demonstrates attainment of the ozone NAAQS as well as the latest PM<sub>2.5</sub> standards.<sup>5</sup> Potentially relevant SCAQMD rules and regulations include (but not limited to):

- Rules 201 and 203 (Permits to Construct and Operate)
- Rule 402 (Nuisance)
- Rule 403 (Fugitive Dust)
- Rule 1113 (Architectural Coatings)
- Rule 2202 (Employee Commute Reduction Program Guidelines)
- Rule 2305 (Warehouse Indirect Source Rule)

Air Quality Modeling Protocol 2 June 2022

South Coast Air Quality Management District, 2016 Air Quality Management Plan, March 1, 2017, <a href="http://www.aqmd.gov/home/air-quality/clean-air-plans/air-quality-mgt-plan.">http://www.aqmd.gov/home/air-quality/clean-air-plans/air-quality-mgt-plan.</a>

Table 1
California and National Criteria Air Pollutant Standards, Effects, and Sources

| Pollutant  | Averaging<br>Time                     | State<br>Standard              | National<br>Standard                          | Pollutant Health and Atmospheric Effects  | Major Pollutant Sources  |
|--|---------------------------------------|--------------------------------|---|---|--|
| Ozone  | 1 Hour<br>8 Hour                      | 0.09 ppm<br>0.07 ppm           | -<br>0.070 ppm                                | High concentrations can directly affect lungs, causing irritation. Long—term exposure may cause damage to lung tissue.  | Formed when reactive organic gases and nitrogen oxides react in the presence of sunlight. Major sources include on–road motor vehicles, solvent evaporation, and commercial / industrial mobile equipment.                         |
| Carbon<br>Monoxide<br>(CO)                                 | 1 Hour<br>8 Hour                      | 20 ppm<br>9.0 ppm              | 35 ppm<br>9.0 ppm                             | Classified as a chemical asphyxiant, carbon monoxide interferes with the transfer of fresh oxygen to the blood and deprives sensitive tissues of oxygen.                      | Internal combustion engines, primarily gasoline–powered motor vehicles.  |
| Nitrogen<br>Dioxide<br>(NO <sub>2</sub> )                  | 1 Hour<br>Annual                      | 0.18 ppm<br>0.03 ppm           | 0.10 ppm<br>0.053 ppm                         | Irritating to eyes and respiratory tract. Colors atmosphere reddish-brown.  | Motor vehicles, petroleum–refining operations, industrial sources, aircraft, ships, and railroads.   |
| Sulfur<br>Dioxide<br>(SO <sub>2</sub> )                    | 1 Hour<br>3 Hour<br>24 Hour<br>Annual | 0.25 ppm<br>-<br>0.04 ppm<br>- | 0.075 ppm<br>0.5 ppm<br>0.14 ppm<br>0.030 ppm | Irritates upper respiratory tract; injurious to lung tissue. Can yellow the leaves of plants, destructive to marble, iron, and steel. Limits visibility and reduces sunlight. | Fuel combustion, chemical plants, sulfur recovery plants, and metal processing.  |
| Respirable<br>Particulate<br>Matter<br>(PM <sub>10</sub> ) | 24 Hour<br>Annual                     | 50 μg/m³<br>20 μg/m³           | 150 μg/m³<br>–                                | May irritate eyes and respiratory tract, decreases in lung capacity, cancer and increased mortality. Produces haze and limits visibility.                                     | Dust and fume–producing industrial and agricultural operations, combustion, atmospheric photochemical reactions, and natural activities (e.g., wind–raised dust and ocean sprays).   |
| Fine<br>Particulate<br>Matter<br>(PM <sub>2.5</sub> )      | 24 Hour<br>Annual                     | –<br>12 μg/m³                  | 35.0 μg/m³<br>12.0 μg/m³                      | Increases respiratory disease, lung damage, cancer, and premature death. Reduces visibility and results in surface soiling.   | Fuel combustion in motor vehicles, equipment, and industrial sources; residential and agricultural burning; Also, formed from photochemical reactions of other pollutants, including nitrogen oxides, sulfur oxides, and organics. |
| Lead (Pb)  | Month<br>Rolling 3<br>Month           | 1.5 μg/m³<br>–                 | –<br>0.15 μg/m³                               | Disturbs gastrointestinal system, and causes anemia, kidney disease, and neuromuscular and neurological dysfunction.  | Present sources: lead smelters, battery manufacturing & recycling facilities. Past source: combustion of leaded gasoline.  |

Source: California Air Resources Board, Air Quality Standards, https://ww2.arb.ca.gov/resources/background-air-quality-standards.

### **SCAQMD Thresholds of Significance**

SCAQMD has identified thresholds to determine the significance of regional air quality emissions for construction activities and project operation, as shown in **Table 2**.

Table 2
Mass Daily Emissions Thresholds (pounds/day)

| Pollutant | Construction | Operation |
|-----------|--------------|-----------|
| VOC       | 75           | 55        |
| NOx       | 100          | 55        |
| СО        | 550          | 550       |
| SOx       | 150          | 150       |
| PM10      | 150          | 150       |
| PM2.5     | 55           | 55        |
| Lead      | 3            | 3         |

Source: South Coast Air Quality Management District, SCAQMD Air Quality Significance Thresholds, April 2019, http://www.aqmd.gov/ceqa/hdbk.html

Secondly, the proposed project would result in a significant construction and/or operational air quality impact if the project emissions exceed the South Coast Air Quality Management District (SCAQMD) concentration significance thresholds set forth in **Table 3**. For CO, NO<sub>2</sub>, SO<sub>2</sub>, and Pb<sup>7</sup>, these significance thresholds are reflective of the CAAQS and NAAQS. Background concentrations will be based on existing air monitoring stations near the project site. The project contribution of PM<sub>10</sub> and PM<sub>2.5</sub> will be compared to the significance thresholds without adding background concentrations.

The proposed project would also result in a significant health impact if the carcinogenic or toxic air contaminants individually or cumulatively are equal to or exceed the maximum individual cancer risk of ten in one million persons or a chronic and acute hazard index of 1.0.

.....

South Coast Air Quality Management District, SCAQMD Air Quality Significance Thresholds, April 2019, http://www.aqmd.gov/ceqa/hdbk.html

Airport sources of lead emissions include the use of avgas within piston aircraft. Although Ontario does have piston aircraft operations, the proposed project does not include piston aircraft operations and thus, project impacts of lead would be expected to be minimal. Approximately three percent of the existing airport operations are piston aircraft and therefore, lead emission would be expected to be less than 0.1 tons per year, which is well below the USEPA's ambient monitoring threshold of one ton.

| Table 3  |
|--|
| <b>Ambient Air Quality Significance Thresholds for Criteria Pollutants</b> |

| Pollutant         | Averaging Period        | Pollutant Concentration Threshold  |  |  |  |  |  |
|-------------------|-------------------------|--|--|--|--|--|--|
| СО                | 1-hour /8-hour          | SCAQMD is in attainment (federal and State); project is significant if it causes or contributes to an exceedance of the attainment standards of 20 ppm (1-hour) and 9 ppm (8-hour) |  |  |  |  |  |
| $NO_2$            | 1-hour                  | SCAQMD is in attainment (federal and State); project is significant causes or contributes to an exceedance of the following attainment standard 0.18 ppm (state)                   |  |  |  |  |  |
|                   | Annual                  | 0.03 ppm (state) and 0.0534 ppm (federal)  |  |  |  |  |  |
| DM                | 24-hour                 | 10.4 μg/m <sup>3</sup> (construction) and 2.5 μg/m <sup>3</sup> (operation)  |  |  |  |  |  |
| PM <sub>10</sub>  | Annual                  | 1.0 μg/m <sup>3</sup> (construction and operation)   |  |  |  |  |  |
| PM <sub>2.5</sub> | 24-hour                 | 10.4 μg/m <sup>3</sup> (construction) and 2.5 μg/m <sup>3</sup> (operation)  |  |  |  |  |  |
|                   | 1-hour                  | 0.25 ppm (State) and 0.075 ppm (federal)   |  |  |  |  |  |
| SO <sub>2</sub>   | 24-hour                 | 0.04 ppm (State)   |  |  |  |  |  |
|                   | 30-day Average          | 1.5 μg/m <sup>3</sup> (State)  |  |  |  |  |  |
| Lead              | Rolling 3-month Average | 0.15 μg/m³ (federal)   |  |  |  |  |  |

Source: South Coast Air Quality Management District, SCAQMD Air Quality Significance Thresholds, April 2019, http://www.agmd.gov/cega/hdbk.html

# 4. AIR QUALITY ASSESSMENT METHODOLOGY

Implementation of the proposed project would result in both short-term and long-term air quality impacts. Over the short-term, local air quality conditions could be temporarily affected due to construction activities. Over the long-term, implementation has the potential to affect air quality due to an increase in aircraft and motor vehicle operations. To evaluate the effect of these changes on local and regional air quality conditions, two types of air quality analyses will be performed emission inventories and dispersion modeling. The emission inventories provide an indication of the change in the amount of air pollutant and pollutant precursor emissions that will be produced with the project. Dispersion modeling provides predicted concentrations of ambient pollutant levels that can be directly compared to the CAAQS and NAAQS.

The air quality analysis will evaluate the potential for air quality impacts in accordance with Federal Aviation Administration (FAA)'s Aviation Emissions and Air Quality Handbook,8 the

Federal Aviation Administration, *Aviation Emissions and Air Quality Handbook Version 3 Update 1, January 2015,* <a href="https://www.faa.gov/regulations-policies/policy-guidance/envir-policy/airquality-handbook/">https://www.faa.gov/regulations-policies/policy-guidance/envir-policy/airquality-handbook/</a>

SCAQMD *Modeling Guidance for AERMOD*, the SCAQMD *Air Quality Handbook*. and the United States Environmental Protection Agency (USEPA) *Guideline on Air Quality Models*. 11

# **Emission and Dispersion Models**

The analysis will be performed using the FAA *Aviation Environmental Design Tool* (AEDT, Version 3d)<sup>12</sup> and USEPA's American Meteorological Society/USEPA Regulatory Model (AERMOD, Version 21112).

AEDT is a software system that dynamically models aircraft performance to compute emissions, fuel burn, and noise and assess their interdependencies. The FAA-requires that the AEDT be used to assess the potential for airport-related air quality impacts. The AEDT will be used to prepare emissions inventories of CO, NOx, SO<sub>2</sub>, PM<sub>10</sub>, PM<sub>2.5</sub>, Pb, and VOC.

Other models that will be used to evaluate the proposed project include the USEPA AERMOD dispersion model for air pollutant concentrations.  $^{13,\,14}$  AERMOD is an atmospheric dispersion model which simulates point, area, volume, and line sources and has the capability to include simple, intermediate, and complex terrains. It also predicts both short-term (1 to 24 hours) and long-term (quarterly or annual) average concentrations of air pollutants. AERMOD is commonly executed to yield one-hour, 24-hour, and annual average concentrations (in micrograms per cubic meter or  $\mu g/m^3$ ) at designated receptors.

The emission sources that will be included in AEDT are aircraft, auxiliary power units (APU), ground support equipment (GSE), motor vehicles, and various stationary sources (e.g., standby generators).

The following models will be used to estimate construction and motor vehicle emissions:

➤ California Air Pollution Officers Association (CAPCOA) CalEEMod (California Emissions Estimator Model Version 2020.4.0)<sup>15</sup> land use emissions model estimates emissions due to demolition and construction activities and operations for land use development.

....

<sup>9</sup> South Coast Air Quality Management District, SCAQMD Modeling Guidance for AERMOD, https://www.aqmd.gov/home/air-quality/meteorological-data/modeling-guidance

<sup>&</sup>lt;sup>10</sup> South Coast Air Quality Management District, CEQA Air Quality Handbook, <a href="http://www.aqmd.gov/home/rules-compliance/ceqa/air-quality-analysis-handbook">http://www.aqmd.gov/home/rules-compliance/ceqa/air-quality-analysis-handbook</a>

United States Environmental Protection Agency, Guideline on Air Quality Models (Revised), 40 Code of Federal Regulations, Part 51, Appendix W, November 2005

Federal Aviation Administration, *Aviation Environmental Design Tool (AEDT) Users Guide*, <a href="https://aedt.faa.gov/">https://aedt.faa.gov/</a>. AEDT 3d was released on March 29, 2021

<sup>&</sup>lt;sup>13</sup> United States Environmental Protection Agency Preferred/Recommended Models, *AERMOD Modeling System*, https://www.epa.gov/scram/air-quality-dispersion-modeling-preferred-and-recommended-models

Title 40 CFR Part 51, Revision to the Guideline on Air Quality Models: Adoption of a Preferred General Purpose (Flat and Complex Terrain) Dispersion Model and Other Revisions; Final Rule, <a href="http://www.epa.gov/ttn/scram/guidance/guide/appw">http://www.epa.gov/ttn/scram/guidance/guide/appw</a> 05.pdf

California Air Pollution Officers Association, California Emissions Estimator Model User's Guide, May 2021, <a href="http://www.caleemod.com/CalEEMod">http://www.caleemod.com/CalEEMod</a> (Version 2020.4.0) was released in July of 2021

- ➤ CARB EMFAC¹6 emissions inventory model. EMFAC is the latest emission inventory model that calculates emission inventories and emission rates for motor vehicles operating on roads in California. This model reflects CARB's current understanding of how vehicles travel and how much they emit. EMFAC can be used to show how California motor vehicle emissions have changed over time and are projected to change in the future.
- ➤ CARB OFFROAD<sup>17</sup> emissions inventory model. OFFROAD is the latest emission inventory model that calculates emission inventories and emission rates for off-road equipment such as loaders, excavators, and off-road haul trucks operating in California. This model reflects CARB's current understanding of how equipment operates and how much they emit. OFFROAD can be used to show how California off-road equipment emissions have changed over time and are projected to change in the future.

### **Emissions Inventory**

In general terms, an emissions inventory is a quantification of the amount, or weight, of pollutants emitted from a source (or combination of sources) over a period of time. The outcome is a product of source activity levels (i.e., aircraft operations) combined with appropriate emission factors (i.e., grams of pollutant per operation). The results are segregated by pollutant type (i.e., CO, NO<sub>x</sub>, SO<sub>2</sub>, PM<sub>10</sub>, PM<sub>2.5</sub>, and VOC), emission source, and project milestone years. Emission inventory results are commonly reported in units of pounds per day and tons per year.

Using AEDT, emission inventories will be prepared for each condition. The aircraft fleet mix, annual operations, runway assignment, gate assignment, taxipath and other modeling parameters used to prepare the inventories will be consistent with the data generated by an airfield simulation model and noise analyses that are also being prepared in support of the EIR.

The emission inventories will be prepared to estimate emissions for the following project-related sources:

- Aircraft (arrivals, departures, ground taxi, and engine startup)
- Ground Support Equipment (GSE) / Auxiliary Power Units (APU
- Stationary sources
- Motor vehicles
- Construction activities

The following highlight certain assumptions and/or methodologies that will be used to prepare the emission inventories.

...

<sup>&</sup>lt;sup>16</sup>California Air Resources Board. Mobile Source Emissions Inventory – Modeling Tools, <a href="https://ww2.arb.ca.gov/our-work/programs/mobile-source-emissions-inventory/msei-modeling-tools">https://ww2.arb.ca.gov/our-work/programs/mobile-source-emissions-inventory/msei-modeling-tools</a>

<sup>&</sup>lt;sup>17</sup> California Air Resources Board, Mobile Source Emissions Inventory Documentation – Off Road Diesel Equipment, https://ww2.arb.ca.gov/our-work/programs/mobile-source-emissions-inventory/road-documentation/msei-documentation-road and https://ww3.arb.ca.gov/msei/ordiesel/ordas ef fcf 2017.pdf

### **Aircraft**

The number of annual aircraft operations and the aircraft fleet mix for the Existing and Future conditions will be used in the air quality analysis. <sup>18</sup> AEDT default emission factors were used to estimate aircraft emissions for all aircraft. The factors are provided by aircraft engine type and operational mode (i.e., take-off, climbout, approach, and taxi/idle). <sup>19</sup> Aircraft emissions are described within several operational modes: engine startup, taxi in and taxi out, climb (aboveground within takeoff and climb-out), and descend (aboveground within approach and landing). AEDT default times will be used for each mode except for ground movements. Times in mode for taxi-in (for arrivals) and taxi-out (for departures) will be based on airfield simulation modeling. The proposed project anticipates some operation of electric cargo aircraft.

# **Ground Support Equipment (GSE) / Auxiliary Power Units (APU)**

GSE is a term used to describe the equipment and vehicles that service aircraft after arrival and before departure at an airport. <sup>20</sup> Emissions from these sources are based on the number and type of equipment used to service each aircraft along with the amount of time the equipment is in use per aircraft LTO and the fuel type. The proposed project would include the use and operation of electric-powered equipment, including forklifts, loaders, tugs, ground power units, and ramp support (vans/carts) that would be stored and charged in designated areas in the cargo building and aircraft apron.<sup>21</sup>

APU are small turbine engines used by commercial jet aircraft to start the main engines; provide electrical power to aircraft radios, lights, and other equipment; and to power the onboard air conditioning (heating and cooling) system. When an aircraft arrives at a terminal gate, the pilot has the option of shutting off power to the main jet engines and operating the onboard APU, which is fueled by the aircraft's jet fuel. Alternately, an aircraft can receive electrical power and pre-conditioned air (PCA) from a mobile GPU and air conditioning equipment or receive electrical power (400 Hertz (Hz) and PCA from connections at the gate. Where available, gate power connections are built into the passenger loading bridge used to connect the terminal building to the aircraft for loading and unloading passengers.

....

<sup>&</sup>lt;sup>18</sup> Aircraft operations which are not directly part of the proposed project are included in the analysis because the project aircraft results in changes in taxi movements and speeds for all airport aircraft (passenger and other cargo operations).

For the purposes of the emissions inventories, a landing and take-off cycle is comprised of the following AEDT operational mode categories:

<sup>•</sup> Descend Below Mixing Height: The modes in this category are associated with an aircraft's arrival, beginning at the atmospheric mixing height and including descend emissions below 1,000 feet, the landing ground roll, and arrival taxi (i.e., taxi-in) emissions.

<sup>•</sup> Climb Below Mixing Height: The modes in this category are associated with an aircraft's departure, beginning with startup and including climb taxi (i.e., taxi-out), takeoff ground roll, climb below 1,000 feet and climb to the atmospheric mixing height.

<sup>&</sup>lt;sup>20</sup> APU/GSE associated with passenger, FedEx and UPS aircraft and other similar activities are not affected by the proposed project and therefore, will not be included in the analysis.

Diesel-powered fuel trucks would be used during Phase 1 and replaced with electric hydrant carts within Phase 2.

Use of a GPU or gate connections eliminates the need for aircraft to use their own power at the gate except for short periods of time during engine start-up and shut-down. Terminal gates without PCA/ground power typically assume an APU operating time of 26 minutes (13 minutes during taxi in and 13 minutes during taxi out). Terminal gates with PCA/ground power typically assume an APU operating time of seven minutes (3.5 minutes during taxi in and 3.5 minutes during taxi out).<sup>22</sup> All of the passenger terminal gates at Ontario provide PCA and power to aircraft. Therefore, APU operating times will be assumed to be seven minutes at all passenger terminal gates. Operations involving non-project cargo or general aviation aircraft will be assumed to require an APU operating time of 26 minutes, where applicable. The proposed project would provide gate power which would reduce APU operating times.

### **Ground Access Vehicles**

Project-related ground access vehicles include employee-owned vehicles and delivery trucks.<sup>23</sup> Emissions factors for this airport source will be obtained from the EMFAC model. For the proposed project, electric charging stations would be provided in the employee and visitor parking lots, and truckyard. The motor vehicle fleet mix and fuel type would be based on information within EMFAC.

# **Stationary Sources**

The proposed project includes several emergency generators.<sup>24</sup> The proposed project would include a 1.5-Megawatt Solar PV Panel system on the rooftop of the Cargo Sorting Building and the option to construct an additional 0.75-Megawatt rooftop system on the parking garage.

### Construction

The proposed project would generate additional pollutant emissions as a result of construction activities. An emissions inventory for the proposed project construction period will be prepared. Project construction has the potential to generate air contaminants through the demolition, excavation, and grading of the proposed project site, the use of heavy-duty construction equipment, and through vehicle trips generated by construction workers, as well as construction haul trips traveling to the proposed project site.

The emissions inventory will include CO, NO<sub>x</sub>, SO<sub>2</sub>, PM<sub>10</sub>, PM<sub>2.5</sub>, and VOC (as ROG) for each year of construction. The air emission inventory for construction activities will be conducted using CalEEMod, CARB's OFFROAD (nonroad equipment), and EMFAC (motor vehicles) emission models and will incorporate CARB and SCAQMD guidelines of fugitive dust and entrained roadway dust; based on the equipment schedule, number of pieces of equipment, the types and sizes of equipment, estimation of disturbed area, and the construction duration. If applicable,

Federal Aviation Administration, *Aviation Emissions and Air Quality Handbook Version 3 Update 1, January 2015,* <a href="https://www.faa.gov/regulations-policies/policy-guidance/envir-policy/airquality-handbook/">https://www.faa.gov/regulations-policies/policy-guidance/envir-policy/airquality-handbook/</a>

<sup>&</sup>lt;sup>23</sup> Airport passenger associated motor vehicles, terminal deliveries, FedEx and UPS delivery trucks, and other similar activities are not affected by the proposed project and therefore, will not be included in the analysis.

Passenger terminal (as well as FedEx and UPS) boilers, generators, and other stationary sources are not affected by the proposed project and therefore, will not be included in the analysis.

information associated with onsite processing plants such as concrete batch plant would be included.

### DISPERSION MODELING

Atmospheric dispersion modeling will be conducted to predict the effects of the proposed project on local air quality conditions. The dispersion modeling analysis will be completed in accordance with the FAA's *Aviation Emissions and Air Quality Handbook*<sup>25</sup> and USEPA's *Guideline on Air Quality Models*.<sup>26</sup>

A dispersion analysis will be performed to predict ambient (i.e., outdoor) pollutant concentrations of CO, NO<sub>2</sub>, SO<sub>2</sub>, PM<sub>10</sub>, PM<sub>2.5</sub>, and Pb both on and off the airport (i.e., public access) for each alternative. The results of the dispersion analysis will be used to indicate whether airport-related emissions would cause or contribute to violations of the CAAQS and NAAQS for these pollutants. The analysis will be performed using USEPA's AERMOD dispersion model for the following pollutants and averaging times:

- CO 1-hour and 8-hour
- NO<sub>2</sub> 1-hour and annual
- SO<sub>2</sub> 1-hour and 24-hour
- PM<sub>10</sub> 24-hour and annual
- PM<sub>2.5</sub> 24-hour
- Pb 30-day average and three-month rolling average

All standard approaches to the dispersion modeling will be used except where project-specific conditions and inputs are more appropriate and allowable under SCAQMD and USEPA guidance. Because O<sub>3</sub> is a regional pollutant and emissions and concentrations of O<sub>3</sub> cannot be computed directly using AEDT, AERMOD, or other conventional models<sup>27</sup>, VOC and NO<sub>x</sub> (the primary precursors to O<sub>3</sub> formation) will be used as surrogates for this pollutant. Specifically, the results of the emissions inventories for VOC and NO<sub>x</sub> will be compared to the appropriate emission thresholds.

### American Meteorological Society/USEPA Regulatory Model (AERMOD) Options

AERMOD will be executed using the regulatory default options (e.g., stack-tip downwash, elevated terrain effects, calm wind speeds processing routine, missing data processing routine, buoyancy-induced dispersion, and final plume rise), default wind speed profile categories, default potential temperature gradients, and, with the exception of the NO<sub>x</sub> to NO<sub>2</sub> analysis, no

..

<sup>&</sup>lt;sup>25</sup> Federal Aviation Administration, *Aviation Emissions and Air Quality Handbook Version 3 Update 1, January 2015*, https://www.faa.gov/regulations\_policies/policy\_guidance/envir\_policy/airquality\_handbook/

United States Environmental Protection Agency, 40 CFR Part 51 Revision to the Guideline on Air Quality Models: Adoption of a Preferred General Purpose (Flat and Complex Terrain) Dispersion Model and Other Revisions; Final Rule, November 9, 2005, <a href="https://www3.epa.gov/scram001/guidance/guide/appw-05.pdf">https://www3.epa.gov/scram001/guidance/guide/appw-05.pdf</a>

The complexity of O<sub>3</sub> formation and the health implications of O<sub>3</sub> warrant evaluation on a regional basis using a regional model and cannot be meaningfully addressed on a project-specific level.

pollutant decay. AERMOD is the appropriate model for this analysis based on the model's coverage of simple (i.e., flat), intermediate, and complex (i.e., above emission-source elevation) terrain. For this evaluation, the terrain will be assumed to be flat.

When executing AERMOD, the selection of appropriate dispersion coefficients depends on the land use within three kilometers (km) of a source. This land-use typing is based on a classification method defined by Auer,<sup>28</sup> using pertinent U.S. Geological Survey (USGS) 1:24,000 scale (7.5 minute) topographic maps of the area. If the Auer land use types of heavy industrial, light-to-moderate industrial, commercial, and compact residential account for 50 percent or more of the total area, the USEPA Guideline on Air Quality Models<sup>29</sup> recommends using urban dispersion coefficients; otherwise, using the appropriate rural coefficients is advised. Ontario International Airport in an urban area, therefore, urban dispersion coefficients will be used for this analysis. For this project, all emissions sources were modeled with urban effects using the population of 2,035,210 for San Bernardino County.<sup>30</sup>

### **Background Concentrations**

Because the dispersion modeling will address emissions from project-related sources only, background concentrations will be added to the results to account for air emission sources not included in the dispersion modeling.

The SCAQMD maintains a network of monitoring stations within the Air Basin that monitor air quality and compliance with applicable ambient standards. The nearest air monitoring station which measures CO, NO<sub>2</sub>, and PM<sub>10</sub> is located at 1350 San Bernardino Road in Upland (Northwest San Bernardino Valley, Station # 5175), four miles to the north of the project site. The nearest air monitoring station which measures SO<sub>2</sub> and PM<sub>2.5</sub> is located at 14360 Arrow Boulevard in Fontana (Central San Bernardino Valley 1, Station # 5197), seven miles to the northeast of the project site. These background concentrations will be derived from existing air monitoring data collected in 2018, 2019, and 2020 as the maximum values within the last three years.

To account for the variance in background NO<sub>2</sub> concentrations over time, seasonal/temporal background concentrations for NO<sub>2</sub> from the Northwest San Bernardino Valley monitoring station from 2018 through 2020 were derived following USEPA guidance.<sup>31</sup> As shown in **Table** 4, the estimated NO<sub>2</sub> one-hour background concentrations vary by season and by time of day with a tendency for higher concentrations during fall and winter and nighttime periods. These

.

Auer, August H., 1978: Correlation of Land Use and Cover with Meteorological Anomalies. J. Appl. Meteor., 17, 636–643 <a href="http://journals.ametsoc.org/doi/pdf/10.1175/1520-0450%281978%29017%3C0636%3ACOLUAC%3E2.0.CO%3B2">http://journals.ametsoc.org/doi/pdf/10.1175/1520-0450%281978%29017%3C0636%3ACOLUAC%3E2.0.CO%3B2</a>

<sup>&</sup>lt;sup>29</sup> Appendix W to Part 51 – Guideline on Air Quality Models, <a href="http://www.ecfr.gov/cgi-bin/text-idx?SID=e6a5b817b94abf58460f48c032d9a39c&node=40:2.0.1.1.2.23.11.5.37&rgn=div9">http://www.ecfr.gov/cgi-bin/text-idx?SID=e6a5b817b94abf58460f48c032d9a39c&node=40:2.0.1.1.2.23.11.5.37&rgn=div9</a>

<sup>&</sup>lt;sup>30</sup> South Coast Air Quality Management District, SCAQMD Modeling Guidance for AERMOD, https://www.aqmd.gov/home/air-quality/meteorological-data/modeling-guidance

Additional Clarification Regarding Application of Appendix W Modeling Guidance for the one-hour NO2 National Ambient Air Quality Standard, March 1, 2011 (https://www.epa.gov/sites/production/files/2015-07/documents/appwno2\_2.pdf) and Clarification on the Use of AERMOD Dispersion Modeling for Demonstrating Compliance with the NO2 National Ambient Air Quality Standard, September 30, 2014 (https://www.epa.gov/sites/default/files/2020-10/documents/no2 clarification memo-20140930.pdf)

seasonal/temporal NO<sub>2</sub> background concentrations will be used for the one-hour NO<sub>2</sub> dispersion analysis.

Table 4
One-Hour NO<sup>2</sup> Seasonal/Temporal Background Concentrations (μg/m³)

| Hour | Winter | Spring | Summer | Fall | Annual |
|------|--------|--------|--------|------|--------|
| 1    | 71.2   | 46.2   | 55.2   | 74.8 | 78.0   |
| 2    | 71.2   | 45.1   | 53.5   | 67.6 | 71.8   |
| 3    | 71.3   | 41.7   | 56.9   | 64.4 | 71.3   |
| 4    | 66.2   | 47.1   | 57.7   | 64.5 | 69.3   |
| 5    | 64.1   | 62.1   | 62.0   | 65.3 | 68.1   |
| 6    | 68.6   | 66.8   | 70.8   | 70.9 | 73.3   |
| 7    | 70.8   | 66.9   | 72.8   | 74.1 | 77.4   |
| 8    | 69.6   | 72.0   | 81.4   | 70.7 | 81.4   |
| 9    | 75.3   | 77.1   | 84.6   | 81.4 | 90.3   |
| 10   | 76.9   | 67.1   | 81.9   | 84.4 | 85.8   |
| 11   | 78.2   | 54.7   | 72.1   | 87.3 | 87.3   |
| 12   | 73.8   | 37.3   | 52.6   | 79.4 | 82.2   |
| 13   | 67.8   | 37.9   | 38.6   | 65.8 | 74.8   |
| 14   | 54.4   | 29.8   | 31.5   | 53.2 | 57.1   |
| 15   | 56.6   | 25.1   | 28.1   | 62.0 | 62.3   |
| 16   | 62.9   | 29.2   | 32.5   | 71.0 | 71.7   |
| 17   | 70.0   | 28.7   | 52.8   | 84.8 | 87.3   |
| 18   | 88.0   | 35.0   | 58.3   | 90.2 | 98.9   |
| 19   | 98.6   | 35.8   | 54.4   | 91.7 | 104.6  |
| 20   | 92.6   | 42.3   | 53.5   | 95.1 | 101.1  |
| 21   | 88.0   | 46.3   | 54.0   | 94.0 | 100.2  |
| 22   | 84.1   | 48.5   | 60.7   | 94.3 | 95.1   |
| 23   | 76.9   | 54.5   | 59.7   | 89.1 | 89.1   |
| 24   | 73.1   | 49.5   | 57.6   | 82.3 | 82.3   |

Source: Analysis of USEPA ambient monitoring data (*AIRData – Monitor Values Reports*, <a href="http://www.epa.gov/air/data/index.html">http://www.epa.gov/air/data/index.html</a>), 2021.

### **Meteorological Data**

AERMOD uses both surface and upper air meteorological conditions. The dispersion modeling analysis will use hourly meteorological data collected at Ontario International Airport by the National Weather Service for a five-year period (2012 through 2016) and provided by SCAQMD.<sup>32</sup> **Figure 2** provides the wind rose for this time period. As shown, wind directions are predominately from the west-southwest with light or moderate wind speed condition of 6.4 miles per hour (2.9 meters per second). A value of 2,402 feet will be used for the mixing height.<sup>33</sup> Notably, the mixing height is used by AEDT in the calculation of air pollutant/pollutant precursor emissions inventories. The mixing height value is not specifically used within the AERMOD dispersion model.

<sup>&</sup>lt;sup>32</sup> South Coast Air Quality Management District, SCAQMD Modeling Guidance for AERMOD, <a href="https://www.aqmd.gov/home/air-quality/meteorological-data/modeling-guidance">https://www.aqmd.gov/home/air-quality/meteorological-data/modeling-guidance</a>

South Coast Air Quality Management District, Draft Aircraft Emissions Inventory For South Coast Air Quality Management District, August 2016, <a href="http://www.aqmd.gov/docs/default-source/planning/fbmsm-docs/aircraft-emissions-inventory-for-the-south-coast-air-quality-management-district.pdf">http://www.aqmd.gov/docs/default-source/planning/fbmsm-docs/aircraft-emissions-inventory-for-the-south-coast-air-quality-management-district.pdf</a>

NORTH

29.7%

23.8%

17.8%

WIND SPEED

(m/s)

>= 11.10

8.80 - 11.10

5.70 - 8.80

3.60 - 5.70

2.10 - 3.60

0.50 - 2.10

Calms: 2.91%

Figure 2
Windrose for 2012 through 2016

Source: South Coast Air Quality Management District, 2021.

A screening analysis will be conducted to determine which year of meteorological data will result in the greatest predicted pollutant concentrations. Because it is anticipated that the predicted concentrations of NO<sub>2</sub> will be closest to the CAAQS and NAAQS for this pollutant, the screening analysis will be performed for the proposed project during Phase 2 for both the determination of the one-hour and annual NO<sub>2</sub> concentrations. The meteorological year resulting in the highest NO<sub>2</sub> concentrations will then be used to evaluate all other pollutants/averaging periods and alternatives.<sup>34</sup>

Air Quality Modeling Protocol

The emission distribution for NOx will be similar to the emission distribution for CO, SO<sub>2</sub>, PM<sub>10</sub>, and PM<sub>2.5</sub> because the majority of the emissions result from aircraft and the temporal operational profiles for aircraft are the same regardless of pollutant. It is also anticipated that both the 1-hour and annual NO<sub>2</sub> concentration will be worst-case

### **Receptors**

For the air quality dispersion analysis, concentrations will be predicted at a sufficient number of locations (referred to as receptors)<sup>35</sup> to identify maximum concentrations. Because the AEDT/AERMOD run time is significant when a large number of receptors are evaluated, a strategy will be developed to balance the number of receptors while optimizing the fidelity of the results. The following lists the types of receptors that will be evaluated:

- **Boundary receptors** Boundary receptors will be located in areas along the Airport boundary at a spacing of approximately 10 degrees. This distribution of receptors is standard when conducting an airport air quality assessment. **Figure 3** displays the boundary receptors. Additional receptors may be assigned surrounding the location of the maximum concentration to further augment the receptor grid and in-line with the runway ends/beyond the Airport boundary at a spacing recommended within the Modeling Guidance for AERMOD.
- Sensitive receptors Sensitive receptors will include schools, parks, residential areas and health-/day-care centers located in the vicinity of the Airport. Sensitive receptors also include offsite workers as well as onsite workers which are not located within secured areas such as the passenger terminals.
- Worst-case receptors Worst-case receptors will also be selected in close proximity to air emissions sources such as near runway ends. These receptors represent sites where the pollutant concentrations are expected to be the highest and the public would reasonably be expected to occupy the area for a period of one hour or more.

The maximum project-related concentrations are expected to occur in-line and directly beyond the runway ends and nearest to the project site and along the Airport boundary. As such, receptors will generally be limited to within ½ mile of the Airport boundary, in-line with the runway ends, and near the project site (i.e., on the south side of the Airport). There are no residential receptors within ½ miles of the eastern Airport boundary and within ½ miles of the project site.

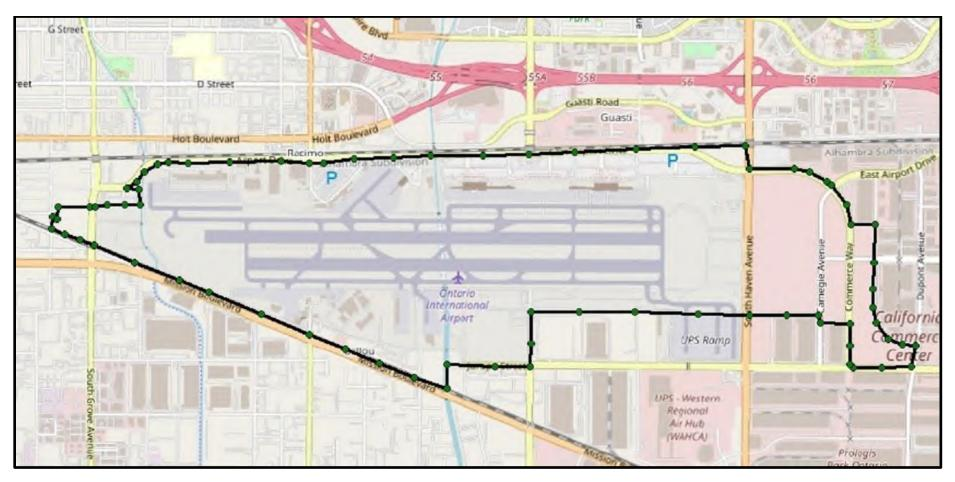
For the AAQS, the height of each receptor will be assumed to be ground level consistent with SCAQMD modeling guidance. For the health risk assessment, the height of each receptor will be assumed to be 1.8 meters above ground (average breathing height) consistent with OEHHA guidance.

.....

for the same meteorological year. As such, the worst-case concentrations of CO,  $SO_2$ ,  $PM_{10}$ , and  $PM_{2.5}$  for both short-and long-term averaging periods would occur in the same year. Of note, based on experience, the percentage of the airport/project contribution to the total concentration (airport/project plus background) will be highest for  $NO_2$  and the closest to the AAQS compared to the other pollutants. Therefore, it is unlikely that use of a different year of meteorological data would substantially change the resulting conclusions for CO,  $SO_2$ ,  $PM_{10}$ ,  $PM_{2.5}$ , or Pb.

The term *receptor* generically describes outdoor land uses or activities which it can be reasonably expected that the public would occupy for a period ranging from one hour to one year.

Figure 3
Air Dispersion Modeling Boundary Receptors



### **Operational Profile**

An operational profile, which is comprised of temporal factors, will be used to describe the relationship of one period of time to another period of time (i.e., the relationship of the activity during one-hour to the activity during a 24-hour period). In AEDT, temporal factors are applied to represent varying levels of activity as a fraction of a peak hour. The use of temporal factors gives the model the ability to more accurately reflect real world conditions.

To represent actual aircraft activity at the Airport throughout the entire calendar year, hour-of-day, day-of-week, and month-of-year operational profiles will be used in the analysis. These profiles will be used by AEDT in its dispersion mode to calculate concentrations for each hour of the evaluated years at receptor locations.

The hour of the day, day of the week, and monthly operational profiles for the Existing Condition were developed using airport-specific activity data from FAA's Operations and Performance Data (OPSNET) for the years of 2018 through 2020 (**Table 5**). Future year operational profiles for non-project aircraft operations will be assigned as the same as for the Existing Condition. Project aircraft operational profiles will be based on anticipated operating schedules and reflective a greater number of nighttime/early morning operations for the project compared to non-project operations.

Table 5
Aircraft Operational Profiles

| Hour Ending | Profile |
|-------------|---------|
| 1           | 0.4851  |
| 2           | 0.1963  |
| 3           | 0.3351  |
| 4           | 0.2693  |
| 5           | 0.2391  |
| 6           | 0.4288  |
| 7           | 0.8790  |
| 8           | 0.8763  |
| 9           | 0.7457  |
| 10          | 0.7758  |
| 11          | 0.7586  |
| Noon        | 0.7093  |
| 1           | 0.6565  |
| 3           | 0.5982  |
|             | 0.5832  |
| 4           | 0.7090  |
| 5           | 0.7382  |
| 6           | 0.7871  |
| 7           | 1.0000  |
| 8           | 0.7767  |
| 9           | 0.6031  |
| 10          | 0.7159  |
| 11          | 0.5651  |
| Midnight    | 0.3937  |

| Day       | Profile |  |
|-----------|---------|--|
| Sunday    | 0.5950  |  |
| Monday    | 0.7726  |  |
| Tuesday   | 1.0000  |  |
| Wednesday | 0.9938  |  |
| Thursday  | 0.9844  |  |
| Friday    | 0.8723  |  |
| Saturday  | 0.6262  |  |

| Month     | Profile |
|-----------|---------|
| January   | 0.9042  |
| February  | 0.8359  |
| March     | 0.8852  |
| April     | 0.7950  |
| May       | 0.8355  |
| June      | 0.8746  |
| July      | 0.8995  |
| August    | 0.9417  |
| September | 0.8806  |
| October   | 0.9436  |
| November  | 0.9065  |
| December  | 1.0000  |

Source: FAA Operation and Performance Data, 2021.

### Nitrogen Oxides (NO<sub>x</sub>) to Nitrogen Dioxide (NO<sub>2</sub>) Conversion

The results of the dispersion modeling will provide predicted concentrations of NO<sub>x</sub> which, for comparison to the NAAQS, will be converted to concentrations of NO<sub>2</sub>. While AERMOD is generally considered a non-chemistry model, it offers three methods for modeling NO<sub>2</sub> formation from NO<sub>x</sub> emissions: (i) the Ambient Ratio Method (ARM-2), (ii) the Ozone Limiting Method (OLM), and (iii) the Plume Volume Molar Ratio Method (PVMRM). As discussed in USEPA's Appendix W, PVMRM is most appropriate for analyses with relatively isolated and elevated sources. OLM is more appropriate for analyses with area sources, near-surface releases, or where plume overlap from multiple sources will occur. Moreover, USEPA's *Guideline on Air Quality Models*<sup>36</sup>, recommends a three-tiered screening approach to estimate ambient concentrations of NO<sub>2</sub>:

- *Tier 1* Assumes complete (100 percent) conversion of all emitted NO<sub>x</sub> to NO<sub>2</sub> based on application of an appropriate refined modeling technique under *Section 4.2.2 of Appendix W* (of the USEPA's Guideline) to estimate ambient NO<sub>x</sub> concentrations.
- *Tier 2* Ambient Ratio Method (ARM-2), where model predicted NO<sub>x</sub> concentrations are multiplied by a NO<sub>2</sub>/NO<sub>x</sub> ambient ratio, derived from ambient monitoring data.
  - ARM-2 incorporates a variable ambient ratio that is a function of model predicted one-hour NO<sub>x</sub> concentration, based on an analysis of nationwide hourly ambient NO<sub>x</sub> monitoring data from approximately 580 stations over the period 2001 through 2010.
- *Tier 3* Performs a detailed analysis on a case-by-case basis by employing the OLM or PVMRM. These methods require the most detailed level of analysis and produce the least conservative, and presumably the most representative results. Tier 3 requires information such as in stack NO<sub>2</sub>/NO<sub>x</sub> ratio and ambient ozone concentrations.

The dispersion modeling will be performed using the ARM-2 and using the USEPA default NO<sub>2</sub> to NO<sub>x</sub> ambient ratios of 0.5 to 0.9 per SCAQMD and USEPA guidance. The dispersion modeling will also be performed using NO<sub>2</sub> to NO<sub>x</sub> ambient ratios of 0.2 to 0.9 (for informational purposes only); as several studies have shown that a minimum ambient ratio of 0.2 better represents aircraft exhaust environments.

# Gate Assignments, Runways, Taxiways, Taxipaths, Airfield Capacity, and Operating Configurations

In AEDT, the capacity of the airfield, which can affect emissions via ground travel delay, is defined as the highest number of hourly departures, which can occur during the peak hour of arrivals and the highest number of hourly arrivals, which can occur during the peak hour of departures. Airfield capacity values will be incorporated in AEDT.

The runway use percentages will be based on the airfield simulation modeling. This information is used to distribute aircraft arrival and departure operations to each runway end. As required by AEDT, the runway usage by aircraft size (small, large, and heavy) and configuration (day/evening and night) will be used for the air quality analysis. Operating

Appendix W to Part 51 – Guideline on Air Quality Models, <a href="http://www.ecfr.gov/cgi-bin/text-idx?SID=e6a5b817b94abf58460f48c032d9a39c&node=40:2.0.1.1.2.23.11.5.37&rgn=div9">http://www.ecfr.gov/cgi-bin/text-idx?SID=e6a5b817b94abf58460f48c032d9a39c&node=40:2.0.1.1.2.23.11.5.37&rgn=div9</a>

configurations specify the pattern of aircraft arrivals and departures on specific runways over the course of a year, depending on weather conditions and airfield capacity. Specifying configurations allows for aircraft to be assigned to runways based on aircraft size (i.e., small, large, and heavy), a similar method to that employed in an actual airport operating environment.

The runway usage, terminal/apron assignment, and taxiway assignment define the taxipath that aircraft take while traveling on the ground. AEDT uses input data to develop an aircraft taxipath and, along with aircraft travel speeds, the corresponding ground taxi times. Each aircraft is assigned a terminal/apron location to which the aircraft proceeds after landing and where servicing (e.g., baggage handling, fueling, catering, etc.) is conducted. The aircraft then departs from the same terminal/apron for a takeoff runway end. For the air quality analysis, the taxiway assignments will be based on the common and forecast routing paths that ground traffic controllers are known to assign and airfield simulation modeling.

## **Analysis Scenarios**

For the emissions inventory, in order to determine the proposed project-related operational impacts associated with air pollutant emissions, the total emissions associated with the proposed project that will occur in Phase 1 and Phase 2 including other aircraft operations not associated with the project will be compared to the 2021 baseline emissions. The difference between these two conditions will be used to determine the significance of the proposed project when compared to the SCAQMD thresholds.

- Year 2025 with project operations compared to the 2021 baseline condition
- Year 2029 with project operations compared to the 2021 baseline condition

However, this comparison will be influenced by factors that are not attributable to the project itself. Specifically, the comparison will contain future aircraft operations from background growth that are projected to occur with or without the proposed project. In order to remove the contribution of background growth, for CEQA purposes, a second comparison will be provided for the proposed future project and the proposed future without project. This comparison will be made for informational purposes only and in which the significance of the project impacts will not be based.

- Year 2025 with project operations compared to the Year 2025 without project operations
- Year 2029 with project operations compared to the Year 2029 without project operations

For the air dispersion modeling, in order to evaluate impacts associated with the proposed project in isolation (i.e., without including impacts associated with existing airport operations), concentrations associated with the 2021 baseline condition will be subtracted from future year with project concentrations (i.e., project-related concentrations). Then, in order to determine the total concentrations for CO, SO<sub>2</sub>, and NO<sub>2</sub>, these project-related concentrations will be added to a background concentration (i.e., representing other nearby emission sources not associated with the airport or the project) based on nearby existing ambient monitoring station(s). For CO, SO<sub>2</sub>, and NO<sub>2</sub>, these total concentrations will be compared to the California and National AAQS. Per SCAQMD guidance, the project-related concentrations of PM<sub>10</sub> and PM<sub>2.5</sub> will be compared to the

SCAQMD significance thresholds for PM<sub>10</sub> and PM<sub>2.5</sub> (without adding background concentrations).

- Year 2025 with project operations compared to the 2021 baseline condition
- Year 2029 with project operations compared to the 2021 baseline condition

As with the emissions results, a second comparison will be made in order to remove the influence of background airport growth by comparing the concentrations from future year with proposed project and the future year without proposed project. This comparison will be made for informational purposes only and in which the significance of the project impacts will not be based.

- Year 2025 with project operations compared to the Year 2025 without project operations
- Year 2029 with project operations compared to the Year 2029 without project operations

Under SCAQMD's guidance, "projects that exceed the project-specific significance thresholds are considered by SCAQMD to be cumulatively considerable. Conversely, projects that do not exceed the project-specific thresholds are generally not considered to be cumulatively significant." Consistent with this guidance, the potential for the proposed project to results in cumulative impacts from regional emissions will be assessed based on SCAQMD thresholds through a qualitative discussion.

## 6. HEALTH RISK ASSESSMENT

Hazardous Air Pollutants (HAP) comprise gaseous organic and inorganic chemicals and particulate matter with known or suspected potential to cause cancer (carcinogenic) or other serious health effects (non-carcinogenic). They are commonly emitted by a wide range of airport and non-airport sources, including aircraft, ground support equipment, motor vehicles, home furnaces, evaporating fuel and paints, wood burning, carpets, dry-cleaning of clothing, and industrial facilities.

For most airport emission inventories, formaldehyde occurs in the greatest amounts followed by acetaldehyde, acrolein, and 1,3-butadiene. These compounds are emitted in the exhaust of aircraft, APU, GSE, and ground access vehicles and, to a lesser extent, from boilers, fuel facilities, and other stationary sources. Compounds such as benzene, ethylbenzene, naphthalene, toluene, hexane, styrene, and xylene also occur, but in far lesser amounts.

The USEPA and the FAA developed organic gas speciation profiles and best practices for use in HAP emission inventories of aircraft equipped with turbofan, turbojet, and turboprop engines fueled with kerosene-based jet-A fuel. The development of these profiles and guidance was the combined work of both agencies, taking into account the most recent data and information available.

• Recommended Best Practice for Quantifying Speciated Organic Gas Emissions from Aircraft Equipped with Turbofan, Turbojet, and Turboprop Engines.<sup>37</sup>

The aircraft-related speciation profile developed from this initiative was used to update the organic gas profile for aircraft in the USEPA SPECIATE database – the agency's multi-sector repository for such data. In this application, a *speciation profile* is the amount of organic gases emitted based on the amount of VOC emitted by an emission source.

The FAA also published a document providing an approach to, and technical guidance for, preparing speciated organic gas emission inventories for airport sources.

• Guidance for Quantifying Speciated Organic Gas Emissions from Airport Sources.<sup>38</sup>

This guidance is intended to help ensure that OG/HAPs emission inventories prepared in support of environmental documents prepared by, or on behalf of, the FAA are done so consistently. Importantly, it points out that emission inventories of aviation-related organic gases; which include the organic gases identified by the USEPA to be HAP and the organic gases listed in the USEPA Integrated Risk Information System, are not required by current USEPA regulations. However, in those cases where it is necessary to prepare an aviation-related HAP emissions inventory, the inventory must be prepared following this guidance and using AEDT.

AEDT calculates emissions for approximately 400 different air toxics. Of these air toxics approximately 45 compounds are classified as HAP.

The health risk assessment will focus on potential impacts on any existing residences and other sensitive populations located near to the Project site from emissions of toxic air contaminants (TAC)<sup>39</sup> such as diesel particulate matter (DPM)<sup>40</sup> emissions from construction equipment and haul trucks associated with the proposed project construction activities as well as air toxics emissions from aircraft. The HRA will be conducted to determine the health impacts, in terms of excess cancer risk and noncancer hazards, using the significance levels identified by the

<sup>&</sup>lt;sup>37</sup> Federal Aviation Administration and United States Environmental Protection Agency, *Recommended Best Practice* for Quantifying Speciated Organic Gas Emissions from Aircraft Equipped with Turbofan, Turbojet, and Turboprop Engines (Version 1.0), May 2009, <a href="http://www.epa.gov/nonroad/aviation/420r09901.pdf">http://www.epa.gov/nonroad/aviation/420r09901.pdf</a>

Federal Aviation Administration, *Guidance for Quantifying Speciated Organic Gas Emissions from Airport Sources*, Version 1, September 2, 2009, <a href="http://www.faa.gov/regulations-policies/policy-guidance/envir-policy/media/Guidance%20for%20Quantifying%20Speciated%20Organic%20Gas%20Emissions%20from%20Airport%20Sources.pdf">http://www.faa.gov/regulations-policies/policy-guidance/envir-policy/media/Guidance%20for%20Quantifying%20Speciated%20Organic%20Gas%20Emissions%20from%20Airport%20Sources.pdf</a>

Toxic air contaminants (TAC) are a broad class of compounds known to cause morbidity or mortality. TAC are found in ambient air, especially in urban areas, and are caused by industry, agriculture, fuel combustion, and commercial operations (e.g., gasoline service stations, dry cleaners). TAC are typically found in low concentrations, even near their source (e.g., diesel particulate matter near a freeway). Because chronic exposure can result in adverse health effects, TAC are regulated at the regional, state, and Federal level.

<sup>&</sup>lt;sup>40</sup> In 1998, the California Air Resources Board classified diesel particulate matter as a toxic air contaminant, citing its potential to cause cancer and other health problems. The United States Environmental Protection Agency concluded that long-term exposure to diesel engine exhaust is likely to pose a lung cancer hazard to humans and can also contribute to other acute and chronic health effects.

SCAQMD.<sup>41</sup> The HRA will be prepared based on the California Office of Environmental Health Hazard Assessment (OEHHA)'s *Air Toxics Hot Spots Program Guidance Manual for Preparation of Health Risk Assessments.*<sup>42</sup>

## 7. GREENHOUSE GAS EMISSIONS

GHG emissions associated with aviation are principally in the form of CO<sub>2</sub> and are generated by aircraft, APU, GSE, motor vehicles and an assortment of stationary sources. For the most part, CO<sub>2</sub> emissions from these sources arise from the combustion of fossil fuels (e.g., jet fuel, avgas, diesel, gasoline, and compressed natural gas) and are emitted as by-products contained in the engine exhausts. Other GHG associated with airport operations include methane and nitric oxides, water vapor, soot, and sulfates - but are emitted by airports to a far lesser extent than CO<sub>2</sub>.

Fuel burn and GHG emissions will be calculated in much the same way as criteria air pollutants using AEDT. Input data included activity levels or material throughput (i.e., fuel use, vehicle miles traveled, electrical consumption, etc.). Appropriate emission factors will be applied to the input data (i.e., in units of GHG emissions per gallon of fuel).

.....

<sup>&</sup>lt;sup>41</sup> South Coast Air Quality Management District, SCAQMD Air Quality Significance Thresholds, April 2019, <a href="http://www.aqmd.gov/ceqa/hdbk.html">http://www.aqmd.gov/ceqa/hdbk.html</a>.

Office of Environmental Health Hazard Assessment, Air Toxics Hot Spots Program Guidance Manual for Preparation of Health Risk Assessments, February 2015, <a href="http://oehha.ca.gov/air/hot\_spots/hotspots2015.html">http://oehha.ca.gov/air/hot\_spots/hotspots2015.html</a>.

1-Hour CO Concentrations (µg/m³) from Operational Activities - Project Compared to Baseline

|    |         | , (PG/ / | •         |           | •       |         |
|----|---------|----------|-----------|-----------|---------|---------|
| ID | X (m)   | Y (m)    | UTM X (m) | UTM Y (m) | Phase 1 | Phase 2 |
| 1  | -2017.7 | -1529    | 442,500   | 3,767,000 | 13      | 32      |
| 2  | -1767.7 | -1529    | 442,750   | 3,767,000 | 16      | 52      |
| 3  | -1517.7 | -1529    | 443,000   | 3,767,000 | 14      | 67      |
| 4  | -1267.7 | -1529    | 443,250   | 3,767,000 | 17      | 78      |
| 5  | -1017.7 | -1529    | 443,500   | 3,767,000 | 25      | 89      |
| 6  | -767.7  | -1529    | 443,750   | 3,767,000 | 23      | 87      |
| 7  | -517.7  | -1529    | 444,000   | 3,767,000 | 21      | 79      |
| 8  | -267.7  | -1529    | 444,250   | 3,767,000 | 25      | 73      |
| 9  | -17.7   | -1529    | 444,500   | 3,767,000 | 21      | 53      |
| 10 | 232.3   | -1529    | 444,750   | 3,767,000 | 26      | 30      |
| 11 | 482.3   | -1529    | 445,000   | 3,767,000 | 35      | 35      |
| 12 | 732.3   | -1529    | 445,250   | 3,767,000 | 58      | 55      |
| 13 | 982.3   | -1529    | 445,500   | 3,767,000 | 29      | 50      |
| 14 | 1232.3  | -1529    | 445,750   | 3,767,000 | 31      | 66      |
| 15 | 1482.3  | -1529    | 446,000   | 3,767,000 | 37      | 68      |
| 16 | 1732.3  | -1529    | 446,250   | 3,767,000 | 47      | 66      |
| 17 | 1982.3  | -1529    | 446,500   | 3,767,000 | (5)     | 13      |
| 18 | 2232.3  | -1529    | 446,750   | 3,767,000 | 18      | 13      |
| 19 | 2482.3  | -1529    | 447,000   | 3,767,000 | 39      | 19      |
| 20 | 2732.3  | -1529    | 447,250   | 3,767,000 | 7       | (6)     |
| 21 | 2982.3  | -1529    | 447,500   | 3,767,000 | (19)    | (15)    |
| 22 | 3232.3  | -1529    | 447,750   | 3,767,000 | 11      | 4       |
| 23 | 3482.3  | -1529    | 448,000   | 3,767,000 | 46      | 41      |
| 24 | 3732.3  | -1529    | 448,250   | 3,767,000 | 58      | 53      |
| 25 | 3982.3  | -1529    | 448,500   | 3,767,000 | 48      | 45      |
| 26 | 4232.3  | -1529    | 448,750   | 3,767,000 | 29      | 26      |
| 27 | 4482.3  | -1529    | 449,000   | 3,767,000 | 19      | 24      |
| 28 | -2017.7 | -1279    | 442,500   | 3,767,250 | 21      | 28      |
| 29 | -1767.7 | -1279    | 442,750   | 3,767,250 | 19      | 35      |
| 30 | -1517.7 | -1279    | 443,000   | 3,767,250 | 20      | 53      |
| 31 | -1267.7 | -1279    | 443,250   | 3,767,250 | 23      | 77      |
| 32 | -1017.7 | -1279    | 443,500   | 3,767,250 | 27      | 97      |
| 33 | -767.7  | -1279    | 443,750   | 3,767,250 | 25      | 105     |
| 34 | -517.7  | -1279    | 444,000   | 3,767,250 | 20      | 102     |
| 35 | -267.7  | -1279    | 444,250   | 3,767,250 | 22      | 98      |
| 36 | -17.7   | -1279    | 444,500   | 3,767,250 | 28      | 90      |
| 37 | 232.3   | -1279    | 444,750   | 3,767,250 | 28      | 67      |
| 38 | 482.3   | -1279    | 445,000   | 3,767,250 | 40      | 53      |
| 39 | 732.3   | -1279    | 445,250   | 3,767,250 | 71      | 64      |
| 40 | 982.3   | -1279    | 445,500   | 3,767,250 | 37      | 56      |
| 41 | 1232.3  | -1279    | 445,750   | 3,767,250 | 34      | 78      |
| 42 | 1482.3  | -1279    | 446,000   | 3,767,250 | 37      | 68      |
| 43 | 1732.3  | -1279    | 446,250   | 3,767,250 | 57      | 73      |
|    | 1       |          | ,         | , ,       | 1       |         |

| 44 | 1982.3  | -1279 | 446,500 | 3,767,250 | (14) | 8    |
|----|---------|-------|---------|-----------|------|------|
| 45 | 2232.3  | -1279 | 446,750 | 3,767,250 | 49   | 34   |
| 46 | 2482.3  | -1279 | 447,000 | 3,767,250 | 16   | (5)  |
| 47 | 2732.3  | -1279 | 447,250 | 3,767,250 | (25) | (19) |
| 48 | 2982.3  | -1279 | 447,500 | 3,767,250 | 13   | 7    |
| 49 | 3232.3  | -1279 | 447,750 | 3,767,250 | 60   | 56   |
| 50 | 3482.3  | -1279 | 448,000 | 3,767,250 | 67   | 63   |
| 51 | 3732.3  | -1279 | 448,250 | 3,767,250 | 46   | 42   |
| 52 | 3982.3  | -1279 | 448,500 | 3,767,250 | 26   | 40   |
| 53 | 4232.3  | -1279 | 448,750 | 3,767,250 | 22   | 43   |
| 54 | 4482.3  | -1279 | 449,000 | 3,767,250 | 22   | 40   |
| 55 | -2017.7 | -1029 | 442,500 | 3,767,500 | 24   | 23   |
| 56 | -1767.7 | -1029 | 442,750 | 3,767,500 | 26   | 25   |
| 57 | -1517.7 | -1029 | 443,000 | 3,767,500 | 29   | 38   |
| 58 | -1267.7 | -1029 | 443,250 | 3,767,500 | 30   | 57   |
| 59 | -1017.7 | -1029 | 443,500 | 3,767,500 | 35   | 94   |
| 60 | -767.7  | -1029 | 443,750 | 3,767,500 | 33   | 116  |
| 61 | -517.7  | -1029 | 444,000 | 3,767,500 | 28   | 128  |
| 62 | -267.7  | -1029 | 444,250 | 3,767,500 | 27   | 133  |
| 63 | -17.7   | -1029 | 444,500 | 3,767,500 | 30   | 128  |
| 64 | 232.3   | -1029 | 444,750 | 3,767,500 | 34   | 114  |
| 65 | 482.3   | -1029 | 445,000 | 3,767,500 | 49   | 103  |
| 66 | 732.3   | -1029 | 445,250 | 3,767,500 | 80   | 103  |
| 67 | 982.3   | -1029 | 445,500 | 3,767,500 | 54   | 72   |
| 68 | 1232.3  | -1029 | 445,750 | 3,767,500 | 38   | 90   |
| 69 | 1482.3  | -1029 | 446,000 | 3,767,500 | 44   | 74   |
| 70 | 1732.3  | -1029 | 446,250 | 3,767,500 | 75   | 88   |
| 71 | 1982.3  | -1029 | 446,500 | 3,767,500 | (1)  | 1    |
| 72 | 2232.3  | -1029 | 446,750 | 3,767,500 | 27   | 2    |
| 73 | 2482.3  | -1029 | 447,000 | 3,767,500 | (30) | (23) |
| 74 | 2732.3  | -1029 | 447,250 | 3,767,500 | 17   | 12   |
| 75 | 2982.3  | -1029 | 447,500 | 3,767,500 | 84   | 80   |
| 76 | 3232.3  | -1029 | 447,750 | 3,767,500 | 76   | 71   |
| 77 | 3482.3  | -1029 | 448,000 | 3,767,500 | 41   | 66   |
| 78 | 3732.3  | -1029 | 448,250 | 3,767,500 | 44   | 63   |
| 79 | 3982.3  | -1029 | 448,500 | 3,767,500 | 44   | 58   |
| 80 | 4232.3  | -1029 | 448,750 | 3,767,500 | 43   | 52   |
| 81 | 4482.3  | -1029 | 449,000 | 3,767,500 | 40   | 45   |
| 82 | -3017.7 | -779  | 441,500 | 3,767,750 | 25   | 18   |
| 83 | -2767.7 | -779  | 441,750 | 3,767,750 | 30   | 22   |
| 84 | -2517.7 | -779  | 442,000 | 3,767,750 | 32   | 22   |
| 85 | -2267.7 | -779  | 442,250 | 3,767,750 | 33   | 23   |
| 86 | -2017.7 | -779  | 442,500 | 3,767,750 | 36   | 26   |
| 87 | -1767.7 | -779  | 442,750 | 3,767,750 | 41   | 34   |
| 88 | -1517.7 | -779  | 443,000 | 3,767,750 | 42   | 39   |

| 89  | -1267.7 | -779 | 443,250 | 3,767,750 | 39    | 39    |
|-----|---------|------|---------|-----------|-------|-------|
| 90  | -1017.7 | -779 | 443,500 | 3,767,750 | 58    | 69    |
| 91  | -767.7  | -779 | 443,750 | 3,767,750 | 59    | 119   |
| 92  | -517.7  | -779 | 444,000 | 3,767,750 | 51    | 151   |
| 93  | 732.3   | -779 | 445,250 | 3,767,750 | 86    | 162   |
| 94  | 982.3   | -779 | 445,500 | 3,767,750 | 77    | 135   |
| 95  | 1232.3  | -779 | 445,750 | 3,767,750 | 56    | 109   |
| 96  | 1482.3  | -779 | 446,000 | 3,767,750 | 56    | 92    |
| 97  | 1732.3  | -779 | 446,250 | 3,767,750 | 90    | 120   |
| 98  | 1982.3  | -779 | 446,500 | 3,767,750 | 30    | 9     |
| 99  | 2232.3  | -779 | 446,750 | 3,767,750 | (53)  | (39)  |
| 100 | 2482.3  | -779 | 447,000 | 3,767,750 | 8     | 5     |
| 101 | 2732.3  | -779 | 447,250 | 3,767,750 | 112   | 107   |
| 102 | 2982.3  | -779 | 447,500 | 3,767,750 | 68    | 97    |
| 103 | 3732.3  | -779 | 448,250 | 3,767,750 | 56    | 57    |
| 104 | 3982.3  | -779 | 448,500 | 3,767,750 | 50    | 47    |
| 105 | 4232.3  | -779 | 448,750 | 3,767,750 | 44    | 38    |
| 106 | 4482.3  | -779 | 449,000 | 3,767,750 | 36    | 29    |
| 107 | -3517.7 | -529 | 441,000 | 3,768,000 | 7     | 45    |
| 108 | -3267.7 | -529 | 441,250 | 3,768,000 | 5     | 44    |
| 109 | -3017.7 | -529 | 441,500 | 3,768,000 | 7     | 43    |
| 110 | -2767.7 | -529 | 441,750 | 3,768,000 | 8     | 41    |
| 111 | -2517.7 | -529 | 442,000 | 3,768,000 | 10    | 38    |
| 112 | -2267.7 | -529 | 442,250 | 3,768,000 | 13    | 35    |
| 113 | -2017.7 | -529 | 442,500 | 3,768,000 | 17    | 31    |
| 114 | -1767.7 | -529 | 442,750 | 3,768,000 | 24    | 25    |
| 115 | -1517.7 | -529 | 443,000 | 3,768,000 | 40    | 23    |
| 116 | -1267.7 | -529 | 443,250 | 3,768,000 | 102   | 71    |
| 117 | 732.3   | -529 | 445,250 | 3,768,000 | 34    | 210   |
| 118 | 982.3   | -529 | 445,500 | 3,768,000 | 34    | 185   |
| 119 | 1232.3  | -529 | 445,750 | 3,768,000 | 30    | 171   |
| 120 | 1482.3  | -529 | 446,000 | 3,768,000 | (1)   | 142   |
| 121 | 1732.3  | -529 | 446,250 | 3,768,000 | 105   | 202   |
| 122 | 1982.3  | -529 | 446,500 | 3,768,000 | (109) | (107) |
| 123 | 2232.3  | -529 | 446,750 | 3,768,000 | (36)  | (31)  |
| 124 | 2482.3  | -529 | 447,000 | 3,768,000 | 101   | 121   |
| 125 | 2732.3  | -529 | 447,250 | 3,768,000 | 72    | 66    |
| 126 | 3482.3  | -529 | 448,000 | 3,768,000 | 50    | 24    |
| 127 | 3732.3  | -529 | 448,250 | 3,768,000 | 50    | 26    |
| 128 | 3982.3  | -529 | 448,500 | 3,768,000 | 49    | 27    |
| 129 | 4232.3  | -529 | 448,750 | 3,768,000 | 48    | 27    |
| 130 | 4482.3  | -529 | 449,000 | 3,768,000 | 46    | 26    |
| 131 | -3517.7 | -279 | 441,000 | 3,768,250 | 32    | 79    |
| 132 | -3267.7 | -279 | 441,250 | 3,768,250 | 31    | 82    |
| 133 | -3017.7 | -279 | 441,500 | 3,768,250 | 30    | 85    |

| 134 | -2767.7 | -279 | 441,750 | 3,768,250 | 29       | 89       |
|-----|---------|------|---------|-----------|----------|----------|
| 135 | -2517.7 | -279 | 442,000 | 3,768,250 | 26       | 91       |
| 136 | -2267.7 | -279 | 442,250 | 3,768,250 | 25       | 96       |
| 137 | -2017.7 | -279 | 442,500 | 3,768,250 | 27       | 108      |
| 138 | 3482.3  | -279 | 448,000 | 3,768,250 | 27       | 1        |
| 139 | 3732.3  | -279 | 448,250 | 3,768,250 | 32       | 5        |
| 140 | 3982.3  | -279 | 448,500 | 3,768,250 | 34       | 8        |
| 141 | 4232.3  | -279 | 448,750 | 3,768,250 | 35       | 10       |
| 142 | 4482.3  | -279 | 449,000 | 3,768,250 | 35       | 11       |
| 143 | -3517.7 | -29  | 441,000 | 3,768,500 | 60       | 89       |
| 144 | -3267.7 | -29  | 441,250 | 3,768,500 | 63       | 97       |
| 145 | -3017.7 | -29  | 441,500 | 3,768,500 | 70       | 109      |
| 146 | -2767.7 | -29  | 441,750 | 3,768,500 | 80       | 125      |
| 147 | -2517.7 | -29  | 442,000 | 3,768,500 | 88       | 141      |
| 148 | 3482.3  | -29  | 448,000 | 3,768,500 | 5        | (20)     |
| 149 | 3732.3  | -29  | 448,250 | 3,768,500 | 7        | (16)     |
| 150 | 3982.3  | -29  | 448,500 | 3,768,500 | 9        | (12)     |
| 151 | 4232.3  | -29  | 448,750 | 3,768,500 | 11       | (9)      |
| 152 | 4482.3  | -29  | 449,000 | 3,768,500 | 12       | (6)      |
| 153 | -3517.7 | 221  | 441,000 | 3,768,750 | 52       | 61       |
| 154 | -3267.7 | 221  | 441,250 | 3,768,750 | 61       | 70       |
| 155 | -3017.7 | 221  | 441,500 | 3,768,750 | 74       | 82       |
| 156 | 3482.3  | 221  | 448,000 | 3,768,750 | (3)      | (10)     |
| 157 | 3732.3  | 221  | 448,250 | 3,768,750 | (5)      | (12)     |
| 158 | 3982.3  | 221  | 448,500 | 3,768,750 | (6)      | (12)     |
| 159 | 4232.3  | 221  | 448,750 | 3,768,750 | (6)      | (12)     |
| 160 | 4482.3  | 221  | 449,000 |           | (6)      | (11)     |
|     |         |      |         | 3,768,750 |          |          |
| 161 | -3517.7 | 471  | 441,000 | 3,769,000 | 70<br>79 | 46<br>53 |
| 162 | -3267.7 | 471  | 441,250 | 3,769,000 |          |          |
| 163 | -3017.7 | 471  | 441,500 | 3,769,000 | 90       | 61       |
| 164 | -2767.7 | 471  | 441,750 | 3,769,000 | 103      | 71       |
| 165 | -2517.7 | 471  | 442,000 | 3,769,000 | 107      | 75       |
| 166 | -2267.7 | 471  | 442,250 | 3,769,000 | 84       | 58       |
| 167 | 3232.3  | 471  | 447,750 | 3,769,000 | 9        | 32       |
| 168 | 3482.3  | 471  | 448,000 | 3,769,000 | 10       | 24       |
| 169 | 3732.3  | 471  | 448,250 | 3,769,000 | 9        | 16       |
| 170 | 3982.3  | 471  | 448,500 | 3,769,000 | 6        | 9        |
| 171 | 4232.3  | 471  | 448,750 | 3,769,000 | 0 (1)    | 0 (2)    |
| 172 | 4482.3  | 471  | 449,000 | 3,769,000 | (4)      | (2)      |
| 173 | -3517.7 | 721  | 441,000 | 3,769,250 | 50       | 49       |
| 174 | -3267.7 | 721  | 441,250 | 3,769,250 | 53       | 52       |
| 175 | -3017.7 | 721  | 441,500 | 3,769,250 | 56       | 55       |
| 176 | -2767.7 | 721  | 441,750 | 3,769,250 | 56       | 56       |
| 177 | -2517.7 | 721  | 442,000 | 3,769,250 | 52       | 53       |
| 178 | -2267.7 | 721  | 442,250 | 3,769,250 | 49       | 50       |

| 179 | 2482.3  | 721  | 447,000 | 3,769,250 | 92 | 72 |
|-----|---------|------|---------|-----------|----|----|
| 180 | 2732.3  | 721  | 447,250 | 3,769,250 | 52 | 50 |
| 181 | 2982.3  | 721  | 447,500 | 3,769,250 | 30 | 52 |
| 182 | 3232.3  | 721  | 447,750 | 3,769,250 | 21 | 48 |
| 183 | 3482.3  | 721  | 448,000 | 3,769,250 | 14 | 41 |
| 184 | 3732.3  | 721  | 448,250 | 3,769,250 | 13 | 34 |
| 185 | 3982.3  | 721  | 448,500 | 3,769,250 | 12 | 27 |
| 186 | 4232.3  | 721  | 448,750 | 3,769,250 | 10 | 21 |
| 187 | 4482.3  | 721  | 449,000 | 3,769,250 | 8  | 14 |
| 188 | -3267.7 | 971  | 441,250 | 3,769,500 | 37 | 34 |
| 189 | -3017.7 | 971  | 441,500 | 3,769,500 | 37 | 29 |
| 190 | -2767.7 | 971  | 441,750 | 3,769,500 | 35 | 24 |
| 191 | -2517.7 | 971  | 442,000 | 3,769,500 | 31 | 19 |
| 192 | -2267.7 | 971  | 442,250 | 3,769,500 | 28 | 26 |
| 193 | -2017.7 | 971  | 442,500 | 3,769,500 | 25 | 35 |
| 194 | -1767.7 | 971  | 442,750 | 3,769,500 | 23 | 44 |
| 195 | -1517.7 | 971  | 443,000 | 3,769,500 | 22 | 52 |
| 196 | -1267.7 | 971  | 443,250 | 3,769,500 | 26 | 57 |
| 197 | -1017.7 | 971  | 443,500 | 3,769,500 | 17 | 51 |
| 198 | -767.7  | 971  | 443,750 | 3,769,500 | 17 | 31 |
| 199 | -517.7  | 971  | 444,000 | 3,769,500 | 37 | 7  |
| 200 | -267.7  | 971  | 444,250 | 3,769,500 | 50 | 12 |
| 201 | -17.7   | 971  | 444,500 | 3,769,500 | 48 | 20 |
| 202 | 232.3   | 971  | 444,750 | 3,769,500 | 30 | 30 |
| 203 | 482.3   | 971  | 445,000 | 3,769,500 | 14 | 41 |
| 204 | 732.3   | 971  | 445,250 | 3,769,500 | 14 | 44 |
| 205 | 982.3   | 971  | 445,500 | 3,769,500 | 31 | 55 |
| 206 | 1232.3  | 971  | 445,750 | 3,769,500 | 40 | 43 |
| 207 | 1482.3  | 971  | 446,000 | 3,769,500 | 46 | 49 |
| 208 | 1732.3  | 971  | 446,250 | 3,769,500 | 9  | 51 |
| 209 | 1982.3  | 971  | 446,500 | 3,769,500 | 47 | 75 |
| 210 | 2232.3  | 971  | 446,750 | 3,769,500 | 73 | 76 |
| 211 | 2482.3  | 971  | 447,000 | 3,769,500 | 83 | 68 |
| 212 | 2732.3  | 971  | 447,250 | 3,769,500 | 80 | 61 |
| 213 | 2982.3  | 971  | 447,500 | 3,769,500 | 69 | 52 |
| 214 | 3232.3  | 971  | 447,750 | 3,769,500 | 47 | 35 |
| 215 | 3482.3  | 971  | 448,000 | 3,769,500 | 31 | 39 |
| 216 | 3732.3  | 971  | 448,250 | 3,769,500 | 23 | 41 |
| 217 | -3267.7 | 1221 | 441,250 | 3,769,750 | 26 | 12 |
| 218 | -3017.7 | 1221 | 441,500 | 3,769,750 | 23 | 12 |
| 219 | -2767.7 | 1221 | 441,750 | 3,769,750 | 21 | 20 |
| 220 | -2517.7 | 1221 | 442,000 | 3,769,750 | 18 | 27 |
| 221 | -2267.7 | 1221 | 442,250 | 3,769,750 | 17 | 35 |
| 222 | -2017.7 | 1221 | 442,500 | 3,769,750 | 20 | 42 |
| 223 | -1767.7 | 1221 | 442,750 | 3,769,750 | 23 | 49 |

| 224 | -1517.7  | 1221   | 443,000  | 3,769,750 | 19  | 46  |
|-----|----------|--------|----------|-----------|-----|-----|
| 225 | -1267.7  | 1221   | 443,250  | 3,769,750 | 15  | 35  |
| 226 | -1017.7  | 1221   | 443,500  | 3,769,750 | 15  | 17  |
| 227 | -767.7   | 1221   | 443,750  | 3,769,750 | 28  | 8   |
| 228 | -517.7   | 1221   | 444,000  | 3,769,750 | 38  | 8   |
| 229 | -267.7   | 1221   | 444,250  | 3,769,750 | 39  | 16  |
| 230 | -17.7    | 1221   | 444,500  | 3,769,750 | 29  | 23  |
| 231 | 232.3    | 1221   | 444,750  | 3,769,750 | 18  | 30  |
| 232 | 482.3    | 1221   | 445,000  | 3,769,750 | 13  | 34  |
| 233 | 732.3    | 1221   | 445,250  | 3,769,750 | 34  | 32  |
| 234 | 982.3    | 1221   | 445,500  | 3,769,750 | 34  | 32  |
| 235 | 1232.3   | 1221   | 445,750  | 3,769,750 | 39  | 41  |
| 236 | 1482.3   | 1221   | 446,000  | 3,769,750 | 43  | 45  |
| 237 | 1732.3   | 1221   | 446,250  | 3,769,750 | 15  | 42  |
| 238 | 1982.3   | 1221   | 446,500  | 3,769,750 | 11  | 40  |
| 239 | 2232.3   | 1221   | 446,750  | 3,769,750 | 37  | 70  |
| 240 | 2482.3   | 1221   | 447,000  | 3,769,750 | 53  | 68  |
| 241 | 2732.3   | 1221   | 447,250  | 3,769,750 | 58  | 58  |
| 242 | 2982.3   | 1221   | 447,500  | 3,769,750 | 62  | 52  |
| 243 | 3232.3   | 1221   | 447,750  | 3,769,750 | 62  | 47  |
| 244 | 3482.3   | 1221   | 448,000  | 3,769,750 | 55  | 37  |
| 245 | 3732.3   | 1221   | 448,250  | 3,769,750 | 41  | 25  |
| 246 | -2828.12 | 251.91 | 441,690  | 3,768,781 | 91  | 89  |
| 247 | -2793.79 | 238.18 | 441,724  | 3,768,767 | 91  | 94  |
| 248 | -2786.92 | 330.88 | 441,731  | 3,768,860 | 105 | 75  |
| 249 | -2550.03 | 325.73 | 441,968  | 3,768,855 | 131 | 94  |
| 250 | -2503.68 | 329.16 | 442,014  | 3,768,858 | 139 | 98  |
| 251 | -2414.42 | 346.32 | 442,103  | 3,768,875 | 153 | 104 |
| 252 | -2290.83 | 348.04 | 442,227  | 3,768,877 | 168 | 119 |
| 253 | -2175.82 | 342.89 | 442,342  | 3,768,872 | 173 | 126 |
| 254 | -2186.12 | 456.19 | 442,332  | 3,768,985 | 82  | 56  |
| 255 | -2270.23 | 469.92 | 442,248  | 3,768,999 | 84  | 58  |
| 256 | -2201.57 | 517.98 | 442,316  | 3,769,047 | 72  | 60  |
| 257 | -2141.49 | 590.08 | 442,376  | 3,769,119 | 68  | 68  |
| 258 | -2043.64 | 645.01 | 442,474  | 3,769,174 | 54  | 60  |
| 259 | -1962.96 | 658.74 | 442,555  | 3,769,188 | 51  | 55  |
| 260 | -1820.49 | 650.16 | 442,697  | 3,769,179 | 50  | 53  |
| 261 | -1509.79 | 658.74 | 443,008  | 3,769,188 | 44  | 47  |
| 262 | -1123.56 | 672.47 | 443,394  | 3,769,201 | 37  | 61  |
| 263 | -915.85  | 655.31 | 443,602  | 3,769,184 | 40  | 63  |
| 264 | -809.43  | 657.02 | 443,708  | 3,769,186 | 38  | 61  |
| 265 | -579.4   | 686.21 | 443,938  | 3,769,215 | 14  | 57  |
| 266 | -291.02  | 694.79 | 444,227  | 3,769,224 | 45  | 38  |
| 267 | -9.5     | 711.95 | 444,508  | 3,769,241 | 73  | 19  |
| 201 | ٠٥       | 711.33 | 1 77,500 | 5,,05,271 | , , | 1.0 |

| 269 | 718.33   | 717.1    | 445,236 | 3,769,246 | 3    | 61   |
|-----|----------|----------|---------|-----------|------|------|
| 270 | 1056.49  | 735.99   | 445,574 | 3,769,265 | 1    | 64   |
| 271 | 1516.53  | 761.74   | 446,034 | 3,769,291 | 31   | 69   |
| 272 | 1949.11  | 777.18   | 446,467 | 3,769,306 | 81   | 83   |
| 273 | 2330.19  | 784.05   | 446,848 | 3,769,313 | 118  | 86   |
| 274 | 2359.37  | 615.83   | 446,877 | 3,769,145 | 102  | 80   |
| 275 | 2692.39  | 614.11   | 447,210 | 3,769,143 | 29   | 53   |
| 276 | 2809.11  | 588.36   | 447,327 | 3,769,117 | 21   | 52   |
| 277 | 2932.71  | 514.55   | 447,450 | 3,769,043 | 11   | 44   |
| 278 | 2967.04  | 488.8    | 447,485 | 3,769,018 | 9    | 42   |
| 279 | 3083.77  | 346.32   | 447,602 | 3,768,875 | 10   | 26   |
| 280 | 3112.95  | 202.13   | 447,631 | 3,768,731 | 3    | (2)  |
| 281 | 3291.47  | 195.27   | 447,809 | 3,768,724 | (1)  | (10) |
| 282 | 3286.32  | -86.25   | 447,804 | 3,768,443 | 5    | (21) |
| 283 | 3279.46  | -278.51  | 447,797 | 3,768,250 | 21   | (5)  |
| 284 | 3274.31  | -415.83  | 447,792 | 3,768,113 | 65   | 29   |
| 285 | 3303.49  | -536     | 447,821 | 3,767,993 | 48   | 29   |
| 286 | 3391.03  | -656.16  | 447,909 | 3,767,873 | 51   | 48   |
| 287 | 3495.74  | -699.07  | 448,013 | 3,767,830 | 52   | 52   |
| 288 | 3595.31  | -700.79  | 448,113 | 3,767,828 | 49   | 47   |
| 289 | 3560.97  | -860.43  | 448,079 | 3,767,668 | 85   | 92   |
| 290 | 3339.54  | -867.29  | 447,857 | 3,767,662 | 89   | 104  |
| 291 | 3131.83  | -867.29  | 447,650 | 3,767,662 | 99   | 120  |
| 292 | 3102.65  | -841.55  | 447,620 | 3,767,687 | 77   | 103  |
| 293 | 3104.36  | -702.5   | 447,622 | 3,767,826 | 65   | 78   |
| 294 | 3106.08  | -542.86  | 447,624 | 3,767,986 | 48   | 39   |
| 295 | 2886.36  | -536     | 447,404 | 3,767,993 | 60   | 52   |
| 296 | 2869.19  | -475.91  | 447,387 | 3,768,053 | 59   | 33   |
| 297 | 2634.02  | -477.63  | 447,152 | 3,768,051 | 70   | 53   |
| 298 | 2355.94  | -472.48  | 446,874 | 3,768,056 | 117  | 123  |
| 299 | 1974.86  | -467.33  | 446,493 | 3,768,061 | (55) | (41) |
| 300 | 1509.67  | -455.32  | 446,027 | 3,768,074 | 50   | 193  |
| 301 | 1092.54  | -455.32  | 445,610 | 3,768,074 | 23   | 223  |
| 302 | 733.78   | -450.17  | 445,252 | 3,768,079 | 5    | 239  |
| 303 | 735.49   | -683.62  | 445,253 | 3,767,845 | 56   | 165  |
| 304 | 728.63   | -856.99  | 445,246 | 3,767,672 | 204  | 240  |
| 305 | 469.42   | -853.56  | 444,987 | 3,767,675 | 143  | 214  |
| 306 | 110.66   | -839.83  | 444,628 | 3,767,689 | 93   | 210  |
| 307 | 110.66   | -1020.07 | 444,628 | 3,767,509 | 34   | 127  |
| 308 | -138.24  | -935.96  | 444,380 | 3,767,593 | 35   | 152  |
| 309 | -397.45  | -829.53  | 444,120 | 3,767,699 | 47   | 156  |
| 310 | -646.35  | -724.82  | 443,871 | 3,767,804 | 60   | 136  |
| 311 | -914.14  | -620.11  | 443,604 | 3,767,909 | 150  | 136  |
| 312 | -1274.62 | -465.62  | 443,243 | 3,768,063 | 48   | 36   |
| 313 | -1659.13 | -307.69  | 442,859 | 3,768,221 | (4)  | 122  |

| 314 | -1880.57 | -216.71 | 442,637 | 3,768,312 | 57 | 139 |
|-----|----------|---------|---------|-----------|----|-----|
| 315 | -2211.87 | -87.97  | 442,306 | 3,768,441 | 92 | 150 |
| 316 | -2512.27 | 42.49   | 442,005 | 3,768,571 | 87 | 139 |
| 317 | -2622.13 | 87.12   | 441,896 | 3,768,616 | 85 | 128 |
| 318 | -2737.14 | 128.32  | 441,781 | 3,768,657 | 81 | 115 |
| 319 | -2833.27 | 169.52  | 441,684 | 3,768,698 | 76 | 102 |

8-Hour CO Concentrations (μg/m³) from Operational Activities - Project Compared to Baseline

|    |         | ,,,,,,,,,,,,,,,,,,,,,,,,,,,,,,,,,,,,,, | •         | •         | •       |         |
|----|---------|--|-----------|-----------|---------|---------|
| ID | X (m)   | Y (m)                                  | UTM X (m) | UTM Y (m) | Phase 1 | Phase 2 |
| 1  | -2017.7 | -1529                                  | 442,500   | 3,767,000 | 5       | 6       |
| 2  | -1767.7 | -1529                                  | 442,750   | 3,767,000 | 7       | 9       |
| 3  | -1517.7 | -1529                                  | 443,000   | 3,767,000 | 7       | 12      |
| 4  | -1267.7 | -1529                                  | 443,250   | 3,767,000 | 7       | 16      |
| 5  | -1017.7 | -1529                                  | 443,500   | 3,767,000 | 10      | 20      |
| 6  | -767.7  | -1529                                  | 443,750   | 3,767,000 | 10      | 20      |
| 7  | -517.7  | -1529                                  | 444,000   | 3,767,000 | 8       | 19      |
| 8  | -267.7  | -1529                                  | 444,250   | 3,767,000 | 8       | 19      |
| 9  | -17.7   | -1529                                  | 444,500   | 3,767,000 | 9       | 19      |
| 10 | 232.3   | -1529                                  | 444,750   | 3,767,000 | 11      | 15      |
| 11 | 482.3   | -1529                                  | 445,000   | 3,767,000 | 12      | 17      |
| 12 | 732.3   | -1529                                  | 445,250   | 3,767,000 | 19      | 27      |
| 13 | 982.3   | -1529                                  | 445,500   | 3,767,000 | 12      | 26      |
| 14 | 1232.3  | -1529                                  | 445,750   | 3,767,000 | 10      | 25      |
| 15 | 1482.3  | -1529                                  | 446,000   | 3,767,000 | 7       | 20      |
| 16 | 1732.3  | -1529                                  | 446,250   | 3,767,000 | 8       | 18      |
| 17 | 1982.3  | -1529                                  | 446,500   | 3,767,000 | 13      | 16      |
| 18 | 2232.3  | -1529                                  | 446,750   | 3,767,000 | 17      | 22      |
| 19 | 2482.3  | -1529                                  | 447,000   | 3,767,000 | 12      | 20      |
| 20 | 2732.3  | -1529                                  | 447,250   | 3,767,000 | 6       | 15      |
| 21 | 2982.3  | -1529                                  | 447,500   | 3,767,000 | 2       | 8       |
| 22 | 3232.3  | -1529                                  | 447,750   | 3,767,000 | (0)     | 1       |
| 23 | 3482.3  | -1529                                  | 448,000   | 3,767,000 | 3       | 5       |
| 24 | 3732.3  | -1529                                  | 448,250   | 3,767,000 | 5       | 7       |
| 25 | 3982.3  | -1529                                  | 448,500   | 3,767,000 | 5       | 6       |
| 26 | 4232.3  | -1529                                  | 448,750   | 3,767,000 | 6       | 6       |
| 27 | 4482.3  | -1529                                  | 449,000   | 3,767,000 | 6       | 5       |
| 28 | -2017.7 | -1279                                  | 442,500   | 3,767,250 | 7       | 6       |
| 29 | -1767.7 | -1279                                  | 442,750   | 3,767,250 | 8       | 6       |
| 30 | -1517.7 | -1279                                  | 443,000   | 3,767,250 | 8       | 9       |
| 31 | -1267.7 | -1279                                  | 443,250   | 3,767,250 | 7       | 13      |
| 32 | -1017.7 | -1279                                  | 443,500   | 3,767,250 | 10      | 19      |
| 33 | -767.7  | -1279                                  | 443,750   | 3,767,250 | 10      | 22      |
| 34 | -517.7  | -1279                                  | 444,000   | 3,767,250 | 9       | 21      |
| 35 | -267.7  | -1279                                  | 444,250   | 3,767,250 | 9       | 22      |
| 36 | -17.7   | -1279                                  | 444,500   | 3,767,250 | 9       | 23      |
| 37 | 232.3   | -1279                                  | 444,750   | 3,767,250 | 13      | 21      |
| 38 | 482.3   | -1279                                  | 445,000   | 3,767,250 | 14      | 20      |
| 39 | 732.3   | -1279                                  | 445,250   | 3,767,250 | 22      | 30      |
| 40 | 982.3   | -1279                                  | 445,500   | 3,767,250 | 14      | 29      |
| 41 | 1232.3  | -1279                                  | 445,750   | 3,767,250 | 11      | 29      |
| 42 | 1482.3  | -1279                                  | 446,000   | 3,767,250 | 10      | 25      |
| 43 | 1732.3  | -1279                                  | 446,250   | 3,767,250 | 11      | 22      |
| 73 | 1,32.3  | 12/3                                   | 770,230   | 3,707,230 |         |         |

| 44 | 1982.3  | -1279 | 446,500 | 3,767,250 | 16       | 20 |
|----|---------|-------|---------|-----------|----------|----|
| 45 | 2232.3  | -1279 | 446,750 | 3,767,250 | 18       | 25 |
| 46 | 2482.3  | -1279 | 447,000 | 3,767,250 | 11       | 20 |
| 47 | 2732.3  | -1279 | 447,250 | 3,767,250 | 4        | 13 |
| 48 | 2982.3  | -1279 | 447,500 | 3,767,250 | 1        | 3  |
| 49 | 3232.3  | -1279 | 447,750 | 3,767,250 | 7        | 9  |
| 50 | 3482.3  | -1279 | 448,000 | 3,767,250 | 7        | 9  |
| 51 | 3732.3  | -1279 | 448,250 | 3,767,250 | 8        | 9  |
| 52 | 3982.3  | -1279 | 448,500 | 3,767,250 | 8        | 7  |
| 53 | 4232.3  | -1279 | 448,750 | 3,767,250 | 8        | 6  |
| 54 | 4482.3  | -1279 | 449,000 | 3,767,250 | 8        | 5  |
| 55 | -2017.7 | -1029 | 442,500 | 3,767,500 | 10       | 10 |
| 56 | -1767.7 | -1029 | 442,750 | 3,767,500 | 10       | 8  |
| 57 | -1517.7 | -1029 | 443,000 | 3,767,500 | 9        | 5  |
| 58 | -1267.7 | -1029 | 443,250 | 3,767,500 | 9        | 9  |
| 59 | -1017.7 | -1029 | 443,500 | 3,767,500 | 11       | 16 |
| 60 | -767.7  | -1029 | 443,750 | 3,767,500 | 12       | 22 |
| 61 | -517.7  | -1029 | 444,000 | 3,767,500 | 11       | 24 |
| 62 | -267.7  | -1029 | 444,250 | 3,767,500 | 11       | 25 |
| 63 | -17.7   | -1029 | 444,500 | 3,767,500 | 11       | 27 |
| 64 | 232.3   | -1029 | 444,750 | 3,767,500 | 15       | 29 |
| 65 | 482.3   | -1029 | 445,000 | 3,767,500 | 20       | 25 |
| 66 | 732.3   | -1029 | 445,250 | 3,767,500 | 28       | 35 |
| 67 | 982.3   | -1029 | 445,500 | 3,767,500 | 19       | 33 |
| 68 | 1232.3  | -1029 | 445,750 | 3,767,500 | 18       | 36 |
| 69 | 1482.3  | -1029 | 446,000 | 3,767,500 | 14       | 31 |
| 70 | 1732.3  | -1029 | 446,250 | 3,767,500 | 17       | 29 |
| 71 | 1982.3  | -1029 | 446,500 | 3,767,500 | 23       | 30 |
| 72 | 2232.3  | -1029 | 446,750 | 3,767,500 | 19       | 29 |
| 73 | 2482.3  | -1029 | 447,000 | 3,767,500 | 8        | 20 |
| 74 | 2732.3  | -1029 | 447,250 | 3,767,500 | 5        | 8  |
| 75 | 2982.3  | -1029 | 447,500 | 3,767,500 | 12       | 15 |
| 76 | 3232.3  | -1029 | 447,750 | 3,767,500 | 11       | 14 |
| 77 | 3482.3  | -1029 | 448,000 | 3,767,500 | 12       | 12 |
| 78 | 3732.3  | -1029 | 448,250 | 3,767,500 | 13       | 11 |
| 79 | 3982.3  | -1029 | 448,500 | 3,767,500 | 13       | 10 |
| 80 | 4232.3  | -1029 | 448,750 | 3,767,500 | 12       | 9  |
| 81 | 4482.3  | -1029 | 449,000 | 3,767,500 | 11       | 8  |
| 82 | -3017.7 | -779  | 441,500 | 3,767,750 | 2        | 5  |
| 83 | -2767.7 | -779  | 441,750 | 3,767,750 | 3        | 8  |
| 84 | -2517.7 | -779  | 442,000 | 3,767,750 | <u>5</u> | 9  |
| 85 | -2267.7 | -779  | 442,250 | 3,767,750 | 8        | 11 |
| 86 | -2017.7 | -779  | 442,500 | 3,767,750 | 12       | 15 |
| 87 | -1767.7 | -779  | 442,750 | 3,767,750 | 11       | 14 |
| 88 | -1517.7 | -779  | 443,000 | 3,767,750 | 12       | 12 |

| 89  | -1267.7 | -779 | 443,250 | 3,767,750 | 11 | 7  |
|-----|---------|------|---------|-----------|----|----|
| 90  | -1017.7 | -779 | 443,500 | 3,767,750 | 14 | 10 |
| 91  | -767.7  | -779 | 443,750 | 3,767,750 | 16 | 20 |
| 92  | -517.7  | -779 | 444,000 | 3,767,750 | 15 | 27 |
| 93  | 732.3   | -779 | 445,250 | 3,767,750 | 29 | 42 |
| 94  | 982.3   | -779 | 445,500 | 3,767,750 | 25 | 41 |
| 95  | 1232.3  | -779 | 445,750 | 3,767,750 | 26 | 41 |
| 96  | 1482.3  | -779 | 446,000 | 3,767,750 | 19 | 36 |
| 97  | 1732.3  | -779 | 446,250 | 3,767,750 | 28 | 43 |
| 98  | 1982.3  | -779 | 446,500 | 3,767,750 | 28 | 40 |
| 99  | 2232.3  | -779 | 446,750 | 3,767,750 | 15 | 28 |
| 100 | 2482.3  | -779 | 447,000 | 3,767,750 | 8  | 14 |
| 101 | 2732.3  | -779 | 447,250 | 3,767,750 | 15 | 22 |
| 102 | 2982.3  | -779 | 447,500 | 3,767,750 | 13 | 18 |
| 103 | 3732.3  | -779 | 448,250 | 3,767,750 | 14 | 10 |
| 104 | 3982.3  | -779 | 448,500 | 3,767,750 | 13 | 9  |
| 105 | 4232.3  | -779 | 448,750 | 3,767,750 | 12 | 9  |
| 106 | 4482.3  | -779 | 449,000 | 3,767,750 | 10 | 8  |
| 107 | -3517.7 | -529 | 441,000 | 3,768,000 | 2  | 7  |
| 108 | -3267.7 | -529 | 441,250 | 3,768,000 | 2  | 7  |
| 109 | -3017.7 | -529 | 441,500 | 3,768,000 | 2  | 6  |
| 110 | -2767.7 | -529 | 441,750 | 3,768,000 | 3  | 6  |
| 111 | -2517.7 | -529 | 442,000 | 3,768,000 | 4  | 6  |
| 112 | -2267.7 | -529 | 442,250 | 3,768,000 | 4  | 6  |
| 113 | -2017.7 | -529 | 442,500 | 3,768,000 | 4  | 7  |
| 114 | -1767.7 | -529 | 442,750 | 3,768,000 | 5  | 9  |
| 115 | -1517.7 | -529 | 443,000 | 3,768,000 | 8  | 13 |
| 116 | -1267.7 | -529 | 443,250 | 3,768,000 | 23 | 20 |
| 117 | 732.3   | -529 | 445,250 | 3,768,000 | 30 | 59 |
| 118 | 982.3   | -529 | 445,500 | 3,768,000 | 31 | 60 |
| 119 | 1232.3  | -529 | 445,750 | 3,768,000 | 27 | 62 |
| 120 | 1482.3  | -529 | 446,000 | 3,768,000 | 33 | 71 |
| 121 | 1732.3  | -529 | 446,250 | 3,768,000 | 29 | 88 |
| 122 | 1982.3  | -529 | 446,500 | 3,768,000 | 5  | 30 |
| 123 | 2232.3  | -529 | 446,750 | 3,768,000 | 14 | 25 |
| 124 | 2482.3  | -529 | 447,000 | 3,768,000 | 18 | 32 |
| 125 | 2732.3  | -529 | 447,250 | 3,768,000 | 16 | 11 |
| 126 | 3482.3  | -529 | 448,000 | 3,768,000 | 10 | 7  |
| 127 | 3732.3  | -529 | 448,250 | 3,768,000 | 9  | 7  |
| 128 | 3982.3  | -529 | 448,500 | 3,768,000 | 8  | 6  |
| 129 | 4232.3  | -529 | 448,750 | 3,768,000 | 7  | 5  |
| 130 | 4482.3  | -529 | 449,000 | 3,768,000 | 6  | 5  |
| 131 | -3517.7 | -279 | 441,000 | 3,768,250 | 4  | 11 |
| 132 | -3267.7 | -279 | 441,250 | 3,768,250 | 4  | 12 |
| 133 | -3017.7 | -279 | 441,500 | 3,768,250 | 5  | 12 |

| 134 | -2767.7 | -279 | 441,750 | 3,768,250 | 6  | 12 |
|-----|---------|------|---------|-----------|----|----|
| 135 | -2517.7 | -279 | 442,000 | 3,768,250 | 8  | 12 |
| 136 | -2267.7 | -279 | 442,250 | 3,768,250 | 9  | 13 |
| 137 | -2017.7 | -279 | 442,500 | 3,768,250 | 11 | 14 |
| 138 | 3482.3  | -279 | 448,000 | 3,768,250 | 11 | 10 |
| 139 | 3732.3  | -279 | 448,250 | 3,768,250 | 10 | 10 |
| 140 | 3982.3  | -279 | 448,500 | 3,768,250 | 9  | 10 |
| 141 | 4232.3  | -279 | 448,750 | 3,768,250 | 9  | 9  |
| 142 | 4482.3  | -279 | 449,000 | 3,768,250 | 8  | 9  |
| 143 | -3517.7 | -29  | 441,000 | 3,768,500 | 8  | 15 |
| 144 | -3267.7 | -29  | 441,250 | 3,768,500 | 8  | 15 |
| 145 | -3017.7 | -29  | 441,500 | 3,768,500 | 9  | 17 |
| 146 | -2767.7 | -29  | 441,750 | 3,768,500 | 10 | 19 |
| 147 | -2517.7 | -29  | 442,000 | 3,768,500 | 12 | 21 |
| 148 | 3482.3  | -29  | 448,000 | 3,768,500 | 15 | 12 |
| 149 | 3732.3  | -29  | 448,250 | 3,768,500 | 15 | 12 |
| 150 | 3982.3  | -29  | 448,500 | 3,768,500 | 14 | 12 |
| 151 | 4232.3  | -29  | 448,750 | 3,768,500 | 14 | 11 |
| 152 | 4482.3  | -29  | 449,000 | 3,768,500 | 13 | 11 |
| 153 | -3517.7 | 221  | 441,000 | 3,768,750 | 9  | 11 |
| 154 | -3267.7 | 221  | 441,250 | 3,768,750 | 10 | 12 |
| 155 | -3017.7 | 221  | 441,500 | 3,768,750 | 12 | 14 |
| 156 | 3482.3  | 221  | 448,000 | 3,768,750 | 11 | 13 |
| 157 | 3732.3  | 221  | 448,250 | 3,768,750 | 14 | 14 |
| 158 | 3982.3  | 221  | 448,500 | 3,768,750 | 13 | 13 |
| 159 | 4232.3  | 221  | 448,750 | 3,768,750 | 13 | 11 |
| 160 | 4482.3  | 221  | 449,000 | 3,768,750 | 12 | 10 |
| 161 | -3517.7 | 471  | 441,000 | 3,769,000 | 12 | 7  |
| 162 | -3267.7 | 471  | 441,250 | 3,769,000 | 15 | 8  |
| 163 | -3017.7 | 471  | 441,500 | 3,769,000 | 18 | 9  |
| 164 | -2767.7 | 471  | 441,750 | 3,769,000 | 22 | 11 |
| 165 | -2517.7 | 471  | 442,000 | 3,769,000 | 26 | 11 |
| 166 | -2267.7 | 471  | 442,250 | 3,769,000 | 25 | 6  |
| 167 | 3232.3  | 471  | 447,750 | 3,769,000 | 3  | 18 |
| 168 | 3482.3  | 471  | 448,000 | 3,769,000 | 3  | 16 |
| 169 | 3732.3  | 471  | 448,250 | 3,769,000 | 3  | 14 |
| 170 | 3982.3  | 471  | 448,500 | 3,769,000 | 4  | 12 |
| 171 | 4232.3  | 471  | 448,750 | 3,769,000 | 6  | 11 |
| 172 | 4482.3  | 471  | 449,000 | 3,769,000 | 8  | 9  |
| 173 | -3517.7 | 721  | 441,000 | 3,769,250 | 14 | 6  |
| 174 | -3267.7 | 721  | 441,250 | 3,769,250 | 15 | 6  |
| 175 | -3017.7 | 721  | 441,500 | 3,769,250 | 16 | 6  |
| 176 | -2767.7 | 721  | 441,750 | 3,769,250 | 15 | 5  |
| 177 | -2517.7 | 721  | 442,000 | 3,769,250 | 14 | 4  |
| 178 | -2267.7 | 721  | 442,250 | 3,769,250 | 14 | 7  |

| 179 | 2482.3  | 721  | 447,000 | 3,769,250 | 14            | 28 |
|-----|---------|------|---------|-----------|---------------|----|
| 180 | 2732.3  | 721  | 447,250 | 3,769,250 | 11            | 24 |
| 181 | 2982.3  | 721  | 447,500 | 3,769,250 | 8             | 21 |
| 182 | 3232.3  | 721  | 447,750 | 3,769,250 | 6             | 18 |
| 183 | 3482.3  | 721  | 448,000 | 3,769,250 | 4             | 17 |
| 184 | 3732.3  | 721  | 448,250 | 3,769,250 | 3             | 15 |
| 185 | 3982.3  | 721  | 448,500 | 3,769,250 | 3             | 14 |
| 186 | 4232.3  | 721  | 448,750 | 3,769,250 | 2             | 12 |
| 187 | 4482.3  | 721  | 449,000 | 3,769,250 | 2             | 11 |
| 188 | -3267.7 | 971  | 441,250 | 3,769,500 | 11            | 4  |
| 189 | -3017.7 | 971  | 441,500 | 3,769,500 | 10            | 4  |
| 190 | -2767.7 | 971  | 441,750 | 3,769,500 | 9             | 4  |
| 191 | -2517.7 | 971  | 442,000 | 3,769,500 | 8             | 5  |
| 192 | -2267.7 | 971  | 442,250 | 3,769,500 | 6             | 7  |
| 193 | -2017.7 | 971  | 442,500 | 3,769,500 | 5             | 8  |
| 194 | -1767.7 | 971  | 442,750 | 3,769,500 | 3             | 8  |
| 195 | -1517.7 | 971  | 443,000 | 3,769,500 | 2             | 8  |
| 196 | -1267.7 | 971  | 443,250 | 3,769,500 | 4             | 10 |
| 197 | -1017.7 | 971  | 443,500 | 3,769,500 | <u>.</u><br>5 | 11 |
| 198 | -767.7  | 971  | 443,750 | 3,769,500 | 8             | 12 |
| 199 | -517.7  | 971  | 444,000 | 3,769,500 | 10            | 10 |
| 200 | -267.7  | 971  | 444,250 | 3,769,500 | 11            | 8  |
| 201 | -17.7   | 971  | 444,500 | 3,769,500 | 18            | 11 |
| 202 | 232.3   | 971  | 444,750 | 3,769,500 | 19            | 12 |
| 203 | 482.3   | 971  | 445,000 | 3,769,500 | 16            | 11 |
| 204 | 732.3   | 971  | 445,250 | 3,769,500 | 8             | 11 |
| 205 | 982.3   | 971  | 445,500 | 3,769,500 | 8             | 13 |
| 206 | 1232.3  | 971  | 445,750 | 3,769,500 | 14            | 12 |
| 207 | 1482.3  | 971  | 446,000 | 3,769,500 | 12            | 10 |
| 208 | 1732.3  | 971  | 446,250 | 3,769,500 | 10            | 11 |
| 209 | 1982.3  | 971  | 446,500 | 3,769,500 | 13            | 12 |
| 210 | 2232.3  | 971  | 446,750 | 3,769,500 | 15            | 16 |
| 211 | 2482.3  | 971  | 447,000 | 3,769,500 | 13            | 17 |
| 212 | 2732.3  | 971  | 447,250 | 3,769,500 | 11            | 17 |
| 213 | 2982.3  | 971  | 447,500 | 3,769,500 | 9             | 17 |
| 214 | 3232.3  | 971  | 447,750 | 3,769,500 | 7             | 16 |
| 215 | 3482.3  | 971  | 448,000 | 3,769,500 | 6             | 15 |
| 216 | 3732.3  | 971  | 448,250 | 3,769,500 | 5             | 14 |
| 217 | -3267.7 | 1221 | 441,250 | 3,769,750 | 6             | 3  |
| 218 | -3017.7 | 1221 | 441,500 | 3,769,750 | 5             | 3  |
| 219 | -2767.7 | 1221 | 441,750 | 3,769,750 | 4             | 4  |
| 220 | -2517.7 | 1221 | 442,000 | 3,769,750 | 3             | 5  |
| 221 | -2267.7 | 1221 | 442,250 | 3,769,750 | 2             | 7  |
| 222 | -2017.7 | 1221 | 442,500 | 3,769,750 | 2             | 7  |
| 223 | -1767.7 | 1221 | 442,750 | 3,769,750 | 3             | 8  |

| 224 | -1517.7  | 1221   | 443,000 | 3,769,750 | 4  | 9  |
|-----|----------|--------|---------|-----------|----|----|
| 225 | -1267.7  | 1221   | 443,250 | 3,769,750 | 6  | 10 |
| 226 | -1017.7  | 1221   | 443,500 | 3,769,750 | 8  | 10 |
| 227 | -767.7   | 1221   | 443,750 | 3,769,750 | 8  | 7  |
| 228 | -517.7   | 1221   | 444,000 | 3,769,750 | 8  | 5  |
| 229 | -267.7   | 1221   | 444,250 | 3,769,750 | 10 | 7  |
| 230 | -17.7    | 1221   | 444,500 | 3,769,750 | 15 | 9  |
| 231 | 232.3    | 1221   | 444,750 | 3,769,750 | 16 | 11 |
| 232 | 482.3    | 1221   | 445,000 | 3,769,750 | 14 | 9  |
| 233 | 732.3    | 1221   | 445,250 | 3,769,750 | 10 | 10 |
| 234 | 982.3    | 1221   | 445,500 | 3,769,750 | 8  | 10 |
| 235 | 1232.3   | 1221   | 445,750 | 3,769,750 | 10 | 10 |
| 236 | 1482.3   | 1221   | 446,000 | 3,769,750 | 10 | 8  |
| 237 | 1732.3   | 1221   | 446,250 | 3,769,750 | 8  | 9  |
| 238 | 1982.3   | 1221   | 446,500 | 3,769,750 | 5  | 10 |
| 239 | 2232.3   | 1221   | 446,750 | 3,769,750 | 12 | 14 |
| 240 | 2482.3   | 1221   | 447,000 | 3,769,750 | 12 | 13 |
| 241 | 2732.3   | 1221   | 447,250 | 3,769,750 | 10 | 10 |
| 242 | 2982.3   | 1221   | 447,500 | 3,769,750 | 9  | 11 |
| 243 | 3232.3   | 1221   | 447,750 | 3,769,750 | 7  | 12 |
| 244 | 3482.3   | 1221   | 448,000 | 3,769,750 | 6  | 12 |
| 245 | 3732.3   | 1221   | 448,250 | 3,769,750 | 6  | 12 |
| 246 | -2828.12 | 251.91 | 441,690 | 3,768,781 | 15 | 15 |
| 247 | -2793.79 | 238.18 | 441,724 | 3,768,767 | 15 | 15 |
| 248 | -2786.92 | 330.88 | 441,731 | 3,768,860 | 19 | 12 |
| 249 | -2550.03 | 325.73 | 441,968 | 3,768,855 | 25 | 15 |
| 250 | -2503.68 | 329.16 | 442,014 | 3,768,858 | 27 | 16 |
| 251 | -2414.42 | 346.32 | 442,103 | 3,768,875 | 31 | 16 |
| 252 | -2290.83 | 348.04 | 442,227 | 3,768,877 | 36 | 17 |
| 253 | -2175.82 | 342.89 | 442,342 | 3,768,872 | 40 | 17 |
| 254 | -2186.12 | 456.19 | 442,332 | 3,768,985 | 26 | 6  |
| 255 | -2270.23 | 469.92 | 442,248 | 3,768,999 | 25 | 6  |
| 256 | -2201.57 | 517.98 | 442,316 | 3,769,047 | 20 | 5  |
| 257 | -2141.49 | 590.08 | 442,376 | 3,769,119 | 17 | 8  |
| 258 | -2043.64 | 645.01 | 442,474 | 3,769,174 | 16 | 11 |
| 259 | -1962.96 | 658.74 | 442,555 | 3,769,188 | 15 | 10 |
| 260 | -1820.49 | 650.16 | 442,697 | 3,769,179 | 15 | 11 |
| 261 | -1509.79 | 658.74 | 443,008 | 3,769,188 | 12 | 10 |
| 262 | -1123.56 | 672.47 | 443,394 | 3,769,201 | 8  | 10 |
| 263 | -915.85  | 655.31 | 443,602 | 3,769,184 | 6  | 12 |
| 264 | -809.43  | 657.02 | 443,708 | 3,769,186 | 6  | 12 |
| 265 | -579.4   | 686.21 | 443,938 | 3,769,215 | 6  | 11 |
| 266 | -291.02  | 694.79 | 444,227 | 3,769,224 | 10 | 13 |
| 267 | -9.5     | 711.95 | 444,508 | 3,769,241 | 23 | 13 |
| 268 | 373.29   | 710.24 | 444,891 | 3,769,239 | 22 | 13 |

| 269 | 718.33   | 717.1    | 445,236 | 3,769,246 | 4   | 18 |
|-----|----------|----------|---------|-----------|-----|----|
| 270 | 1056.49  | 735.99   | 445,574 | 3,769,265 | 4   | 23 |
| 271 | 1516.53  | 761.74   | 446,034 | 3,769,291 | 12  | 12 |
| 272 | 1949.11  | 777.18   | 446,467 | 3,769,306 | 15  | 21 |
| 273 | 2330.19  | 784.05   | 446,848 | 3,769,313 | 19  | 28 |
| 274 | 2359.37  | 615.83   | 446,877 | 3,769,145 | 22  | 38 |
| 275 | 2692.39  | 614.11   | 447,210 | 3,769,143 | 10  | 25 |
| 276 | 2809.11  | 588.36   | 447,327 | 3,769,117 | 8   | 24 |
| 277 | 2932.71  | 514.55   | 447,450 | 3,769,043 | 6   | 21 |
| 278 | 2967.04  | 488.8    | 447,485 | 3,769,018 | 5   | 21 |
| 279 | 3083.77  | 346.32   | 447,602 | 3,768,875 | 4   | 18 |
| 280 | 3112.95  | 202.13   | 447,631 | 3,768,731 | 8   | 16 |
| 281 | 3291.47  | 195.27   | 447,809 | 3,768,724 | 10  | 15 |
| 282 | 3286.32  | -86.25   | 447,804 | 3,768,443 | 15  | 11 |
| 283 | 3279.46  | -278.51  | 447,797 | 3,768,250 | 12  | 11 |
| 284 | 3274.31  | -415.83  | 447,792 | 3,768,113 | 9   | 7  |
| 285 | 3303.49  | -536     | 447,821 | 3,767,993 | 11  | 7  |
| 286 | 3391.03  | -656.16  | 447,909 | 3,767,873 | 13  | 9  |
| 287 | 3495.74  | -699.07  | 448,013 | 3,767,830 | 13  | 9  |
| 288 | 3595.31  | -700.79  | 448,113 | 3,767,828 | 13  | 9  |
| 289 | 3560.97  | -860.43  | 448,079 | 3,767,668 | 22  | 18 |
| 290 | 3339.54  | -867.29  | 447,857 | 3,767,662 | 23  | 21 |
| 291 | 3131.83  | -867.29  | 447,650 | 3,767,662 | 22  | 24 |
| 292 | 3102.65  | -841.55  | 447,620 | 3,767,687 | 19  | 21 |
| 293 | 3104.36  | -702.5   | 447,622 | 3,767,826 | 14  | 15 |
| 294 | 3106.08  | -542.86  | 447,624 | 3,767,986 | 12  | 8  |
| 295 | 2886.36  | -536     | 447,404 | 3,767,993 | 14  | 9  |
| 296 | 2869.19  | -475.91  | 447,387 | 3,768,053 | 13  | 8  |
| 297 | 2634.02  | -477.63  | 447,152 | 3,768,051 | 16  | 12 |
| 298 | 2355.94  | -472.48  | 446,874 | 3,768,056 | 32  | 43 |
| 299 | 1974.86  | -467.33  | 446,493 | 3,768,061 | (1) | 44 |
| 300 | 1509.67  | -455.32  | 446,027 | 3,768,074 | 36  | 80 |
| 301 | 1092.54  | -455.32  | 445,610 | 3,768,074 | 36  | 80 |
| 302 | 733.78   | -450.17  | 445,252 | 3,768,079 | 38  | 75 |
| 303 | 735.49   | -683.62  | 445,253 | 3,767,845 | 22  | 42 |
| 304 | 728.63   | -856.99  | 445,246 | 3,767,672 | 56  | 60 |
| 305 | 469.42   | -853.56  | 444,987 | 3,767,675 | 44  | 50 |
| 306 | 110.66   | -839.83  | 444,628 | 3,767,689 | 23  | 40 |
| 307 | 110.66   | -1020.07 | 444,628 | 3,767,509 | 12  | 28 |
| 308 | -138.24  | -935.96  | 444,380 | 3,767,593 | 13  | 29 |
| 309 | -397.45  | -829.53  | 444,120 | 3,767,699 | 13  | 26 |
| 310 | -646.35  | -724.82  | 443,871 | 3,767,804 | 18  | 25 |
| 311 | -914.14  | -620.11  | 443,604 | 3,767,909 | 39  | 29 |
| 312 | -1274.62 | -465.62  | 443,243 | 3,768,063 | 15  | 14 |
| 313 | -1659.13 | -307.69  | 442,859 | 3,768,221 | 9   | 14 |

| 314 | -1880.57 | -216.71 | 442,637 | 3,768,312 | 13 | 17 |
|-----|----------|---------|---------|-----------|----|----|
| 315 | -2211.87 | -87.97  | 442,306 | 3,768,441 | 16 | 20 |
| 316 | -2512.27 | 42.49   | 442,005 | 3,768,571 | 13 | 22 |
| 317 | -2622.13 | 87.12   | 441,896 | 3,768,616 | 13 | 21 |
| 318 | -2737.14 | 128.32  | 441,781 | 3,768,657 | 13 | 19 |
| 319 | -2833.27 | 169.52  | 441,684 | 3,768,698 | 13 | 17 |

1-Hour NO2 Concentrations (µg/m³) from Operational Activities - Project Compared to Baseline

|    |         |       | •         |           | •       |         |
|----|---------|-------|-----------|-----------|---------|---------|
| ID | X (m)   | Y (m) | UTM X (m) | UTM Y (m) | Phase 1 | Phase 2 |
| 1  | -2017.7 | -1529 | 442,500   | 3,767,000 | 79      | 105     |
| 2  | -1767.7 | -1529 | 442,750   | 3,767,000 | 82      | 103     |
| 3  | -1517.7 | -1529 | 443,000   | 3,767,000 | 94      | 114     |
| 4  | -1267.7 | -1529 | 443,250   | 3,767,000 | 110     | 126     |
| 5  | -1017.7 | -1529 | 443,500   | 3,767,000 | 116     | 129     |
| 6  | -767.7  | -1529 | 443,750   | 3,767,000 | 113     | 122     |
| 7  | -517.7  | -1529 | 444,000   | 3,767,000 | 111     | 115     |
| 8  | -267.7  | -1529 | 444,250   | 3,767,000 | 101     | 104     |
| 9  | -17.7   | -1529 | 444,500   | 3,767,000 | 92      | 94      |
| 10 | 232.3   | -1529 | 444,750   | 3,767,000 | 87      | 91      |
| 11 | 482.3   | -1529 | 445,000   | 3,767,000 | 86      | 86      |
| 12 | 732.3   | -1529 | 445,250   | 3,767,000 | 74      | 83      |
| 13 | 982.3   | -1529 | 445,500   | 3,767,000 | 66      | 91      |
| 14 | 1232.3  | -1529 | 445,750   | 3,767,000 | 73      | 100     |
| 15 | 1482.3  | -1529 | 446,000   | 3,767,000 | 91      | 111     |
| 16 | 1732.3  | -1529 | 446,250   | 3,767,000 | 75      | 95      |
| 17 | 1982.3  | -1529 | 446,500   | 3,767,000 | 68      | 73      |
| 18 | 2232.3  | -1529 | 446,750   | 3,767,000 | 77      | 91      |
| 19 | 2482.3  | -1529 | 447,000   | 3,767,000 | 97      | 102     |
| 20 | 2732.3  | -1529 | 447,250   | 3,767,000 | 102     | 107     |
| 21 | 2982.3  | -1529 | 447,500   | 3,767,000 | 100     | 105     |
| 22 | 3232.3  | -1529 | 447,750   | 3,767,000 | 104     | 109     |
| 23 | 3482.3  | -1529 | 448,000   | 3,767,000 | 108     | 112     |
| 24 | 3732.3  | -1529 | 448,250   | 3,767,000 | 112     | 116     |
| 25 | 3982.3  | -1529 | 448,500   | 3,767,000 | 110     | 119     |
| 26 | 4232.3  | -1529 | 448,750   | 3,767,000 | 103     | 121     |
| 27 | 4482.3  | -1529 | 449,000   | 3,767,000 | 98      | 114     |
| 28 | -2017.7 | -1279 | 442,500   | 3,767,250 | 77      | 109     |
| 29 | -1767.7 | -1279 | 442,750   | 3,767,250 | 76      | 105     |
| 30 | -1517.7 | -1279 | 443,000   | 3,767,250 | 78      | 101     |
| 31 | -1267.7 | -1279 | 443,250   | 3,767,250 | 83      | 102     |
| 32 | -1017.7 | -1279 | 443,500   | 3,767,250 | 94      | 112     |
| 33 | -767.7  | -1279 | 443,750   | 3,767,250 | 107     | 123     |
| 34 | -517.7  | -1279 | 444,000   | 3,767,250 | 106     | 120     |
| 35 | -267.7  | -1279 | 444,250   | 3,767,250 | 104     | 115     |
| 36 | -17.7   | -1279 | 444,500   | 3,767,250 | 97      | 102     |
| 37 | 232.3   | -1279 | 444,750   | 3,767,250 | 88      | 94      |
| 38 | 482.3   | -1279 | 445,000   | 3,767,250 | 85      | 92      |
| 39 | 732.3   | -1279 | 445,250   | 3,767,250 | 87      | 88      |
| 40 | 982.3   | -1279 | 445,500   | 3,767,250 | 69      | 101     |
| 41 | 1232.3  | -1279 | 445,750   | 3,767,250 | 73      | 130     |
| 42 | 1482.3  | -1279 | 446,000   | 3,767,250 | 87      | 116     |
| 43 | 1732.3  | -1279 | 446,250   | 3,767,250 | 74      | 102     |
|    |         |       | -,        | , - ,     |         | -       |

| 44 | 1982.3  | -1279 | 446,500 | 3,767,250 | 75  | 81  |
|----|---------|-------|---------|-----------|-----|-----|
| 45 | 2232.3  | -1279 | 446,750 | 3,767,250 | 96  | 97  |
| 46 | 2482.3  | -1279 | 447,000 | 3,767,250 | 102 | 102 |
| 47 | 2732.3  | -1279 | 447,250 | 3,767,250 | 98  | 101 |
| 48 | 2982.3  | -1279 | 447,500 | 3,767,250 | 101 | 102 |
| 49 | 3232.3  | -1279 | 447,750 | 3,767,250 | 103 | 106 |
| 50 | 3482.3  | -1279 | 448,000 | 3,767,250 | 104 | 108 |
| 51 | 3732.3  | -1279 | 448,250 | 3,767,250 | 106 | 117 |
| 52 | 3982.3  | -1279 | 448,500 | 3,767,250 | 99  | 119 |
| 53 | 4232.3  | -1279 | 448,750 | 3,767,250 | 98  | 118 |
| 54 | 4482.3  | -1279 | 449,000 | 3,767,250 | 95  | 113 |
| 55 | -2017.7 | -1029 | 442,500 | 3,767,500 | 102 | 116 |
| 56 | -1767.7 | -1029 | 442,750 | 3,767,500 | 90  | 110 |
| 57 | -1517.7 | -1029 | 443,000 | 3,767,500 | 79  | 103 |
| 58 | -1267.7 | -1029 | 443,250 | 3,767,500 | 79  | 99  |
| 59 | -1017.7 | -1029 | 443,500 | 3,767,500 | 85  | 98  |
| 60 | -767.7  | -1029 | 443,750 | 3,767,500 | 89  | 104 |
| 61 | -517.7  | -1029 | 444,000 | 3,767,500 | 92  | 111 |
| 62 | -267.7  | -1029 | 444,250 | 3,767,500 | 100 | 119 |
| 63 | -17.7   | -1029 | 444,500 | 3,767,500 | 98  | 115 |
| 64 | 232.3   | -1029 | 444,750 | 3,767,500 | 100 | 106 |
| 65 | 482.3   | -1029 | 445,000 | 3,767,500 | 95  | 96  |
| 66 | 732.3   | -1029 | 445,250 | 3,767,500 | 92  | 96  |
| 67 | 982.3   | -1029 | 445,500 | 3,767,500 | 81  | 112 |
| 68 | 1232.3  | -1029 | 445,750 | 3,767,500 | 51  | 141 |
| 69 | 1482.3  | -1029 | 446,000 | 3,767,500 | 109 | 152 |
| 70 | 1732.3  | -1029 | 446,250 | 3,767,500 | 80  | 131 |
| 71 | 1982.3  | -1029 | 446,500 | 3,767,500 | 71  | 92  |
| 72 | 2232.3  | -1029 | 446,750 | 3,767,500 | 101 | 112 |
| 73 | 2482.3  | -1029 | 447,000 | 3,767,500 | 105 | 123 |
| 74 | 2732.3  | -1029 | 447,250 | 3,767,500 | 109 | 128 |
| 75 | 2982.3  | -1029 | 447,500 | 3,767,500 | 102 | 109 |
| 76 | 3232.3  | -1029 | 447,750 | 3,767,500 | 99  | 104 |
| 77 | 3482.3  | -1029 | 448,000 | 3,767,500 | 101 | 117 |
| 78 | 3732.3  | -1029 | 448,250 | 3,767,500 | 98  | 116 |
| 79 | 3982.3  | -1029 | 448,500 | 3,767,500 | 98  | 115 |
| 80 | 4232.3  | -1029 | 448,750 | 3,767,500 | 99  | 107 |
| 81 | 4482.3  | -1029 | 449,000 | 3,767,500 | 102 | 98  |
| 82 | -3017.7 | -779  | 441,500 | 3,767,750 | 121 | 115 |
| 83 | -2767.7 | -779  | 441,750 | 3,767,750 | 119 | 112 |
| 84 | -2517.7 | -779  | 442,000 | 3,767,750 | 118 | 110 |
| 85 | -2267.7 | -779  | 442,250 | 3,767,750 | 118 | 112 |
| 86 | -2017.7 | -779  | 442,500 | 3,767,750 | 119 | 116 |
| 87 | -1767.7 | -779  | 442,750 | 3,767,750 | 115 | 118 |
| 88 | -1517.7 | -779  | 443,000 | 3,767,750 | 106 | 111 |

| 89  | -1267.7 | -779 | 443,250 | 3,767,750 | 95  | 111 |
|-----|---------|------|---------|-----------|-----|-----|
| 90  | -1017.7 | -779 | 443,500 | 3,767,750 | 87  | 117 |
| 91  | -767.7  | -779 | 443,750 | 3,767,750 | 86  | 121 |
| 92  | -517.7  | -779 | 444,000 | 3,767,750 | 90  | 120 |
| 93  | 732.3   | -779 | 445,250 | 3,767,750 | 137 | 126 |
| 94  | 982.3   | -779 | 445,500 | 3,767,750 | 119 | 108 |
| 95  | 1232.3  | -779 | 445,750 | 3,767,750 | 50  | 148 |
| 96  | 1482.3  | -779 | 446,000 | 3,767,750 | 96  | 179 |
| 97  | 1732.3  | -779 | 446,250 | 3,767,750 | 79  | 148 |
| 98  | 1982.3  | -779 | 446,500 | 3,767,750 | 82  | 134 |
| 99  | 2232.3  | -779 | 446,750 | 3,767,750 | 150 | 177 |
| 100 | 2482.3  | -779 | 447,000 | 3,767,750 | 151 | 176 |
| 101 | 2732.3  | -779 | 447,250 | 3,767,750 | 110 | 127 |
| 102 | 2982.3  | -779 | 447,500 | 3,767,750 | 99  | 109 |
| 103 | 3732.3  | -779 | 448,250 | 3,767,750 | 94  | 100 |
| 104 | 3982.3  | -779 | 448,500 | 3,767,750 | 98  | 91  |
| 105 | 4232.3  | -779 | 448,750 | 3,767,750 | 103 | 97  |
| 106 | 4482.3  | -779 | 449,000 | 3,767,750 | 106 | 103 |
| 107 | -3517.7 | -529 | 441,000 | 3,768,000 | 119 | 135 |
| 108 | -3267.7 | -529 | 441,250 | 3,768,000 | 118 | 129 |
| 109 | -3017.7 | -529 | 441,500 | 3,768,000 | 115 | 122 |
| 110 | -2767.7 | -529 | 441,750 | 3,768,000 | 110 | 113 |
| 111 | -2517.7 | -529 | 442,000 | 3,768,000 | 105 | 107 |
| 112 | -2267.7 | -529 | 442,250 | 3,768,000 | 108 | 106 |
| 113 | -2017.7 | -529 | 442,500 | 3,768,000 | 116 | 107 |
| 114 | -1767.7 | -529 | 442,750 | 3,768,000 | 122 | 110 |
| 115 | -1517.7 | -529 | 443,000 | 3,768,000 | 127 | 113 |
| 116 | -1267.7 | -529 | 443,250 | 3,768,000 | 131 | 112 |
| 117 | 732.3   | -529 | 445,250 | 3,768,000 | 188 | 226 |
| 118 | 982.3   | -529 | 445,500 | 3,768,000 | 176 | 169 |
| 119 | 1232.3  | -529 | 445,750 | 3,768,000 | 141 | 151 |
| 120 | 1482.3  | -529 | 446,000 | 3,768,000 | 55  | 219 |
| 121 | 1732.3  | -529 | 446,250 | 3,768,000 | 74  | 178 |
| 122 | 1982.3  | -529 | 446,500 | 3,768,000 | 199 | 243 |
| 123 | 2232.3  | -529 | 446,750 | 3,768,000 | 216 | 253 |
| 124 | 2482.3  | -529 | 447,000 | 3,768,000 | 128 | 162 |
| 125 | 2732.3  | -529 | 447,250 | 3,768,000 | 93  | 99  |
| 126 | 3482.3  | -529 | 448,000 | 3,768,000 | 93  | 93  |
| 127 | 3732.3  | -529 | 448,250 | 3,768,000 | 101 | 101 |
| 128 | 3982.3  | -529 | 448,500 | 3,768,000 | 111 | 110 |
| 129 | 4232.3  | -529 | 448,750 | 3,768,000 | 110 | 108 |
| 130 | 4482.3  | -529 | 449,000 | 3,768,000 | 110 | 106 |
| 131 | -3517.7 | -279 | 441,000 | 3,768,250 | 99  | 127 |
| 132 | -3267.7 | -279 | 441,250 | 3,768,250 | 98  | 123 |
| 133 | -3017.7 | -279 | 441,500 | 3,768,250 | 99  | 120 |

| 134 | -2767.7 | -279 | 441,750 | 3,768,250 | 97  | 125 |
|-----|---------|------|---------|-----------|-----|-----|
| 135 | -2517.7 | -279 | 442,000 | 3,768,250 | 99  | 137 |
| 136 | -2267.7 | -279 | 442,250 | 3,768,250 | 101 | 155 |
| 137 | -2017.7 | -279 | 442,500 | 3,768,250 | 106 | 156 |
| 138 | 3482.3  | -279 | 448,000 | 3,768,250 | 102 | 86  |
| 139 | 3732.3  | -279 | 448,250 | 3,768,250 | 102 | 85  |
| 140 | 3982.3  | -279 | 448,500 | 3,768,250 | 102 | 84  |
| 141 | 4232.3  | -279 | 448,750 | 3,768,250 | 104 | 84  |
| 142 | 4482.3  | -279 | 449,000 | 3,768,250 | 105 | 84  |
| 143 | -3517.7 | -29  | 441,000 | 3,768,500 | 80  | 103 |
| 144 | -3267.7 | -29  | 441,250 | 3,768,500 | 78  | 99  |
| 145 | -3017.7 | -29  | 441,500 | 3,768,500 | 75  | 93  |
| 146 | -2767.7 | -29  | 441,750 | 3,768,500 | 72  | 86  |
| 147 | -2517.7 | -29  | 442,000 | 3,768,500 | 69  | 92  |
| 148 | 3482.3  | -29  | 448,000 | 3,768,500 | 96  | 89  |
| 149 | 3732.3  | -29  | 448,250 | 3,768,500 | 97  | 90  |
| 150 | 3982.3  | -29  | 448,500 | 3,768,500 | 98  | 92  |
| 151 | 4232.3  | -29  | 448,750 | 3,768,500 | 100 | 94  |
| 152 | 4482.3  | -29  | 449,000 | 3,768,500 | 100 | 95  |
| 153 | -3517.7 | 221  | 441,000 | 3,768,750 | 72  | 90  |
| 154 | -3267.7 | 221  | 441,250 | 3,768,750 | 71  | 88  |
| 155 | -3017.7 | 221  | 441,500 | 3,768,750 | 70  | 86  |
| 156 | 3482.3  | 221  | 448,000 | 3,768,750 | 93  | 100 |
| 157 | 3732.3  | 221  | 448,250 | 3,768,750 | 92  | 100 |
| 158 | 3982.3  | 221  | 448,500 | 3,768,750 | 89  | 101 |
| 159 | 4232.3  | 221  | 448,750 | 3,768,750 | 89  | 101 |
| 160 | 4482.3  | 221  | 449,000 | 3,768,750 | 90  | 100 |
| 161 | -3517.7 | 471  | 441,000 | 3,769,000 | 79  | 91  |
| 162 | -3267.7 | 471  | 441,250 | 3,769,000 | 84  | 88  |
| 163 | -3017.7 | 471  | 441,500 | 3,769,000 | 88  | 86  |
| 164 | -2767.7 | 471  | 441,750 | 3,769,000 | 90  | 85  |
| 165 | -2517.7 | 471  | 442,000 | 3,769,000 | 88  | 83  |
| 166 | -2267.7 | 471  | 442,250 | 3,769,000 | 81  | 80  |
| 167 | 3232.3  | 471  | 447,750 | 3,769,000 | 89  | 101 |
| 168 | 3482.3  | 471  | 448,000 | 3,769,000 | 89  | 100 |
| 169 | 3732.3  | 471  | 448,250 | 3,769,000 | 89  | 97  |
| 170 | 3982.3  | 471  | 448,500 | 3,769,000 | 87  | 95  |
| 171 | 4232.3  | 471  | 448,750 | 3,769,000 | 90  | 98  |
| 172 | 4482.3  | 471  | 449,000 | 3,769,000 | 92  | 100 |
| 173 | -3517.7 | 721  | 441,000 | 3,769,250 | 87  | 86  |
| 174 | -3267.7 | 721  | 441,250 | 3,769,250 | 87  | 84  |
| 175 | -3017.7 | 721  | 441,500 | 3,769,250 | 87  | 83  |
| 176 | -2767.7 | 721  | 441,750 | 3,769,250 | 85  | 82  |
| 177 | -2517.7 | 721  | 442,000 | 3,769,250 | 83  | 81  |
| 178 | -2267.7 | 721  | 442,250 | 3,769,250 | 82  | 80  |

| 179 | 2482.3  | 721  | 447,000 | 3,769,250 | 112 | 125 |
|-----|---------|------|---------|-----------|-----|-----|
| 180 | 2732.3  | 721  | 447,250 | 3,769,250 | 105 | 122 |
| 181 | 2982.3  | 721  | 447,500 | 3,769,250 | 95  | 101 |
| 182 | 3232.3  | 721  | 447,750 | 3,769,250 | 86  | 97  |
| 183 | 3482.3  | 721  | 448,000 | 3,769,250 | 82  | 100 |
| 184 | 3732.3  | 721  | 448,250 | 3,769,250 | 87  | 103 |
| 185 | 3982.3  | 721  | 448,500 | 3,769,250 | 94  | 108 |
| 186 | 4232.3  | 721  | 448,750 | 3,769,250 | 95  | 105 |
| 187 | 4482.3  | 721  | 449,000 | 3,769,250 | 91  | 96  |
| 188 | -3267.7 | 971  | 441,250 | 3,769,500 | 92  | 86  |
| 189 | -3017.7 | 971  | 441,500 | 3,769,500 | 90  | 86  |
| 190 | -2767.7 | 971  | 441,750 | 3,769,500 | 89  | 87  |
| 191 | -2517.7 | 971  | 442,000 | 3,769,500 | 88  | 88  |
| 192 | -2267.7 | 971  | 442,250 | 3,769,500 | 88  | 89  |
| 193 | -2017.7 | 971  | 442,500 | 3,769,500 | 88  | 91  |
| 194 | -1767.7 | 971  | 442,750 | 3,769,500 | 89  | 93  |
| 195 | -1517.7 | 971  | 443,000 | 3,769,500 | 91  | 96  |
| 196 | -1317.7 | 971  | 443,250 | 3,769,500 | 94  | 103 |
| 197 | -1017.7 | 971  | 443,230 | 3,769,500 | 96  | 103 |
|     |         |      |         |           | 92  | 99  |
| 198 | -767.7  | 971  | 443,750 | 3,769,500 |     |     |
| 199 | -517.7  | 971  | 444,000 | 3,769,500 | 92  | 99  |
| 200 | -267.7  | 971  | 444,250 | 3,769,500 | 94  | 100 |
| 201 | -17.7   | 971  | 444,500 | 3,769,500 | 98  | 109 |
| 202 | 232.3   | 971  | 444,750 | 3,769,500 | 109 | 121 |
| 203 | 482.3   | 971  | 445,000 | 3,769,500 | 110 | 121 |
| 204 | 732.3   | 971  | 445,250 | 3,769,500 | 96  | 106 |
| 205 | 982.3   | 971  | 445,500 | 3,769,500 | 88  | 81  |
| 206 | 1232.3  | 971  | 445,750 | 3,769,500 | 100 | 91  |
| 207 | 1482.3  | 971  | 446,000 | 3,769,500 | 85  | 84  |
| 208 | 1732.3  | 971  | 446,250 | 3,769,500 | 85  | 87  |
| 209 | 1982.3  | 971  | 446,500 | 3,769,500 | 108 | 114 |
| 210 | 2232.3  | 971  | 446,750 | 3,769,500 | 86  | 105 |
| 211 | 2482.3  | 971  | 447,000 | 3,769,500 | 95  | 100 |
| 212 | 2732.3  | 971  | 447,250 | 3,769,500 | 122 | 119 |
| 213 | 2982.3  | 971  | 447,500 | 3,769,500 | 118 | 106 |
| 214 | 3232.3  | 971  | 447,750 | 3,769,500 | 107 | 103 |
| 215 | 3482.3  | 971  | 448,000 | 3,769,500 | 94  | 102 |
| 216 | 3732.3  | 971  | 448,250 | 3,769,500 | 85  | 103 |
| 217 | -3267.7 | 1221 | 441,250 | 3,769,750 | 99  | 96  |
| 218 | -3017.7 | 1221 | 441,500 | 3,769,750 | 99  | 99  |
| 219 | -2767.7 | 1221 | 441,750 | 3,769,750 | 99  | 101 |
| 220 | -2517.7 | 1221 | 442,000 | 3,769,750 | 98  | 103 |
| 221 | -2267.7 | 1221 | 442,250 | 3,769,750 | 98  | 104 |
| 222 | -2017.7 | 1221 | 442,500 | 3,769,750 | 93  | 99  |
| 223 | -1767.7 | 1221 | 442,750 | 3,769,750 | 92  | 104 |

| 224 | -1517.7  | 1221   | 443,000 | 3,769,750 | 97  | 108 |
|-----|----------|--------|---------|-----------|-----|-----|
| 225 | -1267.7  | 1221   | 443,250 | 3,769,750 | 99  | 108 |
| 226 | -1017.7  | 1221   | 443,500 | 3,769,750 | 99  | 108 |
| 227 | -767.7   | 1221   | 443,750 | 3,769,750 | 101 | 109 |
| 228 | -517.7   | 1221   | 444,000 | 3,769,750 | 105 | 111 |
| 229 | -267.7   | 1221   | 444,250 | 3,769,750 | 108 | 125 |
| 230 | -17.7    | 1221   | 444,500 | 3,769,750 | 112 | 127 |
| 231 | 232.3    | 1221   | 444,750 | 3,769,750 | 115 | 128 |
| 232 | 482.3    | 1221   | 445,000 | 3,769,750 | 104 | 112 |
| 233 | 732.3    | 1221   | 445,250 | 3,769,750 | 97  | 84  |
| 234 | 982.3    | 1221   | 445,500 | 3,769,750 | 92  | 85  |
| 235 | 1232.3   | 1221   | 445,750 | 3,769,750 | 104 | 95  |
| 236 | 1482.3   | 1221   | 446,000 | 3,769,750 | 76  | 81  |
| 237 | 1732.3   | 1221   | 446,250 | 3,769,750 | 79  | 86  |
| 238 | 1982.3   | 1221   | 446,500 | 3,769,750 | 104 | 115 |
| 239 | 2232.3   | 1221   | 446,750 | 3,769,750 | 102 | 122 |
| 240 | 2482.3   | 1221   | 447,000 | 3,769,750 | 86  | 104 |
| 241 | 2732.3   | 1221   | 447,250 | 3,769,750 | 95  | 107 |
| 242 | 2982.3   | 1221   | 447,500 | 3,769,750 | 125 | 128 |
| 243 | 3232.3   | 1221   | 447,750 | 3,769,750 | 136 | 129 |
| 244 | 3482.3   | 1221   | 448,000 | 3,769,750 | 124 | 119 |
| 245 | 3732.3   | 1221   | 448,250 | 3,769,750 | 110 | 113 |
| 246 | -2828.12 | 251.91 | 441,690 | 3,768,781 | 71  | 87  |
| 247 | -2793.79 | 238.18 | 441,724 | 3,768,767 | 69  | 85  |
| 248 | -2786.92 | 330.88 | 441,731 | 3,768,860 | 87  | 92  |
| 249 | -2550.03 | 325.73 | 441,968 | 3,768,855 | 93  | 92  |
| 250 | -2503.68 | 329.16 | 442,014 | 3,768,858 | 94  | 92  |
| 251 | -2414.42 | 346.32 | 442,103 | 3,768,875 | 94  | 89  |
| 252 | -2290.83 | 348.04 | 442,227 | 3,768,877 | 92  | 86  |
| 253 | -2175.82 | 342.89 | 442,342 | 3,768,872 | 91  | 83  |
| 254 | -2186.12 | 456.19 | 442,332 | 3,768,985 | 78  | 78  |
| 255 | -2270.23 | 469.92 | 442,248 | 3,768,999 | 82  | 80  |
| 256 | -2201.57 | 517.98 | 442,316 | 3,769,047 | 77  | 78  |
| 257 | -2141.49 | 590.08 | 442,376 | 3,769,119 | 79  | 79  |
| 258 | -2043.64 | 645.01 | 442,474 | 3,769,174 | 79  | 79  |
| 259 | -1962.96 | 658.74 | 442,555 | 3,769,188 | 79  | 79  |
| 260 | -1820.49 | 650.16 | 442,697 | 3,769,179 | 79  | 78  |
| 261 | -1509.79 | 658.74 | 443,008 | 3,769,188 | 79  | 79  |
| 262 | -1123.56 | 672.47 | 443,394 | 3,769,201 | 80  | 81  |
| 263 | -915.85  | 655.31 | 443,602 | 3,769,184 | 80  | 81  |
| 264 | -809.43  | 657.02 | 443,708 | 3,769,186 | 81  | 82  |
| 265 | -579.4   | 686.21 | 443,938 | 3,769,215 | 84  | 86  |
| 266 | -291.02  | 694.79 | 444,227 | 3,769,224 | 87  | 92  |
| 267 | -9.5     | 711.95 | 444,508 | 3,769,241 | 87  | 89  |
| 268 | 373.29   | 710.24 | 444,891 | 3,769,239 | 93  | 102 |

| 269 | 718.33   | 717.1    | 445,236 | 3,769,246 | 105 | 111 |
|-----|----------|----------|---------|-----------|-----|-----|
| 270 | 1056.49  | 735.99   | 445,574 | 3,769,265 | 100 | 93  |
| 271 | 1516.53  | 761.74   | 446,034 | 3,769,291 | 89  | 89  |
| 272 | 1949.11  | 777.18   | 446,467 | 3,769,306 | 104 | 131 |
| 273 | 2330.19  | 784.05   | 446,848 | 3,769,313 | 98  | 99  |
| 274 | 2359.37  | 615.83   | 446,877 | 3,769,145 | 110 | 151 |
| 275 | 2692.39  | 614.11   | 447,210 | 3,769,143 | 99  | 133 |
| 276 | 2809.11  | 588.36   | 447,327 | 3,769,117 | 93  | 116 |
| 277 | 2932.71  | 514.55   | 447,450 | 3,769,043 | 87  | 94  |
| 278 | 2967.04  | 488.8    | 447,485 | 3,769,018 | 86  | 93  |
| 279 | 3083.77  | 346.32   | 447,602 | 3,768,875 | 90  | 98  |
| 280 | 3112.95  | 202.13   | 447,631 | 3,768,731 | 94  | 100 |
| 281 | 3291.47  | 195.27   | 447,809 | 3,768,724 | 93  | 100 |
| 282 | 3286.32  | -86.25   | 447,804 | 3,768,443 | 97  | 86  |
| 283 | 3279.46  | -278.51  | 447,797 | 3,768,250 | 101 | 88  |
| 284 | 3274.31  | -415.83  | 447,792 | 3,768,113 | 101 | 95  |
| 285 | 3303.49  | -536     | 447,821 | 3,767,993 | 89  | 91  |
| 286 | 3391.03  | -656.16  | 447,909 | 3,767,873 | 89  | 98  |
| 287 | 3495.74  | -699.07  | 448,013 | 3,767,830 | 91  | 99  |
| 288 | 3595.31  | -700.79  | 448,113 | 3,767,828 | 92  | 97  |
| 289 | 3560.97  | -860.43  | 448,079 | 3,767,668 | 95  | 110 |
| 290 | 3339.54  | -867.29  | 447,857 | 3,767,662 | 100 | 113 |
| 291 | 3131.83  | -867.29  | 447,650 | 3,767,662 | 103 | 113 |
| 292 | 3102.65  | -841.55  | 447,620 | 3,767,687 | 101 | 112 |
| 293 | 3104.36  | -702.5   | 447,622 | 3,767,826 | 95  | 106 |
| 294 | 3106.08  | -542.86  | 447,624 | 3,767,986 | 84  | 96  |
| 295 | 2886.36  | -536     | 447,404 | 3,767,993 | 89  | 98  |
| 296 | 2869.19  | -475.91  | 447,387 | 3,768,053 | 85  | 95  |
| 297 | 2634.02  | -477.63  | 447,152 | 3,768,051 | 92  | 96  |
| 298 | 2355.94  | -472.48  | 446,874 | 3,768,056 | 159 | 192 |
| 299 | 1974.86  | -467.33  | 446,493 | 3,768,061 | 238 | 292 |
| 300 | 1509.67  | -455.32  | 446,027 | 3,768,074 | 57  | 243 |
| 301 | 1092.54  | -455.32  | 445,610 | 3,768,074 | 187 | 183 |
| 302 | 733.78   | -450.17  | 445,252 | 3,768,079 | 183 | 239 |
| 303 | 735.49   | -683.62  | 445,253 | 3,767,845 | 161 | 156 |
| 304 | 728.63   | -856.99  | 445,246 | 3,767,672 | 132 | 122 |
| 305 | 469.42   | -853.56  | 444,987 | 3,767,675 | 130 | 124 |
| 306 | 110.66   | -839.83  | 444,628 | 3,767,689 | 113 | 141 |
| 307 | 110.66   | -1020.07 | 444,628 | 3,767,509 | 101 | 111 |
| 308 | -138.24  | -935.96  | 444,380 | 3,767,593 | 96  | 122 |
| 309 | -397.45  | -829.53  | 444,120 | 3,767,699 | 91  | 106 |
| 310 | -646.35  | -724.82  | 443,871 | 3,767,804 | 88  | 131 |
| 311 | -914.14  | -620.11  | 443,604 | 3,767,909 | 111 | 139 |
| 312 | -1274.62 | -465.62  | 443,243 | 3,768,063 | 136 | 129 |
| 313 | -1659.13 | -307.69  | 442,859 | 3,768,221 | 171 | 182 |

| 314 | -1880.57 | -216.71 | 442,637 | 3,768,312 | 125 | 193 |
|-----|----------|---------|---------|-----------|-----|-----|
| 315 | -2211.87 | -87.97  | 442,306 | 3,768,441 | 87  | 136 |
| 316 | -2512.27 | 42.49   | 442,005 | 3,768,571 | 63  | 77  |
| 317 | -2622.13 | 87.12   | 441,896 | 3,768,616 | 61  | 76  |
| 318 | -2737.14 | 128.32  | 441,781 | 3,768,657 | 62  | 79  |
| 319 | -2833.27 | 169.52  | 441,684 | 3,768,698 | 64  | 81  |

Annual NO2 Concentrations ( $\mu g/m^3$ ) from Operational Activities - Project Compared to Baseline

| The color   The |    |         | 11 0, , | •         |           | <u> </u> |         |
|---|----|---------|---------|-----------|-----------|----------|---------|
| 2         -1767.7         -1529         442,750         3,767,000         0.5         1.0           3         -1517.7         -1529         443,000         3,767,000         0.6         1.1           4         -1267.7         -1529         443,250         3,767,000         0.6         1.3           5         -1017.7         -1529         443,750         3,767,000         0.8         1.4           6         -767.7         -1529         443,750         3,767,000         0.9         1.8           8         -267.7         -1529         444,200         3,767,000         0.9         1.9           9         -17.7         -1529         444,500         3,767,000         1.0         2.0           10         232.3         -1529         444,500         3,767,000         1.0         2.1           11         482.3         -1529         445,500         3,767,000         1.0         2.1           12         732.3         -1529         445,500         3,767,000         1.1         2.0           13         982.3         -1529         446,500         3,767,000         0.9         1.6           15         1482.3         -1529 </th <th>ID</th> <th>X (m)</th> <th>Y (m)</th> <th>UTM X (m)</th> <th>UTM Y (m)</th> <th>Phase 1</th> <th>Phase 2</th>  | ID | X (m)   | Y (m)   | UTM X (m) | UTM Y (m) | Phase 1  | Phase 2 |
| 3         -1517.7         -1529         443,000         3,767,000         0.6         1.1           4         -1267.7         -1529         443,250         3,767,000         0.6         1.3           5         -1017.7         -1529         443,550         3,767,000         0.8         1.6           6         -767.7         -1529         444,000         3,767,000         0.9         1.8           8         -267.7         -1529         444,500         3,767,000         0.9         1.9           9         -17.7         -1529         444,500         3,767,000         1.0         2.0           10         232.3         -1529         444,500         3,767,000         1.0         2.1           11         482.3         -1529         445,500         3,767,000         1.0         2.1           12         732.3         -1529         445,500         3,767,000         1.0         2.1           13         982.3         -1529         445,500         3,767,000         0.9         1.6           15         1482.3         -1529         445,500         3,767,000         0.8         1.5           16         1732.3         -1529 </td <td>1</td> <td>-2017.7</td> <td>-1529</td> <td>442,500</td> <td></td> <td>0.4</td> <td>0.9</td>  | 1  | -2017.7 | -1529   | 442,500   |           | 0.4      | 0.9     |
| 4         -1267.7         -1529         443,250         3,767,000         0.6         1.3           5         -1017.7         -1529         443,500         3,767,000         0.8         1.4           6         -767.7         -1529         443,750         3,767,000         0.9         1.8           8         -267.7         -1529         444,000         3,767,000         0.9         1.9           9         -17.7         -1529         444,500         3,767,000         1.0         2.0           10         232.3         -1529         444,750         3,767,000         1.0         2.1           11         482.3         -1529         445,000         3,767,000         1.0         2.1           12         732.3         -1529         445,500         3,767,000         1.0         2.1           14         1232.3         -1529         445,500         3,767,000         0.9         1.6           15         1482.3         -1529         445,750         3,767,000         0.9         1.6           15         1482.3         -1529         446,000         3,767,000         0.8         1.3           17         1982.3         -1529<   | 2  | -1767.7 | -1529   | 442,750   | 3,767,000 | 0.5      | 1.0     |
| 5         -1017.7         -1529         443,500         3,767,000         0.8         1.4           6         -767.7         -1529         443,750         3,767,000         0.9         1.8           7         -517.7         -1529         444,000         3,767,000         0.9         1.9           9         -17.7         -1529         444,500         3,767,000         1.0         2.0           10         232.3         -1529         444,500         3,767,000         1.0         2.1           11         482.3         -1529         445,000         3,767,000         1.0         2.1           12         732.3         -1529         445,500         3,767,000         1.0         2.1           12         732.3         -1529         445,500         3,767,000         1.0         2.1           14         1232.3         -1529         445,500         3,767,000         0.9         1.6           15         1482.3         -1529         446,000         3,767,000         0.8         1.5           16         1732.3         -1529         446,500         3,767,000         0.8         1.3           17         1982.3         -1529 </td <td>3</td> <td>-1517.7</td> <td>-1529</td> <td>443,000</td> <td>3,767,000</td> <td>0.6</td> <td>1.1</td>   | 3  | -1517.7 | -1529   | 443,000   | 3,767,000 | 0.6      | 1.1     |
| 6         -767.7         -1529         443,750         3,767,000         0.8         1.6           7         -517.7         -1529         444,000         3,767,000         0.9         1.8           8         -267.7         -1529         444,250         3,767,000         0.9         1.9           9         -17.7         -1529         444,500         3,767,000         1.0         2.0           10         232.3         -1529         444,500         3,767,000         1.0         2.1           11         482.3         -1529         445,500         3,767,000         1.0         2.1           12         732.3         -1529         445,500         3,767,000         0.9         1.8           14         1232.3         -1529         445,500         3,767,000         0.9         1.6           15         1482.3         -1529         446,500         3,767,000         0.8         1.5           16         1732.3         -1529         446,500         3,767,000         0.8         1.3           17         1982.3         -1529         446,750         3,767,000         0.7         1.1           18         2232.3         -1529 </td <td>4</td> <td>-1267.7</td> <td>-1529</td> <td>443,250</td> <td>3,767,000</td> <td>0.6</td> <td>1.3</td>   | 4  | -1267.7 | -1529   | 443,250   | 3,767,000 | 0.6      | 1.3     |
| 7         -517.7         -1529         444,000         3,767,000         0.9         1.8           8         -267.7         -1529         444,250         3,767,000         0.9         1.9           9         -17.7         -1529         444,500         3,767,000         1.0         2.0           10         232.3         -1529         444,500         3,767,000         1.0         2.1           11         482.3         -1529         445,500         3,767,000         1.0         2.1           12         732.3         -1529         445,500         3,767,000         1.1         2.0           13         982.3         -1529         445,500         3,767,000         0.9         1.8           14         1232.3         -1529         445,500         3,767,000         0.9         1.6           15         1482.3         -1529         446,000         3,767,000         0.8         1.5           16         1732.3         -1529         446,500         3,767,000         0.8         1.3           17         1982.3         -1529         446,750         3,767,000         0.5         0.8           20         2732.3         -1529 </td <td>5</td> <td>-1017.7</td> <td>-1529</td> <td>443,500</td> <td>3,767,000</td> <td>0.8</td> <td>1.4</td>   | 5  | -1017.7 | -1529   | 443,500   | 3,767,000 | 0.8      | 1.4     |
| 8         -267.7         -1529         444,250         3,767,000         0.9         1.9           9         -17.7         -1529         444,500         3,767,000         1.0         2.0           10         232.3         -1529         444,500         3,767,000         1.0         2.1           11         482.3         -1529         445,500         3,767,000         1.0         2.1           12         732.3         -1529         445,500         3,767,000         0.9         1.6           13         982.3         -1529         445,500         3,767,000         0.9         1.6           14         1232.3         -1529         445,500         3,767,000         0.9         1.6           15         1482.3         -1529         446,500         3,767,000         0.8         1.5           16         1732.3         -1529         446,500         3,767,000         0.8         1.5           16         1732.3         -1529         446,500         3,767,000         0.7         1.1           18         2232.3         -1529         447,500         3,767,000         0.5         0.8           20         2732.3         -1529<   | 6  | -767.7  | -1529   | 443,750   | 3,767,000 | 0.8      | 1.6     |
| 9 -17.7 -1529   | 7  | -517.7  | -1529   | 444,000   | 3,767,000 | 0.9      | 1.8     |
| 10         232.3         -1529         444,750         3,767,000         1.0         2.1           11         482.3         -1529         445,000         3,767,000         1.0         2.1           12         732.3         -1529         445,250         3,767,000         1.1         2.0           13         982.3         -1529         445,750         3,767,000         0.9         1.8           14         1232.3         -1529         446,750         3,767,000         0.9         1.6           15         1482.3         -1529         446,000         3,767,000         0.8         1.5           16         1732.3         -1529         446,500         3,767,000         0.8         1.3           17         1982.3         -1529         446,500         3,767,000         0.6         1.0           18         2232.3         -1529         446,750         3,767,000         0.6         1.0           19         2482.3         -1529         447,500         3,767,000         0.4         0.7           21         2982.3         -1529         447,500         3,767,000         0.3         0.5           23         3482.3         -15   | 8  | -267.7  | -1529   | 444,250   | 3,767,000 | 0.9      | 1.9     |
| 11         482.3         -1529         445,000         3,767,000         1.0         2.1           12         732.3         -1529         445,250         3,767,000         1.1         2.0           13         982.3         -1529         445,500         3,767,000         0.9         1.8           14         1232.3         -1529         445,500         3,767,000         0.9         1.6           15         1482.3         -1529         446,500         3,767,000         0.8         1.5           16         1732.3         -1529         446,500         3,767,000         0.8         1.5           16         1732.3         -1529         446,500         3,767,000         0.7         1.1           18         2232.3         -1529         446,750         3,767,000         0.6         1.0           19         2482.3         -1529         447,000         3,767,000         0.5         0.8           20         2732.3         -1529         447,500         3,767,000         0.3         0.6           21         2982.3         -1529         447,50         3,767,000         0.3         0.5           23         3482.3         -15   | 9  | -17.7   | -1529   | 444,500   | 3,767,000 | 1.0      | 2.0     |
| 12         732.3         -1529         445,250         3,767,000         1.1         2.0           13         982.3         -1529         445,500         3,767,000         0.9         1.8           14         1232.3         -1529         445,750         3,767,000         0.9         1.6           15         1482.3         -1529         446,000         3,767,000         0.8         1.5           16         1732.3         -1529         446,500         3,767,000         0.8         1.3           17         1982.3         -1529         446,500         3,767,000         0.6         1.0           18         2232.3         -1529         446,500         3,767,000         0.6         1.0           19         2482.3         -1529         447,000         3,767,000         0.6         1.0           19         2482.3         -1529         447,500         3,767,000         0.4         0.7           21         2982.3         -1529         447,500         3,767,000         0.3         0.6           22         3232.3         -1529         448,000         3,767,000         0.3         0.5           23         3482.3         -   | 10 | 232.3   | -1529   | 444,750   | 3,767,000 | 1.0      | 2.1     |
| 13         982.3         -1529         445,500         3,767,000         0.9         1.8           14         1232.3         -1529         445,750         3,767,000         0.9         1.6           15         1482.3         -1529         446,000         3,767,000         0.8         1.5           16         1732.3         -1529         446,500         3,767,000         0.8         1.3           17         1982.3         -1529         446,500         3,767,000         0.6         1.0           18         2232.3         -1529         446,500         3,767,000         0.6         1.0           19         2482.3         -1529         447,000         3,767,000         0.5         0.8           20         2732.3         -1529         447,500         3,767,000         0.4         0.7           21         2982.3         -1529         447,500         3,767,000         0.3         0.6           22         3232.3         -1529         447,50         3,767,000         0.3         0.5           23         3482.3         -1529         448,500         3,767,000         0.2         0.5           24         3732.3         -   | 11 | 482.3   | -1529   | 445,000   | 3,767,000 | 1.0      | 2.1     |
| 14         1232.3         -1529         445,750         3,767,000         0.9         1.6           15         1482.3         -1529         446,000         3,767,000         0.8         1.5           16         1732.3         -1529         446,250         3,767,000         0.8         1.3           17         1982.3         -1529         446,500         3,767,000         0.6         1.0           18         2232.3         -1529         446,750         3,767,000         0.6         1.0           19         2482.3         -1529         447,000         3,767,000         0.5         0.8           20         2732.3         -1529         447,250         3,767,000         0.4         0.7           21         2982.3         -1529         447,500         3,767,000         0.3         0.6           22         3232.3         -1529         447,500         3,767,000         0.3         0.5           23         3482.3         -1529         448,500         3,767,000         0.2         0.5           24         3732.3         -1529         448,500         3,767,000         0.2         0.4           26         4232.3 <td< td=""><td>12</td><td>732.3</td><td>-1529</td><td>445,250</td><td>3,767,000</td><td>1.1</td><td>2.0</td></td<>  | 12 | 732.3   | -1529   | 445,250   | 3,767,000 | 1.1      | 2.0     |
| 15         1482.3         -1529         446,000         3,767,000         0.8         1.5           16         1732.3         -1529         446,250         3,767,000         0.8         1.3           17         1982.3         -1529         446,500         3,767,000         0.6         1.0           18         2232.3         -1529         446,750         3,767,000         0.6         1.0           19         2482.3         -1529         447,000         3,767,000         0.5         0.8           20         2732.3         -1529         447,250         3,767,000         0.4         0.7           21         2982.3         -1529         447,500         3,767,000         0.3         0.6           22         3232.3         -1529         447,500         3,767,000         0.3         0.5           23         3482.3         -1529         448,000         3,767,000         0.3         0.5           24         3732.3         -1529         448,500         3,767,000         0.2         0.5           25         3982.3         -1529         448,500         3,767,000         0.2         0.4           26         4232.3 <td< td=""><td>13</td><td>982.3</td><td>-1529</td><td>445,500</td><td>3,767,000</td><td>0.9</td><td>1.8</td></td<>  | 13 | 982.3   | -1529   | 445,500   | 3,767,000 | 0.9      | 1.8     |
| 16         1732.3         -1529         446,250         3,767,000         0.8         1.3           17         1982.3         -1529         446,500         3,767,000         0.7         1.1           18         2232.3         -1529         446,750         3,767,000         0.6         1.0           19         2482.3         -1529         447,000         3,767,000         0.5         0.8           20         2732.3         -1529         447,500         3,767,000         0.4         0.7           21         2982.3         -1529         447,500         3,767,000         0.3         0.6           22         3232.3         -1529         447,750         3,767,000         0.3         0.5           23         3482.3         -1529         448,000         3,767,000         0.3         0.5           24         3732.3         -1529         448,500         3,767,000         0.2         0.5           25         3982.3         -1529         448,500         3,767,000         0.2         0.4           26         4232.3         -1529         448,500         3,767,000         0.2         0.4           27         4482.3 <td< td=""><td>14</td><td>1232.3</td><td>-1529</td><td>445,750</td><td>3,767,000</td><td>0.9</td><td>1.6</td></td<>   | 14 | 1232.3  | -1529   | 445,750   | 3,767,000 | 0.9      | 1.6     |
| 17         1982.3         -1529         446,500         3,767,000         0.7         1.1           18         2232.3         -1529         446,750         3,767,000         0.6         1.0           19         2482.3         -1529         447,000         3,767,000         0.5         0.8           20         2732.3         -1529         447,250         3,767,000         0.4         0.7           21         2982.3         -1529         447,500         3,767,000         0.3         0.6           22         3232.3         -1529         447,750         3,767,000         0.3         0.5           23         3482.3         -1529         448,000         3,767,000         0.3         0.5           24         3732.3         -1529         448,500         3,767,000         0.2         0.5           25         3982.3         -1529         448,500         3,767,000         0.2         0.4           26         4232.3         -1529         448,750         3,767,000         0.2         0.4           27         4482.3         -1529         449,000         3,767,250         0.5         0.9           28         -2017.7 <t< td=""><td>15</td><td>1482.3</td><td>-1529</td><td>446,000</td><td>3,767,000</td><td>0.8</td><td>1.5</td></t<>  | 15 | 1482.3  | -1529   | 446,000   | 3,767,000 | 0.8      | 1.5     |
| 18         2232.3         -1529         446,750         3,767,000         0.6         1.0           19         2482.3         -1529         447,000         3,767,000         0.5         0.8           20         2732.3         -1529         447,250         3,767,000         0.4         0.7           21         2982.3         -1529         447,500         3,767,000         0.3         0.6           22         3232.3         -1529         447,750         3,767,000         0.3         0.5           23         3482.3         -1529         448,000         3,767,000         0.3         0.5           24         3732.3         -1529         448,500         3,767,000         0.2         0.5           25         3982.3         -1529         448,500         3,767,000         0.2         0.4           26         4232.3         -1529         448,500         3,767,000         0.2         0.4           27         4482.3         -1529         449,000         3,767,000         0.2         0.4           28         -2017.7         -1279         442,500         3,767,250         0.5         0.9           29         -1767.7         <   | 16 | 1732.3  | -1529   | 446,250   | 3,767,000 | 0.8      | 1.3     |
| 19       2482.3       -1529       447,000       3,767,000       0.5       0.8         20       2732.3       -1529       447,250       3,767,000       0.4       0.7         21       2982.3       -1529       447,500       3,767,000       0.3       0.6         22       3232.3       -1529       447,750       3,767,000       0.3       0.5         23       3482.3       -1529       448,000       3,767,000       0.2       0.5         24       3732.3       -1529       448,500       3,767,000       0.2       0.5         25       3982.3       -1529       448,500       3,767,000       0.2       0.4         26       4232.3       -1529       448,750       3,767,000       0.2       0.4         27       4482.3       -1529       449,000       3,767,000       0.2       0.4         28       -2017.7       -1279       442,500       3,767,250       0.5       0.9         29       -1767.7       -1279       443,000       3,767,250       0.5       1.0         30       -1517.7       -1279       443,000       3,767,250       0.6       1.2         31       -1  | 17 | 1982.3  | -1529   | 446,500   | 3,767,000 | 0.7      | 1.1     |
| 20         2732.3         -1529         447,250         3,767,000         0.4         0.7           21         2982.3         -1529         447,500         3,767,000         0.3         0.6           22         3232.3         -1529         447,750         3,767,000         0.3         0.5           23         3482.3         -1529         448,000         3,767,000         0.2         0.5           24         3732.3         -1529         448,500         3,767,000         0.2         0.5           25         3982.3         -1529         448,500         3,767,000         0.2         0.4           26         4232.3         -1529         448,750         3,767,000         0.2         0.4           26         4232.3         -1529         448,750         3,767,000         0.2         0.4           27         4482.3         -1529         449,000         3,767,000         0.2         0.4           28         -2017.7         -1279         442,500         3,767,250         0.5         0.9           29         -1767.7         -1279         443,500         3,767,250         0.5         1.0           30         -1517.7  | 18 | 2232.3  | -1529   | 446,750   | 3,767,000 | 0.6      | 1.0     |
| 21         2982.3         -1529         447,500         3,767,000         0.3         0.6           22         3232.3         -1529         447,750         3,767,000         0.3         0.5           23         3482.3         -1529         448,000         3,767,000         0.2         0.5           24         3732.3         -1529         448,500         3,767,000         0.2         0.4           25         3982.3         -1529         448,500         3,767,000         0.2         0.4           26         4232.3         -1529         448,750         3,767,000         0.2         0.4           27         4482.3         -1529         449,000         3,767,000         0.2         0.4           28         -2017.7         -1279         442,500         3,767,250         0.5         0.9           29         -1767.7         -1279         442,750         3,767,250         0.5         0.9           30         -1517.7         -1279         443,000         3,767,250         0.5         1.0           31         -1267.7         -1279         443,500         3,767,250         0.8         1.6           33         -767.7   | 19 | 2482.3  | -1529   | 447,000   | 3,767,000 | 0.5      | 0.8     |
| 22       3232.3       -1529       447,750       3,767,000       0.3       0.5         23       3482.3       -1529       448,000       3,767,000       0.3       0.5         24       3732.3       -1529       448,250       3,767,000       0.2       0.5         25       3982.3       -1529       448,750       3,767,000       0.2       0.4         26       4232.3       -1529       449,000       3,767,000       0.2       0.4         27       4482.3       -1529       449,000       3,767,000       0.2       0.4         28       -2017.7       -1279       442,500       3,767,250       0.5       0.9         29       -1767.7       -1279       442,750       3,767,250       0.5       1.0         30       -1517.7       -1279       443,000       3,767,250       0.6       1.2         31       -1267.7       -1279       443,500       3,767,250       0.8       1.6         33       -767.7       -1279       443,500       3,767,250       0.9       1.8         34       -517.7       -1279       444,500       3,767,250       1.0       2.0         35       -  | 20 | 2732.3  | -1529   | 447,250   | 3,767,000 | 0.4      | 0.7     |
| 23       3482.3       -1529       448,000       3,767,000       0.3       0.5         24       3732.3       -1529       448,250       3,767,000       0.2       0.5         25       3982.3       -1529       448,500       3,767,000       0.2       0.4         26       4232.3       -1529       448,750       3,767,000       0.2       0.4         27       4482.3       -1529       449,000       3,767,000       0.2       0.4         28       -2017.7       -1279       442,500       3,767,250       0.5       0.9         29       -1767.7       -1279       442,750       3,767,250       0.5       1.0         30       -1517.7       -1279       443,000       3,767,250       0.6       1.2         31       -1267.7       -1279       443,500       3,767,250       0.8       1.6         32       -1017.7       -1279       443,500       3,767,250       0.8       1.6         33       -767.7       -1279       444,500       3,767,250       0.9       1.8         34       -517.7       -1279       444,500       3,767,250       1.0       2.0         35   | 21 | 2982.3  | -1529   | 447,500   | 3,767,000 | 0.3      | 0.6     |
| 24       3732.3       -1529       448,250       3,767,000       0.2       0.5         25       3982.3       -1529       448,500       3,767,000       0.2       0.4         26       4232.3       -1529       448,750       3,767,000       0.2       0.4         27       4482.3       -1529       449,000       3,767,250       0.5       0.9         28       -2017.7       -1279       442,500       3,767,250       0.5       0.9         29       -1767.7       -1279       442,750       3,767,250       0.5       1.0         30       -1517.7       -1279       443,000       3,767,250       0.6       1.2         31       -1267.7       -1279       443,250       3,767,250       0.6       1.2         31       -1267.7       -1279       443,500       3,767,250       0.8       1.6         33       -767.7       -1279       443,750       3,767,250       0.9       1.8         34       -517.7       -1279       444,000       3,767,250       1.0       2.0         35       -267.7       -1279       444,500       3,767,250       1.1       2.2         36   | 22 | 3232.3  | -1529   | 447,750   | 3,767,000 | 0.3      | 0.5     |
| 25         3982.3         -1529         448,500         3,767,000         0.2         0.4           26         4232.3         -1529         448,750         3,767,000         0.2         0.4           27         4482.3         -1529         449,000         3,767,000         0.2         0.4           28         -2017.7         -1279         442,500         3,767,250         0.5         0.9           29         -1767.7         -1279         442,750         3,767,250         0.5         1.0           30         -1517.7         -1279         443,000         3,767,250         0.6         1.2           31         -1267.7         -1279         443,500         3,767,250         0.7         1.4           32         -1017.7         -1279         443,750         3,767,250         0.8         1.6           33         -767.7         -1279         443,750         3,767,250         0.9         1.8           34         -517.7         -1279         444,000         3,767,250         1.0         2.0           35         -267.7         -1279         444,500         3,767,250         1.2         2.4           37         232.3   | 23 | 3482.3  | -1529   | 448,000   | 3,767,000 | 0.3      | 0.5     |
| 26       4232.3       -1529       448,750       3,767,000       0.2       0.4         27       4482.3       -1529       449,000       3,767,000       0.2       0.4         28       -2017.7       -1279       442,500       3,767,250       0.5       0.9         29       -1767.7       -1279       442,750       3,767,250       0.5       1.0         30       -1517.7       -1279       443,000       3,767,250       0.6       1.2         31       -1267.7       -1279       443,250       3,767,250       0.7       1.4         32       -1017.7       -1279       443,500       3,767,250       0.8       1.6         33       -767.7       -1279       443,750       3,767,250       0.9       1.8         34       -517.7       -1279       444,000       3,767,250       1.0       2.0         35       -267.7       -1279       444,500       3,767,250       1.1       2.2         36       -17.7       -1279       444,500       3,767,250       1.2       2.4         37       232.3       -1279       445,000       3,767,250       1.3       2.6         39       73  | 24 | 3732.3  | -1529   | 448,250   | 3,767,000 | 0.2      | 0.5     |
| 27       4482.3       -1529       449,000       3,767,000       0.2       0.4         28       -2017.7       -1279       442,500       3,767,250       0.5       0.9         29       -1767.7       -1279       442,750       3,767,250       0.5       1.0         30       -1517.7       -1279       443,000       3,767,250       0.6       1.2         31       -1267.7       -1279       443,500       3,767,250       0.7       1.4         32       -1017.7       -1279       443,500       3,767,250       0.8       1.6         33       -767.7       -1279       443,750       3,767,250       0.9       1.8         34       -517.7       -1279       444,000       3,767,250       1.0       2.0         35       -267.7       -1279       444,500       3,767,250       1.1       2.2         36       -17.7       -1279       444,500       3,767,250       1.2       2.4         37       232.3       -1279       444,500       3,767,250       1.2       2.5         38       482.3       -1279       445,000       3,767,250       1.3       2.6         40       982  | 25 | 3982.3  | -1529   | 448,500   | 3,767,000 | 0.2      | 0.4     |
| 28         -2017.7         -1279         442,500         3,767,250         0.5         0.9           29         -1767.7         -1279         442,750         3,767,250         0.5         1.0           30         -1517.7         -1279         443,000         3,767,250         0.6         1.2           31         -1267.7         -1279         443,250         3,767,250         0.7         1.4           32         -1017.7         -1279         443,500         3,767,250         0.8         1.6           33         -767.7         -1279         443,750         3,767,250         0.9         1.8           34         -517.7         -1279         444,000         3,767,250         1.0         2.0           35         -267.7         -1279         444,500         3,767,250         1.1         2.2           36         -17.7         -1279         444,500         3,767,250         1.2         2.4           37         232.3         -1279         445,000         3,767,250         1.2         2.5           38         482.3         -1279         445,000         3,767,250         1.3         2.6           40         982.3 <t< td=""><td>26</td><td>4232.3</td><td>-1529</td><td>448,750</td><td>3,767,000</td><td>0.2</td><td>0.4</td></t<>  | 26 | 4232.3  | -1529   | 448,750   | 3,767,000 | 0.2      | 0.4     |
| 29       -1767.7       -1279       442,750       3,767,250       0.5       1.0         30       -1517.7       -1279       443,000       3,767,250       0.6       1.2         31       -1267.7       -1279       443,500       3,767,250       0.7       1.4         32       -1017.7       -1279       443,500       3,767,250       0.8       1.6         33       -767.7       -1279       443,750       3,767,250       0.9       1.8         34       -517.7       -1279       444,000       3,767,250       1.0       2.0         35       -267.7       -1279       444,250       3,767,250       1.1       2.2         36       -17.7       -1279       444,500       3,767,250       1.2       2.4         37       232.3       -1279       444,750       3,767,250       1.2       2.5         38       482.3       -1279       445,000       3,767,250       1.3       2.6         39       732.3       -1279       445,250       3,767,250       1.3       2.6         40       982.3       -1279       445,500       3,767,250       1.2       2.4         41       1232.3  | 27 | 4482.3  | -1529   | 449,000   | 3,767,000 | 0.2      | 0.4     |
| 30         -1517.7         -1279         443,000         3,767,250         0.6         1.2           31         -1267.7         -1279         443,250         3,767,250         0.7         1.4           32         -1017.7         -1279         443,500         3,767,250         0.8         1.6           33         -767.7         -1279         443,750         3,767,250         0.9         1.8           34         -517.7         -1279         444,000         3,767,250         1.0         2.0           35         -267.7         -1279         444,250         3,767,250         1.1         2.2           36         -17.7         -1279         444,500         3,767,250         1.2         2.4           37         232.3         -1279         444,750         3,767,250         1.2         2.5           38         482.3         -1279         445,000         3,767,250         1.3         2.6           39         732.3         -1279         445,250         3,767,250         1.3         2.6           40         982.3         -1279         445,500         3,767,250         1.2         2.4           41         1232.3         -   | 28 | -2017.7 | -1279   | 442,500   | 3,767,250 | 0.5      | 0.9     |
| 31         -1267.7         -1279         443,250         3,767,250         0.7         1.4           32         -1017.7         -1279         443,500         3,767,250         0.8         1.6           33         -767.7         -1279         443,750         3,767,250         0.9         1.8           34         -517.7         -1279         444,000         3,767,250         1.0         2.0           35         -267.7         -1279         444,250         3,767,250         1.1         2.2           36         -17.7         -1279         444,500         3,767,250         1.2         2.4           37         232.3         -1279         444,750         3,767,250         1.2         2.5           38         482.3         -1279         445,000         3,767,250         1.3         2.6           39         732.3         -1279         445,250         3,767,250         1.3         2.6           40         982.3         -1279         445,500         3,767,250         1.2         2.4           41         1232.3         -1279         445,750         3,767,250         1.1         2.1           42         1482.3         -1   | 29 | -1767.7 | -1279   | 442,750   | 3,767,250 | 0.5      | 1.0     |
| 32       -1017.7       -1279       443,500       3,767,250       0.8       1.6         33       -767.7       -1279       443,750       3,767,250       0.9       1.8         34       -517.7       -1279       444,000       3,767,250       1.0       2.0         35       -267.7       -1279       444,250       3,767,250       1.1       2.2         36       -17.7       -1279       444,500       3,767,250       1.2       2.4         37       232.3       -1279       444,750       3,767,250       1.2       2.5         38       482.3       -1279       445,000       3,767,250       1.3       2.6         39       732.3       -1279       445,250       3,767,250       1.3       2.6         40       982.3       -1279       445,500       3,767,250       1.2       2.4         41       1232.3       -1279       445,750       3,767,250       1.1       2.1         42       1482.3       -1279       446,000       3,767,250       1.0       1.8   | 30 | -1517.7 | -1279   | 443,000   | 3,767,250 | 0.6      | 1.2     |
| 33       -767.7       -1279       443,750       3,767,250       0.9       1.8         34       -517.7       -1279       444,000       3,767,250       1.0       2.0         35       -267.7       -1279       444,250       3,767,250       1.1       2.2         36       -17.7       -1279       444,500       3,767,250       1.2       2.4         37       232.3       -1279       444,750       3,767,250       1.2       2.5         38       482.3       -1279       445,000       3,767,250       1.3       2.6         39       732.3       -1279       445,250       3,767,250       1.3       2.6         40       982.3       -1279       445,500       3,767,250       1.2       2.4         41       1232.3       -1279       445,750       3,767,250       1.1       2.1         42       1482.3       -1279       446,000       3,767,250       1.0       1.8  | 31 | -1267.7 | -1279   | 443,250   | 3,767,250 | 0.7      | 1.4     |
| 34     -517.7     -1279     444,000     3,767,250     1.0     2.0       35     -267.7     -1279     444,250     3,767,250     1.1     2.2       36     -17.7     -1279     444,500     3,767,250     1.2     2.4       37     232.3     -1279     444,750     3,767,250     1.2     2.5       38     482.3     -1279     445,000     3,767,250     1.3     2.6       39     732.3     -1279     445,250     3,767,250     1.3     2.6       40     982.3     -1279     445,500     3,767,250     1.2     2.4       41     1232.3     -1279     445,750     3,767,250     1.1     2.1       42     1482.3     -1279     446,000     3,767,250     1.0     1.8  | 32 | -1017.7 | -1279   | 443,500   | 3,767,250 | 0.8      | 1.6     |
| 35         -267.7         -1279         444,250         3,767,250         1.1         2.2           36         -17.7         -1279         444,500         3,767,250         1.2         2.4           37         232.3         -1279         444,750         3,767,250         1.2         2.5           38         482.3         -1279         445,000         3,767,250         1.3         2.6           39         732.3         -1279         445,250         3,767,250         1.3         2.6           40         982.3         -1279         445,500         3,767,250         1.2         2.4           41         1232.3         -1279         445,750         3,767,250         1.1         2.1           42         1482.3         -1279         446,000         3,767,250         1.0         1.8  | 33 | -767.7  | -1279   | 443,750   | 3,767,250 | 0.9      | 1.8     |
| 36     -17.7     -1279     444,500     3,767,250     1.2     2.4       37     232.3     -1279     444,750     3,767,250     1.2     2.5       38     482.3     -1279     445,000     3,767,250     1.3     2.6       39     732.3     -1279     445,250     3,767,250     1.3     2.6       40     982.3     -1279     445,500     3,767,250     1.2     2.4       41     1232.3     -1279     445,750     3,767,250     1.1     2.1       42     1482.3     -1279     446,000     3,767,250     1.0     1.8  | 34 | -517.7  | -1279   | 444,000   | 3,767,250 | 1.0      | 2.0     |
| 37     232.3     -1279     444,750     3,767,250     1.2     2.5       38     482.3     -1279     445,000     3,767,250     1.3     2.6       39     732.3     -1279     445,250     3,767,250     1.3     2.6       40     982.3     -1279     445,500     3,767,250     1.2     2.4       41     1232.3     -1279     445,750     3,767,250     1.1     2.1       42     1482.3     -1279     446,000     3,767,250     1.0     1.8   | 35 | -267.7  | -1279   | 444,250   | 3,767,250 | 1.1      | 2.2     |
| 38     482.3     -1279     445,000     3,767,250     1.3     2.6       39     732.3     -1279     445,250     3,767,250     1.3     2.6       40     982.3     -1279     445,500     3,767,250     1.2     2.4       41     1232.3     -1279     445,750     3,767,250     1.1     2.1       42     1482.3     -1279     446,000     3,767,250     1.0     1.8  | 36 | -17.7   | -1279   | 444,500   | 3,767,250 | 1.2      | 2.4     |
| 39     732.3     -1279     445,250     3,767,250     1.3     2.6       40     982.3     -1279     445,500     3,767,250     1.2     2.4       41     1232.3     -1279     445,750     3,767,250     1.1     2.1       42     1482.3     -1279     446,000     3,767,250     1.0     1.8   | 37 | 232.3   | -1279   | 444,750   | 3,767,250 | 1.2      | 2.5     |
| 40     982.3     -1279     445,500     3,767,250     1.2     2.4       41     1232.3     -1279     445,750     3,767,250     1.1     2.1       42     1482.3     -1279     446,000     3,767,250     1.0     1.8  | 38 | 482.3   | -1279   | 445,000   | 3,767,250 | 1.3      | 2.6     |
| 41     1232.3     -1279     445,750     3,767,250     1.1     2.1       42     1482.3     -1279     446,000     3,767,250     1.0     1.8   | 39 | 732.3   | -1279   | 445,250   | 3,767,250 | 1.3      | 2.6     |
| 42 1482.3 -1279 446,000 3,767,250 1.0 1.8   | 40 | 982.3   | -1279   | 445,500   | 3,767,250 | 1.2      | 2.4     |
|   | 41 | 1232.3  | -1279   | 445,750   | 3,767,250 | 1.1      | 2.1     |
| 43 1732.3 -1279 446,250 3,767,250 0.9 1.6   | 42 | 1482.3  | -1279   | 446,000   | 3,767,250 | 1.0      | 1.8     |
| ,   | 43 | 1732.3  | -1279   | 446,250   | 3,767,250 | 0.9      | 1.6     |

| 44 | 1982.3  | -1279 | 446,500 | 3,767,250 | 0.8 | 1.4 |
|----|---------|-------|---------|-----------|-----|-----|
| 45 | 2232.3  | -1279 | 446,750 | 3,767,250 | 0.7 | 1.1 |
| 46 | 2482.3  | -1279 | 447,000 | 3,767,250 | 0.5 | 0.9 |
| 47 | 2732.3  | -1279 | 447,250 | 3,767,250 | 0.4 | 0.8 |
| 48 | 2982.3  | -1279 | 447,500 | 3,767,250 | 0.4 | 0.7 |
| 49 | 3232.3  | -1279 | 447,750 | 3,767,250 | 0.3 | 0.6 |
| 50 | 3482.3  | -1279 | 448,000 | 3,767,250 | 0.3 | 0.6 |
| 51 | 3732.3  | -1279 | 448,250 | 3,767,250 | 0.3 | 0.5 |
| 52 | 3982.3  | -1279 | 448,500 | 3,767,250 | 0.3 | 0.5 |
| 53 | 4232.3  | -1279 | 448,750 | 3,767,250 | 0.3 | 0.5 |
| 54 | 4482.3  | -1279 | 449,000 | 3,767,250 | 0.2 | 0.4 |
| 55 | -2017.7 | -1029 | 442,500 | 3,767,500 | 0.5 | 1.0 |
| 56 | -1767.7 | -1029 | 442,750 | 3,767,500 | 0.5 | 1.1 |
| 57 | -1517.7 | -1029 | 443,000 | 3,767,500 | 0.6 | 1.3 |
| 58 | -1267.7 | -1029 | 443,250 | 3,767,500 | 0.8 | 1.5 |
| 59 | -1017.7 | -1029 | 443,500 | 3,767,500 | 0.9 | 1.7 |
| 60 | -767.7  | -1029 | 443,750 | 3,767,500 | 1.1 | 2.0 |
| 61 | -517.7  | -1029 | 444,000 | 3,767,500 | 1.2 | 2.3 |
| 62 | -267.7  | -1029 | 444,250 | 3,767,500 | 1.3 | 2.6 |
| 63 | -17.7   | -1029 | 444,500 | 3,767,500 | 1.4 | 2.9 |
| 64 | 232.3   | -1029 | 444,750 | 3,767,500 | 1.5 | 3.0 |
| 65 | 482.3   | -1029 | 445,000 | 3,767,500 | 1.6 | 3.2 |
| 66 | 732.3   | -1029 | 445,250 | 3,767,500 | 1.8 | 3.4 |
| 67 | 982.3   | -1029 | 445,500 | 3,767,500 | 1.7 | 3.3 |
| 68 | 1232.3  | -1029 | 445,750 | 3,767,500 | 1.5 | 2.9 |
| 69 | 1482.3  | -1029 | 446,000 | 3,767,500 | 1.4 | 2.4 |
| 70 | 1732.3  | -1029 | 446,250 | 3,767,500 | 1.2 | 2.0 |
| 71 | 1982.3  | -1029 | 446,500 | 3,767,500 | 1.0 | 1.6 |
| 72 | 2232.3  | -1029 | 446,750 | 3,767,500 | 0.8 | 1.3 |
| 73 | 2482.3  | -1029 | 447,000 | 3,767,500 | 0.6 | 1.0 |
| 74 | 2732.3  | -1029 | 447,250 | 3,767,500 | 0.5 | 0.9 |
| 75 | 2982.3  | -1029 | 447,500 | 3,767,500 | 0.4 | 0.8 |
| 76 | 3232.3  | -1029 | 447,750 | 3,767,500 | 0.4 | 0.7 |
| 77 | 3482.3  | -1029 | 448,000 | 3,767,500 | 0.4 | 0.7 |
| 78 | 3732.3  | -1029 | 448,250 | 3,767,500 | 0.4 | 0.6 |
| 79 | 3982.3  | -1029 | 448,500 | 3,767,500 | 0.4 | 0.6 |
| 80 | 4232.3  | -1029 | 448,750 | 3,767,500 | 0.3 | 0.5 |
| 81 | 4482.3  | -1029 | 449,000 | 3,767,500 | 0.3 | 0.5 |
| 82 | -3017.7 | -779  | 441,500 | 3,767,750 | 0.3 | 0.5 |
| 83 | -2767.7 | -779  | 441,750 | 3,767,750 | 0.3 | 0.6 |
| 84 | -2517.7 | -779  | 442,000 | 3,767,750 | 0.4 | 0.8 |
| 85 | -2267.7 | -779  | 442,250 | 3,767,750 | 0.5 | 0.9 |
| 86 | -2017.7 | -779  | 442,500 | 3,767,750 | 0.6 | 1.0 |
| 87 | -1767.7 | -779  | 442,750 | 3,767,750 | 0.6 | 1.2 |
| 88 | -1517.7 | -779  | 443,000 | 3,767,750 | 0.7 | 1.4 |

| 89  | -1267.7 | -779 | 443,250 | 3,767,750 | 0.9 | 1.6 |
|-----|---------|------|---------|-----------|-----|-----|
| 90  | -1017.7 | -779 | 443,500 | 3,767,750 | 1.1 | 2.0 |
| 91  | -767.7  | -779 | 443,750 | 3,767,750 | 1.3 | 2.4 |
| 92  | -517.7  | -779 | 444,000 | 3,767,750 | 1.5 | 2.8 |
| 93  | 732.3   | -779 | 445,250 | 3,767,750 | 2.3 | 4.4 |
| 94  | 982.3   | -779 | 445,500 | 3,767,750 | 2.4 | 4.5 |
| 95  | 1232.3  | -779 | 445,750 | 3,767,750 | 2.2 | 4.3 |
| 96  | 1482.3  | -779 | 446,000 | 3,767,750 | 1.9 | 3.5 |
| 97  | 1732.3  | -779 | 446,250 | 3,767,750 | 1.6 | 2.7 |
| 98  | 1982.3  | -779 | 446,500 | 3,767,750 | 1.2 | 2.0 |
| 99  | 2232.3  | -779 | 446,750 | 3,767,750 | 0.9 | 1.5 |
| 100 | 2482.3  | -779 | 447,000 | 3,767,750 | 0.8 | 1.3 |
| 101 | 2732.3  | -779 | 447,250 | 3,767,750 | 0.6 | 1.1 |
| 102 | 2982.3  | -779 | 447,500 | 3,767,750 | 0.6 | 1.0 |
| 103 | 3732.3  | -779 | 448,250 | 3,767,750 | 0.5 | 0.7 |
| 104 | 3982.3  | -779 | 448,500 | 3,767,750 | 0.5 | 0.7 |
| 105 | 4232.3  | -779 | 448,750 | 3,767,750 | 0.4 | 0.6 |
| 106 | 4482.3  | -779 | 449,000 | 3,767,750 | 0.4 | 0.6 |
| 107 | -3517.7 | -529 | 441,000 | 3,768,000 | 0.2 | 0.4 |
| 108 | -3267.7 | -529 | 441,250 | 3,768,000 | 0.3 | 0.4 |
| 109 | -3017.7 | -529 | 441,500 | 3,768,000 | 0.3 | 0.5 |
| 110 | -2767.7 | -529 | 441,750 | 3,768,000 | 0.3 | 0.6 |
| 111 | -2517.7 | -529 | 442,000 | 3,768,000 | 0.4 | 0.7 |
| 112 | -2267.7 | -529 | 442,250 | 3,768,000 | 0.5 | 0.9 |
| 113 | -2017.7 | -529 | 442,500 | 3,768,000 | 0.6 | 1.1 |
| 114 | -1767.7 | -529 | 442,750 | 3,768,000 | 0.8 | 1.3 |
| 115 | -1517.7 | -529 | 443,000 | 3,768,000 | 0.9 | 1.6 |
| 116 | -1267.7 | -529 | 443,250 | 3,768,000 | 1.1 | 1.9 |
| 117 | 732.3   | -529 | 445,250 | 3,768,000 | 3.0 | 5.8 |
| 118 | 982.3   | -529 | 445,500 | 3,768,000 | 3.2 | 6.1 |
| 119 | 1232.3  | -529 | 445,750 | 3,768,000 | 3.2 | 6.2 |
| 120 | 1482.3  | -529 | 446,000 | 3,768,000 | 3.0 | 5.7 |
| 121 | 1732.3  | -529 | 446,250 | 3,768,000 | 2.2 | 3.9 |
| 122 | 1982.3  | -529 | 446,500 | 3,768,000 | 1.5 | 2.7 |
| 123 | 2232.3  | -529 | 446,750 | 3,768,000 | 1.1 | 2.0 |
| 124 | 2482.3  | -529 | 447,000 | 3,768,000 | 1.0 | 1.6 |
| 125 | 2732.3  | -529 | 447,250 | 3,768,000 | 0.9 | 1.4 |
| 126 | 3482.3  | -529 | 448,000 | 3,768,000 | 0.6 | 1.0 |
| 127 | 3732.3  | -529 | 448,250 | 3,768,000 | 0.6 | 0.9 |
| 128 | 3982.3  | -529 | 448,500 | 3,768,000 | 0.5 | 0.8 |
| 129 | 4232.3  | -529 | 448,750 | 3,768,000 | 0.5 | 0.7 |
| 130 | 4482.3  | -529 | 449,000 | 3,768,000 | 0.4 | 0.7 |
| 131 | -3517.7 | -279 | 441,000 | 3,768,250 | 0.2 | 0.4 |
| 132 | -3267.7 | -279 | 441,250 | 3,768,250 | 0.3 | 0.4 |
| 133 | -3017.7 | -279 | 441,500 | 3,768,250 | 0.3 | 0.5 |

| 134 | -2767.7 | -279 | 441,750 | 3,768,250 | 0.4 | 0.6 |
|-----|---------|------|---------|-----------|-----|-----|
| 135 | -2517.7 | -279 | 442,000 | 3,768,250 | 0.4 | 0.7 |
| 136 | -2267.7 | -279 | 442,250 | 3,768,250 | 0.6 | 1.0 |
| 137 | -2017.7 | -279 | 442,500 | 3,768,250 | 0.7 | 1.2 |
| 138 | 3482.3  | -279 | 448,000 | 3,768,250 | 0.9 | 1.3 |
| 139 | 3732.3  | -279 | 448,250 | 3,768,250 | 0.8 | 1.2 |
| 140 | 3982.3  | -279 | 448,500 | 3,768,250 | 0.7 | 1.0 |
| 141 | 4232.3  | -279 | 448,750 | 3,768,250 | 0.6 | 0.9 |
| 142 | 4482.3  | -279 | 449,000 | 3,768,250 | 0.6 | 0.8 |
| 143 | -3517.7 | -29  | 441,000 | 3,768,500 | 0.3 | 0.4 |
| 144 | -3267.7 | -29  | 441,250 | 3,768,500 | 0.3 | 0.4 |
| 145 | -3017.7 | -29  | 441,500 | 3,768,500 | 0.3 | 0.5 |
| 146 | -2767.7 | -29  | 441,750 | 3,768,500 | 0.4 | 0.5 |
| 147 | -2517.7 | -29  | 442,000 | 3,768,500 | 0.4 | 0.7 |
| 148 | 3482.3  | -29  | 448,000 | 3,768,500 | 1.3 | 1.9 |
| 149 | 3732.3  | -29  | 448,250 | 3,768,500 | 1.1 | 1.6 |
| 150 | 3982.3  | -29  | 448,500 | 3,768,500 | 0.9 | 1.4 |
| 151 | 4232.3  | -29  | 448,750 | 3,768,500 | 0.8 | 1.2 |
| 152 | 4482.3  | -29  | 449,000 | 3,768,500 | 0.7 | 1.1 |
| 153 | -3517.7 | 221  | 441,000 | 3,768,750 | 0.2 | 0.4 |
| 154 | -3267.7 | 221  | 441,250 | 3,768,750 | 0.2 | 0.4 |
| 155 | -3017.7 | 221  | 441,500 | 3,768,750 | 0.3 | 0.4 |
| 156 | 3482.3  | 221  | 448,000 | 3,768,750 | 1.7 | 2.6 |
| 157 | 3732.3  | 221  | 448,250 | 3,768,750 | 1.4 | 2.2 |
| 158 | 3982.3  | 221  | 448,500 | 3,768,750 | 1.2 | 1.8 |
| 159 | 4232.3  | 221  | 448,750 | 3,768,750 | 1.0 | 1.6 |
| 160 | 4482.3  | 221  | 449,000 | 3,768,750 | 0.9 | 1.4 |
| 161 | -3517.7 | 471  | 441,000 | 3,769,000 | 0.2 | 0.3 |
| 162 | -3267.7 | 471  | 441,250 | 3,769,000 | 0.2 | 0.4 |
| 163 | -3017.7 | 471  | 441,500 | 3,769,000 | 0.2 | 0.4 |
| 164 | -2767.7 | 471  | 441,750 | 3,769,000 | 0.2 | 0.5 |
| 165 | -2517.7 | 471  | 442,000 | 3,769,000 | 0.3 | 0.5 |
| 166 | -2267.7 | 471  | 442,250 | 3,769,000 | 0.3 | 0.6 |
| 167 | 3232.3  | 471  | 447,750 | 3,769,000 | 2.3 | 3.7 |
| 168 | 3482.3  | 471  | 448,000 | 3,769,000 | 1.9 | 3.1 |
| 169 | 3732.3  | 471  | 448,250 | 3,769,000 | 1.6 | 2.6 |
| 170 | 3982.3  | 471  | 448,500 | 3,769,000 | 1.4 | 2.2 |
| 171 | 4232.3  | 471  | 448,750 | 3,769,000 | 1.2 | 1.9 |
| 172 | 4482.3  | 471  | 449,000 | 3,769,000 | 1.0 | 1.6 |
| 173 | -3517.7 | 721  | 441,000 | 3,769,250 | 0.2 | 0.3 |
| 174 | -3267.7 | 721  | 441,250 | 3,769,250 | 0.2 | 0.3 |
| 175 | -3017.7 | 721  | 441,500 | 3,769,250 | 0.2 | 0.4 |
| 176 | -2767.7 | 721  | 441,750 | 3,769,250 | 0.2 | 0.4 |
| 177 | -2517.7 | 721  | 442,000 | 3,769,250 | 0.2 | 0.4 |
| 178 | -2267.7 | 721  | 442,250 | 3,769,250 | 0.2 | 0.5 |

| 179 | 2482.3  | 721  | 447,000 | 3,769,250 | 2.6 | 4.3 |
|-----|---------|------|---------|-----------|-----|-----|
| 180 | 2732.3  | 721  | 447,250 | 3,769,250 | 2.5 | 4.1 |
| 181 | 2982.3  | 721  | 447,500 | 3,769,250 | 2.3 | 3.8 |
| 182 | 3232.3  | 721  | 447,750 | 3,769,250 | 2.1 | 3.5 |
| 183 | 3482.3  | 721  | 448,000 | 3,769,250 | 1.9 | 3.1 |
| 184 | 3732.3  | 721  | 448,250 | 3,769,250 | 1.7 | 2.7 |
| 185 | 3982.3  | 721  | 448,500 | 3,769,250 | 1.5 | 2.3 |
| 186 | 4232.3  | 721  | 448,750 | 3,769,250 | 1.3 | 2.0 |
| 187 | 4482.3  | 721  | 449,000 | 3,769,250 | 1.1 | 1.8 |
| 188 | -3267.7 | 971  | 441,250 | 3,769,500 | 0.2 | 0.3 |
| 189 | -3017.7 | 971  | 441,500 | 3,769,500 | 0.2 | 0.3 |
| 190 | -2767.7 | 971  | 441,750 | 3,769,500 | 0.2 | 0.4 |
| 191 | -2517.7 | 971  | 442,000 | 3,769,500 | 0.2 | 0.4 |
| 192 | -2267.7 | 971  | 442,250 | 3,769,500 | 0.2 | 0.4 |
| 193 | -2017.7 | 971  | 442,500 | 3,769,500 | 0.2 | 0.5 |
| 194 | -1767.7 | 971  | 442,750 | 3,769,500 | 0.2 | 0.5 |
| 195 | -1517.7 | 971  | 443,000 | 3,769,500 | 0.3 | 0.6 |
| 196 | -1267.7 | 971  | 443,250 | 3,769,500 | 0.3 | 0.6 |
| 197 | -1017.7 | 971  | 443,500 | 3,769,500 | 0.4 | 0.7 |
| 198 | -767.7  | 971  | 443,750 | 3,769,500 | 0.5 | 0.8 |
| 199 | -517.7  | 971  | 444,000 | 3,769,500 | 0.5 | 0.9 |
| 200 | -267.7  | 971  | 444,250 | 3,769,500 | 0.6 | 1.1 |
| 201 | -17.7   | 971  | 444,500 | 3,769,500 | 0.7 | 1.2 |
| 202 | 232.3   | 971  | 444,750 | 3,769,500 | 0.8 | 1.3 |
| 203 | 482.3   | 971  | 445,000 | 3,769,500 | 0.8 | 1.5 |
| 204 | 732.3   | 971  | 445,250 | 3,769,500 | 0.9 | 1.6 |
| 205 | 982.3   | 971  | 445,500 | 3,769,500 | 1.0 | 1.8 |
| 206 | 1232.3  | 971  | 445,750 | 3,769,500 | 1.1 | 2.0 |
| 207 | 1482.3  | 971  | 446,000 | 3,769,500 | 1.2 | 2.2 |
| 208 | 1732.3  | 971  | 446,250 | 3,769,500 | 1.3 | 2.4 |
| 209 | 1982.3  | 971  | 446,500 | 3,769,500 | 1.5 | 2.6 |
| 210 | 2232.3  | 971  | 446,750 | 3,769,500 | 1.6 | 2.8 |
| 211 | 2482.3  | 971  | 447,000 | 3,769,500 | 1.8 | 3.0 |
| 212 | 2732.3  | 971  | 447,250 | 3,769,500 | 1.8 | 3.0 |
| 213 | 2982.3  | 971  | 447,500 | 3,769,500 | 1.8 | 3.0 |
| 214 | 3232.3  | 971  | 447,750 | 3,769,500 | 1.8 | 2.9 |
| 215 | 3482.3  | 971  | 448,000 | 3,769,500 | 1.7 | 2.7 |
| 216 | 3732.3  | 971  | 448,250 | 3,769,500 | 1.5 | 2.5 |
| 217 | -3267.7 | 1221 | 441,250 | 3,769,750 | 0.1 | 0.3 |
| 218 | -3017.7 | 1221 | 441,500 | 3,769,750 | 0.1 | 0.3 |
| 219 | -2767.7 | 1221 | 441,750 | 3,769,750 | 0.1 | 0.3 |
| 220 | -2517.7 | 1221 | 442,000 | 3,769,750 | 0.2 | 0.4 |
| 221 | -2267.7 | 1221 | 442,250 | 3,769,750 | 0.2 | 0.4 |
| 222 | -2017.7 | 1221 | 442,500 | 3,769,750 | 0.2 | 0.4 |
| 223 | -1767.7 | 1221 | 442,750 | 3,769,750 | 0.2 | 0.4 |

| 224 | -1517.7  | 1221   | 443,000 | 3,769,750 | 0.2 | 0.5 |
|-----|----------|--------|---------|-----------|-----|-----|
| 225 | -1267.7  | 1221   | 443,250 | 3,769,750 | 0.3 | 0.5 |
| 226 | -1017.7  | 1221   | 443,500 | 3,769,750 | 0.3 | 0.6 |
| 227 | -767.7   | 1221   | 443,750 | 3,769,750 | 0.4 | 0.7 |
| 228 | -517.7   | 1221   | 444,000 | 3,769,750 | 0.4 | 0.7 |
| 229 | -267.7   | 1221   | 444,250 | 3,769,750 | 0.5 | 0.8 |
| 230 | -17.7    | 1221   | 444,500 | 3,769,750 | 0.5 | 0.9 |
| 231 | 232.3    | 1221   | 444,750 | 3,769,750 | 0.6 | 1.0 |
| 232 | 482.3    | 1221   | 445,000 | 3,769,750 | 0.6 | 1.1 |
| 233 | 732.3    | 1221   | 445,250 | 3,769,750 | 0.7 | 1.2 |
| 234 | 982.3    | 1221   | 445,500 | 3,769,750 | 0.7 | 1.3 |
| 235 | 1232.3   | 1221   | 445,750 | 3,769,750 | 0.8 | 1.5 |
| 236 | 1482.3   | 1221   | 446,000 | 3,769,750 | 0.9 | 1.6 |
| 237 | 1732.3   | 1221   | 446,250 | 3,769,750 | 0.9 | 1.7 |
| 238 | 1982.3   | 1221   | 446,500 | 3,769,750 | 1.0 | 1.8 |
| 239 | 2232.3   | 1221   | 446,750 | 3,769,750 | 1.1 | 2.0 |
| 240 | 2482.3   | 1221   | 447,000 | 3,769,750 | 1.2 | 2.1 |
| 241 | 2732.3   | 1221   | 447,250 | 3,769,750 | 1.3 | 2.2 |
| 242 | 2982.3   | 1221   | 447,500 | 3,769,750 | 1.3 | 2.2 |
| 243 | 3232.3   | 1221   | 447,750 | 3,769,750 | 1.4 | 2.2 |
| 244 | 3482.3   | 1221   | 448,000 | 3,769,750 | 1.3 | 2.2 |
| 245 | 3732.3   | 1221   | 448,250 | 3,769,750 | 1.3 | 2.1 |
| 246 | -2828.12 | 251.91 | 441,690 | 3,768,781 | 0.3 | 0.5 |
| 247 | -2793.79 | 238.18 | 441,724 | 3,768,767 | 0.3 | 0.5 |
| 248 | -2786.92 | 330.88 | 441,731 | 3,768,860 | 0.3 | 0.5 |
| 249 | -2550.03 | 325.73 | 441,968 | 3,768,855 | 0.3 | 0.5 |
| 250 | -2503.68 | 329.16 | 442,014 | 3,768,858 | 0.3 | 0.5 |
| 251 | -2414.42 | 346.32 | 442,103 | 3,768,875 | 0.3 | 0.6 |
| 252 | -2290.83 | 348.04 | 442,227 | 3,768,877 | 0.4 | 0.6 |
| 253 | -2175.82 | 342.89 | 442,342 | 3,768,872 | 0.4 | 0.7 |
| 254 | -2186.12 | 456.19 | 442,332 | 3,768,985 | 0.3 | 0.6 |
| 255 | -2270.23 | 469.92 | 442,248 | 3,768,999 | 0.3 | 0.6 |
| 256 | -2201.57 | 517.98 | 442,316 | 3,769,047 | 0.3 | 0.6 |
| 257 | -2141.49 | 590.08 | 442,376 | 3,769,119 | 0.3 | 0.6 |
| 258 | -2043.64 | 645.01 | 442,474 | 3,769,174 | 0.3 | 0.6 |
| 259 | -1962.96 | 658.74 | 442,555 | 3,769,188 | 0.3 | 0.6 |
| 260 | -1820.49 | 650.16 | 442,697 | 3,769,179 | 0.3 | 0.6 |
| 261 | -1509.79 | 658.74 | 443,008 | 3,769,188 | 0.4 | 0.7 |
| 262 | -1123.56 | 672.47 | 443,394 | 3,769,201 | 0.6 | 0.9 |
| 263 | -915.85  | 655.31 | 443,602 | 3,769,184 | 0.6 | 1.1 |
| 264 | -809.43  | 657.02 | 443,708 | 3,769,186 | 0.7 | 1.2 |
| 265 | -579.4   | 686.21 | 443,938 | 3,769,215 | 0.8 | 1.3 |
| 266 | -291.02  | 694.79 | 444,227 | 3,769,224 | 0.9 | 1.5 |
| 267 | -9.5     | 711.95 | 444,508 | 3,769,241 | 1.0 | 1.6 |
| 268 | 373.29   | 710.24 | 444,891 | 3,769,239 | 1.1 | 2.0 |

| 269 | 718.33   | 717.1    | 445,236 | 3,769,246 | 1.3 | 2.3 |
|-----|----------|----------|---------|-----------|-----|-----|
| 270 | 1056.49  | 735.99   | 445,574 | 3,769,265 | 1.5 | 2.7 |
| 271 | 1516.53  | 761.74   | 446,034 | 3,769,291 | 1.7 | 3.1 |
| 272 | 1949.11  | 777.18   | 446,467 | 3,769,306 | 2.0 | 3.6 |
| 273 | 2330.19  | 784.05   | 446,848 | 3,769,313 | 2.3 | 3.9 |
| 274 | 2359.37  | 615.83   | 446,877 | 3,769,145 | 3.1 | 5.1 |
| 275 | 2692.39  | 614.11   | 447,210 | 3,769,143 | 2.9 | 4.7 |
| 276 | 2809.11  | 588.36   | 447,327 | 3,769,117 | 2.8 | 4.6 |
| 277 | 2932.71  | 514.55   | 447,450 | 3,769,043 | 2.8 | 4.5 |
| 278 | 2967.04  | 488.8    | 447,485 | 3,769,018 | 2.8 | 4.4 |
| 279 | 3083.77  | 346.32   | 447,602 | 3,768,875 | 2.5 | 4.0 |
| 280 | 3112.95  | 202.13   | 447,631 | 3,768,731 | 2.3 | 3.5 |
| 281 | 3291.47  | 195.27   | 447,809 | 3,768,724 | 1.9 | 3.0 |
| 282 | 3286.32  | -86.25   | 447,804 | 3,768,443 | 1.4 | 2.1 |
| 283 | 3279.46  | -278.51  | 447,797 | 3,768,250 | 1.0 | 1.5 |
| 284 | 3274.31  | -415.83  | 447,792 | 3,768,113 | 0.8 | 1.2 |
| 285 | 3303.49  | -536     | 447,821 | 3,767,993 | 0.7 | 1.1 |
| 286 | 3391.03  | -656.16  | 447,909 | 3,767,873 | 0.6 | 0.9 |
| 287 | 3495.74  | -699.07  | 448,013 | 3,767,830 | 0.5 | 0.9 |
| 288 | 3595.31  | -700.79  | 448,113 | 3,767,828 | 0.5 | 0.8 |
| 289 | 3560.97  | -860.43  | 448,079 | 3,767,668 | 0.6 | 0.8 |
| 290 | 3339.54  | -867.29  | 447,857 | 3,767,662 | 0.7 | 1.0 |
| 291 | 3131.83  | -867.29  | 447,650 | 3,767,662 | 0.7 | 1.0 |
| 292 | 3102.65  | -841.55  | 447,620 | 3,767,687 | 0.6 | 1.0 |
| 293 | 3104.36  | -702.5   | 447,622 | 3,767,826 | 0.6 | 1.0 |
| 294 | 3106.08  | -542.86  | 447,624 | 3,767,986 | 0.7 | 1.2 |
| 295 | 2886.36  | -536     | 447,404 | 3,767,993 | 0.8 | 1.3 |
| 296 | 2869.19  | -475.91  | 447,387 | 3,768,053 | 0.9 | 1.4 |
| 297 | 2634.02  | -477.63  | 447,152 | 3,768,051 | 1.0 | 1.6 |
| 298 | 2355.94  | -472.48  | 446,874 | 3,768,056 | 1.3 | 2.1 |
| 299 | 1974.86  | -467.33  | 446,493 | 3,768,061 | 1.7 | 3.1 |
| 300 | 1509.67  | -455.32  | 446,027 | 3,768,074 | 3.5 | 6.6 |
| 301 | 1092.54  | -455.32  | 445,610 | 3,768,074 | 3.6 | 7.0 |
| 302 | 733.78   | -450.17  | 445,252 | 3,768,079 | 3.3 | 6.5 |
| 303 | 735.49   | -683.62  | 445,253 | 3,767,845 | 2.5 | 4.8 |
| 304 | 728.63   | -856.99  | 445,246 | 3,767,672 | 2.4 | 4.2 |
| 305 | 469.42   | -853.56  | 444,987 | 3,767,675 | 2.4 | 4.1 |
| 306 | 110.66   | -839.83  | 444,628 | 3,767,689 | 2.1 | 3.9 |
| 307 | 110.66   | -1020.07 | 444,628 | 3,767,509 | 1.5 | 3.0 |
| 308 | -138.24  | -935.96  | 444,380 | 3,767,593 | 1.5 | 3.0 |
| 309 | -397.45  | -829.53  | 444,120 | 3,767,699 | 1.5 | 2.9 |
| 310 | -646.35  | -724.82  | 443,871 | 3,767,804 | 1.5 | 2.7 |
| 311 | -914.14  | -620.11  | 443,604 | 3,767,909 | 1.7 | 2.6 |
| 312 | -1274.62 | -465.62  | 443,243 | 3,768,063 | 1.2 | 1.9 |
| 313 | -1659.13 | -307.69  | 442,859 | 3,768,221 | 1.1 | 1.6 |

| 314 | -1880.57 | -216.71 | 442,637 | 3,768,312 | 0.9 | 1.3 |
|-----|----------|---------|---------|-----------|-----|-----|
| 315 | -2211.87 | -87.97  | 442,306 | 3,768,441 | 0.7 | 1.1 |
| 316 | -2512.27 | 42.49   | 442,005 | 3,768,571 | 0.4 | 0.6 |
| 317 | -2622.13 | 87.12   | 441,896 | 3,768,616 | 0.4 | 0.6 |
| 318 | -2737.14 | 128.32  | 441,781 | 3,768,657 | 0.3 | 0.5 |
| 319 | -2833.27 | 169.52  | 441,684 | 3,768,698 | 0.3 | 0.5 |

24-Hour PM2.5 Concentrations ( $\mu g/m^3$ ) from Operational Activities - Project Compared to Baseline

| D   |    |         | ······································ | , Operation |           | ,       |         |
|---|----|---------|--|-------------|-----------|---------|---------|
| 2         -1767.7         -1529         442,750         3,767,000         0.05         0.10           3         -1517.7         -1529         443,000         3,767,000         0.07         0.13           4         -1267.7         -1529         443,250         3,767,000         0.00         0.15           5         -1017.7         -1529         443,750         3,767,000         0.11         0.14           7         -51.7         -1529         444,250         3,767,000         0.09         0.15           8         -267.7         -1529         444,250         3,767,000         0.09         0.15           9         -17.7         -1529         444,250         3,767,000         0.09         0.14           10         232.3         -1529         444,500         3,767,000         0.09         0.14           11         482.3         -1529         445,500         3,767,000         0.08         0.13           12         732.3         -1529         445,500         3,767,000         0.06         0.10           14         1232.3         -1529         445,500         3,767,000         0.06         0.10           15         1482.3 <th>ID</th> <th>X (m)</th> <th>Y (m)</th> <th>UTM X (m)</th> <th>UTM Y (m)</th> <th>Phase 1</th> <th>Phase 2</th> | ID | X (m)   | Y (m)                                  | UTM X (m)   | UTM Y (m) | Phase 1 | Phase 2 |
| 3         -1517.7         -1529         443,000         3,767,000         0.07         0.13           4         -1267.7         -1529         443,250         3,767,000         0.08         0.14           5         -1017.7         -1529         443,550         3,767,000         0.10         0.15           6         -767.7         -1529         444,000         3,767,000         0.09         0.15           8         -267.7         -1529         444,500         3,767,000         0.09         0.18           9         -17.7         -1529         444,500         3,767,000         0.09         0.14           10         232.3         -1529         444,500         3,767,000         0.09         0.14           11         482.3         -1529         445,500         3,767,000         0.08         0.13           12         732.3         -1529         445,500         3,767,000         0.06         0.10           14         1232.3         -1529         445,500         3,767,000         0.06         0.10           15         1482.3         -1529         446,500         3,767,000         0.06         0.10           16         1732.3 </td <td>1</td> <td>-2017.7</td> <td>-1529</td> <td>442,500</td> <td>3,767,000</td> <td>0.03</td> <td>0.07</td>  | 1  | -2017.7 | -1529                                  | 442,500     | 3,767,000 | 0.03    | 0.07    |
| 4         -1267.7         -1529         443,250         3,767,000         0.08         0.14           5         -1017.7         -1529         443,500         3,767,000         0.10         0.15           6         -767.7         -1529         443,750         3,767,000         0.01         0.15           7         -517.7         -1529         444,000         3,767,000         0.09         0.18           9         -17.7         -1529         444,500         3,767,000         0.09         0.14           10         232.3         -1529         444,500         3,767,000         0.09         0.14           11         482.3         -1529         445,000         3,767,000         0.08         0.13           12         732.3         -1529         445,500         3,767,000         0.06         0.10           14         1232.3         -1529         445,500         3,767,000         0.06         0.10           14         1232.3         -1529         446,000         3,767,000         0.06         0.10           15         1482.3         -1529         446,500         3,767,000         0.05         0.06           18         2232.3 </td <td>2</td> <td>-1767.7</td> <td>-1529</td> <td>442,750</td> <td>3,767,000</td> <td>0.05</td> <td>0.10</td>  | 2  | -1767.7 | -1529                                  | 442,750     | 3,767,000 | 0.05    | 0.10    |
| 5         -1017.7         -1529         443,500         3,767,000         0.10         0.15           6         -767.7         -1529         443,750         3,767,000         0.11         0.14           7         -517.7         -1529         444,000         3,767,000         0.09         0.18           8         -267.7         -1529         444,500         3,767,000         0.09         0.18           9         -17.7         -1529         444,500         3,767,000         0.09         0.14           10         232.3         -1529         444,500         3,767,000         0.09         0.14           11         482.3         -1529         445,000         3,767,000         0.08         0.13           12         732.3         -1529         445,500         3,767,000         0.06         0.10           14         1232.3         -1529         446,500         3,767,000         0.06         0.10           14         1232.3         -1529         446,500         3,767,000         0.06         0.10           15         1482.3         -1529         446,500         3,767,000         0.05         0.06           18         2232.3 <td>3</td> <td>-1517.7</td> <td>-1529</td> <td>443,000</td> <td>3,767,000</td> <td>0.07</td> <td>0.13</td>        | 3  | -1517.7 | -1529                                  | 443,000     | 3,767,000 | 0.07    | 0.13    |
| 6         -767.7         -1529         443,750         3,767,000         0.11         0.14           7         -517.7         -1529         444,000         3,767,000         0.09         0.15           8         -267.7         -1529         444,500         3,767,000         0.09         0.18           9         -17.7         -1529         444,500         3,767,000         0.09         0.14           10         232.3         -1529         444,500         3,767,000         0.09         0.14           11         482.3         -1529         445,000         3,767,000         0.08         0.13           12         732.3         -1529         445,500         3,767,000         0.06         0.10           14         1232.3         -1529         445,500         3,767,000         0.06         0.10           15         1482.3         -1529         446,500         3,767,000         0.06         0.10           16         1732.3         -1529         446,500         3,767,000         0.05         0.06           18         2232.3         -1529         446,750         3,767,000         0.05         0.06           18         2232.3 <td>4</td> <td>-1267.7</td> <td>-1529</td> <td>443,250</td> <td>3,767,000</td> <td>0.08</td> <td>0.14</td>        | 4  | -1267.7 | -1529                                  | 443,250     | 3,767,000 | 0.08    | 0.14    |
| 7         -517.7         -1529         444,000         3,767,000         0.09         0.15           8         -267.7         -1529         444,250         3,767,000         0.09         0.18           9         -17.7         -1529         444,500         3,767,000         0.09         0.14           10         232.3         -1529         444,500         3,767,000         0.09         0.14           11         482.3         -1529         445,000         3,767,000         0.08         0.13           12         732.3         -1529         445,500         3,767,000         0.06         0.10           13         982.3         -1529         445,500         3,767,000         0.06         0.10           14         1232.3         -1529         445,750         3,767,000         0.06         0.10           15         1482.3         -1529         446,250         3,767,000         0.06         0.10           16         1732.3         -1529         446,500         3,767,000         0.05         0.06           18         2232.3         -1529         446,500         3,767,000         0.05         0.06           19         2482.3 <td>5</td> <td>-1017.7</td> <td>-1529</td> <td>443,500</td> <td>3,767,000</td> <td>0.10</td> <td>0.15</td>        | 5  | -1017.7 | -1529                                  | 443,500     | 3,767,000 | 0.10    | 0.15    |
| 8         -267.7         -1529         444,250         3,767,000         0.09         0.18           9         -17.7         -1529         444,500         3,767,000         0.11         0.17           10         232.3         -1529         444,500         3,767,000         0.09         0.14           11         482.3         -1529         445,000         3,767,000         0.08         0.13           12         732.3         -1529         445,500         3,767,000         0.06         0.10           13         982.3         -1529         445,500         3,767,000         0.06         0.10           14         1232.3         -1529         445,750         3,767,000         0.06         0.10           15         1482.3         -1529         446,500         3,767,000         0.06         0.10           16         1732.3         -1529         446,500         3,767,000         0.05         0.06           17         1982.3         -1529         446,500         3,767,000         0.05         0.06           18         2232.3         -1529         447,500         3,767,000         0.03         0.05           20         2732.3 </td <td>6</td> <td>-767.7</td> <td>-1529</td> <td>443,750</td> <td>3,767,000</td> <td>0.11</td> <td>0.14</td>   | 6  | -767.7  | -1529                                  | 443,750     | 3,767,000 | 0.11    | 0.14    |
| 9         -17.7         -1529         444,500         3,767,000         0.11         0.17           10         232.3         -1529         444,750         3,767,000         0.09         0.14           11         482.3         -1529         445,000         3,767,000         0.08         0.13           12         732.3         -1529         445,250         3,767,000         0.06         0.10           13         982.3         -1529         445,500         3,767,000         0.06         0.10           14         1232.3         -1529         446,500         3,767,000         0.06         0.10           15         1482.3         -1529         446,500         3,767,000         0.06         0.10           16         1732.3         -1529         446,500         3,767,000         0.05         0.08           17         1982.3         -1529         446,500         3,767,000         0.05         0.06           18         2332.3         -1529         446,750         3,767,000         0.05         0.06           19         2482.3         -1529         447,250         3,767,000         0.04         0.05           20         2732.3<  | 7  | -517.7  | -1529                                  | 444,000     | 3,767,000 | 0.09    | 0.15    |
| 10         232.3         -1529         444,750         3,767,000         0.09         0.14           11         482.3         -1529         445,000         3,767,000         0.08         0.13           12         732.3         -1529         445,500         3,767,000         0.12         0.16           13         982.3         -1529         445,500         3,767,000         0.06         0.10           14         1232.3         -1529         446,000         3,767,000         0.06         0.10           15         1482.3         -1529         446,000         3,767,000         0.06         0.10           16         1732.3         -1529         446,500         3,767,000         0.05         0.08           17         1982.3         -1529         446,500         3,767,000         0.05         0.06           18         2232.3         -1529         446,500         3,767,000         0.05         0.06           19         2482.3         -1529         447,500         3,767,000         0.03         0.05           20         2732.3         -1529         447,500         3,767,000         0.04         0.04           21         2982.  | 8  | -267.7  | -1529                                  | 444,250     | 3,767,000 | 0.09    | 0.18    |
| 11         482.3         -1529         445,000         3,767,000         0.08         0.13           12         732.3         -1529         445,250         3,767,000         0.12         0.16           13         982.3         -1529         445,500         3,767,000         0.06         0.10           14         1232.3         -1529         445,750         3,767,000         0.06         0.10           15         1482.3         -1529         446,250         3,767,000         0.06         0.10           16         1732.3         -1529         446,500         3,767,000         0.05         0.08           17         1982.3         -1529         446,500         3,767,000         0.05         0.06           18         2232.3         -1529         446,500         3,767,000         0.05         0.06           19         2482.3         -1529         447,000         3,767,000         0.03         0.05           20         2732.3         -1529         447,500         3,767,000         0.04         0.04           21         2982.3         -1529         447,500         3,767,000         0.04         0.04           24         3732  | 9  | -17.7   | -1529                                  | 444,500     | 3,767,000 | 0.11    | 0.17    |
| 12         732.3         -1529         445,250         3,767,000         0.12         0.16           13         982.3         -1529         445,500         3,767,000         0.06         0.10           14         1232.3         -1529         445,750         3,767,000         0.06         0.10           15         1482.3         -1529         446,000         3,767,000         0.05         0.08           17         1982.3         -1529         446,550         3,767,000         0.05         0.08           17         1982.3         -1529         446,750         3,767,000         0.05         0.06           18         2232.3         -1529         446,750         3,767,000         0.05         0.06           19         2482.3         -1529         447,000         3,767,000         0.03         0.05           20         2732.3         -1529         447,500         3,767,000         0.04         0.05           21         2982.3         -1529         447,500         3,767,000         0.04         0.04           22         3232.3         -1529         448,500         3,767,000         0.04         0.04           23         348  | 10 | 232.3   | -1529                                  | 444,750     | 3,767,000 | 0.09    | 0.14    |
| 13         982.3         -1529         445,500         3,767,000         0.06         0.10           14         1232.3         -1529         445,750         3,767,000         0.06         0.10           15         1482.3         -1529         446,000         3,767,000         0.06         0.10           16         1732.3         -1529         446,550         3,767,000         0.05         0.08           17         1982.3         -1529         446,550         3,767,000         0.05         0.06           18         2232.3         -1529         446,750         3,767,000         0.05         0.06           19         2482.3         -1529         447,000         3,767,000         0.03         0.05           20         2732.3         -1529         447,550         3,767,000         0.04         0.05           21         2982.3         -1529         447,500         3,767,000         0.04         0.04           22         3232.3         -1529         447,500         3,767,000         0.04         0.04           23         3482.3         -1529         448,500         3,767,000         0.04         0.04           24         37  | 11 | 482.3   | -1529                                  | 445,000     | 3,767,000 | 0.08    | 0.13    |
| 14         1232.3         -1529         445,750         3,767,000         0.06         0.10           15         1482.3         -1529         446,000         3,767,000         0.06         0.10           16         1732.3         -1529         446,250         3,767,000         0.05         0.08           17         1982.3         -1529         446,500         3,767,000         0.05         0.06           18         2232.3         -1529         446,750         3,767,000         0.05         0.06           19         2482.3         -1529         447,000         3,767,000         0.03         0.05           20         2732.3         -1529         447,550         3,767,000         0.04         0.05           21         2982.3         -1529         447,500         3,767,000         0.04         0.04           22         3232.3         -1529         447,750         3,767,000         0.04         0.04           23         3482.3         -1529         448,000         3,767,000         0.04         0.04           24         3732.3         -1529         448,500         3,767,000         0.03         0.04           25         3  | 12 | 732.3   | -1529                                  | 445,250     | 3,767,000 | 0.12    | 0.16    |
| 15         1482.3         -1529         446,000         3,767,000         0.06         0.10           16         1732.3         -1529         446,250         3,767,000         0.05         0.08           17         1982.3         -1529         446,500         3,767,000         0.05         0.06           18         2232.3         -1529         446,750         3,767,000         0.05         0.06           19         2482.3         -1529         447,000         3,767,000         0.03         0.05           20         2732.3         -1529         447,500         3,767,000         0.04         0.05           21         2982.3         -1529         447,500         3,767,000         0.04         0.04           22         3232.3         -1529         447,750         3,767,000         0.04         0.04           23         3482.3         -1529         448,000         3,767,000         0.04         0.04           24         3732.3         -1529         448,500         3,767,000         0.03         0.03           25         3982.3         -1529         448,500         3,767,000         0.02         0.03           26         4  | 13 | 982.3   | -1529                                  | 445,500     | 3,767,000 | 0.06    | 0.10    |
| 16         1732.3         -1529         446,250         3,767,000         0.05         0.08           17         1982.3         -1529         446,500         3,767,000         0.05         0.06           18         2232.3         -1529         446,750         3,767,000         0.05         0.06           19         2482.3         -1529         447,000         3,767,000         0.03         0.05           20         2732.3         -1529         447,500         3,767,000         0.04         0.05           21         2982.3         -1529         447,500         3,767,000         0.04         0.04           22         3232.3         -1529         447,750         3,767,000         0.04         0.04           23         3482.3         -1529         448,000         3,767,000         0.04         0.04           24         3732.3         -1529         448,500         3,767,000         0.03         0.04           25         3982.3         -1529         448,500         3,767,000         0.03         0.03           26         4232.3         -1529         448,500         3,767,000         0.02         0.02           28         -  | 14 | 1232.3  | -1529                                  | 445,750     | 3,767,000 | 0.06    | 0.10    |
| 17         1982.3         -1529         446,500         3,767,000         0.05         0.06           18         2232.3         -1529         446,750         3,767,000         0.05         0.06           19         2482.3         -1529         447,000         3,767,000         0.03         0.05           20         2732.3         -1529         447,250         3,767,000         0.04         0.05           21         2982.3         -1529         447,500         3,767,000         0.04         0.04           22         3232.3         -1529         447,750         3,767,000         0.04         0.04           23         3482.3         -1529         448,000         3,767,000         0.04         0.04           24         3732.3         -1529         448,250         3,767,000         0.03         0.04           25         3982.3         -1529         448,500         3,767,000         0.03         0.03           26         4232.3         -1529         448,750         3,767,000         0.02         0.02           28         -2017.7         -1279         442,500         3,767,250         0.04         0.05           29   | 15 | 1482.3  | -1529                                  | 446,000     | 3,767,000 | 0.06    | 0.10    |
| 18         2232.3         -1529         446,750         3,767,000         0.05         0.06           19         2482.3         -1529         447,000         3,767,000         0.03         0.05           20         2732.3         -1529         447,250         3,767,000         0.04         0.05           21         2982.3         -1529         447,500         3,767,000         0.04         0.04           22         3232.3         -1529         447,750         3,767,000         0.04         0.04           23         3482.3         -1529         448,000         3,767,000         0.04         0.04           24         3732.3         -1529         448,500         3,767,000         0.03         0.04           25         3982.3         -1529         448,500         3,767,000         0.03         0.03           26         4232.3         -1529         448,500         3,767,000         0.02         0.03           27         4482.3         -1529         449,000         3,767,000         0.02         0.02           28         -2017.7         -1279         442,500         3,767,250         0.04         0.08           30   | 16 | 1732.3  | -1529                                  | 446,250     | 3,767,000 | 0.05    | 0.08    |
| 19       2482.3       -1529       447,000       3,767,000       0.03       0.05         20       2732.3       -1529       447,250       3,767,000       0.04       0.05         21       2982.3       -1529       447,500       3,767,000       0.04       0.04         22       3232.3       -1529       447,750       3,767,000       0.04       0.04         23       3482.3       -1529       448,000       3,767,000       0.04       0.04         24       3732.3       -1529       448,500       3,767,000       0.03       0.04         25       3982.3       -1529       448,500       3,767,000       0.03       0.03         26       4232.3       -1529       448,750       3,767,000       0.02       0.03         27       4482.3       -1529       449,000       3,767,000       0.02       0.02         28       -2017.7       -1279       442,500       3,767,250       0.04       0.05         29       -1767.7       -1279       443,000       3,767,250       0.04       0.08         30       -1517.7       -1279       443,000       3,767,250       0.09       0.17  | 17 | 1982.3  | -1529                                  | 446,500     | 3,767,000 | 0.05    | 0.06    |
| 20         2732.3         -1529         447,250         3,767,000         0.04         0.05           21         2982.3         -1529         447,500         3,767,000         0.04         0.04           22         3232.3         -1529         447,750         3,767,000         0.04         0.04           23         3482.3         -1529         448,000         3,767,000         0.03         0.04           24         3732.3         -1529         448,500         3,767,000         0.03         0.04           25         3982.3         -1529         448,500         3,767,000         0.03         0.03           26         4232.3         -1529         448,500         3,767,000         0.02         0.03           27         4482.3         -1529         449,000         3,767,000         0.02         0.02           28         -2017.7         -1279         442,500         3,767,250         0.04         0.05           29         -1767.7         -1279         442,500         3,767,250         0.04         0.08           30         -1517.7         -1279         443,000         3,767,250         0.06         0.13           31 <t< td=""><td>18</td><td>2232.3</td><td>-1529</td><td>446,750</td><td>3,767,000</td><td>0.05</td><td>0.06</td></t<>   | 18 | 2232.3  | -1529                                  | 446,750     | 3,767,000 | 0.05    | 0.06    |
| 21         2982.3         -1529         447,500         3,767,000         0.04         0.04           22         3232.3         -1529         447,750         3,767,000         0.04         0.04           23         3482.3         -1529         448,000         3,767,000         0.03         0.04           24         3732.3         -1529         448,500         3,767,000         0.03         0.03           25         3982.3         -1529         448,500         3,767,000         0.02         0.03           26         4232.3         -1529         448,750         3,767,000         0.02         0.03           27         4482.3         -1529         449,000         3,767,250         0.04         0.05           28         -2017.7         -1279         442,500         3,767,250         0.04         0.05           29         -1767.7         -1279         442,750         3,767,250         0.04         0.08           30         -1517.7         -1279         443,500         3,767,250         0.06         0.13           31         -1267.7         -1279         443,500         3,767,250         0.11         0.19           32         <  | 19 | 2482.3  | -1529                                  | 447,000     | 3,767,000 | 0.03    | 0.05    |
| 22         3232.3         -1529         447,750         3,767,000         0.04         0.04           23         3482.3         -1529         448,000         3,767,000         0.04         0.04           24         3732.3         -1529         448,250         3,767,000         0.03         0.04           25         3982.3         -1529         448,500         3,767,000         0.02         0.03           26         4232.3         -1529         449,000         3,767,000         0.02         0.03           27         4482.3         -1529         449,000         3,767,250         0.04         0.05           28         -2017.7         -1279         442,500         3,767,250         0.04         0.08           30         -1517.7         -1279         443,000         3,767,250         0.06         0.13           31         -1267.7         -1279         443,500         3,767,250         0.09         0.17           32         -1017.7         -1279         443,500         3,767,250         0.14         0.20           34         -517.7         -1279         444,500         3,767,250         0.14         0.20           35         <  | 20 | 2732.3  | -1529                                  | 447,250     | 3,767,000 | 0.04    | 0.05    |
| 23       3482.3       -1529       448,000       3,767,000       0.04       0.04         24       3732.3       -1529       448,250       3,767,000       0.03       0.04         25       3982.3       -1529       448,500       3,767,000       0.02       0.03         26       4232.3       -1529       448,750       3,767,000       0.02       0.02         27       4482.3       -1529       449,000       3,767,250       0.04       0.05         28       -2017.7       -1279       442,500       3,767,250       0.04       0.05         29       -1767.7       -1279       443,000       3,767,250       0.04       0.08         30       -1517.7       -1279       443,000       3,767,250       0.06       0.13         31       -1267.7       -1279       443,500       3,767,250       0.09       0.17         32       -1017.7       -1279       443,500       3,767,250       0.14       0.20         34       -517.7       -1279       444,500       3,767,250       0.14       0.20         35       -267.7       -1279       444,500       3,767,250       0.12       0.24  | 21 | 2982.3  | -1529                                  | 447,500     | 3,767,000 | 0.04    | 0.04    |
| 24         3732.3         -1529         448,250         3,767,000         0.03         0.04           25         3982.3         -1529         448,500         3,767,000         0.03         0.03           26         4232.3         -1529         448,750         3,767,000         0.02         0.03           27         4482.3         -1529         449,000         3,767,250         0.04         0.05           28         -2017.7         -1279         442,500         3,767,250         0.04         0.05           29         -1767.7         -1279         442,750         3,767,250         0.04         0.08           30         -1517.7         -1279         443,000         3,767,250         0.06         0.13           31         -1267.7         -1279         443,500         3,767,250         0.09         0.17           32         -1017.7         -1279         443,500         3,767,250         0.14         0.20           34         -517.7         -1279         444,500         3,767,250         0.14         0.20           35         -267.7         -1279         444,500         3,767,250         0.12         0.24           36   | 22 | 3232.3  | -1529                                  | 447,750     | 3,767,000 | 0.04    | 0.04    |
| 25         3982.3         -1529         448,500         3,767,000         0.03         0.03           26         4232.3         -1529         448,750         3,767,000         0.02         0.03           27         4482.3         -1529         449,000         3,767,000         0.02         0.02           28         -2017.7         -1279         442,500         3,767,250         0.04         0.05           29         -1767.7         -1279         442,750         3,767,250         0.04         0.08           30         -1517.7         -1279         443,000         3,767,250         0.06         0.13           31         -1267.7         -1279         443,500         3,767,250         0.09         0.17           32         -1017.7         -1279         443,500         3,767,250         0.11         0.19           33         -767.7         -1279         443,750         3,767,250         0.14         0.20           34         -517.7         -1279         444,000         3,767,250         0.14         0.20           35         -267.7         -1279         444,500         3,767,250         0.12         0.24           37   | 23 | 3482.3  | -1529                                  | 448,000     | 3,767,000 | 0.04    | 0.04    |
| 26         4232.3         -1529         448,750         3,767,000         0.02         0.03           27         4482.3         -1529         449,000         3,767,000         0.02         0.02           28         -2017.7         -1279         442,500         3,767,250         0.04         0.05           29         -1767.7         -1279         442,750         3,767,250         0.04         0.08           30         -1517.7         -1279         443,000         3,767,250         0.06         0.13           31         -1267.7         -1279         443,250         3,767,250         0.09         0.17           32         -1017.7         -1279         443,500         3,767,250         0.14         0.20           34         -517.7         -1279         443,750         3,767,250         0.14         0.20           35         -267.7         -1279         444,000         3,767,250         0.14         0.20           36         -17.7         -1279         444,500         3,767,250         0.12         0.24           37         232.3         -1279         445,000         3,767,250         0.09         0.19           38 <t< td=""><td>24</td><td>3732.3</td><td>-1529</td><td>448,250</td><td>3,767,000</td><td>0.03</td><td>0.04</td></t<>   | 24 | 3732.3  | -1529                                  | 448,250     | 3,767,000 | 0.03    | 0.04    |
| 27       4482.3       -1529       449,000       3,767,000       0.02       0.02         28       -2017.7       -1279       442,500       3,767,250       0.04       0.05         29       -1767.7       -1279       442,750       3,767,250       0.04       0.08         30       -1517.7       -1279       443,000       3,767,250       0.06       0.13         31       -1267.7       -1279       443,500       3,767,250       0.09       0.17         32       -1017.7       -1279       443,500       3,767,250       0.11       0.19         33       -767.7       -1279       443,750       3,767,250       0.14       0.20         34       -517.7       -1279       444,000       3,767,250       0.14       0.20         35       -267.7       -1279       444,500       3,767,250       0.12       0.24         36       -17.7       -1279       444,500       3,767,250       0.13       0.24         37       232.3       -1279       445,000       3,767,250       0.09       0.14         39       732.3       -1279       445,000       3,767,250       0.09       0.14         <   | 25 | 3982.3  | -1529                                  | 448,500     | 3,767,000 | 0.03    | 0.03    |
| 28         -2017.7         -1279         442,500         3,767,250         0.04         0.05           29         -1767.7         -1279         442,750         3,767,250         0.04         0.08           30         -1517.7         -1279         443,000         3,767,250         0.06         0.13           31         -1267.7         -1279         443,250         3,767,250         0.09         0.17           32         -1017.7         -1279         443,500         3,767,250         0.11         0.19           33         -767.7         -1279         443,750         3,767,250         0.14         0.20           34         -517.7         -1279         444,000         3,767,250         0.14         0.20           35         -267.7         -1279         444,500         3,767,250         0.12         0.24           36         -17.7         -1279         444,500         3,767,250         0.13         0.24           37         232.3         -1279         445,000         3,767,250         0.09         0.19           38         482.3         -1279         445,000         3,767,250         0.09         0.14           40 <td< td=""><td>26</td><td>4232.3</td><td>-1529</td><td>448,750</td><td>3,767,000</td><td>0.02</td><td>0.03</td></td<>  | 26 | 4232.3  | -1529                                  | 448,750     | 3,767,000 | 0.02    | 0.03    |
| 29         -1767.7         -1279         442,750         3,767,250         0.04         0.08           30         -1517.7         -1279         443,000         3,767,250         0.06         0.13           31         -1267.7         -1279         443,500         3,767,250         0.09         0.17           32         -1017.7         -1279         443,500         3,767,250         0.11         0.19           33         -767.7         -1279         443,750         3,767,250         0.14         0.20           34         -517.7         -1279         444,000         3,767,250         0.14         0.20           35         -267.7         -1279         444,250         3,767,250         0.12         0.24           36         -17.7         -1279         444,500         3,767,250         0.13         0.24           37         232.3         -1279         444,750         3,767,250         0.09         0.19           38         482.3         -1279         445,000         3,767,250         0.09         0.14           39         732.3         -1279         445,250         3,767,250         0.13         0.16           40         9  | 27 | 4482.3  | -1529                                  | 449,000     | 3,767,000 | 0.02    | 0.02    |
| 30         -1517.7         -1279         443,000         3,767,250         0.06         0.13           31         -1267.7         -1279         443,250         3,767,250         0.09         0.17           32         -1017.7         -1279         443,500         3,767,250         0.11         0.19           33         -767.7         -1279         443,750         3,767,250         0.14         0.20           34         -517.7         -1279         444,000         3,767,250         0.14         0.20           35         -267.7         -1279         444,500         3,767,250         0.12         0.24           36         -17.7         -1279         444,500         3,767,250         0.13         0.24           37         232.3         -1279         444,750         3,767,250         0.09         0.19           38         482.3         -1279         445,000         3,767,250         0.09         0.14           39         732.3         -1279         445,250         3,767,250         0.13         0.16           40         982.3         -1279         445,500         3,767,250         0.07         0.12           41         123  | 28 | -2017.7 | -1279                                  | 442,500     | 3,767,250 | 0.04    | 0.05    |
| 31         -1267.7         -1279         443,250         3,767,250         0.09         0.17           32         -1017.7         -1279         443,500         3,767,250         0.11         0.19           33         -767.7         -1279         443,750         3,767,250         0.14         0.20           34         -517.7         -1279         444,000         3,767,250         0.14         0.20           35         -267.7         -1279         444,250         3,767,250         0.12         0.24           36         -17.7         -1279         444,500         3,767,250         0.13         0.24           37         232.3         -1279         444,750         3,767,250         0.09         0.19           38         482.3         -1279         445,000         3,767,250         0.09         0.14           39         732.3         -1279         445,250         3,767,250         0.13         0.16           40         982.3         -1279         445,500         3,767,250         0.07         0.12           41         1232.3         -1279         445,750         3,767,250         0.07         0.12           42         1482  | 29 | -1767.7 | -1279                                  | 442,750     | 3,767,250 | 0.04    | 0.08    |
| 32         -1017.7         -1279         443,500         3,767,250         0.11         0.19           33         -767.7         -1279         443,750         3,767,250         0.14         0.20           34         -517.7         -1279         444,000         3,767,250         0.14         0.20           35         -267.7         -1279         444,250         3,767,250         0.12         0.24           36         -17.7         -1279         444,500         3,767,250         0.13         0.24           37         232.3         -1279         444,750         3,767,250         0.09         0.19           38         482.3         -1279         445,000         3,767,250         0.09         0.14           39         732.3         -1279         445,250         3,767,250         0.13         0.16           40         982.3         -1279         445,500         3,767,250         0.07         0.12           41         1232.3         -1279         445,750         3,767,250         0.07         0.12           42         1482.3         -1279         446,000         3,767,250         0.07         0.12   | 30 | -1517.7 | -1279                                  | 443,000     | 3,767,250 | 0.06    | 0.13    |
| 33     -767.7     -1279     443,750     3,767,250     0.14     0.20       34     -517.7     -1279     444,000     3,767,250     0.14     0.20       35     -267.7     -1279     444,250     3,767,250     0.12     0.24       36     -17.7     -1279     444,500     3,767,250     0.13     0.24       37     232.3     -1279     444,750     3,767,250     0.09     0.19       38     482.3     -1279     445,000     3,767,250     0.09     0.14       39     732.3     -1279     445,250     3,767,250     0.13     0.16       40     982.3     -1279     445,500     3,767,250     0.07     0.12       41     1232.3     -1279     445,750     3,767,250     0.07     0.12       42     1482.3     -1279     446,000     3,767,250     0.07     0.12  | 31 | -1267.7 | -1279                                  | 443,250     | 3,767,250 | 0.09    | 0.17    |
| 34     -517.7     -1279     444,000     3,767,250     0.14     0.20       35     -267.7     -1279     444,250     3,767,250     0.12     0.24       36     -17.7     -1279     444,500     3,767,250     0.13     0.24       37     232.3     -1279     444,750     3,767,250     0.09     0.19       38     482.3     -1279     445,000     3,767,250     0.09     0.14       39     732.3     -1279     445,250     3,767,250     0.13     0.16       40     982.3     -1279     445,500     3,767,250     0.07     0.12       41     1232.3     -1279     445,750     3,767,250     0.07     0.12       42     1482.3     -1279     446,000     3,767,250     0.07     0.12  | 32 | -1017.7 | -1279                                  | 443,500     | 3,767,250 | 0.11    | 0.19    |
| 35         -267.7         -1279         444,250         3,767,250         0.12         0.24           36         -17.7         -1279         444,500         3,767,250         0.13         0.24           37         232.3         -1279         444,750         3,767,250         0.09         0.19           38         482.3         -1279         445,000         3,767,250         0.09         0.14           39         732.3         -1279         445,250         3,767,250         0.13         0.16           40         982.3         -1279         445,500         3,767,250         0.07         0.12           41         1232.3         -1279         445,750         3,767,250         0.07         0.12           42         1482.3         -1279         446,000         3,767,250         0.07         0.12  | 33 | -767.7  | -1279                                  | 443,750     | 3,767,250 | 0.14    | 0.20    |
| 36     -17.7     -1279     444,500     3,767,250     0.13     0.24       37     232.3     -1279     444,750     3,767,250     0.09     0.19       38     482.3     -1279     445,000     3,767,250     0.09     0.14       39     732.3     -1279     445,250     3,767,250     0.13     0.16       40     982.3     -1279     445,500     3,767,250     0.07     0.12       41     1232.3     -1279     445,750     3,767,250     0.07     0.12       42     1482.3     -1279     446,000     3,767,250     0.07     0.12  | 34 | -517.7  | -1279                                  | 444,000     | 3,767,250 | 0.14    | 0.20    |
| 37     232.3     -1279     444,750     3,767,250     0.09     0.19       38     482.3     -1279     445,000     3,767,250     0.09     0.14       39     732.3     -1279     445,250     3,767,250     0.13     0.16       40     982.3     -1279     445,500     3,767,250     0.07     0.12       41     1232.3     -1279     445,750     3,767,250     0.07     0.12       42     1482.3     -1279     446,000     3,767,250     0.07     0.12   | 35 | -267.7  | -1279                                  | 444,250     | 3,767,250 | 0.12    | 0.24    |
| 38     482.3     -1279     445,000     3,767,250     0.09     0.14       39     732.3     -1279     445,250     3,767,250     0.13     0.16       40     982.3     -1279     445,500     3,767,250     0.07     0.12       41     1232.3     -1279     445,750     3,767,250     0.07     0.12       42     1482.3     -1279     446,000     3,767,250     0.07     0.12  | 36 | -17.7   | -1279                                  | 444,500     | 3,767,250 | 0.13    | 0.24    |
| 39     732.3     -1279     445,250     3,767,250     0.13     0.16       40     982.3     -1279     445,500     3,767,250     0.07     0.12       41     1232.3     -1279     445,750     3,767,250     0.07     0.12       42     1482.3     -1279     446,000     3,767,250     0.07     0.12   | 37 | 232.3   | -1279                                  | 444,750     | 3,767,250 | 0.09    | 0.19    |
| 40     982.3     -1279     445,500     3,767,250     0.07     0.12       41     1232.3     -1279     445,750     3,767,250     0.07     0.12       42     1482.3     -1279     446,000     3,767,250     0.07     0.12  | 38 | 482.3   | -1279                                  | 445,000     | 3,767,250 | 0.09    | 0.14    |
| 41     1232.3     -1279     445,750     3,767,250     0.07     0.12       42     1482.3     -1279     446,000     3,767,250     0.07     0.12   | 39 | 732.3   | -1279                                  | 445,250     | 3,767,250 | 0.13    | 0.16    |
| 42 1482.3 -1279 446,000 3,767,250 0.07 0.12   | 40 | 982.3   | -1279                                  | 445,500     | 3,767,250 | 0.07    | 0.12    |
|   | 41 | 1232.3  | -1279                                  | 445,750     | 3,767,250 | 0.07    | 0.12    |
| 43 1732.3 -1279 446,250 3,767,250 0.06 0.09   | 42 | 1482.3  | -1279                                  | 446,000     | 3,767,250 | 0.07    | 0.12    |
|   | 43 | 1732.3  | -1279                                  | 446,250     | 3,767,250 | 0.06    | 0.09    |

| 44 | 1982.3  | -1279 | 446,500 | 3,767,250 | 0.06 | 0.07 |
|----|---------|-------|---------|-----------|------|------|
| 45 | 2232.3  | -1279 | 446,750 | 3,767,250 | 0.05 | 0.07 |
| 46 | 2482.3  | -1279 | 447,000 | 3,767,250 | 0.04 | 0.07 |
| 47 | 2732.3  | -1279 | 447,250 | 3,767,250 | 0.04 | 0.06 |
| 48 | 2982.3  | -1279 | 447,500 | 3,767,250 | 0.05 | 0.06 |
| 49 | 3232.3  | -1279 | 447,750 | 3,767,250 | 0.04 | 0.05 |
| 50 | 3482.3  | -1279 | 448,000 | 3,767,250 | 0.04 | 0.04 |
| 51 | 3732.3  | -1279 | 448,250 | 3,767,250 | 0.03 | 0.03 |
| 52 | 3982.3  | -1279 | 448,500 | 3,767,250 | 0.03 | 0.03 |
| 53 | 4232.3  | -1279 | 448,750 | 3,767,250 | 0.03 | 0.03 |
| 54 | 4482.3  | -1279 | 449,000 | 3,767,250 | 0.02 | 0.02 |
| 55 | -2017.7 | -1029 | 442,500 | 3,767,500 | 0.05 | 0.08 |
| 56 | -1767.7 | -1029 | 442,750 | 3,767,500 | 0.06 | 0.08 |
| 57 | -1517.7 | -1029 | 443,000 | 3,767,500 | 0.06 | 0.11 |
| 58 | -1267.7 | -1029 | 443,250 | 3,767,500 | 0.09 | 0.18 |
| 59 | -1017.7 | -1029 | 443,500 | 3,767,500 | 0.13 | 0.23 |
| 60 | -767.7  | -1029 | 443,750 | 3,767,500 | 0.18 | 0.26 |
| 61 | -517.7  | -1029 | 444,000 | 3,767,500 | 0.20 | 0.29 |
| 62 | -267.7  | -1029 | 444,250 | 3,767,500 | 0.20 | 0.37 |
| 63 | -17.7   | -1029 | 444,500 | 3,767,500 | 0.21 | 0.42 |
| 64 | 232.3   | -1029 | 444,750 | 3,767,500 | 0.11 | 0.27 |
| 65 | 482.3   | -1029 | 445,000 | 3,767,500 | 0.10 | 0.13 |
| 66 | 732.3   | -1029 | 445,250 | 3,767,500 | 0.12 | 0.16 |
| 67 | 982.3   | -1029 | 445,500 | 3,767,500 | 0.11 | 0.16 |
| 68 | 1232.3  | -1029 | 445,750 | 3,767,500 | 0.10 | 0.16 |
| 69 | 1482.3  | -1029 | 446,000 | 3,767,500 | 0.10 | 0.16 |
| 70 | 1732.3  | -1029 | 446,250 | 3,767,500 | 0.09 | 0.12 |
| 71 | 1982.3  | -1029 | 446,500 | 3,767,500 | 0.08 | 0.10 |
| 72 | 2232.3  | -1029 | 446,750 | 3,767,500 | 0.08 | 0.11 |
| 73 | 2482.3  | -1029 | 447,000 | 3,767,500 | 0.06 | 0.09 |
| 74 | 2732.3  | -1029 | 447,250 | 3,767,500 | 0.07 | 0.08 |
| 75 | 2982.3  | -1029 | 447,500 | 3,767,500 | 0.06 | 0.06 |
| 76 | 3232.3  | -1029 | 447,750 | 3,767,500 | 0.05 | 0.05 |
| 77 | 3482.3  | -1029 | 448,000 | 3,767,500 | 0.05 | 0.05 |
| 78 | 3732.3  | -1029 | 448,250 | 3,767,500 | 0.05 | 0.04 |
| 79 | 3982.3  | -1029 | 448,500 | 3,767,500 | 0.04 | 0.04 |
| 80 | 4232.3  | -1029 | 448,750 | 3,767,500 | 0.04 | 0.04 |
| 81 | 4482.3  | -1029 | 449,000 | 3,767,500 | 0.04 | 0.03 |
| 82 | -3017.7 | -779  | 441,500 | 3,767,750 | 0.04 | 0.05 |
| 83 | -2767.7 | -779  | 441,750 | 3,767,750 | 0.05 | 0.06 |
| 84 | -2517.7 | -779  | 442,000 | 3,767,750 | 0.05 | 0.07 |
| 85 | -2267.7 | -779  | 442,250 | 3,767,750 | 0.05 | 0.08 |
| 86 | -2017.7 | -779  | 442,500 | 3,767,750 | 0.05 | 0.09 |
| 87 | -1767.7 | -779  | 442,750 | 3,767,750 | 0.06 | 0.11 |
| 88 | -1517.7 | -779  | 443,000 | 3,767,750 | 0.08 | 0.12 |

| 89  | -1267.7 | -779 | 443,250 | 3,767,750 | 0.11 | 0.17 |
|-----|---------|------|---------|-----------|------|------|
| 90  | -1017.7 | -779 | 443,500 | 3,767,750 | 0.16 | 0.29 |
| 91  | -767.7  | -779 | 443,750 | 3,767,750 | 0.26 | 0.40 |
| 92  | -517.7  | -779 | 444,000 | 3,767,750 | 0.28 | 0.48 |
| 93  | 732.3   | -779 | 445,250 | 3,767,750 | 0.12 | 0.16 |
| 94  | 982.3   | -779 | 445,500 | 3,767,750 | 0.13 | 0.19 |
| 95  | 1232.3  | -779 | 445,750 | 3,767,750 | 0.14 | 0.20 |
| 96  | 1482.3  | -779 | 446,000 | 3,767,750 | 0.14 | 0.21 |
| 97  | 1732.3  | -779 | 446,250 | 3,767,750 | 0.12 | 0.17 |
| 98  | 1982.3  | -779 | 446,500 | 3,767,750 | 0.10 | 0.15 |
| 99  | 2232.3  | -779 | 446,750 | 3,767,750 | 0.09 | 0.13 |
| 100 | 2482.3  | -779 | 447,000 | 3,767,750 | 0.09 | 0.11 |
| 101 | 2732.3  | -779 | 447,250 | 3,767,750 | 0.06 | 0.06 |
| 102 | 2982.3  | -779 | 447,500 | 3,767,750 | 0.05 | 0.05 |
| 103 | 3732.3  | -779 | 448,250 | 3,767,750 | 0.05 | 0.04 |
| 104 | 3982.3  | -779 | 448,500 | 3,767,750 | 0.05 | 0.05 |
| 105 | 4232.3  | -779 | 448,750 | 3,767,750 | 0.05 | 0.05 |
| 106 | 4482.3  | -779 | 449,000 | 3,767,750 | 0.04 | 0.05 |
| 107 | -3517.7 | -529 | 441,000 | 3,768,000 | 0.04 | 0.06 |
| 108 | -3267.7 | -529 | 441,250 | 3,768,000 | 0.04 | 0.07 |
| 109 | -3017.7 | -529 | 441,500 | 3,768,000 | 0.05 | 0.07 |
| 110 | -2767.7 | -529 | 441,750 | 3,768,000 | 0.06 | 0.08 |
| 111 | -2517.7 | -529 | 442,000 | 3,768,000 | 0.07 | 0.09 |
| 112 | -2267.7 | -529 | 442,250 | 3,768,000 | 0.07 | 0.10 |
| 113 | -2017.7 | -529 | 442,500 | 3,768,000 | 0.09 | 0.11 |
| 114 | -1767.7 | -529 | 442,750 | 3,768,000 | 0.10 | 0.15 |
| 115 | -1517.7 | -529 | 443,000 | 3,768,000 | 0.14 | 0.20 |
| 116 | -1267.7 | -529 | 443,250 | 3,768,000 | 0.24 | 0.32 |
| 117 | 732.3   | -529 | 445,250 | 3,768,000 | 0.09 | 0.15 |
| 118 | 982.3   | -529 | 445,500 | 3,768,000 | 0.10 | 0.16 |
| 119 | 1232.3  | -529 | 445,750 | 3,768,000 | 0.12 | 0.19 |
| 120 | 1482.3  | -529 | 446,000 | 3,768,000 | 0.13 | 0.23 |
| 121 | 1732.3  | -529 | 446,250 | 3,768,000 | 0.13 | 0.18 |
| 122 | 1982.3  | -529 | 446,500 | 3,768,000 | 0.09 | 0.17 |
| 123 | 2232.3  | -529 | 446,750 | 3,768,000 | 0.09 | 0.15 |
| 124 | 2482.3  | -529 | 447,000 | 3,768,000 | 0.05 | 0.05 |
| 125 | 2732.3  | -529 | 447,250 | 3,768,000 | 0.04 | 0.04 |
| 126 | 3482.3  | -529 | 448,000 | 3,768,000 | 0.03 | 0.04 |
| 127 | 3732.3  | -529 | 448,250 | 3,768,000 | 0.04 | 0.04 |
| 128 | 3982.3  | -529 | 448,500 | 3,768,000 | 0.05 | 0.04 |
| 129 | 4232.3  | -529 | 448,750 | 3,768,000 | 0.05 | 0.04 |
| 130 | 4482.3  | -529 | 449,000 | 3,768,000 | 0.05 | 0.04 |
| 131 | -3517.7 | -279 | 441,000 | 3,768,250 | 0.03 | 0.06 |
| 132 | -3267.7 | -279 | 441,250 | 3,768,250 | 0.04 | 0.06 |
| 133 | -3017.7 | -279 | 441,500 | 3,768,250 | 0.04 | 0.06 |

| 134 | -2767.7 | -279 | 441,750 | 3,768,250 | 0.05 | 0.07 |
|-----|---------|------|---------|-----------|------|------|
| 135 | -2517.7 | -279 | 442,000 | 3,768,250 | 0.06 | 0.08 |
| 136 | -2267.7 | -279 | 442,250 | 3,768,250 | 0.07 | 0.09 |
| 137 | -2017.7 | -279 | 442,500 | 3,768,250 | 0.09 | 0.11 |
| 138 | 3482.3  | -279 | 448,000 | 3,768,250 | 0.07 | 0.06 |
| 139 | 3732.3  | -279 | 448,250 | 3,768,250 | 0.06 | 0.06 |
| 140 | 3982.3  | -279 | 448,500 | 3,768,250 | 0.06 | 0.05 |
| 141 | 4232.3  | -279 | 448,750 | 3,768,250 | 0.05 | 0.05 |
| 142 | 4482.3  | -279 | 449,000 | 3,768,250 | 0.05 | 0.05 |
| 143 | -3517.7 | -29  | 441,000 | 3,768,500 | 0.05 | 0.05 |
| 144 | -3267.7 | -29  | 441,250 | 3,768,500 | 0.05 | 0.05 |
| 145 | -3017.7 | -29  | 441,500 | 3,768,500 | 0.05 | 0.05 |
| 146 | -2767.7 | -29  | 441,750 | 3,768,500 | 0.05 | 0.05 |
| 147 | -2517.7 | -29  | 442,000 | 3,768,500 | 0.05 | 0.06 |
| 148 | 3482.3  | -29  | 448,000 | 3,768,500 | 0.06 | 0.08 |
| 149 | 3732.3  | -29  | 448,250 | 3,768,500 | 0.06 | 0.07 |
| 150 | 3982.3  | -29  | 448,500 | 3,768,500 | 0.05 | 0.06 |
| 151 | 4232.3  | -29  | 448,750 | 3,768,500 | 0.05 | 0.06 |
| 152 | 4482.3  | -29  | 449,000 | 3,768,500 | 0.05 | 0.05 |
| 153 | -3517.7 | 221  | 441,000 | 3,768,750 | 0.03 | 0.02 |
| 154 | -3267.7 | 221  | 441,250 | 3,768,750 | 0.03 | 0.02 |
| 155 | -3017.7 | 221  | 441,500 | 3,768,750 | 0.03 | 0.02 |
| 156 | 3482.3  | 221  | 448,000 | 3,768,750 | 0.05 | 0.05 |
| 157 | 3732.3  | 221  | 448,250 | 3,768,750 | 0.05 | 0.05 |
| 158 | 3982.3  | 221  | 448,500 | 3,768,750 | 0.04 | 0.05 |
| 159 | 4232.3  | 221  | 448,750 | 3,768,750 | 0.04 | 0.05 |
| 160 | 4482.3  | 221  | 449,000 | 3,768,750 | 0.04 | 0.05 |
| 161 | -3517.7 | 471  | 441,000 | 3,769,000 | 0.03 | 0.02 |
| 162 | -3267.7 | 471  | 441,250 | 3,769,000 | 0.03 | 0.02 |
| 163 | -3017.7 | 471  | 441,500 | 3,769,000 | 0.04 | 0.02 |
| 164 | -2767.7 | 471  | 441,750 | 3,769,000 | 0.04 | 0.03 |
| 165 | -2517.7 | 471  | 442,000 | 3,769,000 | 0.05 | 0.04 |
| 166 | -2267.7 | 471  | 442,250 | 3,769,000 | 0.05 | 0.05 |
| 167 | 3232.3  | 471  | 447,750 | 3,769,000 | 0.05 | 0.08 |
| 168 | 3482.3  | 471  | 448,000 | 3,769,000 | 0.05 | 0.06 |
| 169 | 3732.3  | 471  | 448,250 | 3,769,000 | 0.05 | 0.05 |
| 170 | 3982.3  | 471  | 448,500 | 3,769,000 | 0.04 | 0.04 |
| 171 | 4232.3  | 471  | 448,750 | 3,769,000 | 0.04 | 0.04 |
| 172 | 4482.3  | 471  | 449,000 | 3,769,000 | 0.04 | 0.04 |
| 173 | -3517.7 | 721  | 441,000 | 3,769,250 | 0.03 | 0.02 |
| 174 | -3267.7 | 721  | 441,250 | 3,769,250 | 0.03 | 0.02 |
| 175 | -3017.7 | 721  | 441,500 | 3,769,250 | 0.03 | 0.03 |
| 176 | -2767.7 | 721  | 441,750 | 3,769,250 | 0.03 | 0.03 |
| 177 | -2517.7 | 721  | 442,000 | 3,769,250 | 0.03 | 0.04 |
| 178 | -2267.7 | 721  | 442,250 | 3,769,250 | 0.03 | 0.05 |

| 179 | 2482.3  | 721  | 447,000 | 3,769,250 | 0.05 | 0.10 |
|-----|---------|------|---------|-----------|------|------|
| 180 | 2732.3  | 721  | 447,250 | 3,769,250 | 0.05 | 0.10 |
| 181 | 2982.3  | 721  | 447,500 | 3,769,250 | 0.04 | 0.10 |
| 182 | 3232.3  | 721  | 447,750 | 3,769,250 | 0.04 | 0.10 |
| 183 | 3482.3  | 721  | 448,000 | 3,769,250 | 0.04 | 0.09 |
| 184 | 3732.3  | 721  | 448,250 | 3,769,250 | 0.04 | 0.08 |
| 185 | 3982.3  | 721  | 448,500 | 3,769,250 | 0.04 | 0.06 |
| 186 | 4232.3  | 721  | 448,750 | 3,769,250 | 0.04 | 0.05 |
| 187 | 4482.3  | 721  | 449,000 | 3,769,250 | 0.03 | 0.04 |
| 188 | -3267.7 | 971  | 441,250 | 3,769,500 | 0.02 | 0.02 |
| 189 | -3017.7 | 971  | 441,500 | 3,769,500 | 0.02 | 0.03 |
| 190 | -2767.7 | 971  | 441,750 | 3,769,500 | 0.02 | 0.03 |
| 191 | -2517.7 | 971  | 442,000 | 3,769,500 | 0.02 | 0.04 |
| 192 | -2267.7 | 971  | 442,250 | 3,769,500 | 0.02 | 0.04 |
| 193 | -2017.7 | 971  | 442,500 | 3,769,500 | 0.02 | 0.04 |
| 194 | -1767.7 | 971  | 442,750 | 3,769,500 | 0.02 | 0.03 |
| 195 | -1517.7 | 971  | 443,000 | 3,769,500 | 0.02 | 0.04 |
| 196 | -1267.7 | 971  | 443,250 | 3,769,500 | 0.03 | 0.05 |
| 197 | -1017.7 | 971  | 443,500 | 3,769,500 | 0.04 | 0.04 |
| 198 | -767.7  | 971  | 443,750 | 3,769,500 | 0.04 | 0.04 |
| 199 | -517.7  | 971  | 444,000 | 3,769,500 | 0.03 | 0.04 |
| 200 | -267.7  | 971  | 444,250 | 3,769,500 | 0.02 | 0.03 |
| 201 | -17.7   | 971  | 444,500 | 3,769,500 | 0.03 | 0.02 |
| 202 | 232.3   | 971  | 444,750 | 3,769,500 | 0.03 | 0.03 |
| 203 | 482.3   | 971  | 445,000 | 3,769,500 | 0.03 | 0.04 |
| 204 | 732.3   | 971  | 445,250 | 3,769,500 | 0.03 | 0.04 |
| 205 | 982.3   | 971  | 445,500 | 3,769,500 | 0.04 | 0.03 |
| 206 | 1232.3  | 971  | 445,750 | 3,769,500 | 0.05 | 0.05 |
| 207 | 1482.3  | 971  | 446,000 | 3,769,500 | 0.03 | 0.05 |
| 208 | 1732.3  | 971  | 446,250 | 3,769,500 | 0.03 | 0.05 |
| 209 | 1982.3  | 971  | 446,500 | 3,769,500 | 0.04 | 0.06 |
| 210 | 2232.3  | 971  | 446,750 | 3,769,500 | 0.05 | 0.08 |
| 211 | 2482.3  | 971  | 447,000 | 3,769,500 | 0.05 | 0.08 |
| 212 | 2732.3  | 971  | 447,250 | 3,769,500 | 0.04 | 0.06 |
| 213 | 2982.3  | 971  | 447,500 | 3,769,500 | 0.04 | 0.07 |
| 214 | 3232.3  | 971  | 447,750 | 3,769,500 | 0.04 | 0.07 |
| 215 | 3482.3  | 971  | 448,000 | 3,769,500 | 0.03 | 0.08 |
| 216 | 3732.3  | 971  | 448,250 | 3,769,500 | 0.03 | 0.07 |
| 217 | -3267.7 | 1221 | 441,250 | 3,769,750 | 0.02 | 0.02 |
| 218 | -3017.7 | 1221 | 441,500 | 3,769,750 | 0.01 | 0.03 |
| 219 | -2767.7 | 1221 | 441,750 | 3,769,750 | 0.01 | 0.03 |
| 220 | -2517.7 | 1221 | 442,000 | 3,769,750 | 0.01 | 0.04 |
| 221 | -2267.7 | 1221 | 442,250 | 3,769,750 | 0.01 | 0.03 |
| 222 | -2017.7 | 1221 | 442,500 | 3,769,750 | 0.01 | 0.03 |
| 223 | -1767.7 | 1221 | 442,750 | 3,769,750 | 0.02 | 0.03 |

| 224 | -1517.7  | 1221   | 443,000 | 3,769,750 | 0.02 | 0.04 |
|-----|----------|--------|---------|-----------|------|------|
| 225 | -1267.7  | 1221   | 443,250 | 3,769,750 | 0.03 | 0.04 |
| 226 | -1017.7  | 1221   | 443,500 | 3,769,750 | 0.03 | 0.04 |
| 227 | -767.7   | 1221   | 443,750 | 3,769,750 | 0.03 | 0.04 |
| 228 | -517.7   | 1221   | 444,000 | 3,769,750 | 0.02 | 0.03 |
| 229 | -267.7   | 1221   | 444,250 | 3,769,750 | 0.02 | 0.02 |
| 230 | -17.7    | 1221   | 444,500 | 3,769,750 | 0.02 | 0.02 |
| 231 | 232.3    | 1221   | 444,750 | 3,769,750 | 0.02 | 0.03 |
| 232 | 482.3    | 1221   | 445,000 | 3,769,750 | 0.02 | 0.03 |
| 233 | 732.3    | 1221   | 445,250 | 3,769,750 | 0.03 | 0.03 |
| 234 | 982.3    | 1221   | 445,500 | 3,769,750 | 0.03 | 0.03 |
| 235 | 1232.3   | 1221   | 445,750 | 3,769,750 | 0.03 | 0.04 |
| 236 | 1482.3   | 1221   | 446,000 | 3,769,750 | 0.03 | 0.05 |
| 237 | 1732.3   | 1221   | 446,250 | 3,769,750 | 0.03 | 0.05 |
| 238 | 1982.3   | 1221   | 446,500 | 3,769,750 | 0.03 | 0.05 |
| 239 | 2232.3   | 1221   | 446,750 | 3,769,750 | 0.04 | 0.06 |
| 240 | 2482.3   | 1221   | 447,000 | 3,769,750 | 0.04 | 0.07 |
| 241 | 2732.3   | 1221   | 447,250 | 3,769,750 | 0.03 | 0.07 |
| 242 | 2982.3   | 1221   | 447,500 | 3,769,750 | 0.03 | 0.06 |
| 243 | 3232.3   | 1221   | 447,750 | 3,769,750 | 0.03 | 0.05 |
| 244 | 3482.3   | 1221   | 448,000 | 3,769,750 | 0.03 | 0.05 |
| 245 | 3732.3   | 1221   | 448,250 | 3,769,750 | 0.03 | 0.06 |
| 246 | -2828.12 | 251.91 | 441,690 | 3,768,781 | 0.03 | 0.02 |
| 247 | -2793.79 | 238.18 | 441,724 | 3,768,767 | 0.03 | 0.02 |
| 248 | -2786.92 | 330.88 | 441,731 | 3,768,860 | 0.04 | 0.02 |
| 249 | -2550.03 | 325.73 | 441,968 | 3,768,855 | 0.05 | 0.03 |
| 250 | -2503.68 | 329.16 | 442,014 | 3,768,858 | 0.05 | 0.03 |
| 251 | -2414.42 | 346.32 | 442,103 | 3,768,875 | 0.05 | 0.04 |
| 252 | -2290.83 | 348.04 | 442,227 | 3,768,877 | 0.06 | 0.05 |
| 253 | -2175.82 | 342.89 | 442,342 | 3,768,872 | 0.07 | 0.06 |
| 254 | -2186.12 | 456.19 | 442,332 | 3,768,985 | 0.05 | 0.06 |
| 255 | -2270.23 | 469.92 | 442,248 | 3,768,999 | 0.05 | 0.05 |
| 256 | -2201.57 | 517.98 | 442,316 | 3,769,047 | 0.04 | 0.06 |
| 257 | -2141.49 | 590.08 | 442,376 | 3,769,119 | 0.03 | 0.06 |
| 258 | -2043.64 | 645.01 | 442,474 | 3,769,174 | 0.03 | 0.05 |
| 259 | -1962.96 | 658.74 | 442,555 | 3,769,188 | 0.03 | 0.05 |
| 260 | -1820.49 | 650.16 | 442,697 | 3,769,179 | 0.03 | 0.05 |
| 261 | -1509.79 | 658.74 | 443,008 | 3,769,188 | 0.03 | 0.05 |
| 262 | -1123.56 | 672.47 | 443,394 | 3,769,201 | 0.05 | 0.07 |
| 263 | -915.85  | 655.31 | 443,602 | 3,769,184 | 0.05 | 0.07 |
| 264 | -809.43  | 657.02 | 443,708 | 3,769,186 | 0.06 | 0.06 |
| 265 | -579.4   | 686.21 | 443,938 | 3,769,215 | 0.05 | 0.04 |
| 266 | -291.02  | 694.79 | 444,227 | 3,769,224 | 0.04 | 0.03 |
| 267 | -9.5     | 711.95 | 444,508 | 3,769,241 | 0.03 | 0.03 |
| 268 | 373.29   | 710.24 | 444,891 | 3,769,239 | 0.03 | 0.05 |

| 269 | 718.33   | 717.1    | 445,236 | 3,769,246 | 0.05 | 0.05 |
|-----|----------|----------|---------|-----------|------|------|
| 270 | 1056.49  | 735.99   | 445,574 | 3,769,265 | 0.06 | 0.05 |
| 271 | 1516.53  | 761.74   | 446,034 | 3,769,291 | 0.04 | 0.06 |
| 272 | 1949.11  | 777.18   | 446,467 | 3,769,306 | 0.05 | 0.07 |
| 273 | 2330.19  | 784.05   | 446,848 | 3,769,313 | 0.07 | 0.11 |
| 274 | 2359.37  | 615.83   | 446,877 | 3,769,145 | 0.09 | 0.15 |
| 275 | 2692.39  | 614.11   | 447,210 | 3,769,143 | 0.05 | 0.11 |
| 276 | 2809.11  | 588.36   | 447,327 | 3,769,117 | 0.05 | 0.12 |
| 277 | 2932.71  | 514.55   | 447,450 | 3,769,043 | 0.06 | 0.12 |
| 278 | 2967.04  | 488.8    | 447,485 | 3,769,018 | 0.06 | 0.11 |
| 279 | 3083.77  | 346.32   | 447,602 | 3,768,875 | 0.06 | 0.07 |
| 280 | 3112.95  | 202.13   | 447,631 | 3,768,731 | 0.06 | 0.06 |
| 281 | 3291.47  | 195.27   | 447,809 | 3,768,724 | 0.06 | 0.06 |
| 282 | 3286.32  | -86.25   | 447,804 | 3,768,443 | 0.07 | 0.08 |
| 283 | 3279.46  | -278.51  | 447,797 | 3,768,250 | 0.07 | 0.06 |
| 284 | 3274.31  | -415.83  | 447,792 | 3,768,113 | 0.05 | 0.04 |
| 285 | 3303.49  | -536     | 447,821 | 3,767,993 | 0.03 | 0.04 |
| 286 | 3391.03  | -656.16  | 447,909 | 3,767,873 | 0.04 | 0.03 |
| 287 | 3495.74  | -699.07  | 448,013 | 3,767,830 | 0.04 | 0.04 |
| 288 | 3595.31  | -700.79  | 448,113 | 3,767,828 | 0.04 | 0.04 |
| 289 | 3560.97  | -860.43  | 448,079 | 3,767,668 | 0.10 | 0.09 |
| 290 | 3339.54  | -867.29  | 447,857 | 3,767,662 | 0.11 | 0.11 |
| 291 | 3131.83  | -867.29  | 447,650 | 3,767,662 | 0.11 | 0.11 |
| 292 | 3102.65  | -841.55  | 447,620 | 3,767,687 | 0.09 | 0.08 |
| 293 | 3104.36  | -702.5   | 447,622 | 3,767,826 | 0.04 | 0.04 |
| 294 | 3106.08  | -542.86  | 447,624 | 3,767,986 | 0.04 | 0.03 |
| 295 | 2886.36  | -536     | 447,404 | 3,767,993 | 0.04 | 0.04 |
| 296 | 2869.19  | -475.91  | 447,387 | 3,768,053 | 0.04 | 0.04 |
| 297 | 2634.02  | -477.63  | 447,152 | 3,768,051 | 0.04 | 0.04 |
| 298 | 2355.94  | -472.48  | 446,874 | 3,768,056 | 0.08 | 0.08 |
| 299 | 1974.86  | -467.33  | 446,493 | 3,768,061 | 0.11 | 0.17 |
| 300 | 1509.67  | -455.32  | 446,027 | 3,768,074 | 0.15 | 0.25 |
| 301 | 1092.54  | -455.32  | 445,610 | 3,768,074 | 0.10 | 0.18 |
| 302 | 733.78   | -450.17  | 445,252 | 3,768,079 | 0.09 | 0.17 |
| 303 | 735.49   | -683.62  | 445,253 | 3,767,845 | 0.10 | 0.14 |
| 304 | 728.63   | -856.99  | 445,246 | 3,767,672 | 0.28 | 0.30 |
| 305 | 469.42   | -853.56  | 444,987 | 3,767,675 | 0.24 | 0.27 |
| 306 | 110.66   | -839.83  | 444,628 | 3,767,689 | 0.39 | 0.83 |
| 307 | 110.66   | -1020.07 | 444,628 | 3,767,509 | 0.20 | 0.37 |
| 308 | -138.24  | -935.96  | 444,380 | 3,767,593 | 0.26 | 0.56 |
| 309 | -397.45  | -829.53  | 444,120 | 3,767,699 | 0.26 | 0.46 |
| 310 | -646.35  | -724.82  | 443,871 | 3,767,804 | 0.30 | 0.51 |
| 311 | -914.14  | -620.11  | 443,604 | 3,767,909 | 0.38 | 0.57 |
| 312 | -1274.62 | -465.62  | 443,243 | 3,768,063 | 0.33 | 0.30 |
| 313 | -1659.13 | -307.69  | 442,859 | 3,768,221 | 0.21 | 0.30 |

| 314 | -1880.57 | -216.71 | 442,637 | 3,768,312 | 0.09 | 0.12 |
|-----|----------|---------|---------|-----------|------|------|
| 315 | -2211.87 | -87.97  | 442,306 | 3,768,441 | 0.07 | 0.08 |
| 316 | -2512.27 | 42.49   | 442,005 | 3,768,571 | 0.04 | 0.04 |
| 317 | -2622.13 | 87.12   | 441,896 | 3,768,616 | 0.04 | 0.03 |
| 318 | -2737.14 | 128.32  | 441,781 | 3,768,657 | 0.04 | 0.03 |
| 319 | -2833.27 | 169.52  | 441,684 | 3,768,698 | 0.03 | 0.02 |

24-Hour PM10 Concentrations (µg/m³) from Operational Activities - Project Compared to Baseline

|    |         | (P6/ ··· / | •         |           |         |         |
|----|---------|------------|-----------|-----------|---------|---------|
| ID | X (m)   | Y (m)      | UTM X (m) | UTM Y (m) | Phase 1 | Phase 2 |
| 1  | -2017.7 | -1529      | 442,500   | 3,767,000 | 0.05    | 0.09    |
| 2  | -1767.7 | -1529      | 442,750   | 3,767,000 | 0.07    | 0.12    |
| 3  | -1517.7 | -1529      | 443,000   | 3,767,000 | 0.10    | 0.16    |
| 4  | -1267.7 | -1529      | 443,250   | 3,767,000 | 0.11    | 0.17    |
| 5  | -1017.7 | -1529      | 443,500   | 3,767,000 | 0.14    | 0.20    |
| 6  | -767.7  | -1529      | 443,750   | 3,767,000 | 0.15    | 0.19    |
| 7  | -517.7  | -1529      | 444,000   | 3,767,000 | 0.13    | 0.18    |
| 8  | -267.7  | -1529      | 444,250   | 3,767,000 | 0.13    | 0.22    |
| 9  | -17.7   | -1529      | 444,500   | 3,767,000 | 0.15    | 0.21    |
| 10 | 232.3   | -1529      | 444,750   | 3,767,000 | 0.13    | 0.18    |
| 11 | 482.3   | -1529      | 445,000   | 3,767,000 | 0.13    | 0.18    |
| 12 | 732.3   | -1529      | 445,250   | 3,767,000 | 0.23    | 0.27    |
| 13 | 982.3   | -1529      | 445,500   | 3,767,000 | 0.11    | 0.15    |
| 14 | 1232.3  | -1529      | 445,750   | 3,767,000 | 0.10    | 0.15    |
| 15 | 1482.3  | -1529      | 446,000   | 3,767,000 | 0.10    | 0.14    |
| 16 | 1732.3  | -1529      | 446,250   | 3,767,000 | 0.09    | 0.11    |
| 17 | 1982.3  | -1529      | 446,500   | 3,767,000 | 0.09    | 0.10    |
| 18 | 2232.3  | -1529      | 446,750   | 3,767,000 | 0.09    | 0.10    |
| 19 | 2482.3  | -1529      | 447,000   | 3,767,000 | 0.07    | 0.09    |
| 20 | 2732.3  | -1529      | 447,250   | 3,767,000 | 0.07    | 0.09    |
| 21 | 2982.3  | -1529      | 447,500   | 3,767,000 | 0.07    | 0.07    |
| 22 | 3232.3  | -1529      | 447,750   | 3,767,000 | 0.07    | 0.08    |
| 23 | 3482.3  | -1529      | 448,000   | 3,767,000 | 0.07    | 0.07    |
| 24 | 3732.3  | -1529      | 448,250   | 3,767,000 | 0.06    | 0.07    |
| 25 | 3982.3  | -1529      | 448,500   | 3,767,000 | 0.06    | 0.06    |
| 26 | 4232.3  | -1529      | 448,750   | 3,767,000 | 0.05    | 0.05    |
| 27 | 4482.3  | -1529      | 449,000   | 3,767,000 | 0.04    | 0.04    |
| 28 | -2017.7 | -1279      | 442,500   | 3,767,250 | 0.06    | 0.07    |
| 29 | -1767.7 | -1279      | 442,750   | 3,767,250 | 0.07    | 0.11    |
| 30 | -1517.7 | -1279      | 443,000   | 3,767,250 | 0.09    | 0.16    |
| 31 | -1267.7 | -1279      | 443,250   | 3,767,250 | 0.12    | 0.20    |
| 32 | -1017.7 | -1279      | 443,500   | 3,767,250 | 0.16    | 0.24    |
| 33 | -767.7  | -1279      | 443,750   | 3,767,250 | 0.19    | 0.25    |
| 34 | -517.7  | -1279      | 444,000   | 3,767,250 | 0.18    | 0.25    |
| 35 | -267.7  | -1279      | 444,250   | 3,767,250 | 0.16    | 0.29    |
| 36 | -17.7   | -1279      | 444,500   | 3,767,250 | 0.18    | 0.29    |
| 37 | 232.3   | -1279      | 444,750   | 3,767,250 | 0.14    | 0.24    |
| 38 | 482.3   | -1279      | 445,000   | 3,767,250 | 0.15    | 0.20    |
| 39 | 732.3   | -1279      | 445,250   | 3,767,250 | 0.25    | 0.29    |
| 40 | 982.3   | -1279      | 445,500   | 3,767,250 | 0.14    | 0.18    |
| 41 | 1232.3  | -1279      | 445,750   | 3,767,250 | 0.12    | 0.17    |
| 42 | 1482.3  | -1279      | 446,000   | 3,767,250 | 0.13    | 0.18    |
| 43 | 1732.3  | -1279      | 446,250   | 3,767,250 | 0.11    | 0.14    |
| 73 | 1/32.3  | 12/3       | T-TU, 23U | 3,707,230 | 0.11    | 0.17    |

| 44 | 1982.3  | -1279 | 446,500 | 3,767,250 | 0.11 | 0.12 |
|----|---------|-------|---------|-----------|------|------|
| 45 | 2232.3  | -1279 | 446,750 | 3,767,250 | 0.10 | 0.12 |
| 46 | 2482.3  | -1279 | 447,000 | 3,767,250 | 0.09 | 0.12 |
| 47 | 2732.3  | -1279 | 447,250 | 3,767,250 | 0.09 | 0.10 |
| 48 | 2982.3  | -1279 | 447,500 | 3,767,250 | 0.09 | 0.10 |
| 49 | 3232.3  | -1279 | 447,750 | 3,767,250 | 0.08 | 0.08 |
| 50 | 3482.3  | -1279 | 448,000 | 3,767,250 | 0.08 | 0.08 |
| 51 | 3732.3  | -1279 | 448,250 | 3,767,250 | 0.07 | 0.07 |
| 52 | 3982.3  | -1279 | 448,500 | 3,767,250 | 0.07 | 0.07 |
| 53 | 4232.3  | -1279 | 448,750 | 3,767,250 | 0.06 | 0.06 |
| 54 | 4482.3  | -1279 | 449,000 | 3,767,250 | 0.05 | 0.05 |
| 55 | -2017.7 | -1029 | 442,500 | 3,767,500 | 0.07 | 0.10 |
| 56 | -1767.7 | -1029 | 442,750 | 3,767,500 | 0.08 | 0.10 |
| 57 | -1517.7 | -1029 | 443,000 | 3,767,500 | 0.09 | 0.14 |
| 58 | -1267.7 | -1029 | 443,250 | 3,767,500 | 0.13 | 0.22 |
| 59 | -1017.7 | -1029 | 443,500 | 3,767,500 | 0.19 | 0.28 |
| 60 | -767.7  | -1029 | 443,750 | 3,767,500 | 0.23 | 0.32 |
| 61 | -517.7  | -1029 | 444,000 | 3,767,500 | 0.25 | 0.35 |
| 62 | -267.7  | -1029 | 444,250 | 3,767,500 | 0.25 | 0.42 |
| 63 | -17.7   | -1029 | 444,500 | 3,767,500 | 0.27 | 0.48 |
| 64 | 232.3   | -1029 | 444,750 | 3,767,500 | 0.18 | 0.34 |
| 65 | 482.3   | -1029 | 445,000 | 3,767,500 | 0.18 | 0.21 |
| 66 | 732.3   | -1029 | 445,250 | 3,767,500 | 0.25 | 0.30 |
| 67 | 982.3   | -1029 | 445,500 | 3,767,500 | 0.20 | 0.25 |
| 68 | 1232.3  | -1029 | 445,750 | 3,767,500 | 0.19 | 0.24 |
| 69 | 1482.3  | -1029 | 446,000 | 3,767,500 | 0.18 | 0.24 |
| 70 | 1732.3  | -1029 | 446,250 | 3,767,500 | 0.16 | 0.20 |
| 71 | 1982.3  | -1029 | 446,500 | 3,767,500 | 0.15 | 0.17 |
| 72 | 2232.3  | -1029 | 446,750 | 3,767,500 | 0.15 | 0.18 |
| 73 | 2482.3  | -1029 | 447,000 | 3,767,500 | 0.13 | 0.16 |
| 74 | 2732.3  | -1029 | 447,250 | 3,767,500 | 0.13 | 0.14 |
| 75 | 2982.3  | -1029 | 447,500 | 3,767,500 | 0.12 | 0.12 |
| 76 | 3232.3  | -1029 | 447,750 | 3,767,500 | 0.11 | 0.11 |
| 77 | 3482.3  | -1029 | 448,000 | 3,767,500 | 0.11 | 0.11 |
| 78 | 3732.3  | -1029 | 448,250 | 3,767,500 | 0.10 | 0.10 |
| 79 | 3982.3  | -1029 | 448,500 | 3,767,500 | 0.10 | 0.10 |
| 80 | 4232.3  | -1029 | 448,750 | 3,767,500 | 0.10 | 0.10 |
| 81 | 4482.3  | -1029 | 449,000 | 3,767,500 | 0.09 | 0.08 |
| 82 | -3017.7 | -779  | 441,500 | 3,767,750 | 0.06 | 0.06 |
| 83 | -2767.7 | -779  | 441,750 | 3,767,750 | 0.07 | 0.07 |
| 84 | -2517.7 | -779  | 442,000 | 3,767,750 | 0.07 | 0.08 |
| 85 | -2267.7 | -779  | 442,250 | 3,767,750 | 0.07 | 0.10 |
| 86 | -2017.7 | -779  | 442,500 | 3,767,750 | 0.07 | 0.12 |
| 87 | -1767.7 | -779  | 442,750 | 3,767,750 | 0.08 | 0.14 |
| 88 | -1517.7 | -779  | 443,000 | 3,767,750 | 0.12 | 0.16 |

| 89  | -1267.7 | -779 | 443,250 | 3,767,750 | 0.15 | 0.22 |
|-----|---------|------|---------|-----------|------|------|
| 90  | -1017.7 | -779 | 443,500 | 3,767,750 | 0.24 | 0.37 |
| 91  | -767.7  | -779 | 443,750 | 3,767,750 | 0.34 | 0.48 |
| 92  | -517.7  | -779 | 444,000 | 3,767,750 | 0.35 | 0.55 |
| 93  | 732.3   | -779 | 445,250 | 3,767,750 | 0.24 | 0.28 |
| 94  | 982.3   | -779 | 445,500 | 3,767,750 | 0.26 | 0.31 |
| 95  | 1232.3  | -779 | 445,750 | 3,767,750 | 0.26 | 0.32 |
| 96  | 1482.3  | -779 | 446,000 | 3,767,750 | 0.25 | 0.32 |
| 97  | 1732.3  | -779 | 446,250 | 3,767,750 | 0.22 | 0.27 |
| 98  | 1982.3  | -779 | 446,500 | 3,767,750 | 0.19 | 0.24 |
| 99  | 2232.3  | -779 | 446,750 | 3,767,750 | 0.18 | 0.22 |
| 100 | 2482.3  | -779 | 447,000 | 3,767,750 | 0.18 | 0.21 |
| 101 | 2732.3  | -779 | 447,250 | 3,767,750 | 0.14 | 0.14 |
| 102 | 2982.3  | -779 | 447,500 | 3,767,750 | 0.12 | 0.12 |
| 103 | 3732.3  | -779 | 448,250 | 3,767,750 | 0.12 | 0.11 |
| 104 | 3982.3  | -779 | 448,500 | 3,767,750 | 0.12 | 0.11 |
| 105 | 4232.3  | -779 | 448,750 | 3,767,750 | 0.11 | 0.12 |
| 106 | 4482.3  | -779 | 449,000 | 3,767,750 | 0.10 | 0.10 |
| 107 | -3517.7 | -529 | 441,000 | 3,768,000 | 0.05 | 0.08 |
| 108 | -3267.7 | -529 | 441,250 | 3,768,000 | 0.06 | 0.08 |
| 109 | -3017.7 | -529 | 441,500 | 3,768,000 | 0.07 | 0.09 |
| 110 | -2767.7 | -529 | 441,750 | 3,768,000 | 0.08 | 0.10 |
| 111 | -2517.7 | -529 | 442,000 | 3,768,000 | 0.09 | 0.11 |
| 112 | -2267.7 | -529 | 442,250 | 3,768,000 | 0.10 | 0.12 |
| 113 | -2017.7 | -529 | 442,500 | 3,768,000 | 0.11 | 0.14 |
| 114 | -1767.7 | -529 | 442,750 | 3,768,000 | 0.13 | 0.18 |
| 115 | -1517.7 | -529 | 443,000 | 3,768,000 | 0.18 | 0.24 |
| 116 | -1267.7 | -529 | 443,250 | 3,768,000 | 0.36 | 0.44 |
| 117 | 732.3   | -529 | 445,250 | 3,768,000 | 0.14 | 0.21 |
| 118 | 982.3   | -529 | 445,500 | 3,768,000 | 0.15 | 0.21 |
| 119 | 1232.3  | -529 | 445,750 | 3,768,000 | 0.18 | 0.25 |
| 120 | 1482.3  | -529 | 446,000 | 3,768,000 | 0.19 | 0.28 |
| 121 | 1732.3  | -529 | 446,250 | 3,768,000 | 0.18 | 0.23 |
| 122 | 1982.3  | -529 | 446,500 | 3,768,000 | 0.15 | 0.22 |
| 123 | 2232.3  | -529 | 446,750 | 3,768,000 | 0.15 | 0.21 |
| 124 | 2482.3  | -529 | 447,000 | 3,768,000 | 0.10 | 0.11 |
| 125 | 2732.3  | -529 | 447,250 | 3,768,000 | 0.09 | 0.09 |
| 126 | 3482.3  | -529 | 448,000 | 3,768,000 | 0.08 | 0.08 |
| 127 | 3732.3  | -529 | 448,250 | 3,768,000 | 0.08 | 0.08 |
| 128 | 3982.3  | -529 | 448,500 | 3,768,000 | 0.09 | 0.08 |
| 129 | 4232.3  | -529 | 448,750 | 3,768,000 | 0.09 | 0.08 |
| 130 | 4482.3  | -529 | 449,000 | 3,768,000 | 0.08 | 0.07 |
| 131 | -3517.7 | -279 | 441,000 | 3,768,250 | 0.06 | 0.08 |
| 132 | -3267.7 | -279 | 441,250 | 3,768,250 | 0.06 | 0.08 |
| 133 | -3017.7 | -279 | 441,500 | 3,768,250 | 0.07 | 0.09 |

| 134 | -2767.7 | -279 | 441,750 | 3,768,250 | 0.08 | 0.10 |
|-----|---------|------|---------|-----------|------|------|
| 135 | -2517.7 | -279 | 442,000 | 3,768,250 | 0.09 | 0.11 |
| 136 | -2267.7 | -279 | 442,250 | 3,768,250 | 0.11 | 0.13 |
| 137 | -2017.7 | -279 | 442,500 | 3,768,250 | 0.14 | 0.17 |
| 138 | 3482.3  | -279 | 448,000 | 3,768,250 | 0.10 | 0.09 |
| 139 | 3732.3  | -279 | 448,250 | 3,768,250 | 0.09 | 0.09 |
| 140 | 3982.3  | -279 | 448,500 | 3,768,250 | 0.09 | 0.09 |
| 141 | 4232.3  | -279 | 448,750 | 3,768,250 | 0.08 | 0.08 |
| 142 | 4482.3  | -279 | 449,000 | 3,768,250 | 0.08 | 0.07 |
| 143 | -3517.7 | -29  | 441,000 | 3,768,500 | 0.09 | 0.09 |
| 144 | -3267.7 | -29  | 441,250 | 3,768,500 | 0.08 | 0.08 |
| 145 | -3017.7 | -29  | 441,500 | 3,768,500 | 0.08 | 0.09 |
| 146 | -2767.7 | -29  | 441,750 | 3,768,500 | 0.09 | 0.10 |
| 147 | -2517.7 | -29  | 442,000 | 3,768,500 | 0.10 | 0.10 |
| 148 | 3482.3  | -29  | 448,000 | 3,768,500 | 0.09 | 0.10 |
| 149 | 3732.3  | -29  | 448,250 | 3,768,500 | 0.09 | 0.10 |
| 150 | 3982.3  | -29  | 448,500 | 3,768,500 | 0.08 | 0.09 |
| 151 | 4232.3  | -29  | 448,750 | 3,768,500 | 0.08 | 0.08 |
| 152 | 4482.3  | -29  | 449,000 | 3,768,500 | 0.07 | 0.08 |
| 153 | -3517.7 | 221  | 441,000 | 3,768,750 | 0.04 | 0.04 |
| 154 | -3267.7 | 221  | 441,250 | 3,768,750 | 0.05 | 0.04 |
| 155 | -3017.7 | 221  | 441,500 | 3,768,750 | 0.05 | 0.04 |
| 156 | 3482.3  | 221  | 448,000 | 3,768,750 | 0.08 | 0.08 |
| 157 | 3732.3  | 221  | 448,250 | 3,768,750 | 0.07 | 0.08 |
| 158 | 3982.3  | 221  | 448,500 | 3,768,750 | 0.07 | 0.07 |
| 159 | 4232.3  | 221  | 448,750 | 3,768,750 | 0.06 | 0.07 |
| 160 | 4482.3  | 221  | 449,000 | 3,768,750 | 0.06 | 0.07 |
| 161 | -3517.7 | 471  | 441,000 | 3,769,000 | 0.04 | 0.03 |
| 162 | -3267.7 | 471  | 441,250 | 3,769,000 | 0.04 | 0.03 |
| 163 | -3017.7 | 471  | 441,500 | 3,769,000 | 0.05 | 0.04 |
| 164 | -2767.7 | 471  | 441,750 | 3,769,000 | 0.06 | 0.05 |
| 165 | -2517.7 | 471  | 442,000 | 3,769,000 | 0.06 | 0.06 |
| 166 | -2267.7 | 471  | 442,250 | 3,769,000 | 0.07 | 0.07 |
| 167 | 3232.3  | 471  | 447,750 | 3,769,000 | 0.07 | 0.11 |
| 168 | 3482.3  | 471  | 448,000 | 3,769,000 | 0.07 | 0.09 |
| 169 | 3732.3  | 471  | 448,250 | 3,769,000 | 0.07 | 0.07 |
| 170 | 3982.3  | 471  | 448,500 | 3,769,000 | 0.06 | 0.06 |
| 171 | 4232.3  | 471  | 448,750 | 3,769,000 | 0.06 | 0.06 |
| 172 | 4482.3  | 471  | 449,000 | 3,769,000 | 0.06 | 0.05 |
| 173 | -3517.7 | 721  | 441,000 | 3,769,250 | 0.04 | 0.03 |
| 174 | -3267.7 | 721  | 441,250 | 3,769,250 | 0.04 | 0.03 |
| 175 | -3017.7 | 721  | 441,500 | 3,769,250 | 0.04 | 0.04 |
| 176 | -2767.7 | 721  | 441,750 | 3,769,250 | 0.04 | 0.04 |
| 177 | -2517.7 | 721  | 442,000 | 3,769,250 | 0.04 | 0.05 |
| 178 | -2267.7 | 721  | 442,250 | 3,769,250 | 0.04 | 0.06 |

| 179 | 2482.3  | 721  | 447,000 | 3,769,250 | 0.09 | 0.13 |
|-----|---------|------|---------|-----------|------|------|
| 180 | 2732.3  | 721  | 447,250 | 3,769,250 | 0.07 | 0.12 |
| 181 | 2982.3  | 721  | 447,500 | 3,769,250 | 0.06 | 0.12 |
| 182 | 3232.3  | 721  | 447,750 | 3,769,250 | 0.06 | 0.12 |
| 183 | 3482.3  | 721  | 448,000 | 3,769,250 | 0.06 | 0.11 |
| 184 | 3732.3  | 721  | 448,250 | 3,769,250 | 0.06 | 0.10 |
| 185 | 3982.3  | 721  | 448,500 | 3,769,250 | 0.05 | 0.08 |
| 186 | 4232.3  | 721  | 448,750 | 3,769,250 | 0.05 | 0.07 |
| 187 | 4482.3  | 721  | 449,000 | 3,769,250 | 0.05 | 0.06 |
| 188 | -3267.7 | 971  | 441,250 | 3,769,500 | 0.03 | 0.03 |
| 189 | -3017.7 | 971  | 441,500 | 3,769,500 | 0.03 | 0.04 |
| 190 | -2767.7 | 971  | 441,750 | 3,769,500 | 0.03 | 0.04 |
| 191 | -2517.7 | 971  | 442,000 | 3,769,500 | 0.03 | 0.05 |
| 192 | -2267.7 | 971  | 442,250 | 3,769,500 | 0.03 | 0.06 |
| 193 | -2017.7 | 971  | 442,500 | 3,769,500 | 0.03 | 0.05 |
| 194 | -1767.7 | 971  | 442,750 | 3,769,500 | 0.03 | 0.05 |
| 195 | -1517.7 | 971  | 443,000 | 3,769,500 | 0.03 | 0.06 |
| 196 | -1267.7 | 971  | 443,250 | 3,769,500 | 0.04 | 0.06 |
| 197 | -1017.7 | 971  | 443,500 | 3,769,500 | 0.05 | 0.06 |
| 198 | -767.7  | 971  | 443,750 | 3,769,500 | 0.05 | 0.05 |
| 199 | -517.7  | 971  | 444,000 | 3,769,500 | 0.04 | 0.05 |
| 200 | -267.7  | 971  | 444,250 | 3,769,500 | 0.04 | 0.04 |
| 201 | -17.7   | 971  | 444,500 | 3,769,500 | 0.04 | 0.04 |
| 202 | 232.3   | 971  | 444,750 | 3,769,500 | 0.04 | 0.05 |
| 203 | 482.3   | 971  | 445,000 | 3,769,500 | 0.04 | 0.05 |
| 204 | 732.3   | 971  | 445,250 | 3,769,500 | 0.05 | 0.05 |
| 205 | 982.3   | 971  | 445,500 | 3,769,500 | 0.06 | 0.05 |
| 206 | 1232.3  | 971  | 445,750 | 3,769,500 | 0.06 | 0.06 |
| 207 | 1482.3  | 971  | 446,000 | 3,769,500 | 0.05 | 0.07 |
| 208 | 1732.3  | 971  | 446,250 | 3,769,500 | 0.05 | 0.07 |
| 209 | 1982.3  | 971  | 446,500 | 3,769,500 | 0.06 | 0.08 |
| 210 | 2232.3  | 971  | 446,750 | 3,769,500 | 0.08 | 0.12 |
| 211 | 2482.3  | 971  | 447,000 | 3,769,500 | 0.08 | 0.12 |
| 212 | 2732.3  | 971  | 447,250 | 3,769,500 | 0.06 | 0.09 |
| 213 | 2982.3  | 971  | 447,500 | 3,769,500 | 0.06 | 0.09 |
| 214 | 3232.3  | 971  | 447,750 | 3,769,500 | 0.06 | 0.09 |
| 215 | 3482.3  | 971  | 448,000 | 3,769,500 | 0.05 | 0.09 |
| 216 | 3732.3  | 971  | 448,250 | 3,769,500 | 0.05 | 0.09 |
| 217 | -3267.7 | 1221 | 441,250 | 3,769,750 | 0.02 | 0.03 |
| 218 | -3017.7 | 1221 | 441,500 | 3,769,750 | 0.02 | 0.04 |
| 219 | -2767.7 | 1221 | 441,750 | 3,769,750 | 0.02 | 0.04 |
| 220 | -2517.7 | 1221 | 442,000 | 3,769,750 | 0.02 | 0.05 |
| 221 | -2267.7 | 1221 | 442,250 | 3,769,750 | 0.02 | 0.04 |
| 222 | -2017.7 | 1221 | 442,500 | 3,769,750 | 0.02 | 0.04 |
| 223 | -1767.7 | 1221 | 442,750 | 3,769,750 | 0.03 | 0.04 |

| 224 | -1517.7  | 1221   | 443,000 | 3,769,750 | 0.03 | 0.05 |
|-----|----------|--------|---------|-----------|------|------|
| 225 | -1267.7  | 1221   | 443,250 | 3,769,750 | 0.04 | 0.05 |
| 226 | -1017.7  | 1221   | 443,500 | 3,769,750 | 0.04 | 0.05 |
| 227 | -767.7   | 1221   | 443,750 | 3,769,750 | 0.05 | 0.05 |
| 228 | -517.7   | 1221   | 444,000 | 3,769,750 | 0.04 | 0.05 |
| 229 | -267.7   | 1221   | 444,250 | 3,769,750 | 0.03 | 0.04 |
| 230 | -17.7    | 1221   | 444,500 | 3,769,750 | 0.04 | 0.04 |
| 231 | 232.3    | 1221   | 444,750 | 3,769,750 | 0.04 | 0.04 |
| 232 | 482.3    | 1221   | 445,000 | 3,769,750 | 0.04 | 0.04 |
| 233 | 732.3    | 1221   | 445,250 | 3,769,750 | 0.04 | 0.04 |
| 234 | 982.3    | 1221   | 445,500 | 3,769,750 | 0.05 | 0.04 |
| 235 | 1232.3   | 1221   | 445,750 | 3,769,750 | 0.04 | 0.06 |
| 236 | 1482.3   | 1221   | 446,000 | 3,769,750 | 0.05 | 0.06 |
| 237 | 1732.3   | 1221   | 446,250 | 3,769,750 | 0.05 | 0.07 |
| 238 | 1982.3   | 1221   | 446,500 | 3,769,750 | 0.05 | 0.07 |
| 239 | 2232.3   | 1221   | 446,750 | 3,769,750 | 0.06 | 0.09 |
| 240 | 2482.3   | 1221   | 447,000 | 3,769,750 | 0.07 | 0.10 |
| 241 | 2732.3   | 1221   | 447,250 | 3,769,750 | 0.06 | 0.09 |
| 242 | 2982.3   | 1221   | 447,500 | 3,769,750 | 0.05 | 0.07 |
| 243 | 3232.3   | 1221   | 447,750 | 3,769,750 | 0.05 | 0.07 |
| 244 | 3482.3   | 1221   | 448,000 | 3,769,750 | 0.05 | 0.07 |
| 245 | 3732.3   | 1221   | 448,250 | 3,769,750 | 0.04 | 0.07 |
| 246 | -2828.12 | 251.91 | 441,690 | 3,768,781 | 0.05 | 0.04 |
| 247 | -2793.79 | 238.18 | 441,724 | 3,768,767 | 0.05 | 0.04 |
| 248 | -2786.92 | 330.88 | 441,731 | 3,768,860 | 0.06 | 0.04 |
| 249 | -2550.03 | 325.73 | 441,968 | 3,768,855 | 0.07 | 0.05 |
| 250 | -2503.68 | 329.16 | 442,014 | 3,768,858 | 0.07 | 0.05 |
| 251 | -2414.42 | 346.32 | 442,103 | 3,768,875 | 0.07 | 0.06 |
| 252 | -2290.83 | 348.04 | 442,227 | 3,768,877 | 0.08 | 0.07 |
| 253 | -2175.82 | 342.89 | 442,342 | 3,768,872 | 0.08 | 0.07 |
| 254 | -2186.12 | 456.19 | 442,332 | 3,768,985 | 0.07 | 0.08 |
| 255 | -2270.23 | 469.92 | 442,248 | 3,768,999 | 0.07 | 0.07 |
| 256 | -2201.57 | 517.98 | 442,316 | 3,769,047 | 0.06 | 0.07 |
| 257 | -2141.49 | 590.08 | 442,376 | 3,769,119 | 0.05 | 0.07 |
| 258 | -2043.64 | 645.01 | 442,474 | 3,769,174 | 0.04 | 0.07 |
| 259 | -1962.96 | 658.74 | 442,555 | 3,769,188 | 0.04 | 0.07 |
| 260 | -1820.49 | 650.16 | 442,697 | 3,769,179 | 0.04 | 0.07 |
| 261 | -1509.79 | 658.74 | 443,008 | 3,769,188 | 0.04 | 0.07 |
| 262 | -1123.56 | 672.47 | 443,394 | 3,769,201 | 0.06 | 0.08 |
| 263 | -915.85  | 655.31 | 443,602 | 3,769,184 | 0.07 | 0.09 |
| 264 | -809.43  | 657.02 | 443,708 | 3,769,186 | 0.07 | 0.08 |
| 265 | -579.4   | 686.21 | 443,938 | 3,769,215 | 0.07 | 0.06 |
| 266 | -291.02  | 694.79 | 444,227 | 3,769,224 | 0.05 | 0.05 |
| 267 | -9.5     | 711.95 | 444,508 | 3,769,241 | 0.03 | 0.05 |
| 268 | 373.29   | 711.33 | 444,891 | 3,769,239 | 0.05 | 0.07 |

| 269 | 718.33   | 717.1    | 445,236 | 3,769,246 | 0.07 | 0.07 |
|-----|----------|----------|---------|-----------|------|------|
| 270 | 1056.49  | 735.99   | 445,574 | 3,769,265 | 0.08 | 0.06 |
| 271 | 1516.53  | 761.74   | 446,034 | 3,769,291 | 0.06 | 0.08 |
| 272 | 1949.11  | 777.18   | 446,467 | 3,769,306 | 0.07 | 0.09 |
| 273 | 2330.19  | 784.05   | 446,848 | 3,769,313 | 0.14 | 0.18 |
| 274 | 2359.37  | 615.83   | 446,877 | 3,769,145 | 0.18 | 0.24 |
| 275 | 2692.39  | 614.11   | 447,210 | 3,769,143 | 0.07 | 0.14 |
| 276 | 2809.11  | 588.36   | 447,327 | 3,769,117 | 0.07 | 0.14 |
| 277 | 2932.71  | 514.55   | 447,450 | 3,769,043 | 0.09 | 0.14 |
| 278 | 2967.04  | 488.8    | 447,485 | 3,769,018 | 0.09 | 0.14 |
| 279 | 3083.77  | 346.32   | 447,602 | 3,768,875 | 0.08 | 0.10 |
| 280 | 3112.95  | 202.13   | 447,631 | 3,768,731 | 0.09 | 0.09 |
| 281 | 3291.47  | 195.27   | 447,809 | 3,768,724 | 0.08 | 0.08 |
| 282 | 3286.32  | -86.25   | 447,804 | 3,768,443 | 0.10 | 0.11 |
| 283 | 3279.46  | -278.51  | 447,797 | 3,768,250 | 0.10 | 0.10 |
| 284 | 3274.31  | -415.83  | 447,792 | 3,768,113 | 0.09 | 0.08 |
| 285 | 3303.49  | -536     | 447,821 | 3,767,993 | 0.08 | 0.08 |
| 286 | 3391.03  | -656.16  | 447,909 | 3,767,873 | 0.09 | 0.08 |
| 287 | 3495.74  | -699.07  | 448,013 | 3,767,830 | 0.10 | 0.09 |
| 288 | 3595.31  | -700.79  | 448,113 | 3,767,828 | 0.10 | 0.09 |
| 289 | 3560.97  | -860.43  | 448,079 | 3,767,668 | 0.23 | 0.23 |
| 290 | 3339.54  | -867.29  | 447,857 | 3,767,662 | 0.27 | 0.27 |
| 291 | 3131.83  | -867.29  | 447,650 | 3,767,662 | 0.27 | 0.26 |
| 292 | 3102.65  | -841.55  | 447,620 | 3,767,687 | 0.21 | 0.20 |
| 293 | 3104.36  | -702.5   | 447,622 | 3,767,826 | 0.10 | 0.10 |
| 294 | 3106.08  | -542.86  | 447,624 | 3,767,986 | 0.08 | 0.08 |
| 295 | 2886.36  | -536     | 447,404 | 3,767,993 | 0.08 | 0.09 |
| 296 | 2869.19  | -475.91  | 447,387 | 3,768,053 | 0.08 | 0.08 |
| 297 | 2634.02  | -477.63  | 447,152 | 3,768,051 | 0.09 | 0.09 |
| 298 | 2355.94  | -472.48  | 446,874 | 3,768,056 | 0.17 | 0.18 |
| 299 | 1974.86  | -467.33  | 446,493 | 3,768,061 | 0.16 | 0.22 |
| 300 | 1509.67  | -455.32  | 446,027 | 3,768,074 | 0.20 | 0.30 |
| 301 | 1092.54  | -455.32  | 445,610 | 3,768,074 | 0.15 | 0.23 |
| 302 | 733.78   | -450.17  | 445,252 | 3,768,079 | 0.14 | 0.21 |
| 303 | 735.49   | -683.62  | 445,253 | 3,767,845 | 0.17 | 0.22 |
| 304 | 728.63   | -856.99  | 445,246 | 3,767,672 | 0.63 | 0.66 |
| 305 | 469.42   | -853.56  | 444,987 | 3,767,675 | 0.54 | 0.57 |
| 306 | 110.66   | -839.83  | 444,628 | 3,767,689 | 0.53 | 0.98 |
| 307 | 110.66   | -1020.07 | 444,628 | 3,767,509 | 0.27 | 0.44 |
| 308 | -138.24  | -935.96  | 444,380 | 3,767,593 | 0.33 | 0.62 |
| 309 | -397.45  | -829.53  | 444,120 | 3,767,699 | 0.33 | 0.53 |
| 310 | -646.35  | -724.82  | 443,871 | 3,767,804 | 0.39 | 0.60 |
| 311 | -914.14  | -620.11  | 443,604 | 3,767,909 | 0.64 | 0.83 |
| 312 | -1274.62 | -465.62  | 443,243 | 3,768,063 | 0.29 | 0.37 |
| 313 | -1659.13 | -307.69  | 442,859 | 3,768,221 | 0.15 | 0.20 |

| 314 | -1880.57 | -216.71 | 442,637 | 3,768,312 | 0.15 | 0.17 |
|-----|----------|---------|---------|-----------|------|------|
| 315 | -2211.87 | -87.97  | 442,306 | 3,768,441 | 0.12 | 0.13 |
| 316 | -2512.27 | 42.49   | 442,005 | 3,768,571 | 0.07 | 0.07 |
| 317 | -2622.13 | 87.12   | 441,896 | 3,768,616 | 0.06 | 0.05 |
| 318 | -2737.14 | 128.32  | 441,781 | 3,768,657 | 0.06 | 0.05 |
| 319 | -2833.27 | 169.52  | 441,684 | 3,768,698 | 0.05 | 0.04 |

## Annual PM10 Concentrations ( $\mu g/m^3$ ) from Operational Activities - Project Compared to Baseline

| ID | X (m)   | Y (m) | UTM X (m) | UTM Y (m) | Phase 1 | Phase 2 |
|----|---------|-------|-----------|-----------|---------|---------|
| 1  | -2017.7 | -1529 | 442,500   | 3,767,000 | 0.01    | 0.01    |
| 2  | -1767.7 | -1529 | 442,750   | 3,767,000 | 0.01    | 0.02    |
| 3  | -1517.7 | -1529 | 443,000   | 3,767,000 | 0.01    | 0.02    |
| 4  | -1267.7 | -1529 | 443,250   | 3,767,000 | 0.02    | 0.02    |
| 5  | -1017.7 | -1529 | 443,500   | 3,767,000 | 0.03    | 0.03    |
| 6  | -767.7  | -1529 | 443,750   | 3,767,000 | 0.03    | 0.04    |
| 7  | -517.7  | -1529 | 444,000   | 3,767,000 | 0.02    | 0.03    |
| 8  | -267.7  | -1529 | 444,250   | 3,767,000 | 0.02    | 0.03    |
| 9  | -17.7   | -1529 | 444,500   | 3,767,000 | 0.02    | 0.03    |
| 10 | 232.3   | -1529 | 444,750   | 3,767,000 | 0.02    | 0.03    |
| 11 | 482.3   | -1529 | 445,000   | 3,767,000 | 0.02    | 0.03    |
| 12 | 732.3   | -1529 | 445,250   | 3,767,000 | 0.04    | 0.05    |
| 13 | 982.3   | -1529 | 445,500   | 3,767,000 | 0.02    | 0.02    |
| 14 | 1232.3  | -1529 | 445,750   | 3,767,000 | 0.01    | 0.02    |
| 15 | 1482.3  | -1529 | 446,000   | 3,767,000 | 0.01    | 0.02    |
| 16 | 1732.3  | -1529 | 446,250   | 3,767,000 | 0.01    | 0.02    |
| 17 | 1982.3  | -1529 | 446,500   | 3,767,000 | 0.01    | 0.01    |
| 18 | 2232.3  | -1529 | 446,750   | 3,767,000 | 0.01    | 0.01    |
| 19 | 2482.3  | -1529 | 447,000   | 3,767,000 | 0.01    | 0.01    |
| 20 | 2732.3  | -1529 | 447,250   | 3,767,000 | 0.01    | 0.01    |
| 21 | 2982.3  | -1529 | 447,500   | 3,767,000 | 0.01    | 0.01    |
| 22 | 3232.3  | -1529 | 447,750   | 3,767,000 | 0.01    | 0.01    |
| 23 | 3482.3  | -1529 | 448,000   | 3,767,000 | 0.01    | 0.01    |
| 24 | 3732.3  | -1529 | 448,250   | 3,767,000 | 0.01    | 0.01    |
| 25 | 3982.3  | -1529 | 448,500   | 3,767,000 | 0.01    | 0.01    |
| 26 | 4232.3  | -1529 | 448,750   | 3,767,000 | 0.01    | 0.01    |
| 27 | 4482.3  | -1529 | 449,000   | 3,767,000 | 0.00    | 0.01    |
| 28 | -2017.7 | -1279 | 442,500   | 3,767,250 | 0.01    | 0.01    |
| 29 | -1767.7 | -1279 | 442,750   | 3,767,250 | 0.01    | 0.02    |
| 30 | -1517.7 | -1279 | 443,000   | 3,767,250 | 0.02    | 0.02    |
| 31 | -1267.7 | -1279 | 443,250   | 3,767,250 | 0.02    | 0.03    |
| 32 | -1017.7 | -1279 | 443,500   | 3,767,250 | 0.03    | 0.04    |
| 33 | -767.7  | -1279 | 443,750   | 3,767,250 | 0.03    | 0.05    |
| 34 | -517.7  | -1279 | 444,000   | 3,767,250 | 0.03    | 0.04    |
| 35 | -267.7  | -1279 | 444,250   | 3,767,250 | 0.03    | 0.04    |
| 36 | -17.7   | -1279 | 444,500   | 3,767,250 | 0.03    | 0.04    |
| 37 | 232.3   | -1279 | 444,750   | 3,767,250 | 0.02    | 0.03    |
| 38 | 482.3   | -1279 | 445,000   | 3,767,250 | 0.02    | 0.03    |
| 39 | 732.3   | -1279 | 445,250   | 3,767,250 | 0.04    | 0.05    |
| 40 | 982.3   | -1279 | 445,500   | 3,767,250 | 0.02    | 0.03    |
| 41 | 1232.3  | -1279 | 445,750   | 3,767,250 | 0.02    | 0.02    |
| 42 | 1482.3  | -1279 | 446,000   | 3,767,250 | 0.02    | 0.02    |
| 43 | 1732.3  | -1279 | 446,250   | 3,767,250 | 0.02    | 0.02    |

| 44 | 1982.3  | -1279 | 446,500 | 3,767,250 | 0.02 | 0.02 |
|----|---------|-------|---------|-----------|------|------|
| 45 | 2232.3  | -1279 | 446,750 | 3,767,250 | 0.01 | 0.02 |
| 46 | 2482.3  | -1279 | 447,000 | 3,767,250 | 0.01 | 0.02 |
| 47 | 2732.3  | -1279 | 447,250 | 3,767,250 | 0.01 | 0.01 |
| 48 | 2982.3  | -1279 | 447,500 | 3,767,250 | 0.01 | 0.01 |
| 49 | 3232.3  | -1279 | 447,750 | 3,767,250 | 0.01 | 0.01 |
| 50 | 3482.3  | -1279 | 448,000 | 3,767,250 | 0.01 | 0.01 |
| 51 | 3732.3  | -1279 | 448,250 | 3,767,250 | 0.01 | 0.01 |
| 52 | 3982.3  | -1279 | 448,500 | 3,767,250 | 0.01 | 0.01 |
| 53 | 4232.3  | -1279 | 448,750 | 3,767,250 | 0.01 | 0.01 |
| 54 | 4482.3  | -1279 | 449,000 | 3,767,250 | 0.01 | 0.01 |
| 55 | -2017.7 | -1029 | 442,500 | 3,767,500 | 0.01 | 0.01 |
| 56 | -1767.7 | -1029 | 442,750 | 3,767,500 | 0.01 | 0.02 |
| 57 | -1517.7 | -1029 | 443,000 | 3,767,500 | 0.02 | 0.02 |
| 58 | -1267.7 | -1029 | 443,250 | 3,767,500 | 0.02 | 0.03 |
| 59 | -1017.7 | -1029 | 443,500 | 3,767,500 | 0.04 | 0.05 |
| 60 | -767.7  | -1029 | 443,750 | 3,767,500 | 0.04 | 0.06 |
| 61 | -517.7  | -1029 | 444,000 | 3,767,500 | 0.04 | 0.06 |
| 62 | -267.7  | -1029 | 444,250 | 3,767,500 | 0.04 | 0.06 |
| 63 | -17.7   | -1029 | 444,500 | 3,767,500 | 0.04 | 0.06 |
| 64 | 232.3   | -1029 | 444,750 | 3,767,500 | 0.04 | 0.05 |
| 65 | 482.3   | -1029 | 445,000 | 3,767,500 | 0.04 | 0.05 |
| 66 | 732.3   | -1029 | 445,250 | 3,767,500 | 0.06 | 0.07 |
| 67 | 982.3   | -1029 | 445,500 | 3,767,500 | 0.04 | 0.04 |
| 68 | 1232.3  | -1029 | 445,750 | 3,767,500 | 0.03 | 0.04 |
| 69 | 1482.3  | -1029 | 446,000 | 3,767,500 | 0.03 | 0.04 |
| 70 | 1732.3  | -1029 | 446,250 | 3,767,500 | 0.03 | 0.03 |
| 71 | 1982.3  | -1029 | 446,500 | 3,767,500 | 0.03 | 0.03 |
| 72 | 2232.3  | -1029 | 446,750 | 3,767,500 | 0.03 | 0.03 |
| 73 | 2482.3  | -1029 | 447,000 | 3,767,500 | 0.02 | 0.03 |
| 74 | 2732.3  | -1029 | 447,250 | 3,767,500 | 0.02 | 0.02 |
| 75 | 2982.3  | -1029 | 447,500 | 3,767,500 | 0.02 | 0.02 |
| 76 | 3232.3  | -1029 | 447,750 | 3,767,500 | 0.02 | 0.02 |
| 77 | 3482.3  | -1029 | 448,000 | 3,767,500 | 0.02 | 0.02 |
| 78 | 3732.3  | -1029 | 448,250 | 3,767,500 | 0.02 | 0.02 |
| 79 | 3982.3  | -1029 | 448,500 | 3,767,500 | 0.02 | 0.02 |
| 80 | 4232.3  | -1029 | 448,750 | 3,767,500 | 0.02 | 0.02 |
| 81 | 4482.3  | -1029 | 449,000 | 3,767,500 | 0.02 | 0.02 |
| 82 | -3017.7 | -779  | 441,500 | 3,767,750 | 0.01 | 0.01 |
| 83 | -2767.7 | -779  | 441,750 | 3,767,750 | 0.01 | 0.01 |
| 84 | -2517.7 | -779  | 442,000 | 3,767,750 | 0.01 | 0.01 |
| 85 | -2267.7 | -779  | 442,250 | 3,767,750 | 0.01 | 0.01 |
| 86 | -2017.7 | -779  | 442,500 | 3,767,750 | 0.01 | 0.02 |
| 87 | -1767.7 | -779  | 442,750 | 3,767,750 | 0.01 | 0.02 |
| 88 | -1517.7 | -779  | 443,000 | 3,767,750 | 0.02 | 0.03 |

| 89  | -1267.7 | -779 | 443,250 | 3,767,750 | 0.03 | 0.04 |
|-----|---------|------|---------|-----------|------|------|
| 90  | -1017.7 | -779 | 443,500 | 3,767,750 | 0.05 | 0.07 |
| 91  | -767.7  | -779 | 443,750 | 3,767,750 | 0.07 | 0.09 |
| 92  | -517.7  | -779 | 444,000 | 3,767,750 | 0.07 | 0.10 |
| 93  | 732.3   | -779 | 445,250 | 3,767,750 | 0.07 | 0.09 |
| 94  | 982.3   | -779 | 445,500 | 3,767,750 | 0.06 | 0.08 |
| 95  | 1232.3  | -779 | 445,750 | 3,767,750 | 0.06 | 0.07 |
| 96  | 1482.3  | -779 | 446,000 | 3,767,750 | 0.06 | 0.07 |
| 97  | 1732.3  | -779 | 446,250 | 3,767,750 | 0.05 | 0.06 |
| 98  | 1982.3  | -779 | 446,500 | 3,767,750 | 0.05 | 0.06 |
| 99  | 2232.3  | -779 | 446,750 | 3,767,750 | 0.05 | 0.06 |
| 100 | 2482.3  | -779 | 447,000 | 3,767,750 | 0.04 | 0.05 |
| 101 | 2732.3  | -779 | 447,250 | 3,767,750 | 0.04 | 0.04 |
| 102 | 2982.3  | -779 | 447,500 | 3,767,750 | 0.03 | 0.03 |
| 103 | 3732.3  | -779 | 448,250 | 3,767,750 | 0.03 | 0.03 |
| 104 | 3982.3  | -779 | 448,500 | 3,767,750 | 0.03 | 0.03 |
| 105 | 4232.3  | -779 | 448,750 | 3,767,750 | 0.02 | 0.03 |
| 106 | 4482.3  | -779 | 449,000 | 3,767,750 | 0.02 | 0.02 |
| 107 | -3517.7 | -529 | 441,000 | 3,768,000 | 0.01 | 0.01 |
| 108 | -3267.7 | -529 | 441,250 | 3,768,000 | 0.01 | 0.01 |
| 109 | -3017.7 | -529 | 441,500 | 3,768,000 | 0.01 | 0.01 |
| 110 | -2767.7 | -529 | 441,750 | 3,768,000 | 0.01 | 0.01 |
| 111 | -2517.7 | -529 | 442,000 | 3,768,000 | 0.01 | 0.01 |
| 112 | -2267.7 | -529 | 442,250 | 3,768,000 | 0.01 | 0.01 |
| 113 | -2017.7 | -529 | 442,500 | 3,768,000 | 0.01 | 0.02 |
| 114 | -1767.7 | -529 | 442,750 | 3,768,000 | 0.02 | 0.02 |
| 115 | -1517.7 | -529 | 443,000 | 3,768,000 | 0.03 | 0.03 |
| 116 | -1267.7 | -529 | 443,250 | 3,768,000 | 0.07 | 0.07 |
| 117 | 732.3   | -529 | 445,250 | 3,768,000 | 0.04 | 0.07 |
| 118 | 982.3   | -529 | 445,500 | 3,768,000 | 0.04 | 0.06 |
| 119 | 1232.3  | -529 | 445,750 | 3,768,000 | 0.04 | 0.06 |
| 120 | 1482.3  | -529 | 446,000 | 3,768,000 | 0.03 | 0.05 |
| 121 | 1732.3  | -529 | 446,250 | 3,768,000 | 0.03 | 0.05 |
| 122 | 1982.3  | -529 | 446,500 | 3,768,000 | 0.03 | 0.04 |
| 123 | 2232.3  | -529 | 446,750 | 3,768,000 | 0.03 | 0.04 |
| 124 | 2482.3  | -529 | 447,000 | 3,768,000 | 0.03 | 0.03 |
| 125 | 2732.3  | -529 | 447,250 | 3,768,000 | 0.02 | 0.03 |
| 126 | 3482.3  | -529 | 448,000 | 3,768,000 | 0.02 | 0.02 |
| 127 | 3732.3  | -529 | 448,250 | 3,768,000 | 0.01 | 0.02 |
| 128 | 3982.3  | -529 | 448,500 | 3,768,000 | 0.01 | 0.02 |
| 129 | 4232.3  | -529 | 448,750 | 3,768,000 | 0.01 | 0.01 |
| 130 | 4482.3  | -529 | 449,000 | 3,768,000 | 0.01 | 0.01 |
| 131 | -3517.7 | -279 | 441,000 | 3,768,250 | 0.01 | 0.01 |
| 132 | -3267.7 | -279 | 441,250 | 3,768,250 | 0.01 | 0.01 |
| 133 | -3017.7 | -279 | 441,500 | 3,768,250 | 0.01 | 0.01 |

| 134 | -2767.7 | -279 | 441,750 | 3,768,250 | 0.01 | 0.01 |
|-----|---------|------|---------|-----------|------|------|
| 135 | -2517.7 | -279 | 442,000 | 3,768,250 | 0.01 | 0.02 |
| 136 | -2267.7 | -279 | 442,250 | 3,768,250 | 0.02 | 0.02 |
| 137 | -2017.7 | -279 | 442,500 | 3,768,250 | 0.03 | 0.03 |
| 138 | 3482.3  | -279 | 448,000 | 3,768,250 | 0.01 | 0.02 |
| 139 | 3732.3  | -279 | 448,250 | 3,768,250 | 0.01 | 0.02 |
| 140 | 3982.3  | -279 | 448,500 | 3,768,250 | 0.01 | 0.01 |
| 141 | 4232.3  | -279 | 448,750 | 3,768,250 | 0.01 | 0.01 |
| 142 | 4482.3  | -279 | 449,000 | 3,768,250 | 0.01 | 0.01 |
| 143 | -3517.7 | -29  | 441,000 | 3,768,500 | 0.02 | 0.02 |
| 144 | -3267.7 | -29  | 441,250 | 3,768,500 | 0.02 | 0.02 |
| 145 | -3017.7 | -29  | 441,500 | 3,768,500 | 0.02 | 0.02 |
| 146 | -2767.7 | -29  | 441,750 | 3,768,500 | 0.02 | 0.02 |
| 147 | -2517.7 | -29  | 442,000 | 3,768,500 | 0.02 | 0.02 |
| 148 | 3482.3  | -29  | 448,000 | 3,768,500 | 0.01 | 0.02 |
| 149 | 3732.3  | -29  | 448,250 | 3,768,500 | 0.01 | 0.02 |
| 150 | 3982.3  | -29  | 448,500 | 3,768,500 | 0.01 | 0.01 |
| 151 | 4232.3  | -29  | 448,750 | 3,768,500 | 0.01 | 0.01 |
| 152 | 4482.3  | -29  | 449,000 | 3,768,500 | 0.01 | 0.01 |
| 153 | -3517.7 | 221  | 441,000 | 3,768,750 | 0.01 | 0.01 |
| 154 | -3267.7 | 221  | 441,250 | 3,768,750 | 0.01 | 0.01 |
| 155 | -3017.7 | 221  | 441,500 | 3,768,750 | 0.01 | 0.01 |
| 156 | 3482.3  | 221  | 448,000 | 3,768,750 | 0.01 | 0.02 |
| 157 | 3732.3  | 221  | 448,250 | 3,768,750 | 0.01 | 0.02 |
| 158 | 3982.3  | 221  | 448,500 | 3,768,750 | 0.01 | 0.02 |
| 159 | 4232.3  | 221  | 448,750 | 3,768,750 | 0.01 | 0.01 |
| 160 | 4482.3  | 221  | 449,000 | 3,768,750 | 0.01 | 0.01 |
| 161 | -3517.7 | 471  | 441,000 | 3,769,000 | 0.00 | 0.00 |
| 162 | -3267.7 | 471  | 441,250 | 3,769,000 | 0.00 | 0.01 |
| 163 | -3017.7 | 471  | 441,500 | 3,769,000 | 0.00 | 0.01 |
| 164 | -2767.7 | 471  | 441,750 | 3,769,000 | 0.01 | 0.01 |
| 165 | -2517.7 | 471  | 442,000 | 3,769,000 | 0.01 | 0.01 |
| 166 | -2267.7 | 471  | 442,250 | 3,769,000 | 0.01 | 0.01 |
| 167 | 3232.3  | 471  | 447,750 | 3,769,000 | 0.02 | 0.02 |
| 168 | 3482.3  | 471  | 448,000 | 3,769,000 | 0.01 | 0.02 |
| 169 | 3732.3  | 471  | 448,250 | 3,769,000 | 0.01 | 0.02 |
| 170 | 3982.3  | 471  | 448,500 | 3,769,000 | 0.01 | 0.02 |
| 171 | 4232.3  | 471  | 448,750 | 3,769,000 | 0.01 | 0.01 |
| 172 | 4482.3  | 471  | 449,000 | 3,769,000 | 0.01 | 0.01 |
| 173 | -3517.7 | 721  | 441,000 | 3,769,250 | 0.00 | 0.00 |
| 174 | -3267.7 | 721  | 441,250 | 3,769,250 | 0.00 | 0.00 |
| 175 | -3017.7 | 721  | 441,500 | 3,769,250 | 0.00 | 0.00 |
| 176 | -2767.7 | 721  | 441,750 | 3,769,250 | 0.00 | 0.00 |
| 177 | -2517.7 | 721  | 442,000 | 3,769,250 | 0.00 | 0.01 |
| 178 | -2267.7 | 721  | 442,250 | 3,769,250 | 0.00 | 0.01 |

| 179 | 2482.3  | 721  | 447,000 | 3,769,250 | 0.02 | 0.03 |
|-----|---------|------|---------|-----------|------|------|
| 180 | 2732.3  | 721  | 447,250 | 3,769,250 | 0.02 | 0.03 |
| 181 | 2982.3  | 721  | 447,500 | 3,769,250 | 0.02 | 0.02 |
| 182 | 3232.3  | 721  | 447,750 | 3,769,250 | 0.01 | 0.02 |
| 183 | 3482.3  | 721  | 448,000 | 3,769,250 | 0.01 | 0.02 |
| 184 | 3732.3  | 721  | 448,250 | 3,769,250 | 0.01 | 0.02 |
| 185 | 3982.3  | 721  | 448,500 | 3,769,250 | 0.01 | 0.02 |
| 186 | 4232.3  | 721  | 448,750 | 3,769,250 | 0.01 | 0.01 |
| 187 | 4482.3  | 721  | 449,000 | 3,769,250 | 0.01 | 0.01 |
| 188 | -3267.7 | 971  | 441,250 | 3,769,500 | 0.00 | 0.00 |
| 189 | -3017.7 | 971  | 441,500 | 3,769,500 | 0.00 | 0.00 |
| 190 | -2767.7 | 971  | 441,750 | 3,769,500 | 0.00 | 0.00 |
| 191 | -2517.7 | 971  | 442,000 | 3,769,500 | 0.00 | 0.00 |
| 192 | -2267.7 | 971  | 442,250 | 3,769,500 | 0.00 | 0.00 |
| 193 | -2017.7 | 971  | 442,500 | 3,769,500 | 0.00 | 0.01 |
| 194 | -1767.7 | 971  | 442,750 | 3,769,500 | 0.00 | 0.01 |
| 195 | -1517.7 | 971  | 443,000 | 3,769,500 | 0.00 | 0.01 |
| 196 | -1267.7 | 971  | 443,250 | 3,769,500 | 0.01 | 0.01 |
| 197 | -1017.7 | 971  | 443,500 | 3,769,500 | 0.01 | 0.01 |
| 198 | -767.7  | 971  | 443,750 | 3,769,500 | 0.01 | 0.01 |
| 199 | -517.7  | 971  | 444,000 | 3,769,500 | 0.01 | 0.01 |
| 200 | -267.7  | 971  | 444,250 | 3,769,500 | 0.01 | 0.01 |
| 201 | -17.7   | 971  | 444,500 | 3,769,500 | 0.01 | 0.01 |
| 202 | 232.3   | 971  | 444,750 | 3,769,500 | 0.01 | 0.01 |
| 203 | 482.3   | 971  | 445,000 | 3,769,500 | 0.01 | 0.01 |
| 204 | 732.3   | 971  | 445,250 | 3,769,500 | 0.01 | 0.01 |
| 205 | 982.3   | 971  | 445,500 | 3,769,500 | 0.01 | 0.01 |
| 206 | 1232.3  | 971  | 445,750 | 3,769,500 | 0.01 | 0.02 |
| 207 | 1482.3  | 971  | 446,000 | 3,769,500 | 0.01 | 0.02 |
| 208 | 1732.3  | 971  | 446,250 | 3,769,500 | 0.01 | 0.02 |
| 209 | 1982.3  | 971  | 446,500 | 3,769,500 | 0.01 | 0.02 |
| 210 | 2232.3  | 971  | 446,750 | 3,769,500 | 0.02 | 0.02 |
| 211 | 2482.3  | 971  | 447,000 | 3,769,500 | 0.02 | 0.03 |
| 212 | 2732.3  | 971  | 447,250 | 3,769,500 | 0.02 | 0.02 |
| 213 | 2982.3  | 971  | 447,500 | 3,769,500 | 0.01 | 0.02 |
| 214 | 3232.3  | 971  | 447,750 | 3,769,500 | 0.01 | 0.02 |
| 215 | 3482.3  | 971  | 448,000 | 3,769,500 | 0.01 | 0.02 |
| 216 | 3732.3  | 971  | 448,250 | 3,769,500 | 0.01 | 0.02 |
| 217 | -3267.7 | 1221 | 441,250 | 3,769,750 | 0.00 | 0.00 |
| 218 | -3017.7 | 1221 | 441,500 | 3,769,750 | 0.00 | 0.00 |
| 219 | -2767.7 | 1221 | 441,750 | 3,769,750 | 0.00 | 0.00 |
| 220 | -2517.7 | 1221 | 442,000 | 3,769,750 | 0.00 | 0.00 |
| 221 | -2267.7 | 1221 | 442,250 | 3,769,750 | 0.00 | 0.00 |
| 222 | -2017.7 | 1221 | 442,500 | 3,769,750 | 0.00 | 0.00 |
| 223 | -1767.7 | 1221 | 442,750 | 3,769,750 | 0.00 | 0.00 |

| 224 | -1517.7  | 1221   | 443,000 | 3,769,750 | 0.00 | 0.01 |
|-----|----------|--------|---------|-----------|------|------|
| 225 | -1267.7  | 1221   | 443,250 | 3,769,750 | 0.00 | 0.01 |
| 226 | -1017.7  | 1221   | 443,500 | 3,769,750 | 0.00 | 0.01 |
| 227 | -767.7   | 1221   | 443,750 | 3,769,750 | 0.00 | 0.01 |
| 228 | -517.7   | 1221   | 444,000 | 3,769,750 | 0.01 | 0.01 |
| 229 | -267.7   | 1221   | 444,250 | 3,769,750 | 0.01 | 0.01 |
| 230 | -17.7    | 1221   | 444,500 | 3,769,750 | 0.01 | 0.01 |
| 231 | 232.3    | 1221   | 444,750 | 3,769,750 | 0.01 | 0.01 |
| 232 | 482.3    | 1221   | 445,000 | 3,769,750 | 0.01 | 0.01 |
| 233 | 732.3    | 1221   | 445,250 | 3,769,750 | 0.01 | 0.01 |
| 234 | 982.3    | 1221   | 445,500 | 3,769,750 | 0.01 | 0.01 |
| 235 | 1232.3   | 1221   | 445,750 | 3,769,750 | 0.01 | 0.01 |
| 236 | 1482.3   | 1221   | 446,000 | 3,769,750 | 0.01 | 0.01 |
| 237 | 1732.3   | 1221   | 446,250 | 3,769,750 | 0.01 | 0.01 |
| 238 | 1982.3   | 1221   | 446,500 | 3,769,750 | 0.01 | 0.01 |
| 239 | 2232.3   | 1221   | 446,750 | 3,769,750 | 0.01 | 0.02 |
| 240 | 2482.3   | 1221   | 447,000 | 3,769,750 | 0.02 | 0.02 |
| 241 | 2732.3   | 1221   | 447,250 | 3,769,750 | 0.01 | 0.02 |
| 242 | 2982.3   | 1221   | 447,500 | 3,769,750 | 0.01 | 0.02 |
| 243 | 3232.3   | 1221   | 447,750 | 3,769,750 | 0.01 | 0.02 |
| 244 | 3482.3   | 1221   | 448,000 | 3,769,750 | 0.01 | 0.01 |
| 245 | 3732.3   | 1221   | 448,250 | 3,769,750 | 0.01 | 0.01 |
| 246 | -2828.12 | 251.91 | 441,690 | 3,768,781 | 0.01 | 0.01 |
| 247 | -2793.79 | 238.18 | 441,724 | 3,768,767 | 0.01 | 0.01 |
| 248 | -2786.92 | 330.88 | 441,731 | 3,768,860 | 0.01 | 0.01 |
| 249 | -2550.03 | 325.73 | 441,968 | 3,768,855 | 0.01 | 0.01 |
| 250 | -2503.68 | 329.16 | 442,014 | 3,768,858 | 0.01 | 0.01 |
| 251 | -2414.42 | 346.32 | 442,103 | 3,768,875 | 0.01 | 0.01 |
| 252 | -2290.83 | 348.04 | 442,227 | 3,768,877 | 0.01 | 0.01 |
| 253 | -2175.82 | 342.89 | 442,342 | 3,768,872 | 0.01 | 0.01 |
| 254 | -2186.12 | 456.19 | 442,332 | 3,768,985 | 0.01 | 0.01 |
| 255 | -2270.23 | 469.92 | 442,248 | 3,768,999 | 0.01 | 0.01 |
| 256 | -2201.57 | 517.98 | 442,316 | 3,769,047 | 0.01 | 0.01 |
| 257 | -2141.49 | 590.08 | 442,376 | 3,769,119 | 0.01 | 0.01 |
| 258 | -2043.64 | 645.01 | 442,474 | 3,769,174 | 0.01 | 0.01 |
| 259 | -1962.96 | 658.74 | 442,555 | 3,769,188 | 0.01 | 0.01 |
| 260 | -1820.49 | 650.16 | 442,697 | 3,769,179 | 0.01 | 0.01 |
| 261 | -1509.79 | 658.74 | 443,008 | 3,769,188 | 0.01 | 0.01 |
| 262 | -1123.56 | 672.47 | 443,394 | 3,769,201 | 0.01 | 0.01 |
| 263 | -915.85  | 655.31 | 443,602 | 3,769,184 | 0.01 | 0.01 |
| 264 | -809.43  | 657.02 | 443,708 | 3,769,186 | 0.01 | 0.01 |
| 265 | -579.4   | 686.21 | 443,938 | 3,769,215 | 0.01 | 0.01 |
| 266 | -291.02  | 694.79 | 444,227 | 3,769,224 | 0.01 | 0.02 |
| 267 | -9.5     | 711.95 | 444,508 | 3,769,241 | 0.01 | 0.02 |
| 268 | 373.29   | 710.24 | 444,891 | 3,769,239 | 0.01 | 0.02 |

| 269 | 718.33   | 717.1    | 445,236 | 3,769,246 | 0.01 | 0.02 |
|-----|----------|----------|---------|-----------|------|------|
| 270 | 1056.49  | 735.99   | 445,574 | 3,769,265 | 0.01 | 0.02 |
| 271 | 1516.53  | 761.74   | 446,034 | 3,769,291 | 0.01 | 0.02 |
| 272 | 1949.11  | 777.18   | 446,467 | 3,769,306 | 0.02 | 0.02 |
| 273 | 2330.19  | 784.05   | 446,848 | 3,769,313 | 0.04 | 0.05 |
| 274 | 2359.37  | 615.83   | 446,877 | 3,769,145 | 0.04 | 0.05 |
| 275 | 2692.39  | 614.11   | 447,210 | 3,769,143 | 0.02 | 0.03 |
| 276 | 2809.11  | 588.36   | 447,327 | 3,769,117 | 0.02 | 0.03 |
| 277 | 2932.71  | 514.55   | 447,450 | 3,769,043 | 0.02 | 0.03 |
| 278 | 2967.04  | 488.8    | 447,485 | 3,769,018 | 0.02 | 0.03 |
| 279 | 3083.77  | 346.32   | 447,602 | 3,768,875 | 0.02 | 0.03 |
| 280 | 3112.95  | 202.13   | 447,631 | 3,768,731 | 0.02 | 0.03 |
| 281 | 3291.47  | 195.27   | 447,809 | 3,768,724 | 0.02 | 0.02 |
| 282 | 3286.32  | -86.25   | 447,804 | 3,768,443 | 0.02 | 0.02 |
| 283 | 3279.46  | -278.51  | 447,797 | 3,768,250 | 0.02 | 0.02 |
| 284 | 3274.31  | -415.83  | 447,792 | 3,768,113 | 0.02 | 0.02 |
| 285 | 3303.49  | -536     | 447,821 | 3,767,993 | 0.02 | 0.02 |
| 286 | 3391.03  | -656.16  | 447,909 | 3,767,873 | 0.02 | 0.02 |
| 287 | 3495.74  | -699.07  | 448,013 | 3,767,830 | 0.02 | 0.02 |
| 288 | 3595.31  | -700.79  | 448,113 | 3,767,828 | 0.02 | 0.02 |
| 289 | 3560.97  | -860.43  | 448,079 | 3,767,668 | 0.07 | 0.07 |
| 290 | 3339.54  | -867.29  | 447,857 | 3,767,662 | 0.11 | 0.11 |
| 291 | 3131.83  | -867.29  | 447,650 | 3,767,662 | 0.08 | 0.08 |
| 292 | 3102.65  | -841.55  | 447,620 | 3,767,687 | 0.06 | 0.06 |
| 293 | 3104.36  | -702.5   | 447,622 | 3,767,826 | 0.02 | 0.03 |
| 294 | 3106.08  | -542.86  | 447,624 | 3,767,986 | 0.02 | 0.02 |
| 295 | 2886.36  | -536     | 447,404 | 3,767,993 | 0.02 | 0.02 |
| 296 | 2869.19  | -475.91  | 447,387 | 3,768,053 | 0.02 | 0.02 |
| 297 | 2634.02  | -477.63  | 447,152 | 3,768,051 | 0.02 | 0.03 |
| 298 | 2355.94  | -472.48  | 446,874 | 3,768,056 | 0.06 | 0.07 |
| 299 | 1974.86  | -467.33  | 446,493 | 3,768,061 | 0.03 | 0.04 |
| 300 | 1509.67  | -455.32  | 446,027 | 3,768,074 | 0.04 | 0.06 |
| 301 | 1092.54  | -455.32  | 445,610 | 3,768,074 | 0.04 | 0.06 |
| 302 | 733.78   | -450.17  | 445,252 | 3,768,079 | 0.05 | 0.07 |
| 303 | 735.49   | -683.62  | 445,253 | 3,767,845 | 0.05 | 0.06 |
| 304 | 728.63   | -856.99  | 445,246 | 3,767,672 | 0.17 | 0.18 |
| 305 | 469.42   | -853.56  | 444,987 | 3,767,675 | 0.20 | 0.21 |
| 306 | 110.66   | -839.83  | 444,628 | 3,767,689 | 0.11 | 0.16 |
| 307 | 110.66   | -1020.07 | 444,628 | 3,767,509 | 0.04 | 0.06 |
| 308 | -138.24  | -935.96  | 444,380 | 3,767,593 | 0.05 | 0.08 |
| 309 | -397.45  | -829.53  | 444,120 | 3,767,699 | 0.07 | 0.10 |
| 310 | -646.35  | -724.82  | 443,871 | 3,767,804 | 0.08 | 0.12 |
| 311 | -914.14  | -620.11  | 443,604 | 3,767,909 | 0.19 | 0.22 |
| 312 | -1274.62 | -465.62  | 443,243 | 3,768,063 | 0.06 | 0.06 |
| 313 | -1659.13 | -307.69  | 442,859 | 3,768,221 | 0.05 | 0.05 |

| 314 | -1880.57 | -216.71 | 442,637 | 3,768,312 | 0.05 | 0.05 |
|-----|----------|---------|---------|-----------|------|------|
| 315 | -2211.87 | -87.97  | 442,306 | 3,768,441 | 0.04 | 0.04 |
| 316 | -2512.27 | 42.49   | 442,005 | 3,768,571 | 0.01 | 0.02 |
| 317 | -2622.13 | 87.12   | 441,896 | 3,768,616 | 0.01 | 0.01 |
| 318 | -2737.14 | 128.32  | 441,781 | 3,768,657 | 0.01 | 0.01 |
| 319 | -2833.27 | 169.52  | 441,684 | 3,768,698 | 0.01 | 0.01 |

1-Hour SO2 Concentrations ( $\mu g/m^3$ ) from Operational Activities - Project Compared to Baseline

| 1-1001 302 concentrations (μg/m / from Operational Activities - Froject compared to baseling |         |       |           |           |         |         |  |
|--|---------|-------|-----------|-----------|---------|---------|--|
| ID   | X (m)   | Y (m) | UTM X (m) | UTM Y (m) | Phase 1 | Phase 2 |  |
| 1  | -2017.7 | -1529 | 442,500   | 3,767,000 | 0.3     | 2.0     |  |
| 2  | -1767.7 | -1529 | 442,750   | 3,767,000 | 0.7     | 2.9     |  |
| 3  | -1517.7 | -1529 | 443,000   | 3,767,000 | 1.7     | 3.7     |  |
| 4  | -1267.7 | -1529 | 443,250   | 3,767,000 | 2.2     | 3.6     |  |
| 5  | -1017.7 | -1529 | 443,500   | 3,767,000 | 2.4     | 3.0     |  |
| 6  | -767.7  | -1529 | 443,750   | 3,767,000 | 2.6     | 2.2     |  |
| 7  | -517.7  | -1529 | 444,000   | 3,767,000 | 2.8     | 1.6     |  |
| 8  | -267.7  | -1529 | 444,250   | 3,767,000 | 2.9     | 2.8     |  |
| 9  | -17.7   | -1529 | 444,500   | 3,767,000 | 1.3     | 2.9     |  |
| 10   | 232.3   | -1529 | 444,750   | 3,767,000 | 0.6     | 2.9     |  |
| 11   | 482.3   | -1529 | 445,000   | 3,767,000 | 0.4     | 2.5     |  |
| 12   | 732.3   | -1529 | 445,250   | 3,767,000 | (0.6)   | 1.2     |  |
| 13   | 982.3   | -1529 | 445,500   | 3,767,000 | (1.6)   | (1.8)   |  |
| 14   | 1232.3  | -1529 | 445,750   | 3,767,000 | (0.7)   | (0.9)   |  |
| 15   | 1482.3  | -1529 | 446,000   | 3,767,000 | 3.0     | 4.2     |  |
| 16   | 1732.3  | -1529 | 446,250   | 3,767,000 | 1.2     | 1.7     |  |
| 17   | 1982.3  | -1529 | 446,500   | 3,767,000 | (2.6)   | (2.1)   |  |
| 18   | 2232.3  | -1529 | 446,750   | 3,767,000 | (2.8)   | 0.8     |  |
| 19   | 2482.3  | -1529 | 447,000   | 3,767,000 | 0.8     | 5.0     |  |
| 20   | 2732.3  | -1529 | 447,250   | 3,767,000 | 0.1     | 4.2     |  |
| 21   | 2982.3  | -1529 | 447,500   | 3,767,000 | 1.2     | 3.8     |  |
| 22   | 3232.3  | -1529 | 447,750   | 3,767,000 | 2.9     | 2.9     |  |
| 23   | 3482.3  | -1529 | 448,000   | 3,767,000 | 4.3     | 2.0     |  |
| 24   | 3732.3  | -1529 | 448,250   | 3,767,000 | 3.8     | 1.8     |  |
| 25   | 3982.3  | -1529 | 448,500   | 3,767,000 | 2.6     | 2.1     |  |
| 26   | 4232.3  | -1529 | 448,750   | 3,767,000 | 1.6     | 2.8     |  |
| 27   | 4482.3  | -1529 | 449,000   | 3,767,000 | 1.0     | 3.2     |  |
| 28   | -2017.7 | -1279 | 442,500   | 3,767,250 | 0.3     | 1.5     |  |
| 29   | -1767.7 | -1279 | 442,750   | 3,767,250 | 0.5     | 1.8     |  |
| 30   | -1517.7 | -1279 | 443,000   | 3,767,250 | 0.6     | 2.9     |  |
| 31   | -1267.7 | -1279 | 443,250   | 3,767,250 | 1.3     | 4.0     |  |
| 32   | -1017.7 | -1279 | 443,500   | 3,767,250 | 2.5     | 4.5     |  |
| 33   | -767.7  | -1279 | 443,750   | 3,767,250 | 2.8     | 4.0     |  |
| 34   | -517.7  | -1279 | 444,000   | 3,767,250 | 3.0     | 3.1     |  |
| 35   | -267.7  | -1279 | 444,250   | 3,767,250 | 3.3     | 2.1     |  |
| 36   | -17.7   | -1279 | 444,500   | 3,767,250 | 3.5     | 3.3     |  |
| 37   | 232.3   | -1279 | 444,750   | 3,767,250 | 1.7     | 3.5     |  |
| 38   | 482.3   | -1279 | 445,000   | 3,767,250 | 0.5     | 3.6     |  |
| 39   | 732.3   | -1279 | 445,250   | 3,767,250 | 0.4     | 3.2     |  |
| 40   | 982.3   | -1279 | 445,500   | 3,767,250 | (1.6)   | (0.7)   |  |
| 41   | 1232.3  | -1279 | 445,750   | 3,767,250 | (1.5)   | (1.7)   |  |
| 42   | 1482.3  | -1279 | 446,000   | 3,767,250 | 2.2     | 3.5     |  |
| 43   | 1732.3  | -1279 | 446,250   | 3,767,250 | 1.2     | 1.7     |  |

| 44 | 1982.3  | -1279 | 446,500 | 3,767,250 | (4.0) | (2.7) |
|----|---------|-------|---------|-----------|-------|-------|
| 45 | 2232.3  | -1279 | 446,750 | 3,767,250 | (0.9) | 4.1   |
| 46 | 2482.3  | -1279 | 447,000 | 3,767,250 | 0.4   | 4.9   |
| 47 | 2732.3  | -1279 | 447,250 | 3,767,250 | 1.6   | 4.4   |
| 48 | 2982.3  | -1279 | 447,500 | 3,767,250 | 3.8   | 3.3   |
| 49 | 3232.3  | -1279 | 447,750 | 3,767,250 | 5.2   | 2.0   |
| 50 | 3482.3  | -1279 | 448,000 | 3,767,250 | 4.0   | 2.3   |
| 51 | 3732.3  | -1279 | 448,250 | 3,767,250 | 2.5   | 3.2   |
| 52 | 3982.3  | -1279 | 448,500 | 3,767,250 | 1.4   | 3.9   |
| 53 | 4232.3  | -1279 | 448,750 | 3,767,250 | 1.6   | 3.6   |
| 54 | 4482.3  | -1279 | 449,000 | 3,767,250 | 1.5   | 2.9   |
| 55 | -2017.7 | -1029 | 442,500 | 3,767,500 | 2.5   | 2.3   |
| 56 | -1767.7 | -1029 | 442,750 | 3,767,500 | 1.6   | 1.9   |
| 57 | -1517.7 | -1029 | 443,000 | 3,767,500 | 0.8   | 2.1   |
| 58 | -1267.7 | -1029 | 443,250 | 3,767,500 | 1.0   | 2.9   |
| 59 | -1017.7 | -1029 | 443,500 | 3,767,500 | 1.2   | 4.3   |
| 60 | -767.7  | -1029 | 443,750 | 3,767,500 | 2.7   | 5.3   |
| 61 | -517.7  | -1029 | 444,000 | 3,767,500 | 3.4   | 5.3   |
| 62 | -267.7  | -1029 | 444,000 | 3,767,500 | 3.7   | 4.6   |
| 63 | 1       |       |         |           | 4.0   | 3.5   |
|    | -17.7   | -1029 | 444,500 | 3,767,500 |       |       |
| 64 | 232.3   | -1029 | 444,750 | 3,767,500 | 4.4   | 4.0   |
| 65 | 482.3   | -1029 | 445,000 | 3,767,500 | 2.5   | 4.5   |
| 66 | 732.3   | -1029 | 445,250 | 3,767,500 | 0.5   | 4.8   |
| 67 | 982.3   | -1029 | 445,500 | 3,767,500 | 0.3   | 4.0   |
| 68 | 1232.3  | -1029 | 445,750 | 3,767,500 | (2.1) | (2.3) |
| 69 | 1482.3  | -1029 | 446,000 | 3,767,500 | 0.8   | 2.1   |
| 70 | 1732.3  | -1029 | 446,250 | 3,767,500 | 1.2   | 1.7   |
| 71 | 1982.3  | -1029 | 446,500 | 3,767,500 | (6.0) | (1.4) |
| 72 | 2232.3  | -1029 | 446,750 | 3,767,500 | 0.9   | 6.8   |
| 73 | 2482.3  | -1029 | 447,000 | 3,767,500 | 2.2   | 5.3   |
| 74 | 2732.3  | -1029 | 447,250 | 3,767,500 | 5.1   | 3.6   |
| 75 | 2982.3  | -1029 | 447,500 | 3,767,500 | 6.4   | 2.9   |
| 76 | 3232.3  | -1029 | 447,750 | 3,767,500 | 4.1   | 3.9   |
| 77 | 3482.3  | -1029 | 448,000 | 3,767,500 | 2.2   | 4.8   |
| 78 | 3732.3  | -1029 | 448,250 | 3,767,500 | 1.9   | 4.1   |
| 79 | 3982.3  | -1029 | 448,500 | 3,767,500 | 1.5   | 2.9   |
| 80 | 4232.3  | -1029 | 448,750 | 3,767,500 | 1.4   | 1.8   |
| 81 | 4482.3  | -1029 | 449,000 | 3,767,500 | 1.4   | 1.5   |
| 82 | -3017.7 | -779  | 441,500 | 3,767,750 | 4.0   | 2.5   |
| 83 | -2767.7 | -779  | 441,750 | 3,767,750 | 4.5   | 2.7   |
| 84 | -2517.7 | -779  | 442,000 | 3,767,750 | 5.0   | 3.3   |
| 85 | -2267.7 | -779  | 442,250 | 3,767,750 | 5.4   | 4.1   |
| 86 | -2017.7 | -779  | 442,500 | 3,767,750 | 5.9   | 5.0   |
| 87 | -1767.7 | -779  | 442,750 | 3,767,750 | 5.9   | 5.4   |
| 88 | -1517.7 | -779  | 443,000 | 3,767,750 | 5.2   | 5.0   |

| 89  | -1267.7 | -779 | 443,250 | 3,767,750 | 4.3   | 4.4   |
|-----|---------|------|---------|-----------|-------|-------|
| 90  | -1017.7 | -779 | 443,500 | 3,767,750 | 3.3   | 3.5   |
| 91  | -767.7  | -779 | 443,750 | 3,767,750 | 2.3   | 5.1   |
| 92  | -517.7  | -779 | 444,000 | 3,767,750 | 3.0   | 6.2   |
| 93  | 732.3   | -779 | 445,250 | 3,767,750 | 3.8   | 6.1   |
| 94  | 982.3   | -779 | 445,500 | 3,767,750 | 0.3   | 6.7   |
| 95  | 1232.3  | -779 | 445,750 | 3,767,750 | (2.0) | 2.3   |
| 96  | 1482.3  | -779 | 446,000 | 3,767,750 | (1.0) | (0.4) |
| 97  | 1732.3  | -779 | 446,250 | 3,767,750 | 1.2   | 1.5   |
| 98  | 1982.3  | -779 | 446,500 | 3,767,750 | (4.1) | 4.7   |
| 99  | 2232.3  | -779 | 446,750 | 3,767,750 | 3.6   | 6.5   |
| 100 | 2482.3  | -779 | 447,000 | 3,767,750 | 7.0   | 3.7   |
| 101 | 2732.3  | -779 | 447,250 | 3,767,750 | 7.5   | 5.0   |
| 102 | 2982.3  | -779 | 447,500 | 3,767,750 | 3.8   | 6.3   |
| 103 | 3732.3  | -779 | 448,250 | 3,767,750 | 1.9   | 2.3   |
| 104 | 3982.3  | -779 | 448,500 | 3,767,750 | 1.9   | 2.0   |
| 105 | 4232.3  | -779 | 448,750 | 3,767,750 | 1.9   | 1.7   |
| 106 | 4482.3  | -779 | 449,000 | 3,767,750 | 1.8   | 1.4   |
| 107 | -3517.7 | -529 | 441,000 | 3,768,000 | 2.0   | 2.0   |
| 108 | -3267.7 | -529 | 441,250 | 3,768,000 | 2.5   | 2.4   |
| 109 | -3017.7 | -529 | 441,500 | 3,768,000 | 3.1   | 2.8   |
| 110 | -2767.7 | -529 | 441,750 | 3,768,000 | 3.9   | 3.3   |
| 111 | -2517.7 | -529 | 442,000 | 3,768,000 | 4.7   | 3.8   |
| 112 | -2267.7 | -529 | 442,250 | 3,768,000 | 5.5   | 4.2   |
| 113 | -2017.7 | -529 | 442,500 | 3,768,000 | 6.2   | 4.3   |
| 114 | -1767.7 | -529 | 442,750 | 3,768,000 | 6.8   | 3.9   |
| 115 | -1517.7 | -529 | 443,000 | 3,768,000 | 7.8   | 5.6   |
| 116 | -1267.7 | -529 | 443,250 | 3,768,000 | 9.4   | 8.2   |
| 117 | 732.3   | -529 | 445,250 | 3,768,000 | 7.6   | 7.3   |
| 118 | 982.3   | -529 | 445,500 | 3,768,000 | 6.2   | 8.9   |
| 119 | 1232.3  | -529 | 445,750 | 3,768,000 | (0.1) | 10.9  |
| 120 | 1482.3  | -529 | 446,000 | 3,768,000 | (2.9) | (2.0) |
| 121 | 1732.3  | -529 | 446,250 | 3,768,000 | 0.6   | (0.7) |
| 122 | 1982.3  | -529 | 446,500 | 3,768,000 | 7.4   | 6.6   |
| 123 | 2232.3  | -529 | 446,750 | 3,768,000 | 10.8  | 1.5   |
| 124 | 2482.3  | -529 | 447,000 | 3,768,000 | 3.9   | 5.9   |
| 125 | 2732.3  | -529 | 447,250 | 3,768,000 | 1.8   | 4.6   |
| 126 | 3482.3  | -529 | 448,000 | 3,768,000 | 2.9   | 2.4   |
| 127 | 3732.3  | -529 | 448,250 | 3,768,000 | 3.2   | 1.8   |
| 128 | 3982.3  | -529 | 448,500 | 3,768,000 | 2.8   | 1.5   |
| 129 | 4232.3  | -529 | 448,750 | 3,768,000 | 2.5   | 1.3   |
| 130 | 4482.3  | -529 | 449,000 | 3,768,000 | 2.2   | 1.0   |
| 131 | -3517.7 | -279 | 441,000 | 3,768,250 | 1.0   | 1.8   |
| 132 | -3267.7 | -279 | 441,250 | 3,768,250 | 1.0   | 1.9   |
| 133 | -3017.7 | -279 | 441,500 | 3,768,250 | 1.0   | 1.8   |

| 134 | -2767.7 | -279 | 441,750 | 3,768,250 | 1.4   | 2.2 |
|-----|---------|------|---------|-----------|-------|-----|
| 135 | -2517.7 | -279 | 442,000 | 3,768,250 | 2.4   | 3.1 |
| 136 | -2267.7 | -279 | 442,250 | 3,768,250 | 3.9   | 4.6 |
| 137 | -2017.7 | -279 | 442,500 | 3,768,250 | 5.6   | 6.8 |
| 138 | 3482.3  | -279 | 448,000 | 3,768,250 | 3.1   | 2.5 |
| 139 | 3732.3  | -279 | 448,250 | 3,768,250 | 2.6   | 2.2 |
| 140 | 3982.3  | -279 | 448,500 | 3,768,250 | 2.2   | 2.0 |
| 141 | 4232.3  | -279 | 448,750 | 3,768,250 | 1.9   | 1.9 |
| 142 | 4482.3  | -279 | 449,000 | 3,768,250 | 1.7   | 1.8 |
| 143 | -3517.7 | -29  | 441,000 | 3,768,500 | 0.6   | 1.4 |
| 144 | -3267.7 | -29  | 441,250 | 3,768,500 | 0.6   | 1.5 |
| 145 | -3017.7 | -29  | 441,500 | 3,768,500 | 0.7   | 1.6 |
| 146 | -2767.7 | -29  | 441,750 | 3,768,500 | 0.8   | 1.6 |
| 147 | -2517.7 | -29  | 442,000 | 3,768,500 | 0.4   | 1.0 |
| 148 | 3482.3  | -29  | 448,000 | 3,768,500 | 0.9   | 3.6 |
| 149 | 3732.3  | -29  | 448,250 | 3,768,500 | 0.9   | 3.3 |
| 150 | 3982.3  | -29  | 448,500 | 3,768,500 | 0.9   | 3.0 |
| 151 | 4232.3  | -29  | 448,750 | 3,768,500 | 0.9   | 2.8 |
| 152 | 4482.3  | -29  | 449,000 | 3,768,500 | 0.8   | 2.6 |
| 153 | -3517.7 | 221  | 441,000 | 3,768,750 | 0.4   | 1.5 |
| 154 | -3267.7 | 221  | 441,250 | 3,768,750 | 0.6   | 1.7 |
| 155 | -3017.7 | 221  | 441,500 | 3,768,750 | 1.0   | 1.8 |
| 156 | 3482.3  | 221  | 448,000 | 3,768,750 | (1.0) | 3.2 |
| 157 | 3732.3  | 221  | 448,250 | 3,768,750 | (0.8) | 2.8 |
| 158 | 3982.3  | 221  | 448,500 | 3,768,750 | (0.7) | 2.5 |
| 159 | 4232.3  | 221  | 448,750 | 3,768,750 | (0.6) | 2.2 |
| 160 | 4482.3  | 221  | 449,000 | 3,768,750 | (0.5) | 2.0 |
| 161 | -3517.7 | 471  | 441,000 | 3,769,000 | 1.6   | 1.4 |
| 162 | -3267.7 | 471  | 441,250 | 3,769,000 | 1.7   | 1.3 |
| 163 | -3017.7 | 471  | 441,500 | 3,769,000 | 1.8   | 2.3 |
| 164 | -2767.7 | 471  | 441,750 | 3,769,000 | 1.9   | 3.7 |
| 165 | -2517.7 | 471  | 442,000 | 3,769,000 | 2.2   | 4.6 |
| 166 | -2267.7 | 471  | 442,250 | 3,769,000 | 2.5   | 3.8 |
| 167 | 3232.3  | 471  | 447,750 | 3,769,000 | 1.5   | 3.3 |
| 168 | 3482.3  | 471  | 448,000 | 3,769,000 | 0.8   | 2.5 |
| 169 | 3732.3  | 471  | 448,250 | 3,769,000 | (0.1) | 2.4 |
| 170 | 3982.3  | 471  | 448,500 | 3,769,000 | (0.5) | 2.3 |
| 171 | 4232.3  | 471  | 448,750 | 3,769,000 | (0.6) | 2.1 |
| 172 | 4482.3  | 471  | 449,000 | 3,769,000 | (0.6) | 2.0 |
| 173 | -3517.7 | 721  | 441,000 | 3,769,250 | 0.9   | 1.7 |
| 174 | -3267.7 | 721  | 441,250 | 3,769,250 | 1.2   | 2.0 |
| 175 | -3017.7 | 721  | 441,500 | 3,769,250 | 1.4   | 2.4 |
| 176 | -2767.7 | 721  | 441,750 | 3,769,250 | 1.6   | 2.6 |
| 177 | -2517.7 | 721  | 442,000 | 3,769,250 | 1.6   | 2.7 |
| 178 | -2267.7 | 721  | 442,250 | 3,769,250 | 1.6   | 2.8 |

| 179 | 2482.3  | 721  | 447,000 | 3,769,250 | 6.2 | 7.0 |
|-----|---------|------|---------|-----------|-----|-----|
| 180 | 2732.3  | 721  | 447,250 | 3,769,250 | 3.3 | 3.6 |
| 181 | 2982.3  | 721  | 447,500 | 3,769,250 | 1.5 | 3.7 |
| 182 | 3232.3  | 721  | 447,750 | 3,769,250 | 1.1 | 3.8 |
| 183 | 3482.3  | 721  | 448,000 | 3,769,250 | 1.5 | 3.6 |
| 184 | 3732.3  | 721  | 448,250 | 3,769,250 | 1.2 | 3.0 |
| 185 | 3982.3  | 721  | 448,500 | 3,769,250 | 1.0 | 2.4 |
| 186 | 4232.3  | 721  | 448,750 | 3,769,250 | 0.8 | 1.9 |
| 187 | 4482.3  | 721  | 449,000 | 3,769,250 | 0.4 | 1.6 |
| 188 | -3267.7 | 971  | 441,250 | 3,769,500 | 1.4 | 2.3 |
| 189 | -3017.7 | 971  | 441,500 | 3,769,500 | 1.5 | 2.5 |
| 190 | -2767.7 | 971  | 441,750 | 3,769,500 | 1.5 | 2.6 |
| 191 | -2517.7 | 971  | 442,000 | 3,769,500 | 1.6 | 2.6 |
| 192 | -2267.7 | 971  | 442,250 | 3,769,500 | 1.6 | 2.7 |
| 193 | -2017.7 | 971  | 442,500 | 3,769,500 | 1.6 | 2.7 |
| 194 | -1767.7 | 971  | 442,750 | 3,769,500 | 1.7 | 3.4 |
| 195 | -1517.7 | 971  | 443,000 | 3,769,500 | 1.5 | 4.1 |
| 196 | -1267.7 | 971  | 443,250 | 3,769,500 | 1.3 | 4.7 |
| 197 | -1017.7 | 971  | 443,500 | 3,769,500 | 1.2 | 5.5 |
| 198 | -767.7  | 971  | 443,750 | 3,769,500 | 1.0 | 5.4 |
| 199 | -517.7  | 971  | 444,000 | 3,769,500 | 1.6 | 4.9 |
| 200 | -267.7  | 971  | 444,250 | 3,769,500 | 2.1 | 3.3 |
| 201 | -17.7   | 971  | 444,500 | 3,769,500 | 1.9 | 1.5 |
| 202 | 232.3   | 971  | 444,750 | 3,769,500 | 1.3 | 1.7 |
| 203 | 482.3   | 971  | 445,000 | 3,769,500 | 1.0 | 2.2 |
| 204 | 732.3   | 971  | 445,250 | 3,769,500 | 2.6 | 6.6 |
| 205 | 982.3   | 971  | 445,500 | 3,769,500 | 4.3 | 9.2 |
| 206 | 1232.3  | 971  | 445,750 | 3,769,500 | 3.6 | 8.4 |
| 207 | 1482.3  | 971  | 446,000 | 3,769,500 | 0.3 | 4.3 |
| 208 | 1732.3  | 971  | 446,250 | 3,769,500 | 1.1 | 4.9 |
| 209 | 1982.3  | 971  | 446,500 | 3,769,500 | 4.3 | 7.6 |
| 210 | 2232.3  | 971  | 446,750 | 3,769,500 | 3.9 | 7.3 |
| 211 | 2482.3  | 971  | 447,000 | 3,769,500 | 4.9 | 5.7 |
| 212 | 2732.3  | 971  | 447,250 | 3,769,500 | 5.7 | 6.0 |
| 213 | 2982.3  | 971  | 447,500 | 3,769,500 | 4.7 | 4.2 |
| 214 | 3232.3  | 971  | 447,750 | 3,769,500 | 2.9 | 3.0 |
| 215 | 3482.3  | 971  | 448,000 | 3,769,500 | 1.5 | 2.6 |
| 216 | 3732.3  | 971  | 448,250 | 3,769,500 | 1.0 | 2.8 |
| 217 | -3267.7 | 1221 | 441,250 | 3,769,750 | 1.5 | 2.3 |
| 218 | -3017.7 | 1221 | 441,500 | 3,769,750 | 1.5 | 2.3 |
| 219 | -2767.7 | 1221 | 441,750 | 3,769,750 | 1.6 | 2.4 |
| 220 | -2517.7 | 1221 | 442,000 | 3,769,750 | 1.4 | 2.5 |
| 221 | -2267.7 | 1221 | 442,250 | 3,769,750 | 1.2 | 3.1 |
| 222 | -2017.7 | 1221 | 442,500 | 3,769,750 | 1.0 | 3.6 |
| 223 | -1767.7 | 1221 | 442,750 | 3,769,750 | 0.8 | 4.2 |

| 224 | -1517.7  | 1221   | 443,000 | 3,769,750 | 0.7   | 4.5 |
|-----|----------|--------|---------|-----------|-------|-----|
| 225 | -1267.7  | 1221   | 443,250 | 3,769,750 | 0.8   | 4.4 |
| 226 | -1017.7  | 1221   | 443,500 | 3,769,750 | 1.0   | 4.1 |
| 227 | -767.7   | 1221   | 443,750 | 3,769,750 | 1.2   | 3.5 |
| 228 | -517.7   | 1221   | 444,000 | 3,769,750 | 1.6   | 1.9 |
| 229 | -267.7   | 1221   | 444,250 | 3,769,750 | 1.6   | 1.4 |
| 230 | -17.7    | 1221   | 444,500 | 3,769,750 | 1.3   | 1.6 |
| 231 | 232.3    | 1221   | 444,750 | 3,769,750 | 1.1   | 2.0 |
| 232 | 482.3    | 1221   | 445,000 | 3,769,750 | 2.0   | 4.4 |
| 233 | 732.3    | 1221   | 445,250 | 3,769,750 | 3.5   | 7.1 |
| 234 | 982.3    | 1221   | 445,500 | 3,769,750 | 3.4   | 7.4 |
| 235 | 1232.3   | 1221   | 445,750 | 3,769,750 | 1.8   | 5.0 |
| 236 | 1482.3   | 1221   | 446,000 | 3,769,750 | (0.2) | 3.4 |
| 237 | 1732.3   | 1221   | 446,250 | 3,769,750 | 0.6   | 3.7 |
| 238 | 1982.3   | 1221   | 446,500 | 3,769,750 | 3.7   | 5.2 |
| 239 | 2232.3   | 1221   | 446,750 | 3,769,750 | 3.7   | 6.9 |
| 240 | 2482.3   | 1221   | 447,000 | 3,769,750 | 2.4   | 5.4 |
| 241 | 2732.3   | 1221   | 447,250 | 3,769,750 | 3.5   | 4.6 |
| 242 | 2982.3   | 1221   | 447,500 | 3,769,750 | 4.2   | 4.6 |
| 243 | 3232.3   | 1221   | 447,750 | 3,769,750 | 4.5   | 4.0 |
| 244 | 3482.3   | 1221   | 448,000 | 3,769,750 | 3.6   | 2.6 |
| 245 | 3732.3   | 1221   | 448,250 | 3,769,750 | 2.4   | 2.3 |
| 246 | -2828.12 | 251.91 | 441,690 | 3,768,781 | 1.7   | 2.0 |
| 247 | -2793.79 | 238.18 | 441,724 | 3,768,767 | 1.7   | 2.0 |
| 248 | -2786.92 | 330.88 | 441,731 | 3,768,860 | 2.5   | 2.2 |
| 249 | -2550.03 | 325.73 | 441,968 | 3,768,855 | 3.3   | 5.1 |
| 250 | -2503.68 | 329.16 | 442,014 | 3,768,858 | 3.5   | 5.9 |
| 251 | -2414.42 | 346.32 | 442,103 | 3,768,875 | 3.9   | 7.3 |
| 252 | -2290.83 | 348.04 | 442,227 | 3,768,877 | 4.5   | 8.3 |
| 253 | -2175.82 | 342.89 | 442,342 | 3,768,872 | 5.2   | 8.1 |
| 254 | -2186.12 | 456.19 | 442,332 | 3,768,985 | 2.7   | 3.7 |
| 255 | -2270.23 | 469.92 | 442,248 | 3,768,999 | 2.5   | 3.8 |
| 256 | -2201.57 | 517.98 | 442,316 | 3,769,047 | 2.2   | 3.2 |
| 257 | -2141.49 | 590.08 | 442,376 | 3,769,119 | 1.8   | 2.9 |
| 258 | -2043.64 | 645.01 | 442,474 | 3,769,174 | 1.6   | 2.9 |
| 259 | -1962.96 | 658.74 | 442,555 | 3,769,188 | 1.5   | 2.9 |
| 260 | -1820.49 | 650.16 | 442,697 | 3,769,179 | 1.5   | 3.0 |
| 261 | -1509.79 | 658.74 | 443,008 | 3,769,188 | 1.4   | 3.1 |
| 262 | -1123.56 | 672.47 | 443,394 | 3,769,201 | 1.5   | 3.2 |
| 263 | -915.85  | 655.31 | 443,602 | 3,769,184 | 1.7   | 3.5 |
| 264 | -809.43  | 657.02 | 443,708 | 3,769,186 | 1.8   | 4.1 |
| 265 | -579.4   | 686.21 | 443,938 | 3,769,215 | 2.1   | 5.9 |
| 266 | -291.02  | 694.79 | 444,227 | 3,769,224 | 1.9   | 7.1 |
| 267 | -9.5     | 711.95 | 444,508 | 3,769,241 | 3.0   | 5.5 |
| 268 | 373.29   | 711.33 | 444,891 | 3,769,239 | 1.8   | 1.6 |

| 269 | 718.33   | 717.1    | 445,236 | 3,769,246 | 0.5   | 3.7   |
|-----|----------|----------|---------|-----------|-------|-------|
| 270 | 1056.49  | 735.99   | 445,574 | 3,769,265 | 5.2   | 11.4  |
| 271 | 1516.53  | 761.74   | 446,034 | 3,769,291 | 0.7   | 5.8   |
| 272 | 1949.11  | 777.18   | 446,467 | 3,769,306 | 5.5   | 9.6   |
| 273 | 2330.19  | 784.05   | 446,848 | 3,769,313 | 6.3   | 6.9   |
| 274 | 2359.37  | 615.83   | 446,877 | 3,769,145 | 5.6   | 7.0   |
| 275 | 2692.39  | 614.11   | 447,210 | 3,769,143 | 1.6   | 4.2   |
| 276 | 2809.11  | 588.36   | 447,327 | 3,769,117 | 1.0   | 4.5   |
| 277 | 2932.71  | 514.55   | 447,450 | 3,769,043 | 2.0   | 4.9   |
| 278 | 2967.04  | 488.8    | 447,485 | 3,769,018 | 2.1   | 4.7   |
| 279 | 3083.77  | 346.32   | 447,602 | 3,768,875 | 0.3   | 3.5   |
| 280 | 3112.95  | 202.13   | 447,631 | 3,768,731 | (1.0) | 4.0   |
| 281 | 3291.47  | 195.27   | 447,809 | 3,768,724 | (0.9) | 3.6   |
| 282 | 3286.32  | -86.25   | 447,804 | 3,768,443 | 1.3   | 4.2   |
| 283 | 3279.46  | -278.51  | 447,797 | 3,768,250 | 3.7   | 2.8   |
| 284 | 3274.31  | -415.83  | 447,792 | 3,768,113 | 4.3   | 2.0   |
| 285 | 3303.49  | -536     | 447,821 | 3,767,993 | 2.7   | 2.8   |
| 286 | 3391.03  | -656.16  | 447,909 | 3,767,873 | 2.2   | 2.8   |
| 287 | 3495.74  | -699.07  | 448,013 | 3,767,830 | 2.0   | 2.6   |
| 288 | 3595.31  | -700.79  | 448,113 | 3,767,828 | 2.1   | 2.4   |
| 289 | 3560.97  | -860.43  | 448,079 | 3,767,668 | 1.6   | 3.2   |
| 290 | 3339.54  | -867.29  | 447,857 | 3,767,662 | 1.9   | 4.8   |
| 291 | 3131.83  | -867.29  | 447,650 | 3,767,662 | 3.5   | 5.7   |
| 292 | 3102.65  | -841.55  | 447,620 | 3,767,687 | 3.4   | 5.9   |
| 293 | 3104.36  | -702.5   | 447,622 | 3,767,826 | 1.6   | 3.8   |
| 294 | 3106.08  | -542.86  | 447,624 | 3,767,986 | 2.6   | 3.4   |
| 295 | 2886.36  | -536     | 447,404 | 3,767,993 | 2.2   | 4.1   |
| 296 | 2869.19  | -475.91  | 447,387 | 3,768,053 | 2.8   | 4.1   |
| 297 | 2634.02  | -477.63  | 447,152 | 3,768,051 | 1.9   | 5.2   |
| 298 | 2355.94  | -472.48  | 446,874 | 3,768,056 | 2.9   | 7.5   |
| 299 | 1974.86  | -467.33  | 446,493 | 3,768,061 | 12.2  | 5.6   |
| 300 | 1509.67  | -455.32  | 446,027 | 3,768,074 | (2.6) | (1.4) |
| 301 | 1092.54  | -455.32  | 445,610 | 3,768,074 | 6.7   | 10.8  |
| 302 | 733.78   | -450.17  | 445,252 | 3,768,079 | 8.2   | 9.2   |
| 303 | 735.49   | -683.62  | 445,253 | 3,767,845 | 5.5   | 6.5   |
| 304 | 728.63   | -856.99  | 445,246 | 3,767,672 | 2.7   | 6.1   |
| 305 | 469.42   | -853.56  | 444,987 | 3,767,675 | 5.3   | 5.3   |
| 306 | 110.66   | -839.83  | 444,628 | 3,767,689 | 4.6   | 5.3   |
| 307 | 110.66   | -1020.07 | 444,628 | 3,767,509 | 4.4   | 3.3   |
| 308 | -138.24  | -935.96  | 444,380 | 3,767,593 | 4.1   | 5.2   |
| 309 | -397.45  | -829.53  | 444,120 | 3,767,699 | 3.9   | 6.8   |
| 310 | -646.35  | -724.82  | 443,871 | 3,767,804 | 2.9   | 5.9   |
| 311 | -914.14  | -620.11  | 443,604 | 3,767,909 | 7.8   | 8.4   |
| 312 | -1274.62 | -465.62  | 443,243 | 3,768,063 | 8.7   | 6.4   |
| 313 | -1659.13 | -307.69  | 442,859 | 3,768,221 | 7.8   | 9.0   |

| 314 | -1880.57 | -216.71 | 442,637 | 3,768,312 | 6.0   | 8.2 |
|-----|----------|---------|---------|-----------|-------|-----|
| 315 | -2211.87 | -87.97  | 442,306 | 3,768,441 | 1.6   | 1.7 |
| 316 | -2512.27 | 42.49   | 442,005 | 3,768,571 | (0.4) | 0.6 |
| 317 | -2622.13 | 87.12   | 441,896 | 3,768,616 | 0.2   | 1.4 |
| 318 | -2737.14 | 128.32  | 441,781 | 3,768,657 | 0.4   | 1.6 |
| 319 | -2833.27 | 169.52  | 441,684 | 3,768,698 | 0.8   | 1.8 |

24-Hour SO2 Concentrations (μg/m³) from Operational Activities - Project Compared to Baseline

|    |         | ν (μ <sub>θ</sub> / / | •         |           |         | -1 -    |
|----|---------|-----------------------|-----------|-----------|---------|---------|
| ID | X (m)   | Y (m)                 | UTM X (m) | UTM Y (m) | Phase 1 | Phase 2 |
| 1  | -2017.7 | -1529                 | 442,500   | 3,767,000 | 0.1     | 0.2     |
| 2  | -1767.7 | -1529                 | 442,750   | 3,767,000 | 0.1     | 0.3     |
| 3  | -1517.7 | -1529                 | 443,000   | 3,767,000 | 0.2     | 0.4     |
| 4  | -1267.7 | -1529                 | 443,250   | 3,767,000 | 0.2     | 0.5     |
| 5  | -1017.7 | -1529                 | 443,500   | 3,767,000 | 0.2     | 0.6     |
| 6  | -767.7  | -1529                 | 443,750   | 3,767,000 | 0.3     | 0.6     |
| 7  | -517.7  | -1529                 | 444,000   | 3,767,000 | 0.3     | 0.7     |
| 8  | -267.7  | -1529                 | 444,250   | 3,767,000 | 0.3     | 0.7     |
| 9  | -17.7   | -1529                 | 444,500   | 3,767,000 | 0.3     | 0.7     |
| 10 | 232.3   | -1529                 | 444,750   | 3,767,000 | 0.3     | 0.7     |
| 11 | 482.3   | -1529                 | 445,000   | 3,767,000 | 0.3     | 0.9     |
| 12 | 732.3   | -1529                 | 445,250   | 3,767,000 | 0.4     | 1.2     |
| 13 | 982.3   | -1529                 | 445,500   | 3,767,000 | 0.4     | 1.1     |
| 14 | 1232.3  | -1529                 | 445,750   | 3,767,000 | 0.3     | 0.8     |
| 15 | 1482.3  | -1529                 | 446,000   | 3,767,000 | 0.3     | 0.9     |
| 16 | 1732.3  | -1529                 | 446,250   | 3,767,000 | 0.4     | 0.8     |
| 17 | 1982.3  | -1529                 | 446,500   | 3,767,000 | 0.4     | 0.6     |
| 18 | 2232.3  | -1529                 | 446,750   | 3,767,000 | 0.3     | 0.4     |
| 19 | 2482.3  | -1529                 | 447,000   | 3,767,000 | 0.1     | 0.4     |
| 20 | 2732.3  | -1529                 | 447,250   | 3,767,000 | 0.1     | 0.4     |
| 21 | 2982.3  | -1529                 | 447,500   | 3,767,000 | 0.2     | 0.2     |
| 22 | 3232.3  | -1529                 | 447,750   | 3,767,000 | 0.2     | 0.3     |
| 23 | 3482.3  | -1529                 | 448,000   | 3,767,000 | 0.2     | 0.3     |
| 24 | 3732.3  | -1529                 | 448,250   | 3,767,000 | 0.2     | 0.3     |
| 25 | 3982.3  | -1529                 | 448,500   | 3,767,000 | 0.1     | 0.3     |
| 26 | 4232.3  | -1529                 | 448,750   | 3,767,000 | 0.1     | 0.2     |
| 27 | 4482.3  | -1529                 | 449,000   | 3,767,000 | 0.1     | 0.2     |
| 28 | -2017.7 | -1279                 | 442,500   | 3,767,250 | 0.1     | 0.2     |
| 29 | -1767.7 | -1279                 | 442,750   | 3,767,250 | 0.1     | 0.3     |
| 30 | -1517.7 | -1279                 | 443,000   | 3,767,250 | 0.2     | 0.4     |
| 31 | -1267.7 | -1279                 | 443,250   | 3,767,250 | 0.2     | 0.5     |
| 32 | -1017.7 | -1279                 | 443,500   | 3,767,250 | 0.3     | 0.6     |
| 33 | -767.7  | -1279                 | 443,750   | 3,767,250 | 0.3     | 0.7     |
| 34 | -517.7  | -1279                 | 444,000   | 3,767,250 | 0.3     | 0.8     |
| 35 | -267.7  | -1279                 | 444,250   | 3,767,250 | 0.3     | 0.8     |
| 36 | -17.7   | -1279                 | 444,500   | 3,767,250 | 0.4     | 0.9     |
| 37 | 232.3   | -1279                 | 444,750   | 3,767,250 | 0.3     | 0.9     |
| 38 | 482.3   | -1279                 | 445,000   | 3,767,250 | 0.3     | 0.8     |
| 39 | 732.3   | -1279                 | 445,250   | 3,767,250 | 0.5     | 1.2     |
| 40 | 982.3   | -1279                 | 445,500   | 3,767,250 | 0.5     | 1.4     |
| 41 | 1232.3  | -1279                 | 445,750   | 3,767,250 | 0.4     | 1.1     |
| 42 | 1482.3  | -1279                 | 446,000   | 3,767,250 | 0.4     | 1.1     |
| 43 | 1732.3  | -1279                 | 446,250   | 3,767,250 | 0.4     | 1.0     |
| 73 | 1/32.3  | 12/3                  | T-TU, 23U | 3,707,230 | U.7     | 1.0     |

| 44 | 1982.3  | -1279 | 446,500 | 3,767,250 | 0.5 | 0.7 |
|----|---------|-------|---------|-----------|-----|-----|
| 45 | 2232.3  | -1279 | 446,750 | 3,767,250 | 0.3 | 0.5 |
| 46 | 2482.3  | -1279 | 447,000 | 3,767,250 | 0.2 | 0.5 |
| 47 | 2732.3  | -1279 | 447,250 | 3,767,250 | 0.2 | 0.3 |
| 48 | 2982.3  | -1279 | 447,500 | 3,767,250 | 0.3 | 0.4 |
| 49 | 3232.3  | -1279 | 447,750 | 3,767,250 | 0.2 | 0.4 |
| 50 | 3482.3  | -1279 | 448,000 | 3,767,250 | 0.2 | 0.4 |
| 51 | 3732.3  | -1279 | 448,250 | 3,767,250 | 0.2 | 0.3 |
| 52 | 3982.3  | -1279 | 448,500 | 3,767,250 | 0.1 | 0.3 |
| 53 | 4232.3  | -1279 | 448,750 | 3,767,250 | 0.1 | 0.2 |
| 54 | 4482.3  | -1279 | 449,000 | 3,767,250 | 0.1 | 0.2 |
| 55 | -2017.7 | -1029 | 442,500 | 3,767,500 | 0.1 | 0.3 |
| 56 | -1767.7 | -1029 | 442,750 | 3,767,500 | 0.1 | 0.3 |
| 57 | -1517.7 | -1029 | 443,000 | 3,767,500 | 0.1 | 0.3 |
| 58 | -1267.7 | -1029 | 443,250 | 3,767,500 | 0.2 | 0.5 |
| 59 | -1017.7 | -1029 | 443,500 | 3,767,500 | 0.3 | 0.6 |
| 60 | -767.7  | -1029 | 443,750 | 3,767,500 | 0.4 | 0.8 |
| 61 | -517.7  | -1029 | 444,000 | 3,767,500 | 0.4 | 0.9 |
| 62 | -267.7  | -1029 | 444,250 | 3,767,500 | 0.4 | 1.0 |
| 63 | -17.7   | -1029 | 444,500 | 3,767,500 | 0.5 | 1.0 |
| 64 | 232.3   | -1029 | 444,750 | 3,767,500 | 0.4 | 1.0 |
| 65 | 482.3   | -1029 | 445,000 | 3,767,500 | 0.4 | 1.0 |
| 66 | 732.3   | -1029 | 445,250 | 3,767,500 | 0.4 | 1.1 |
| 67 | 982.3   | -1029 | 445,500 | 3,767,500 | 0.7 | 1.7 |
| 68 | 1232.3  | -1029 | 445,750 | 3,767,500 | 0.6 | 1.6 |
| 69 | 1482.3  | -1029 | 446,000 | 3,767,500 | 0.6 | 1.3 |
| 70 | 1732.3  | -1029 | 446,250 | 3,767,500 | 0.5 | 1.2 |
| 71 | 1982.3  | -1029 | 446,500 | 3,767,500 | 0.6 | 0.8 |
| 72 | 2232.3  | -1029 | 446,750 | 3,767,500 | 0.3 | 0.7 |
| 73 | 2482.3  | -1029 | 447,000 | 3,767,500 | 0.2 | 0.5 |
| 74 | 2732.3  | -1029 | 447,250 | 3,767,500 | 0.3 | 0.5 |
| 75 | 2982.3  | -1029 | 447,500 | 3,767,500 | 0.3 | 0.5 |
| 76 | 3232.3  | -1029 | 447,750 | 3,767,500 | 0.2 | 0.4 |
| 77 | 3482.3  | -1029 | 448,000 | 3,767,500 | 0.2 | 0.4 |
| 78 | 3732.3  | -1029 | 448,250 | 3,767,500 | 0.1 | 0.3 |
| 79 | 3982.3  | -1029 | 448,500 | 3,767,500 | 0.1 | 0.2 |
| 80 | 4232.3  | -1029 | 448,750 | 3,767,500 | 0.1 | 0.2 |
| 81 | 4482.3  | -1029 | 449,000 | 3,767,500 | 0.1 | 0.1 |
| 82 | -3017.7 | -779  | 441,500 | 3,767,750 | 0.0 | 0.3 |
| 83 | -2767.7 | -779  | 441,750 | 3,767,750 | 0.1 | 0.4 |
| 84 | -2517.7 | -779  | 442,000 | 3,767,750 | 0.1 | 0.5 |
| 85 | -2267.7 | -779  | 442,250 | 3,767,750 | 0.1 | 0.5 |
| 86 | -2017.7 | -779  | 442,500 | 3,767,750 | 0.1 | 0.5 |
| 87 | -1767.7 | -779  | 442,750 | 3,767,750 | 0.1 | 0.5 |
| 88 | -1517.7 | -779  | 443,000 | 3,767,750 | 0.2 | 0.5 |

| 89  | -1267.7 | -779 | 443,250 | 3,767,750 | 0.2 | 0.5 |
|-----|---------|------|---------|-----------|-----|-----|
| 90  | -1017.7 | -779 | 443,500 | 3,767,750 | 0.3 | 0.6 |
| 91  | -767.7  | -779 | 443,750 | 3,767,750 | 0.4 | 0.9 |
| 92  | -517.7  | -779 | 444,000 | 3,767,750 | 0.6 | 1.1 |
| 93  | 732.3   | -779 | 445,250 | 3,767,750 | 0.5 | 1.3 |
| 94  | 982.3   | -779 | 445,500 | 3,767,750 | 0.7 | 1.6 |
| 95  | 1232.3  | -779 | 445,750 | 3,767,750 | 0.9 | 2.1 |
| 96  | 1482.3  | -779 | 446,000 | 3,767,750 | 0.9 | 1.7 |
| 97  | 1732.3  | -779 | 446,250 | 3,767,750 | 0.7 | 1.5 |
| 98  | 1982.3  | -779 | 446,500 | 3,767,750 | 0.7 | 1.1 |
| 99  | 2232.3  | -779 | 446,750 | 3,767,750 | 0.4 | 0.7 |
| 100 | 2482.3  | -779 | 447,000 | 3,767,750 | 0.5 | 0.7 |
| 101 | 2732.3  | -779 | 447,250 | 3,767,750 | 0.3 | 0.7 |
| 102 | 2982.3  | -779 | 447,500 | 3,767,750 | 0.2 | 0.5 |
| 103 | 3732.3  | -779 | 448,250 | 3,767,750 | 0.1 | 0.2 |
| 104 | 3982.3  | -779 | 448,500 | 3,767,750 | 0.1 | 0.1 |
| 105 | 4232.3  | -779 | 448,750 | 3,767,750 | 0.1 | 0.1 |
| 106 | 4482.3  | -779 | 449,000 | 3,767,750 | 0.1 | 0.1 |
| 107 | -3517.7 | -529 | 441,000 | 3,768,000 | 0.1 | 0.2 |
| 108 | -3267.7 | -529 | 441,250 | 3,768,000 | 0.1 | 0.3 |
| 109 | -3017.7 | -529 | 441,500 | 3,768,000 | 0.1 | 0.3 |
| 110 | -2767.7 | -529 | 441,750 | 3,768,000 | 0.1 | 0.4 |
| 111 | -2517.7 | -529 | 442,000 | 3,768,000 | 0.1 | 0.5 |
| 112 | -2267.7 | -529 | 442,250 | 3,768,000 | 0.1 | 0.6 |
| 113 | -2017.7 | -529 | 442,500 | 3,768,000 | 0.1 | 0.7 |
| 114 | -1767.7 | -529 | 442,750 | 3,768,000 | 0.1 | 0.8 |
| 115 | -1517.7 | -529 | 443,000 | 3,768,000 | 0.1 | 0.7 |
| 116 | -1267.7 | -529 | 443,250 | 3,768,000 | 0.2 | 0.7 |
| 117 | 732.3   | -529 | 445,250 | 3,768,000 | 0.6 | 1.6 |
| 118 | 982.3   | -529 | 445,500 | 3,768,000 | 0.7 | 1.7 |
| 119 | 1232.3  | -529 | 445,750 | 3,768,000 | 1.1 | 2.2 |
| 120 | 1482.3  | -529 | 446,000 | 3,768,000 | 1.4 | 2.9 |
| 121 | 1732.3  | -529 | 446,250 | 3,768,000 | 1.0 | 2.3 |
| 122 | 1982.3  | -529 | 446,500 | 3,768,000 | 0.8 | 1.7 |
| 123 | 2232.3  | -529 | 446,750 | 3,768,000 | 0.6 | 1.1 |
| 124 | 2482.3  | -529 | 447,000 | 3,768,000 | 0.3 | 0.8 |
| 125 | 2732.3  | -529 | 447,250 | 3,768,000 | 0.2 | 0.5 |
| 126 | 3482.3  | -529 | 448,000 | 3,768,000 | 0.1 | 0.2 |
| 127 | 3732.3  | -529 | 448,250 | 3,768,000 | 0.1 | 0.2 |
| 128 | 3982.3  | -529 | 448,500 | 3,768,000 | 0.1 | 0.2 |
| 129 | 4232.3  | -529 | 448,750 | 3,768,000 | 0.1 | 0.2 |
| 130 | 4482.3  | -529 | 449,000 | 3,768,000 | 0.1 | 0.2 |
| 131 | -3517.7 | -279 | 441,000 | 3,768,250 | 0.1 | 0.2 |
| 132 | -3267.7 | -279 | 441,250 | 3,768,250 | 0.1 | 0.2 |
| 133 | -3017.7 | -279 | 441,500 | 3,768,250 | 0.1 | 0.2 |

| 134 | -2767.7 | -279 | 441,750 | 3,768,250 | 0.2 | 0.3 |
|-----|---------|------|---------|-----------|-----|-----|
| 135 | -2517.7 | -279 | 442,000 | 3,768,250 | 0.2 | 0.5 |
| 136 | -2267.7 | -279 | 442,250 | 3,768,250 | 0.3 | 0.7 |
| 137 | -2017.7 | -279 | 442,500 | 3,768,250 | 0.3 | 0.8 |
| 138 | 3482.3  | -279 | 448,000 | 3,768,250 | 0.4 | 0.3 |
| 139 | 3732.3  | -279 | 448,250 | 3,768,250 | 0.4 | 0.2 |
| 140 | 3982.3  | -279 | 448,500 | 3,768,250 | 0.3 | 0.2 |
| 141 | 4232.3  | -279 | 448,750 | 3,768,250 | 0.3 | 0.2 |
| 142 | 4482.3  | -279 | 449,000 | 3,768,250 | 0.3 | 0.2 |
| 143 | -3517.7 | -29  | 441,000 | 3,768,500 | 0.2 | 0.2 |
| 144 | -3267.7 | -29  | 441,250 | 3,768,500 | 0.2 | 0.2 |
| 145 | -3017.7 | -29  | 441,500 | 3,768,500 | 0.2 | 0.2 |
| 146 | -2767.7 | -29  | 441,750 | 3,768,500 | 0.2 | 0.3 |
| 147 | -2517.7 | -29  | 442,000 | 3,768,500 | 0.2 | 0.3 |
| 148 | 3482.3  | -29  | 448,000 | 3,768,500 | 0.5 | 0.4 |
| 149 | 3732.3  | -29  | 448,250 | 3,768,500 | 0.4 | 0.3 |
| 150 | 3982.3  | -29  | 448,500 | 3,768,500 | 0.4 | 0.3 |
| 151 | 4232.3  | -29  | 448,750 | 3,768,500 | 0.3 | 0.3 |
| 152 | 4482.3  | -29  | 449,000 | 3,768,500 | 0.3 | 0.2 |
| 153 | -3517.7 | 221  | 441,000 | 3,768,750 | 0.2 | 0.2 |
| 154 | -3267.7 | 221  | 441,250 | 3,768,750 | 0.2 | 0.2 |
| 155 | -3017.7 | 221  | 441,500 | 3,768,750 | 0.2 | 0.2 |
| 156 | 3482.3  | 221  | 448,000 | 3,768,750 | 0.3 | 0.3 |
| 157 | 3732.3  | 221  | 448,250 | 3,768,750 | 0.3 | 0.3 |
| 158 | 3982.3  | 221  | 448,500 | 3,768,750 | 0.3 | 0.3 |
| 159 | 4232.3  | 221  | 448,750 | 3,768,750 | 0.3 | 0.3 |
| 160 | 4482.3  | 221  | 449,000 | 3,768,750 | 0.3 | 0.3 |
| 161 | -3517.7 | 471  | 441,000 | 3,769,000 | 0.1 | 0.2 |
| 162 | -3267.7 | 471  | 441,250 | 3,769,000 | 0.1 | 0.2 |
| 163 | -3017.7 | 471  | 441,500 | 3,769,000 | 0.1 | 0.2 |
| 164 | -2767.7 | 471  | 441,750 | 3,769,000 | 0.2 | 0.2 |
| 165 | -2517.7 | 471  | 442,000 | 3,769,000 | 0.2 | 0.2 |
| 166 | -2267.7 | 471  | 442,250 | 3,769,000 | 0.2 | 0.2 |
| 167 | 3232.3  | 471  | 447,750 | 3,769,000 | 0.3 | 0.4 |
| 168 | 3482.3  | 471  | 448,000 | 3,769,000 | 0.3 | 0.4 |
| 169 | 3732.3  | 471  | 448,250 | 3,769,000 | 0.3 | 0.3 |
| 170 | 3982.3  | 471  | 448,500 | 3,769,000 | 0.3 | 0.3 |
| 171 | 4232.3  | 471  | 448,750 | 3,769,000 | 0.2 | 0.2 |
| 172 | 4482.3  | 471  | 449,000 | 3,769,000 | 0.2 | 0.2 |
| 173 | -3517.7 | 721  | 441,000 | 3,769,250 | 0.1 | 0.1 |
| 174 | -3267.7 | 721  | 441,250 | 3,769,250 | 0.1 | 0.2 |
| 175 | -3017.7 | 721  | 441,500 | 3,769,250 | 0.1 | 0.2 |
| 176 | -2767.7 | 721  | 441,750 | 3,769,250 | 0.1 | 0.2 |
| 177 | -2517.7 | 721  | 442,000 | 3,769,250 | 0.1 | 0.2 |
| 178 | -2267.7 | 721  | 442,250 | 3,769,250 | 0.1 | 0.2 |

| 179 | 2482.3  | 721  | 447,000 | 3,769,250 | 0.3 | 0.7 |
|-----|---------|------|---------|-----------|-----|-----|
| 180 | 2732.3  | 721  | 447,250 | 3,769,250 | 0.3 | 0.7 |
| 181 | 2982.3  | 721  | 447,500 | 3,769,250 | 0.3 | 0.6 |
| 182 | 3232.3  | 721  | 447,750 | 3,769,250 | 0.3 | 0.5 |
| 183 | 3482.3  | 721  | 448,000 | 3,769,250 | 0.3 | 0.5 |
| 184 | 3732.3  | 721  | 448,250 | 3,769,250 | 0.2 | 0.4 |
| 185 | 3982.3  | 721  | 448,500 | 3,769,250 | 0.2 | 0.3 |
| 186 | 4232.3  | 721  | 448,750 | 3,769,250 | 0.2 | 0.3 |
| 187 | 4482.3  | 721  | 449,000 | 3,769,250 | 0.2 | 0.2 |
| 188 | -3267.7 | 971  | 441,250 | 3,769,500 | 0.1 | 0.2 |
| 189 | -3017.7 | 971  | 441,500 | 3,769,500 | 0.1 | 0.2 |
| 190 | -2767.7 | 971  | 441,750 | 3,769,500 | 0.1 | 0.2 |
| 191 | -2517.7 | 971  | 442,000 | 3,769,500 | 0.1 | 0.2 |
| 192 | -2267.7 | 971  | 442,250 | 3,769,500 | 0.1 | 0.2 |
| 193 | -2017.7 | 971  | 442,500 | 3,769,500 | 0.0 | 0.2 |
| 194 | -1767.7 | 971  | 442,750 | 3,769,500 | 0.0 | 0.2 |
| 195 | -1517.7 | 971  | 443,000 | 3,769,500 | 0.1 | 0.2 |
| 196 | -1267.7 | 971  | 443,250 | 3,769,500 | 0.1 | 0.2 |
| 197 | -1017.7 | 971  | 443,500 | 3,769,500 | 0.1 | 0.2 |
| 198 | -767.7  | 971  | 443,750 | 3,769,500 | 0.2 | 0.2 |
| 199 | -517.7  | 971  | 444,000 | 3,769,500 | 0.2 | 0.2 |
| 200 | -267.7  | 971  | 444,250 | 3,769,500 | 0.2 | 0.2 |
| 201 | -17.7   | 971  | 444,500 | 3,769,500 | 0.2 | 0.2 |
| 202 | 232.3   | 971  | 444,750 | 3,769,500 | 0.2 | 0.3 |
| 203 | 482.3   | 971  | 445,000 | 3,769,500 | 0.2 | 0.3 |
| 204 | 732.3   | 971  | 445,250 | 3,769,500 | 0.2 | 0.4 |
| 205 | 982.3   | 971  | 445,500 | 3,769,500 | 0.2 | 0.5 |
| 206 | 1232.3  | 971  | 445,750 | 3,769,500 | 0.3 | 0.5 |
| 207 | 1482.3  | 971  | 446,000 | 3,769,500 | 0.3 | 0.4 |
| 208 | 1732.3  | 971  | 446,250 | 3,769,500 | 0.3 | 0.5 |
| 209 | 1982.3  | 971  | 446,500 | 3,769,500 | 0.2 | 0.4 |
| 210 | 2232.3  | 971  | 446,750 | 3,769,500 | 0.2 | 0.5 |
| 211 | 2482.3  | 971  | 447,000 | 3,769,500 | 0.2 | 0.5 |
| 212 | 2732.3  | 971  | 447,250 | 3,769,500 | 0.2 | 0.5 |
| 213 | 2982.3  | 971  | 447,500 | 3,769,500 | 0.2 | 0.5 |
| 214 | 3232.3  | 971  | 447,750 | 3,769,500 | 0.3 | 0.5 |
| 215 | 3482.3  | 971  | 448,000 | 3,769,500 | 0.3 | 0.4 |
| 216 | 3732.3  | 971  | 448,250 | 3,769,500 | 0.2 | 0.4 |
| 217 | -3267.7 | 1221 | 441,250 | 3,769,750 | 0.1 | 0.1 |
| 218 | -3017.7 | 1221 | 441,500 | 3,769,750 | 0.0 | 0.1 |
| 219 | -2767.7 | 1221 | 441,750 | 3,769,750 | 0.0 | 0.1 |
| 220 | -2517.7 | 1221 | 442,000 | 3,769,750 | 0.0 | 0.1 |
| 221 | -2267.7 | 1221 | 442,250 | 3,769,750 | 0.0 | 0.1 |
| 222 | -2017.7 | 1221 | 442,500 | 3,769,750 | 0.0 | 0.1 |
| 223 | -1767.7 | 1221 | 442,750 | 3,769,750 | 0.0 | 0.2 |

| 224 | -1517.7  | 1221   | 443,000 | 3,769,750 | 0.1 | 0.2 |
|-----|----------|--------|---------|-----------|-----|-----|
| 225 | -1267.7  | 1221   | 443,250 | 3,769,750 | 0.1 | 0.2 |
| 226 | -1017.7  | 1221   | 443,500 | 3,769,750 | 0.1 | 0.2 |
| 227 | -767.7   | 1221   | 443,750 | 3,769,750 | 0.1 | 0.2 |
| 228 | -517.7   | 1221   | 444,000 | 3,769,750 | 0.1 | 0.1 |
| 229 | -267.7   | 1221   | 444,250 | 3,769,750 | 0.1 | 0.1 |
| 230 | -17.7    | 1221   | 444,500 | 3,769,750 | 0.2 | 0.2 |
| 231 | 232.3    | 1221   | 444,750 | 3,769,750 | 0.2 | 0.2 |
| 232 | 482.3    | 1221   | 445,000 | 3,769,750 | 0.2 | 0.2 |
| 233 | 732.3    | 1221   | 445,250 | 3,769,750 | 0.2 | 0.3 |
| 234 | 982.3    | 1221   | 445,500 | 3,769,750 | 0.2 | 0.4 |
| 235 | 1232.3   | 1221   | 445,750 | 3,769,750 | 0.2 | 0.3 |
| 236 | 1482.3   | 1221   | 446,000 | 3,769,750 | 0.3 | 0.4 |
| 237 | 1732.3   | 1221   | 446,250 | 3,769,750 | 0.4 | 0.5 |
| 238 | 1982.3   | 1221   | 446,500 | 3,769,750 | 0.2 | 0.5 |
| 239 | 2232.3   | 1221   | 446,750 | 3,769,750 | 0.1 | 0.3 |
| 240 | 2482.3   | 1221   | 447,000 | 3,769,750 | 0.1 | 0.4 |
| 241 | 2732.3   | 1221   | 447,250 | 3,769,750 | 0.1 | 0.4 |
| 242 | 2982.3   | 1221   | 447,500 | 3,769,750 | 0.1 | 0.3 |
| 243 | 3232.3   | 1221   | 447,750 | 3,769,750 | 0.2 | 0.3 |
| 244 | 3482.3   | 1221   | 448,000 | 3,769,750 | 0.2 | 0.4 |
| 245 | 3732.3   | 1221   | 448,250 | 3,769,750 | 0.2 | 0.4 |
| 246 | -2828.12 | 251.91 | 441,690 | 3,768,781 | 0.2 | 0.2 |
| 247 | -2793.79 | 238.18 | 441,724 | 3,768,767 | 0.2 | 0.2 |
| 248 | -2786.92 | 330.88 | 441,731 | 3,768,860 | 0.2 | 0.2 |
| 249 | -2550.03 | 325.73 | 441,968 | 3,768,855 | 0.2 | 0.3 |
| 250 | -2503.68 | 329.16 | 442,014 | 3,768,858 | 0.2 | 0.3 |
| 251 | -2414.42 | 346.32 | 442,103 | 3,768,875 | 0.2 | 0.3 |
| 252 | -2290.83 | 348.04 | 442,227 | 3,768,877 | 0.3 | 0.3 |
| 253 | -2175.82 | 342.89 | 442,342 | 3,768,872 | 0.3 | 0.3 |
| 254 | -2186.12 | 456.19 | 442,332 | 3,768,985 | 0.2 | 0.2 |
| 255 | -2270.23 | 469.92 | 442,248 | 3,768,999 | 0.2 | 0.2 |
| 256 | -2201.57 | 517.98 | 442,316 | 3,769,047 | 0.2 | 0.2 |
| 257 | -2141.49 | 590.08 | 442,376 | 3,769,119 | 0.2 | 0.3 |
| 258 | -2043.64 | 645.01 | 442,474 | 3,769,174 | 0.2 | 0.3 |
| 259 | -1962.96 | 658.74 | 442,555 | 3,769,188 | 0.1 | 0.3 |
| 260 | -1820.49 | 650.16 | 442,697 | 3,769,179 | 0.1 | 0.3 |
| 261 | -1509.79 | 658.74 | 443,008 | 3,769,188 | 0.1 | 0.3 |
| 262 | -1123.56 | 672.47 | 443,394 | 3,769,201 | 0.2 | 0.3 |
| 263 | -915.85  | 655.31 | 443,602 | 3,769,184 | 0.2 | 0.4 |
| 264 | -809.43  | 657.02 | 443,708 | 3,769,186 | 0.3 | 0.4 |
| 265 | -579.4   | 686.21 | 443,938 | 3,769,215 | 0.3 | 0.4 |
| 266 | -291.02  | 694.79 | 444,227 | 3,769,224 | 0.3 | 0.3 |
| 267 | -9.5     | 711.95 | 444,508 | 3,769,241 | 0.2 | 0.3 |
| 268 | 373.29   | 710.24 | 444,891 | 3,769,239 | 0.3 | 0.3 |

| 269 | 718.33   | 717.1    | 445,236 | 3,769,246 | 0.3 | 0.6 |
|-----|----------|----------|---------|-----------|-----|-----|
| 270 | 1056.49  | 735.99   | 445,574 | 3,769,265 | 0.3 | 0.7 |
| 271 | 1516.53  | 761.74   | 446,034 | 3,769,291 | 0.2 | 0.3 |
| 272 | 1949.11  | 777.18   | 446,467 | 3,769,306 | 0.3 | 0.7 |
| 273 | 2330.19  | 784.05   | 446,848 | 3,769,313 | 0.2 | 0.6 |
| 274 | 2359.37  | 615.83   | 446,877 | 3,769,145 | 0.3 | 0.8 |
| 275 | 2692.39  | 614.11   | 447,210 | 3,769,143 | 0.4 | 0.8 |
| 276 | 2809.11  | 588.36   | 447,327 | 3,769,117 | 0.5 | 0.8 |
| 277 | 2932.71  | 514.55   | 447,450 | 3,769,043 | 0.5 | 0.7 |
| 278 | 2967.04  | 488.8    | 447,485 | 3,769,018 | 0.5 | 0.7 |
| 279 | 3083.77  | 346.32   | 447,602 | 3,768,875 | 0.4 | 0.5 |
| 280 | 3112.95  | 202.13   | 447,631 | 3,768,731 | 0.4 | 0.4 |
| 281 | 3291.47  | 195.27   | 447,809 | 3,768,724 | 0.4 | 0.4 |
| 282 | 3286.32  | -86.25   | 447,804 | 3,768,443 | 0.5 | 0.4 |
| 283 | 3279.46  | -278.51  | 447,797 | 3,768,250 | 0.4 | 0.3 |
| 284 | 3274.31  | -415.83  | 447,792 | 3,768,113 | 0.1 | 0.3 |
| 285 | 3303.49  | -536     | 447,821 | 3,767,993 | 0.1 | 0.2 |
| 286 | 3391.03  | -656.16  | 447,909 | 3,767,873 | 0.1 | 0.2 |
| 287 | 3495.74  | -699.07  | 448,013 | 3,767,830 | 0.1 | 0.2 |
| 288 | 3595.31  | -700.79  | 448,113 | 3,767,828 | 0.1 | 0.2 |
| 289 | 3560.97  | -860.43  | 448,079 | 3,767,668 | 0.2 | 0.3 |
| 290 | 3339.54  | -867.29  | 447,857 | 3,767,662 | 0.2 | 0.4 |
| 291 | 3131.83  | -867.29  | 447,650 | 3,767,662 | 0.2 | 0.5 |
| 292 | 3102.65  | -841.55  | 447,620 | 3,767,687 | 0.2 | 0.5 |
| 293 | 3104.36  | -702.5   | 447,622 | 3,767,826 | 0.2 | 0.4 |
| 294 | 3106.08  | -542.86  | 447,624 | 3,767,986 | 0.1 | 0.3 |
| 295 | 2886.36  | -536     | 447,404 | 3,767,993 | 0.2 | 0.4 |
| 296 | 2869.19  | -475.91  | 447,387 | 3,768,053 | 0.2 | 0.3 |
| 297 | 2634.02  | -477.63  | 447,152 | 3,768,051 | 0.2 | 0.5 |
| 298 | 2355.94  | -472.48  | 446,874 | 3,768,056 | 0.4 | 1.0 |
| 299 | 1974.86  | -467.33  | 446,493 | 3,768,061 | 0.8 | 1.8 |
| 300 | 1509.67  | -455.32  | 446,027 | 3,768,074 | 1.7 | 3.4 |
| 301 | 1092.54  | -455.32  | 445,610 | 3,768,074 | 0.8 | 2.1 |
| 302 | 733.78   | -450.17  | 445,252 | 3,768,079 | 0.6 | 1.8 |
| 303 | 735.49   | -683.62  | 445,253 | 3,767,845 | 0.5 | 1.4 |
| 304 | 728.63   | -856.99  | 445,246 | 3,767,672 | 0.5 | 1.2 |
| 305 | 469.42   | -853.56  | 444,987 | 3,767,675 | 0.4 | 1.2 |
| 306 | 110.66   | -839.83  | 444,628 | 3,767,689 | 0.6 | 1.3 |
| 307 | 110.66   | -1020.07 | 444,628 | 3,767,509 | 0.5 | 1.1 |
| 308 | -138.24  | -935.96  | 444,380 | 3,767,593 | 0.6 | 1.1 |
| 309 | -397.45  | -829.53  | 444,120 | 3,767,699 | 0.5 | 1.1 |
| 310 | -646.35  | -724.82  | 443,871 | 3,767,804 | 0.5 | 1.0 |
| 311 | -914.14  | -620.11  | 443,604 | 3,767,909 | 0.4 | 0.8 |
| 312 | -1274.62 | -465.62  | 443,243 | 3,768,063 | 0.4 | 0.8 |
| 313 | -1659.13 | -307.69  | 442,859 | 3,768,221 | 0.1 | 1.3 |

| 314 | -1880.57 | -216.71 | 442,637 | 3,768,312 | 0.4 | 0.8 |
|-----|----------|---------|---------|-----------|-----|-----|
| 315 | -2211.87 | -87.97  | 442,306 | 3,768,441 | 0.3 | 0.6 |
| 316 | -2512.27 | 42.49   | 442,005 | 3,768,571 | 0.2 | 0.2 |
| 317 | -2622.13 | 87.12   | 441,896 | 3,768,616 | 0.2 | 0.2 |
| 318 | -2737.14 | 128.32  | 441,781 | 3,768,657 | 0.2 | 0.2 |
| 319 | -2833.27 | 169.52  | 441,684 | 3,768,698 | 0.2 | 0.2 |



Los Angeles Office 706 S. Hill Street, 11th Floor Los Angeles, CA 90014 (213) 335-3434 Westlake Village Office 920 Hampshire Road, Suite A5 Westlake Village, CA 91361 (805) 367-5720

**Date:** July 26, 2022

To: Mike Ratte, Senior Air Quality Scientist

**RCH Group** 

From: Holly Galbreath

Senior Environmental Analyst | Air Quality

Subject: South Airport Cargo Center Project - Mobile Carbon Monoxide Hot Spot Analysis

#### INTRODUCTION

This memorandum provides a mobile carbon monoxide (CO) analysis for the proposed South Airport Cargo Center Project (Project) to be incorporated into the Project's air quality impact report. Specifically, this analysis determines whether the Project will have a significant impact due to release of emissions from motor vehicles. These releases may create localized concentrations or air toxics "hot spots" where emissions from specific sources may expose individuals and population groups to elevated risks of adverse health effects, including, but not limited to, cancer and contribute to the cumulative health risks of emissions from other sources in the area.

The Project Site consists of approximately 97 acres located at Ontario International Airport (Airport) in the City of Ontario, San Bernardino County. The Project Site includes portions of Assessor Parcel Numbers (APN) 11326106, 11326107, 11326108, 11327101, and 11327102, located in the southern half of the Airport, immediately west of the Cucamonga Canyon Channel and north of Mission Boulevard. The Project would replace existing, underutilized airport related buildings and site improvements with an air cargo center. The Project would include demolition of the existing buildings, site improvements, and the development of a new air cargo center in two phases. Phase 1 would take place on the easternmost 60 acres of the Project site, and Phase 2 would occur on the remaining western 30 acres. A transportation study was prepared for the Project and identified 36 study intersections within the vicinity of the Project Site.<sup>1</sup>

#### Attachments:

A CALINE Modeling Results

-

Fehr and Peers, Ontario International Airport Cargo Center Draft Transportation Impact Study, June 2022.

#### METHODOLOGY

Localized CO concentrations associated with motor vehicle travel on area roadways were evaluated using a screening method based on the California Line Source Dispersion Model (CALINE-4) microscale dispersion model, developed by Caltrans, in combination with EMFAC 2021 emission factors for future year (2040). In traffic studies, the term "level of service" (LOS) describes traffic performance at roadway intersections and is generally expressed as a letter grade (A through F, with an F grade reflecting highly congested traffic conditions).

To establish a more accurate record of baseline CO concentrations affecting the Basin, a CO "hot spot" analysis was conducted in 2003 for four busy intersections in Los Angeles at the peak morning and afternoon time periods. The busiest intersection evaluated was at Wilshire Boulevard and Veteran Avenue, which has a daily traffic volume of approximately 100,000 vehicles per day. The SCAQMD 2003 AQMP estimated that the 1-hour concentration for this intersection was 4.6 ppm, which indicates that the most stringent 1-hour CO standard (20.0 ppm) would likely not be exceeded until the daily traffic at the intersection exceeded more than 400,000 vehicles per day. Additionally, the SCAQMD also recommends an evaluation of potential localized CO impacts when a project causes the LOS at a study intersection to worsen from C to D, or if a project increases the V/C ratio at any intersection rated D or worse by 2 percent or more.

As provided in the Projects Draft Transportation Impact Study<sup>3</sup>, the following traffic forecasts for each scenario, with and without project alternatives, were prepared and LOS was calculated to identify intersection operational deficiencies:

- Under Existing (2021) Conditions, the intersection of Mission Boulevard and Bon View Avenue operates below acceptable LOS policies.
- Under Opening Year (2024) plus Phase 1 Project Conditions, two intersections are forecast to operate below acceptable LOS per City's policies. Although these intersections would operate below LOS standards, the Project will not degrade the intersections or add additional delay to those intersections.
- Under Opening Year (2029) plus Phase 1 and Phase 2 Project Conditions, two intersections are
  forecast to operate below acceptable LOS. The addition of Project traffic was forecast to add delay
  to one intersection already operating at LOS E or worse. Infrastructure improvements are
  recommended to bring operations at that location to better than pre-Project conditions.
- Under Cumulative Year (2040) plus Phase 1 and Phase 2 Project Conditions, three intersections are
  forecast to operate below acceptable LOS. The addition of project traffic was forecast to add delay
  at three intersections already operating at LOS E or worse. Infrastructure improvements are
  recommended to bring operations at that location to better than pre-Project conditions.

None of the Project's studied intersections would exceed 400,000 vehicles per day. Additionally, none of the Project's study intersections worsen from C to D or increase the V/C ratio at any intersection

South Coast Air Quality Management District, 2003 AQMP Appendix V, August 2003.

<sup>&</sup>lt;sup>3</sup> Fehr and Peers, Ontario International Airport Cargo Center Draft Transportation Impact Study, June 2022.

rated D or worse by 2 percent or more. As such, the Project would not produce the volume of traffic required to generate a CO hot spot in the context of the 2003 AQMP hot spot study.

To further support this conclusion, CO concentration levels were forecasted at the Project's three most potentially impacted intersections using the CALINE-4 dispersion model developed by Caltrans, peak-hour traffic volumes, and conservative meteorological assumptions. The following intersections were evaluated because the Project's transportation study found that they would operate below LOS standards (i.e. LOS E/F):

- 1. Euclid Avenue/SR-83 at Mission Boulevard
- 2. Bon View Avenue at Mission Boulevard
- 3. Airport Drive at Haven Avenue

#### **RESULTS**

As mentioned previously, the three most potentially impacted intersections based on the SCAQMD criteria described above were forecasted using the CALINE-4 dispersion model. As shown in the table below, Project-generated traffic volumes are forecasted to have a negligible effect on the projected 1-hour and 8-hour CO concentrations at each of the three intersection locations analyzed. Thus, the Project would not cause any new or exacerbate any existing CO hot spots, and, as a result, health impacts related to localized mobile-source CO emissions would not be considered significant.

|  | LOCA                        | LIZED CARBON N  | TABLE 1<br>NONOXIDE DISPER  | RSION ANALYS   | SIS   |   |   |
|--|-----------------------------|---|---|--|---|---|---|
| Intersection                           | Peak<br>Period <sup>a</sup> | Maximum 1-<br>Hour Future<br>without<br>Project<br>concentration <sup>b</sup> | Maximum 1-<br>Hour Future<br>with Project<br>concentration <sup>c</sup> | Significant<br>1-Hour<br>Impact? <sup>d</sup><br>(>20 ppm) | Maximum 8-<br>Hour Future<br>without<br>Project<br>concentration <sup>e</sup> | Maximum 8-<br>Hour Future<br>with Project<br>concentration <sup>f</sup> | Significant<br>8-Hour<br>Impact? <sup>d</sup><br>(>9.0 ppm) |
| Finalish Aver (CD 93) /Attention Bland | AM                          | 2.8   | 2.8   | No   | 1.3   | 1.3   | No  |
| Euclid Ave (SR-83)/Mission Blvd        | PM                          | 2.8   | 2.8   | No   | 1.3   | 1.3   | No  |
| Dan Minus Ave / Minning Dlvd           | AM                          | 2.8   | 2.8   | No   | 1.3   | 1.3   | No  |
| Bon View Ave/Mission Blvd              | PM                          | 2.8   | 2.8   | No   | 1.3   | 1.3   | No  |
| Airport Dr./Hoyan Ava                  | AM                          | 2.8   | 2.8   | No   | 1.3   | 1.3   | No  |
| Airport Dr/Haven Ave                   | PM                          | 2.9   | 2.9   | No   | 1.4   | 1.4   | No  |

Source: Emission factor and dispersion modeling output sheets are provided in Attachment A

Note: ppm = parts per million.

Project contribution to local CO impacts were calculated based on peak hour trip generation rates provided in the Ontario International Airport South Airport Cargo Center Draft Transportation Impact Study for both the future and future plus Project AM and PM peak hours.

b SCAQMD 1-hour ambient background concentration (2.7 ppm) + 2040 Future No Project Conditions.

SCAQMD 1-hour ambient background concentration (2.7 ppm) + 2040 Future Plus Phase 1 and Phase 2 Project Conditions.

<sup>&</sup>lt;sup>d</sup> The most restrictive standard for 1-hour CO concentrations is 20 ppm and for 8-hour concentrations is 9.0 ppm.

<sup>&</sup>lt;sup>e</sup> SCAQMD 8-hour ambient background concentration (1.2 ppm) + 2040 Future No Project Conditions.

f SCAQMD 8-hour ambient background concentration (1.2 ppm) + 2040 Future Plus Phase 1 and Phase 2 Project Conditions.

# Attachment A:

**CALINE Modeling Results** 

**A.1** 

Euclid Avenue/SR-83 at Mission Boulevard

JUNE 1989 VERSION

PAGE 1

JOB: 1. Future w/out Project (AM)

RUN: Hour 1 (WORST CASE ANGLE)

POLLUTANT:

#### I. SITE VARIABLES

| U=     | 1.8   | M/S     | Z0=   | 100. | CM     |     | ALT= | 0.0 | (M) |
|--------|-------|---------|-------|------|--------|-----|------|-----|-----|
| BRG=   | WORST | CASE    | VD=   | 0.0  | CM/S   |     |      |     |     |
| CLAS=  | 7     | (G)     | VS=   | 0.0  | CM/S   |     |      |     |     |
| MIXH=  | 1000. | M       | AMB=  | 0.0  | PPM    |     |      |     |     |
| SIGTH= | 5.    | DEGREES | TEMP= | 19.4 | DEGREE | (C) |      |     |     |

#### II. LINK VARIABLES

|    | LINK        | *   | LINK | COORDI | NATES | (FT) | *   |      |      | EF     | Н    | W    |
|----|-------------|-----|------|--------|-------|------|-----|------|------|--------|------|------|
|    | DESCRIPTION | *   | X1   | Y1     | X2    | Y2   | *   | TYPE | VPH  | (G/MI) | (FT) | (FT) |
|    |             | _*_ |      |        |       |      | _*. |      |      |        |      |      |
| Α. | Α           | *   | 0    | 0      | 200   | 0    | *   | AG   | 3230 | 0.6    | 0.0  | 35.0 |
| В. | В           | *   | -200 | 0      | 0     | 0    | *   | AG   | 3100 | 0.6    | 0.0  | 35.0 |
| С. | C           | *   | 0    | -200   | 0     | 0    | *   | AG   | 3020 | 0.6    | 0.0  | 35.0 |
| D. | D           | *   | 0    | 0      | 0     | 200  | *   | AG   | 3490 | 0.6    | 0.0  | 35.0 |

#### III. RECEPTOR LOCATIONS

|    |          | *   | COORE | DINATES | (FT) |
|----|----------|-----|-------|---------|------|
|    | RECEPTOR | *   | Χ     | Υ       | Z    |
|    |          | _*_ |       |         |      |
| 1. | NE       | *   | 25    | 25      | 5.9  |
| 2. | NW       | *   | -25   | 25      | 5.9  |
| 3. | SE       | *   | 25    | -25     | 5.9  |
| 4. | SW       | *   | -25   | -25     | 5.9  |

|          | *  |       | *   | PRED  | *   |     | CONC/ | LINK |     |
|----------|----|-------|-----|-------|-----|-----|-------|------|-----|
|          | *  | BRG   | *   | CONC  | *   |     | (PP   | M)   |     |
| RECEPTOR | *  | (DEG) | *   | (PPM) | *   | Α   | В     | C    | D   |
|          | *- |       | _*. |       | _*_ |     |       |      |     |
| 1. NE    | *  | 256.  | *   | 0.1   | *   | 0.0 | 0.1   | 0.0  | 0.0 |
| 2. NW    | *  | 104.  | *   | 0.1   | *   | 0.1 | 0.0   | 0.0  | 0.0 |
| 3. SE    | *  | 346.  | *   | 0.1   | *   | 0.0 | 0.0   | 0.0  | 0.1 |
| 4. SW    | *  | 14.   | *   | 0.1   | *   | 0.0 | 0.0   | 0.0  | 0.1 |

JUNE 1989 VERSION

PAGE 1

JOB: 1. Future w/out Project (PM)

RUN: Hour 1 (WORST CASE ANGLE)

POLLUTANT:

#### I. SITE VARIABLES

| U= 1      | .8 M/S     | Z0= 100. CM   | 1 ALT= 0.0 ( | (M) |
|-----------|------------|---------------|--------------|-----|
| BRG= WOR  | ST CASE    | VD= 0.0 CM    | 1/S          |     |
| CLAS=     | 7 (G)      | VS= 0.0 CM    | 1/S          |     |
| MIXH= 100 | 0. M       | AMB= 0.0 PP   | РМ           |     |
| SIGTH=    | 5. DEGREES | TEMP= 19.4 DE | GREE (C)     |     |

#### II. LINK VARIABLES

|    | LINK        | *   | LINK | COORDI | NATES | (FT) | *   |      |      | EF     | Н    | W    |
|----|-------------|-----|------|--------|-------|------|-----|------|------|--------|------|------|
|    | DESCRIPTION | *   | X1   | Y1     | X2    | Y2   | *   | TYPE | VPH  | (G/MI) | (FT) | (FT) |
|    |             | _*_ |      |        |       |      | _*. |      |      |        |      |      |
| Α. | Α           | *   | 0    | 0      | 200   | 0    | *   | AG   | 3150 | 0.6    | 0.0  | 35.0 |
| В. | В           | *   | -200 | 0      | 0     | 0    | *   | AG   | 2930 | 0.6    | 0.0  | 35.0 |
| С. | С           | *   | 0    | -200   | 0     | 0    | *   | AG   | 3390 | 0.6    | 0.0  | 35.0 |
| D. | D           | *   | 0    | 0      | 0     | 200  | *   | AG   | 3490 | 0.6    | 0.0  | 35.0 |

#### III. RECEPTOR LOCATIONS

|    |          | *  | COORD | INATES | (FT) |
|----|----------|----|-------|--------|------|
|    | RECEPTOR | *  | Χ     | Υ      | Z    |
|    |          | _* |       |        |      |
| 1. | NE       | *  | 25    | 25     | 5.9  |
| 2. | NW       | *  | -25   | 25     | 5.9  |
| 3. | SE       | *  | 25    | -25    | 5.9  |
| 4. | SW       | *  | -25   | -25    | 5.9  |

|          | *   |       | *   | PRED  | *   |     | CONC/ | LINK |     |
|----------|-----|-------|-----|-------|-----|-----|-------|------|-----|
|          | *   | BRG   | *   | CONC  | *   |     | (PP   | M)   |     |
| RECEPTOR | *   | (DEG) | *   | (PPM) | *   | Α   | В     | C    | D   |
|          | _*- |       | _*. |       | _*_ |     |       |      |     |
| 1. NE    | *   | 194.  | *   | 0.1   | *   | 0.0 | 0.0   | 0.1  | 0.0 |
| 2. NW    | *   | 104.  | *   | 0.1   | *   | 0.1 | 0.0   | 0.0  | 0.0 |
| 3. SE    | *   | 346.  | *   | 0.1   | *   | 0.0 | 0.0   | 0.0  | 0.1 |
| 4. SW    | *   | 76.   | *   | 0.1   | *   | 0.1 | 0.0   | 0.0  | 0.0 |

JUNE 1989 VERSION

PAGE 1

JOB: 1. Future w/ Project (AM)

RUN: Hour 1 (WORST CASE ANGLE)

POLLUTANT:

#### I. SITE VARIABLES

| U=       | 1.8 M/S                   | Z0= 100. CM           | ALT= 0.0 (M) |
|----------|---------------------------|-----------------------|--------------|
| BRG= WO  | RST CASE                  | VD= 0.0 CM/S          |              |
| CLAS=    | 7 (G)                     | VS= 0.0 CM/S          |              |
| MIXH= 10 | 100. M                    | AMB= 0.0 PPM          |              |
| SIGTH=   | <ol><li>DEGREES</li></ol> | TEMP= 19.4 DEGREE (C) |              |

#### II. LINK VARIABLES

|    | LINK        | *   | LINK | COORDI | NATES | (FT) | *  |      |      | EF     | Н    | W    |
|----|-------------|-----|------|--------|-------|------|----|------|------|--------|------|------|
|    | DESCRIPTION | *   | X1   | Y1     | X2    | Y2   | *  | TYPE | VPH  | (G/MI) | (FT) | (FT) |
|    |             | _*_ |      |        |       |      | _* |      |      |        |      |      |
| Α. | Α           | *   | 0    | 0      | 200   | 0    | *  | AG   | 3253 | 0.6    | 0.0  | 35.0 |
| В. | В           | *   | -200 | 0      | 0     | 0    | *  | AG   | 3115 | 0.6    | 0.0  | 35.0 |
| С. | C           | *   | 0    | -200   | 0     | 0    | *  | AG   | 3020 | 0.6    | 0.0  | 35.0 |
| D. | D           | *   | 0    | 0      | 0     | 200  | *  | AG   | 3498 | 0.6    | 0.0  | 35.0 |

#### III. RECEPTOR LOCATIONS

|    |          | *   | COORE | COORDINATES |     |  |  |  |
|----|----------|-----|-------|-------------|-----|--|--|--|
|    | RECEPTOR | *   | Χ     | Υ           | Z   |  |  |  |
|    |          | _*_ |       |             |     |  |  |  |
| 1. | NE       | *   | 25    | 25          | 5.9 |  |  |  |
| 2. | NW       | *   | -25   | 25          | 5.9 |  |  |  |
| 3. | SE       | *   | 25    | -25         | 5.9 |  |  |  |
| 4. | SW       | *   | -25   | -25         | 5.9 |  |  |  |

|          | *   |       | *   | PRED  | *   |     | CONC/ | LINK |     |
|----------|-----|-------|-----|-------|-----|-----|-------|------|-----|
|          | *   | BRG   | *   | CONC  | *   |     | (PP   | M)   |     |
| RECEPTOR | *   | (DEG) | *   | (PPM) | *   | Α   | В     | С    | D   |
|          | _*_ |       | _*. |       | _*_ |     |       |      |     |
| 1. NE    | *   | 256.  | *   | 0.1   | *   | 0.0 | 0.1   | 0.0  | 0.0 |
| 2. NW    | *   | 104.  | *   | 0.1   | *   | 0.1 | 0.0   | 0.0  | 0.0 |
| 3. SE    | *   | 346.  | *   | 0.1   | *   | 0.0 | 0.0   | 0.0  | 0.1 |
| 4. SW    | *   | 14.   | *   | 0.1   | *   | 0.0 | 0.0   | 0.0  | 0.1 |

JUNE 1989 VERSION

PAGE 1

JOB: 1. Future w/ Project (PM)

RUN: Hour 1 (WORST CASE ANGLE)

POLLUTANT:

#### I. SITE VARIABLES

| U=     | 1.8   | M/S     | Z0=   | 100. | CM         | ALT= 0.0 (M) |
|--------|-------|---------|-------|------|------------|--------------|
| BRG=   | WORST | CASE    | VD=   | 0.0  | CM/S       |              |
| CLAS=  | 7     | (G)     | VS=   | 0.0  | CM/S       |              |
| MIXH=  | 1000. | M       | AMB=  | 0.0  | PPM        |              |
| SIGTH= | 5.    | DEGREES | TEMP= | 19.4 | DEGREE (C) |              |

#### II. LINK VARIABLES

|    | LINK        | *   | LINK | COORD1 | NATES | (FT) | *  |      |      | EF     | Н    | W    |
|----|-------------|-----|------|--------|-------|------|----|------|------|--------|------|------|
|    | DESCRIPTION | *   | X1   | Y1     | X2    | Y2   | *  | TYPE | VPH  | (G/MI) | (FT) | (FT) |
|    |             | _*_ |      |        |       |      | _* |      |      |        |      |      |
| Α. | Α           | *   | 0    | 0      | 200   | 0    | *  | AG   | 3187 | 0.6    | 0.0  | 35.0 |
| В. | В           | *   | -200 | 0      | 0     | 0    | *  | AG   | 2954 | 0.6    | 0.0  | 35.0 |
| С. | C           | *   | 0    | -200   | 0     | 0    | *  | AG   | 3390 | 0.6    | 0.0  | 35.0 |
| D. | D           | *   | 0    | 0      | 0     | 200  | *  | AG   | 3503 | 0.6    | 0.0  | 35.0 |

#### III. RECEPTOR LOCATIONS

|    |          | *  | COORD | COORDINATES |     |  |  |  |  |
|----|----------|----|-------|-------------|-----|--|--|--|--|
|    | RECEPTOR | *  | Χ     | Υ           | Z   |  |  |  |  |
|    |          | _* |       |             |     |  |  |  |  |
| 1. | NE       | *  | 25    | 25          | 5.9 |  |  |  |  |
| 2. | NW       | *  | -25   | 25          | 5.9 |  |  |  |  |
| 3. | SE       | *  | 25    | -25         | 5.9 |  |  |  |  |
| 4. | SW       | *  | -25   | -25         | 5.9 |  |  |  |  |

|          | *   |       | *   | PRED  | *   |     | CONC/ | LINK |     |
|----------|-----|-------|-----|-------|-----|-----|-------|------|-----|
|          | *   | BRG   | *   | CONC  | *   |     | (PP   | M)   |     |
| RECEPTOR | *   | (DEG) | *   | (PPM) | *   | Α   | В     | С    | D   |
|          | _*- |       | _*. |       | _*_ |     |       |      |     |
| 1. NE    | *   | 194.  | *   | 0.1   | *   | 0.0 | 0.0   | 0.1  | 0.0 |
| 2. NW    | *   | 104.  | *   | 0.1   | *   | 0.1 | 0.0   | 0.0  | 0.0 |
| 3. SE    | *   | 346.  | *   | 0.1   | *   | 0.0 | 0.0   | 0.0  | 0.1 |
| 4. SW    | *   | 76.   | *   | 0.1   | *   | 0.1 | 0.0   | 0.0  | 0.0 |

**A.2** 

Bon View Avenue at Mission Boulevard

PAGE 1

JOB: 4. Future w/out Project (AM)

RUN: Hour 1 (WORST CASE ANGLE)

POLLUTANT:

#### I. SITE VARIABLES

| U=     | 1.8   | M/S     | Z0=   | 100. | CM     |     | ALT= | 0.0 | (M) |
|--------|-------|---------|-------|------|--------|-----|------|-----|-----|
| BRG=   | WORST | CASE    | VD=   | 0.0  | CM/S   |     |      |     |     |
| CLAS=  | 7     | (G)     | VS=   | 0.0  | CM/S   |     |      |     |     |
| MIXH=  | 1000. | M       | AMB=  | 0.0  | PPM    |     |      |     |     |
| SIGTH= | 5.    | DEGREES | TEMP= | 19.4 | DEGREE | (C) |      |     |     |

#### II. LINK VARIABLES

|    | LINK        | *   | LINK | COORDI | NATES | (FT) | *   |      |      | EF     | Н    | W    |
|----|-------------|-----|------|--------|-------|------|-----|------|------|--------|------|------|
|    | DESCRIPTION | *   | X1   | Y1     | X2    | Y2   | *   | TYPE | VPH  | (G/MI) | (FT) | (FT) |
|    |             | _*_ |      |        |       |      | _*. |      |      |        |      |      |
| Α. | Α           | *   | 0    | 0      | 200   | 0    | *   | AG   | 2520 | 0.6    | 0.0  | 35.0 |
| В. | В           | *   | -200 | 0      | 0     | 0    | *   | AG   | 2640 | 0.6    | 0.0  | 35.0 |
| С. | С           | *   | 0    | -200   | 0     | 0    | *   | AG   | 810  | 0.6    | 0.0  | 35.0 |
| D. | D           | *   | 0    | 0      | 0     | 200  | *   | AG   | 930  | 0.6    | 0.0  | 35.0 |

#### III. RECEPTOR LOCATIONS

|    |          | *   | COORD | INATES | (FT) |
|----|----------|-----|-------|--------|------|
|    | RECEPTOR | *   | Χ     | Υ      | Z    |
|    |          | _*_ |       |        |      |
| 1. | NE       | *   | 25    | 25     | 5.9  |
| 2. | NW       | *   | -25   | 25     | 5.9  |
| 3. | SE       | *   | 25    | -25    | 5.9  |
| 4. | SW       | *   | -25   | -25    | 5.9  |

|          | *  |       | *   | PRED  | *   |     | CONC/ | LINK |     |
|----------|----|-------|-----|-------|-----|-----|-------|------|-----|
|          | *  | BRG   | *   | CONC  | *   |     | (PP   | M)   |     |
| RECEPTOR | *  | (DEG) | *   | (PPM) | *   | Α   | В     | C    | D   |
|          | *. |       | _*. |       | _*_ |     |       |      |     |
| 1. NE    | *  | 257.  | *   | 0.1   | *   | 0.0 | 0.1   | 0.0  | 0.0 |
| 2. NW    | *  | 103.  | *   | 0.1   | *   | 0.1 | 0.0   | 0.0  | 0.0 |
| 3. SE    | *  | 283.  | *   | 0.1   | *   | 0.0 | 0.1   | 0.0  | 0.0 |
| 4. SW    | *  | 77.   | *   | 0.1   | *   | 0.1 | 0.0   | 0.0  | 0.0 |

PAGE 1

JOB: 4. Future w/out Project (PM)

RUN: Hour 1 (WORST CASE ANGLE)

POLLUTANT:

#### I. SITE VARIABLES

| U= 1      | .8 M/S     | Z0= 100. CM   | 1 ALT= 0.0 ( | (M) |
|-----------|------------|---------------|--------------|-----|
| BRG= WOR  | ST CASE    | VD= 0.0 CM    | 1/S          |     |
| CLAS=     | 7 (G)      | VS= 0.0 CM    | 1/S          |     |
| MIXH= 100 | 0. M       | AMB= 0.0 PP   | РМ           |     |
| SIGTH=    | 5. DEGREES | TEMP= 19.4 DE | GREE (C)     |     |

#### II. LINK VARIABLES

|    | LINK        | *   | LINK | COORDI | NATES | (FT) | *   |      |      | EF     | Н    | W    |
|----|-------------|-----|------|--------|-------|------|-----|------|------|--------|------|------|
|    | DESCRIPTION | *   | X1   | Y1     | X2    | Y2   | *   | TYPE | VPH  | (G/MI) | (FT) | (FT) |
|    |             | _*_ |      |        |       |      | _*. |      |      |        |      |      |
| Α. | Α           | *   | 0    | 0      | 200   | 0    | *   | AG   | 3000 | 0.6    | 0.0  | 35.0 |
| В. | В           | *   | -200 | 0      | 0     | 0    | *   | AG   | 3010 | 0.6    | 0.0  | 35.0 |
| С. | С           | *   | 0    | -200   | 0     | 0    | *   | AG   | 1190 | 0.6    | 0.0  | 35.0 |
| D. | D           | *   | 0    | 0      | 0     | 200  | *   | AG   | 1300 | 0.6    | 0.0  | 35.0 |

#### III. RECEPTOR LOCATIONS

|    |          | *   | COORD | COORDINATES |     |  |  |  |
|----|----------|-----|-------|-------------|-----|--|--|--|
|    | RECEPTOR | *   | Χ     | Υ           | Z   |  |  |  |
|    |          | _*_ |       |             |     |  |  |  |
| 1. | NE       | *   | 25    | 25          | 5.9 |  |  |  |
| 2. | NW       | *   | -25   | 25          | 5.9 |  |  |  |
| 3. | SE       | *   | 25    | -25         | 5.9 |  |  |  |
| 4. | SW       | *   | -25   | -25         | 5.9 |  |  |  |

|          | *  |       | *   | PRED  | *   |     | CONC/ | LINK |     |
|----------|----|-------|-----|-------|-----|-----|-------|------|-----|
|          | *  | BRG   | *   | CONC  | *   |     | (PP   | M)   |     |
| RECEPTOR | *  | (DEG) | *   | (PPM) | *   | Α   | В     | C    | D   |
|          | *- |       | _*. |       | _*_ |     |       |      |     |
| 1. NE    | *  | 256.  | *   | 0.1   | *   | 0.0 | 0.1   | 0.0  | 0.0 |
| 2. NW    | *  | 104.  | *   | 0.1   | *   | 0.1 | 0.0   | 0.0  | 0.0 |
| 3. SE    | *  | 284.  | *   | 0.1   | *   | 0.0 | 0.1   | 0.0  | 0.0 |
| 4. SW    | *  | 76.   | *   | 0.1   | *   | 0.1 | 0.0   | 0.0  | 0.0 |

PAGE 1

JOB: 4. Future w Project (AM)

RUN: Hour 1 (WORST CASE ANGLE)

POLLUTANT:

#### I. SITE VARIABLES

| U= 1.8 M/S        | Z0= 100.   | CM         | ALT= 0.0 (M) |
|-------------------|------------|------------|--------------|
| BRG= WORST CASE   | VD= 0.0    | CM/S       |              |
| CLAS= 7 (G)       | VS= 0.0    | CM/S       |              |
| MIXH= 1000. M     | AMB= 0.0   | PPM        |              |
| SIGTH= 5. DEGREES | TEMP= 19.4 | DEGREE (C) |              |

#### II. LINK VARIABLES

|    | LINK        | *   | LINK | COORDI | NATES | (FT) | *   |      |      | EF     | Н    | W    |
|----|-------------|-----|------|--------|-------|------|-----|------|------|--------|------|------|
|    | DESCRIPTION | *   | X1   | Y1     | X2    | Y2   | *   | TYPE | VPH  | (G/MI) | (FT) | (FT) |
|    |             | _*_ |      |        |       |      | _*. |      |      |        |      |      |
| Α. | Α           | *   | 0    | 0      | 200   | 0    | *   | AG   | 2543 | 0.6    | 0.0  | 35.0 |
| В. | В           | *   | -200 | 0      | 0     | 0    | *   | AG   | 2663 | 0.6    | 0.0  | 35.0 |
| С. | С           | *   | 0    | -200   | 0     | 0    | *   | AG   | 810  | 0.6    | 0.0  | 35.0 |
| D. | D           | *   | 0    | 0      | 0     | 200  | *   | AG   | 930  | 0.6    | 0.0  | 35.0 |

#### III. RECEPTOR LOCATIONS

|    |          | *   | COORE | DINATES | (FT) |
|----|----------|-----|-------|---------|------|
|    | RECEPTOR | *   | Χ     | Υ       | Z    |
|    |          | _*_ |       |         |      |
| 1. | NE       | *   | 25    | 25      | 5.9  |
| 2. | NW       | *   | -25   | 25      | 5.9  |
| 3. | SE       | *   | 25    | -25     | 5.9  |
| 4. | SW       | *   | -25   | -25     | 5.9  |

|          | *   |       | *   | PRED  | *   |     | CONC/ | LINK |     |
|----------|-----|-------|-----|-------|-----|-----|-------|------|-----|
|          | *   | BRG   | *   | CONC  | *   |     | (PP   | M)   |     |
| RECEPTOR | *   | (DEG) | *   | (PPM) | *   | Α   | В     | С    | D   |
|          | _*_ |       | _*. |       | _*_ |     |       |      |     |
| 1. NE    | *   | 257.  | *   | 0.1   | *   | 0.0 | 0.1   | 0.0  | 0.0 |
| 2. NW    | *   | 103.  | *   | 0.1   | *   | 0.1 | 0.0   | 0.0  | 0.0 |
| 3. SE    | *   | 283.  | *   | 0.1   | *   | 0.0 | 0.1   | 0.0  | 0.0 |
| 4. SW    | *   | 77.   | *   | 0.1   | *   | 0.1 | 0.0   | 0.0  | 0.0 |

PAGE 1

JOB: 4. Future w Project (PM)

RUN: Hour 1 (WORST CASE ANGLE)

POLLUTANT:

#### I. SITE VARIABLES

| U=     | 1.8   | M/S     | Z0=   | 100. | CM     |     | ALT= | 0.0 | (M) |
|--------|-------|---------|-------|------|--------|-----|------|-----|-----|
| BRG=   | WORST | CASE    | VD=   | 0.0  | CM/S   |     |      |     |     |
| CLAS=  | 7     | (G)     | VS=   | 0.0  | CM/S   |     |      |     |     |
| MIXH=  | 1000. | M       | AMB=  | 0.0  | PPM    |     |      |     |     |
| SIGTH= | 5.    | DEGREES | TEMP= | 19.4 | DEGREE | (C) |      |     |     |

#### II. LINK VARIABLES

|    | LINK        | *   | LINK | COORDI | NATES | (FT) | *   |      |      | EF     | Н    | W    |
|----|-------------|-----|------|--------|-------|------|-----|------|------|--------|------|------|
|    | DESCRIPTION | *   | X1   | Y1     | X2    | Y2   | *   | TYPE | VPH  | (G/MI) | (FT) | (FT) |
|    |             | _*_ |      |        |       |      | _*. |      |      |        |      |      |
| Α. | Α           | *   | 0    | 0      | 200   | 0    | *   | AG   | 3037 | 0.6    | 0.0  | 35.0 |
| В. | В           | *   | -200 | 0      | 0     | 0    | *   | AG   | 3047 | 0.6    | 0.0  | 35.0 |
| С. | С           | *   | 0    | -200   | 0     | 0    | *   | AG   | 1190 | 0.6    | 0.0  | 35.0 |
| D. | D           | *   | 0    | 0      | 0     | 200  | *   | AG   | 1300 | 0.6    | 0.0  | 35.0 |

#### III. RECEPTOR LOCATIONS

|    |          | *   | COORE | DINATES | (FT) |
|----|----------|-----|-------|---------|------|
|    | RECEPTOR | *   | Χ     | Υ       | Z    |
|    |          | _*_ |       |         |      |
| 1. | NE       | *   | 25    | 25      | 5.9  |
| 2. | NW       | *   | -25   | 25      | 5.9  |
| 3. | SE       | *   | 25    | -25     | 5.9  |
| 4. | SW       | *   | -25   | -25     | 5.9  |

|          | *   |       | *   | PRED  | *   |     | CONC/ | LINK |     |
|----------|-----|-------|-----|-------|-----|-----|-------|------|-----|
|          | *   | BRG   | *   | CONC  | *   |     | (PP   | M)   |     |
| RECEPTOR | *   | (DEG) | *   | (PPM) | *   | Α   | В     | С    | D   |
|          | _*_ |       | _*. |       | _*_ |     |       |      |     |
| 1. NE    | *   | 256.  | *   | 0.1   | *   | 0.0 | 0.1   | 0.0  | 0.0 |
| 2. NW    | *   | 104.  | *   | 0.1   | *   | 0.1 | 0.0   | 0.0  | 0.0 |
| 3. SE    | *   | 284.  | *   | 0.1   | *   | 0.0 | 0.1   | 0.0  | 0.0 |
| 4. SW    | *   | 76.   | *   | 0.1   | *   | 0.1 | 0.0   | 0.0  | 0.0 |

**A.3** 

Airport Drive at Haven Avenue

JUNE 1989 VERSION

PAGE 1

JOB: 26. Future w/out Project (AM)

RUN: Hour 1 (WORST CASE ANGLE)

POLLUTANT:

#### I. SITE VARIABLES

| U=     | 1.8   | M/S     | Z0=   | 100. | CM     |     | ALT= | 0.0 | (M) |
|--------|-------|---------|-------|------|--------|-----|------|-----|-----|
| BRG=   | WORST | CASE    | VD=   | 0.0  | CM/S   |     |      |     |     |
| CLAS=  | 7     | (G)     | VS=   | 0.0  | CM/S   |     |      |     |     |
| MIXH=  | 1000. | M       | AMB=  | 0.0  | PPM    |     |      |     |     |
| SIGTH= | 5.    | DEGREES | TEMP= | 19.4 | DEGREE | (C) |      |     |     |

#### II. LINK VARIABLES

|    | LINK        | *   | LINK | COORDI | NATES | (FT) | *  |      |      | EF     | Н    | W    |
|----|-------------|-----|------|--------|-------|------|----|------|------|--------|------|------|
|    | DESCRIPTION | *   | X1   | Y1     | X2    | Y2   | *  | TYPE | VPH  | (G/MI) | (FT) | (FT) |
|    |             | _*_ |      |        |       |      | _* |      |      |        |      |      |
| Α. | Α           | *   | 0    | 0      | 200   | 0    | *  | AG   | 1940 | 0.6    | 0.0  | 35.0 |
| В. | В           | *   | -200 | 0      | 0     | 0    | *  | AG   | 1640 | 0.6    | 0.0  | 35.0 |
| С. | C           | *   | 0    | -200   | 0     | 0    | *  | AG   | 4620 | 0.6    | 0.0  | 35.0 |
| D. | D           | *   | 0    | 0      | 0     | 200  | *  | AG   | 4740 | 0.6    | 0.0  | 35.0 |

#### III. RECEPTOR LOCATIONS

|    |          | *  | COORE | (FT) |     |
|----|----------|----|-------|------|-----|
|    | RECEPTOR | *  | Χ     | Υ    | Z   |
|    |          | _* |       |      |     |
| 1. | NE       | *  | 25    | 25   | 5.9 |
| 2. | NW       | *  | -25   | 25   | 5.9 |
| 3. | SE       | *  | 25    | -25  | 5.9 |
| 4. | SW       | *  | -25   | -25  | 5.9 |

|          | *  |       | *   | PRED  | *   |     | CONC/ | LINK |     |
|----------|----|-------|-----|-------|-----|-----|-------|------|-----|
|          | *  | BRG   | *   | CONC  | *   |     | (PP   | M)   |     |
| RECEPTOR | *  | (DEG) | *   | (PPM) | *   | Α   | В     | С    | D   |
|          | *- |       | _*. |       | _*_ |     |       |      |     |
| 1. NE    | *  | 194.  | *   | 0.1   | *   | 0.0 | 0.0   | 0.1  | 0.0 |
| 2. NW    | *  | 166.  | *   | 0.1   | *   | 0.0 | 0.0   | 0.1  | 0.0 |
| 3. SE    | *  | 346.  | *   | 0.1   | *   | 0.0 | 0.0   | 0.0  | 0.1 |
| 4. SW    | *  | 14.   | *   | 0.1   | *   | 0.0 | 0.0   | 0.0  | 0.1 |

JUNE 1989 VERSION

PAGE 1

JOB: 26. Future w/out Project (PM)

RUN: Hour 1 (WORST CASE ANGLE)

POLLUTANT:

#### I. SITE VARIABLES

| U=     | 1.8   | M/S     | Z0=   | 100. | CM     |     | ALT= | 0.0 | (M) |
|--------|-------|---------|-------|------|--------|-----|------|-----|-----|
| BRG=   | WORST | CASE    | VD=   | 0.0  | CM/S   |     |      |     |     |
| CLAS=  | 7     | (G)     | VS=   | 0.0  | CM/S   |     |      |     |     |
| MIXH=  | 1000. | M       | AMB=  | 0.0  | PPM    |     |      |     |     |
| SIGTH= | 5.    | DEGREES | TEMP= | 19.4 | DEGREE | (C) |      |     |     |

#### II. LINK VARIABLES

|    | LINK        | *   | LINK | COORDI | NATES | (FT) | *   |      |      | EF     | Н    | W    |
|----|-------------|-----|------|--------|-------|------|-----|------|------|--------|------|------|
|    | DESCRIPTION | *   | X1   | Y1     | X2    | Y2   | *   | TYPE | VPH  | (G/MI) | (FT) | (FT) |
|    |             | _*_ |      |        |       |      | _*. |      |      |        |      |      |
| Α. | Α           | *   | 0    | 0      | 200   | 0    | *   | AG   | 2200 | 0.6    | 0.0  | 35.0 |
| В. | В           | *   | -200 | 0      | 0     | 0    | *   | AG   | 3300 | 0.6    | 0.0  | 35.0 |
| С. | С           | *   | 0    | -200   | 0     | 0    | *   | AG   | 5510 | 0.6    | 0.0  | 35.0 |
| D. | D           | *   | 0    | 0      | 0     | 200  | *   | AG   | 5370 | 0.6    | 0.0  | 35.0 |

#### III. RECEPTOR LOCATIONS

|    |          | *  | COORE | (FT) |     |
|----|----------|----|-------|------|-----|
|    | RECEPTOR | *  | Χ     | Υ    | Z   |
|    |          | _* |       |      |     |
| 1. | NE       | *  | 25    | 25   | 5.9 |
| 2. | NW       | *  | -25   | 25   | 5.9 |
| 3. | SE       | *  | 25    | -25  | 5.9 |
| 4. | SW       | *  | -25   | -25  | 5.9 |

|          | *  |       | *   | PRED  | *   |     | CONC/ | LINK |     |
|----------|----|-------|-----|-------|-----|-----|-------|------|-----|
|          | *  | BRG   | *   | CONC  | *   |     | (PP   | M)   |     |
| RECEPTOR | *  | (DEG) | *   | (PPM) | *   | Α   | В     | C    | D   |
|          | *- |       | _*. |       | _*_ |     |       |      |     |
| 1. NE    | *  | 194.  | *   | 0.2   | *   | 0.0 | 0.0   | 0.1  | 0.0 |
| 2. NW    | *  | 166.  | *   | 0.2   | *   | 0.0 | 0.0   | 0.1  | 0.0 |
| 3. SE    | *  | 346.  | *   | 0.2   | *   | 0.0 | 0.0   | 0.0  | 0.1 |
| 4. SW    | *  | 14.   | *   | 0.2   | *   | 0.0 | 0.0   | 0.0  | 0.1 |

PAGE 1

JOB: 26. Future w/ Project (AM)

RUN: Hour 1 (WORST CASE ANGLE)

POLLUTANT:

#### I. SITE VARIABLES

| U=       | 1.8 M/S                   | Z0= 100.   | CM         | ALT= 0.0 (M) |
|----------|---------------------------|------------|------------|--------------|
| BRG= WC  | DRST CASE                 | VD= 0.0    | CM/S       |              |
| CLAS=    | 7 (G)                     | VS= 0.0    | CM/S       |              |
| MIXH= 10 | 000. M                    | AMB= 0.0   | PPM        |              |
| SIGTH=   | <ol><li>DEGREES</li></ol> | TEMP= 19.4 | DEGREE (C) |              |

#### II. LINK VARIABLES

| LINK       | *   | LINK | COORDI | NATES | (FT) | *   |      |      | EF     | Н    | W    |
|------------|-----|------|--------|-------|------|-----|------|------|--------|------|------|
| DESCRIPTIO | N * | X1   | Y1     | X2    | Y2   | *   | TYPE | VPH  | (G/MI) | (FT) | (FT) |
|            | *_  |      |        |       |      | _*. |      |      |        |      |      |
| A. A       | *   | 0    | 0      | 200   | 0    | *   | AG   | 1940 | 0.6    | 0.0  | 35.0 |
| B. B       | *   | -200 | 0      | 0     | 0    | *   | AG   | 1640 | 0.6    | 0.0  | 35.0 |
| C. C       | *   | 0    | -200   | 0     | 0    | *   | AG   | 4642 | 0.6    | 0.0  | 35.0 |
| D. D       | *   | 0    | 0      | 0     | 200  | *   | AG   | 4762 | 0.6    | 0.0  | 35.0 |

#### III. RECEPTOR LOCATIONS

|    |          | *   | COORD | COORDINATES |     |  |  |  |  |
|----|----------|-----|-------|-------------|-----|--|--|--|--|
|    | RECEPTOR | *   | Χ     | Υ           | Z   |  |  |  |  |
|    |          | _*_ |       |             |     |  |  |  |  |
| 1. | NE       | *   | 25    | 25          | 5.9 |  |  |  |  |
| 2. | NW       | *   | -25   | 25          | 5.9 |  |  |  |  |
| 3. | SE       | *   | 25    | -25         | 5.9 |  |  |  |  |
| 4. | SW       | *   | -25   | -25         | 5.9 |  |  |  |  |

|          | *   |       | *   | PRED  | *   |     | CONC/ | LINK |     |
|----------|-----|-------|-----|-------|-----|-----|-------|------|-----|
|          | *   | BRG   | *   | CONC  | *   |     | (PP   | M)   |     |
| RECEPTOR | *   | (DEG) | *   | (PPM) | *   | Α   | В     | C    | D   |
|          | _*- |       | _*. |       | _*_ |     |       |      |     |
| 1. NE    | *   | 194.  | *   | 0.1   | *   | 0.0 | 0.0   | 0.1  | 0.0 |
| 2. NW    | *   | 166.  | *   | 0.1   | *   | 0.0 | 0.0   | 0.1  | 0.0 |
| 3. SE    | *   | 346.  | *   | 0.1   | *   | 0.0 | 0.0   | 0.0  | 0.1 |
| 4. SW    | *   | 14.   | *   | 0.1   | *   | 0.0 | 0.0   | 0.0  | 0.1 |

JUNE 1989 VERSION

PAGE 1

JOB: 26. Future w/ Project (PM)

RUN: Hour 1 (WORST CASE ANGLE)

POLLUTANT:

#### I. SITE VARIABLES

| U=     | 1.8   | M/S     | Z0=   | 100. | CM     |     | ALT= | 0.0 | (M) |
|--------|-------|---------|-------|------|--------|-----|------|-----|-----|
| BRG=   | WORST | CASE    | VD=   | 0.0  | CM/S   |     |      |     |     |
| CLAS=  | 7     | (G)     | VS=   | 0.0  | CM/S   |     |      |     |     |
| MIXH=  | 1000. | M       | AMB=  | 0.0  | PPM    |     |      |     |     |
| SIGTH= | 5.    | DEGREES | TEMP= | 19.4 | DEGREE | (C) |      |     |     |

#### II. LINK VARIABLES

|    | LINK        | *   | LINK | COORDI | NATES | (FT) | *   |      |      | EF     | Н    | W    |
|----|-------------|-----|------|--------|-------|------|-----|------|------|--------|------|------|
|    | DESCRIPTION | *   | X1   | Y1     | X2    | Y2   | *   | TYPE | VPH  | (G/MI) | (FT) | (FT) |
|    |             | _*_ |      |        |       |      | _*. |      |      |        |      |      |
| Α. | Α           | *   | 0    | 0      | 200   | 0    | *   | AG   | 2200 | 0.6    | 0.0  | 35.0 |
| В. | В           | *   | -200 | 0      | 0     | 0    | *   | AG   | 3300 | 0.6    | 0.0  | 35.0 |
| С. | С           | *   | 0    | -200   | 0     | 0    | *   | AG   | 5555 | 0.6    | 0.0  | 35.0 |
| D. | D           | *   | 0    | 0      | 0     | 200  | *   | AG   | 5415 | 0.6    | 0.0  | 35.0 |

#### III. RECEPTOR LOCATIONS

|          | *   | COORD | INATES | (FT) |
|----------|-----|-------|--------|------|
| RECEPTOR | *   | Χ     | Υ      | Z    |
|          | _*_ |       |        |      |
| 1. NE    | *   | 25    | 25     | 5.9  |
| 2. NW    | *   | -25   | 25     | 5.9  |
| 3. SE    | *   | 25    | -25    | 5.9  |
| 4. SW    | *   | -25   | -25    | 5.9  |

|          | *   |       | *   | PRED  | *   |     | CONC/ | LINK |     |
|----------|-----|-------|-----|-------|-----|-----|-------|------|-----|
|          | *   | BRG   | *   | CONC  | *   |     | (PP   | M)   |     |
| RECEPTOR | *   | (DEG) | *   | (PPM) | *   | Α   | В     | С    | D   |
|          | _*_ |       | _*. |       | _*_ |     |       |      |     |
| 1. NE    | *   | 194.  | *   | 0.2   | *   | 0.0 | 0.0   | 0.1  | 0.0 |
| 2. NW    | *   | 166.  | *   | 0.2   | *   | 0.0 | 0.0   | 0.1  | 0.0 |
| 3. SE    | *   | 346.  | *   | 0.2   | *   | 0.0 | 0.0   | 0.0  | 0.1 |
| 4. SW    | *   | 14.   | *   | 0.2   | *   | 0.0 | 0.0   | 0.0  | 0.1 |

# **Attachment B**

**Construction and Operational Emissions Inventory** 

| Phase 1 |      |      |      |      |       | Daily | Emissions | (pounds/da | ıy)    |        |        |        |      |
|---------|------|------|------|------|-------|-------|-----------|------------|--------|--------|--------|--------|------|
| Summer  |      | ROG  | CO   | NOX  | PM10f | PM10r | PM10e     | PM10t      | PM2.5f | PM2.5r | PM2.5e | PM2.5t | SO2  |
|         | 2023 | 3.63 | 114  | 29.1 | 11.2  | 24.2  | 0.46      | 35.8       | 4.29   | 3.63   | 0.45   | 8.38   | 0.31 |
|         | 2024 | 3.43 | 96.9 | 17.5 | 6.87  |       | 0.29      | 7.15       | 1.85   |        | 0.28   | 2.13   | 0.22 |
|         |      | ,    |      |      |       |       |           |            |        |        |        |        |      |
| Phase 1 |      |      |      |      |       | Daily | Emissions | (pounds/da | ıy)    |        |        |        |      |
| Winter  |      | ROG  | CO   | NOX  | PM10f | PM10r | PM10e     | PM10t      | PM2.5f | PM2.5r | PM2.5e | PM2.5t | SO2  |
|         | 2023 | 3.67 | 113  | 30.0 | 11.2  | 24.2  | 0.46      | 35.8       | 4.29   | 3.63   | 0.45   | 8.38   | 0.30 |
|         | 2024 | 3.53 | 95.5 | 17.9 | 6.87  |       | 0.29      | 7.15       | 1.85   |        | 0.28   | 2.13   | 0.22 |

|            | 2023 | 3.67 | 113  | 30.0 | 11.2  | 24.2  | 0.46      | 35.8       | 4.29   | 3.63   | 0.45   | 8.38   | 0.30 |                           |                           |           |
|------------|------|------|------|------|-------|-------|-----------|------------|--------|--------|--------|--------|------|---------------------------|---------------------------|-----------|
|            | 2024 | 3.53 | 95.5 | 17.9 | 6.87  |       | 0.29      | 7.15       | 1.85   |        | 0.28   | 2.13   | 0.22 |                           |                           |           |
|            |      |      |      |      |       |       |           |            |        |        |        |        |      |                           |                           |           |
| Phase 1    |      |      |      |      |       | Daily | Emissions | (pounds/da | ay)    |        |        |        |      | Total                     | Onsite Equipment          | Diesel    |
| Worst-Case |      | ROG  | CO   | NOX  | PM10f | PM10r | PM10e     | PM10t      | PM2.5f | PM2.5r | PM2.5e | PM2.5t | SO2  | Annual CO2e (mertic tons) | Annual CO2e (mertic tons) | (gallons) |
|            | 2023 | 3.67 | 114  | 30.0 | 11.2  | 24.2  | 0.46      | 35.8       | 4.29   | 3.63   | 0.45   | 8.38   | 0.31 | 2,161                     | 1,486                     | 146,423   |
|            | 2024 | 3.53 | 96.9 | 17.9 | 6.87  | -     | 0.29      | 7.15       | 1.85   | -      | 0.28   | 2.13   | 0.22 | 1,737                     | 967                       | 95,284    |

| Phase 1                        |      |      |      |       | Daily | / Emissions | (pounds/da | ıy)    |        |        |        |      | Total                     | Onsite Equipment          | Diesel    |   | Er        |
|--------------------------------|------|------|------|-------|-------|-------------|------------|--------|--------|--------|--------|------|---------------------------|---------------------------|-----------|---|-----------|
| Worst-Case                     | ROG  | CO   | NOX  | PM10f | PM10r | PM10e       | PM10t      | PM2.5f | PM2.5r | PM2.5e | PM2.5t | SO2  | Annual CO2e (mertic tons) | Annual CO2e (mertic tons) | (gallons) |   | Annual CC |
| 2023                           | 3.67 | 114  | 30.0 | 11.2  | 24.2  | 0.46        | 35.8       | 4.29   | 3.63   | 0.45   | 8.38   | 0.31 | 2,161                     | 1,486                     | 146,423   |   |           |
| 2024                           | 3.53 | 96.9 | 17.9 | 6.87  | -     | 0.29        | 7.15       | 1.85   | -      | 0.28   | 2.13   | 0.22 | 1,737                     | 967                       | 95,284    |   |           |
| SCAQMD Significance Thresholds | 75   | 550  | 100  |       |       |             | 150        |        |        |        | 55     | 150  |                           |                           | 241,707   | - |           |
|                                | No   | No   | No   |       |       |             | No         |        |        |        | No     | No   |                           |                           |           |   |           |

| Phase 2 |      |      |      |      |       | Daily | Emissions ( | pounds/da | y)     |        |        |        |      |
|---------|------|------|------|------|-------|-------|-------------|-----------|--------|--------|--------|--------|------|
| Summer  |      | ROG  | CO   | NOX  | PM10f | PM10r | PM10e       | PM10t     | PM2.5f | PM2.5r | PM2.5e | PM2.5t | SO2  |
|         | 2025 | 1.56 | 58.5 | 9.14 | 2.53  | 24.2  | 0.22        | 26.9      | 0.46   | 3.63   | 0.21   | 4.30   | 0.13 |
|         | 2026 | 1.56 | 58.5 | 11.4 | 6.12  |       | 0.22        | 6.34      | 2.95   |        | 0.21   | 3.16   | 0.13 |
|         | 2027 | 2.24 | 76.8 | 11.3 | 6.12  |       | 0.23        | 6.35      | 2.95   |        | 0.23   | 3.17   | 0.16 |
|         | 2028 | 3.05 | 93.4 | 17.0 | 6.87  |       | 0.28        | 7.15      | 1.85   |        | 0.27   | 2.13   | 0.21 |

Phase 2 Worst-Case

| Phase 2 |      |      |      |      |       | Daily | Emissions ( | (pounds/da | y)     |        |        |        |      |
|---------|------|------|------|------|-------|-------|-------------|------------|--------|--------|--------|--------|------|
| Winter  |      | ROG  | CO   | NOX  | PM10f | PM10r | PM10e       | PM10t      | PM2.5f | PM2.5r | PM2.5e | PM2.5t | SO2  |
|         | 2025 | 1.56 | 58.5 | 9.27 | 2.53  | 24.2  | 0.22        | 26.9       | 0.46   | 3.63   | 0.21   | 4.30   | 0.13 |
|         | 2026 | 1.56 | 58.5 | 11.7 | 6.12  |       | 0.22        | 6.34       | 2.95   |        | 0.21   | 3.16   | 0.13 |
|         | 2027 | 2.29 | 76.2 | 11.6 | 6.12  |       | 0.23        | 6.35       | 2.95   |        | 0.23   | 3.17   | 0.16 |
|         | 2028 | 3.13 | 92.3 | 17.4 | 6.87  |       | 0.28        | 7.15       | 1.85   |        | 0.27   | 2.13   | 0.21 |

|      |      |      |      |       | Daily | Emissions ( | pounds/da | y)     |        |        |        |      | Total                     | Onsite Equipment          | Diesel    |
|------|------|------|------|-------|-------|-------------|-----------|--------|--------|--------|--------|------|---------------------------|---------------------------|-----------|
| se   | ROG  | CO   | NOX  | PM10f | PM10r | PM10e       | PM10t     | PM2.5f | PM2.5r | PM2.5e | PM2.5t | SO2  | Annual CO2e (mertic tons) | Annual CO2e (mertic tons) | (gallons) |
| 2025 | 1.56 | 58.5 | 9.27 | 2.53  | 24.2  | 0.22        | 26.9      | 0.46   | 3.63   | 0.21   | 4.30   | 0.13 | 469                       | 411                       | 40,504    |
| 2026 | 1.56 | 58.5 | 11.7 | 6.12  | -     | 0.22        | 6.34      | 2.95   | -      | 0.21   | 3.16   | 0.13 | 166                       | 128                       | 12,651    |
| 2027 | 2.29 | 76.8 | 11.6 | 6.12  | -     | 0.23        | 6.35      | 2.95   | -      | 0.23   | 3.17   | 0.16 | 1,213                     | 854                       | 84,140    |
| 2028 | 3.13 | 93.4 | 17.4 | 6.87  | -     | 0.28        | 7.15      | 1.85   | -      | 0.27   | 2.13   | 0.21 | 1,501                     | 835                       | 82,244    |

| Employee                  | Gasoline  | Vendor/Haul Trucks        | Diesel    |
|---------------------------|-----------|---------------------------|-----------|
| Annual CO2e (mertic tons) | (gallons) | Annual CO2e (mertic tons) | (gallons) |
| 144                       | 16,181    | 531                       | 52,323    |
| 412                       | 46,234    | 358                       | 35,301    |
|                           | 62.415    |                           | 87.624    |

|      | Employee                  | Gasoline  | Vendor/Haul Trucks        | Diesel    |
|------|---------------------------|-----------|---------------------------|-----------|
|      | Annual CO2e (mertic tons) | (gallons) | Annual CO2e (mertic tons) | (gallons) |
| 2025 | 7                         | 732       | 52                        | 5,083     |
| 2026 | 3                         | 387       | 34                        | 3,330     |
| 2027 | 119                       | 13,377    | 240                       | 23,616    |
| 2028 | 354                       | 39,726    | 313                       | 30,792    |

|                                |                 | Annual One        | rational Emissio        | ns (tons) for 20                   | 21 Raceline       |                   |               | Daily Operati    | onal Emissions  | (nounds) for 20                    | 21 Raceline                     |                   |
|--------------------------------|-----------------|-------------------|-------------------------|------------------------------------|-------------------|-------------------|---------------|------------------|-----------------|------------------------------------|---------------------------------|-------------------|
|                                | CO              | voc               | NO <sub>v</sub>         | SO <sub>x</sub>                    | PM <sub>10</sub>  | PM <sub>2.5</sub> | CO            | voc              | NO <sub>x</sub> | SO <sub>x</sub>                    | PM <sub>10</sub>                | PM <sub>2.5</sub> |
| Aircraft (Non-SACC)            | 589             | 121               | 574                     | 48.6                               | 5.32              | 5.32              | 3,225         | 663              | 3,147           | 266                                | 29.2                            | 29.2              |
|                                |                 |                   |                         |                                    |                   |                   |               |                  |                 |                                    |                                 |                   |
| 1                              | со              | Annual Operati    | onal Emissions          | tons) for Phase<br>SO <sub>x</sub> | 1 (No Project)    | PM <sub>2.5</sub> | co            | VOC              | NO <sub>v</sub> | unds) for Phase<br>SO <sub>x</sub> | 1 (No Project) PM <sub>10</sub> | PM <sub>2.5</sub> |
| Aircraft (Non-SACC)            | 677             | 135               | 672                     | 54.2                               | 5.69              | 5.69              | 3,707         | 742              | 3,682           | 297                                | 31.2                            | 31.2              |
|                                |                 | naval Onovation   | al Emissions /to        | us) for Dhose 1                    | (Project-Related) |                   | Del           | lu Onovotional F |                 | de) for Dhose 1                    | (Project-Related                | ,                 |
| ſ                              | co              | VOC               | NO,                     | SO <sub>x</sub>                    | PM <sub>10</sub>  | PM <sub>2.5</sub> | CO            | VOC              | NO <sub>x</sub> | SO <sub>x</sub>                    | PM <sub>10</sub>                | PM <sub>2.5</sub> |
| Aircraft (SACC)                | 145             | 24.3              | 158                     | 11.3                               | 0.75              | 0.75              | 796           | 133              | 864             | 61.8                               | 4.11                            | 4.11              |
| Aircraft (Non-SACC Taxi/Delay) | 29.0            | 4.60              | 4.00                    | 1.00                               | 0.08              | 0.08              | 159           | 25.2             | 21.9            | 5.48                               | 0.44                            | 0.44              |
| Grand Total Aircraft           | 174             | 28.9              | 162                     | 12.3                               | 0.83              | 0.83              | 955           | 158              | 886             | 67.2                               | 4.55                            | 4.55              |
| APU (SACC)                     | 2.31            | 0.18              | 2.81                    | 0.35                               | 0.38              | 0.38              | 12.7          | 1.00             | 15.4            | 1.89                               | 2.07                            | 2.07              |
| GSE (SACC)                     | 0.02            | 0.02              | 0.03                    | 0.00                               | 0.00              | 0.00              | 0.11          | 0.12             | 0.16            | 0.00                               | 0.01                            | 0.01              |
| Employee Motor Vehicles        | 11.1            | 0.18              | 0.99                    | 0.04                               | 0.33              | 0.13              | 60.8          | 0.96             | 5.43            | 0.23                               | 1.82                            | 0.74              |
| Delivery Trucks                | 5.26            | 0.18              | 0.45                    | 0.02                               | 0.09              | 0.04              | 28.8          | 0.97             | 2.45            | 0.09                               | 0.47                            | 0.19              |
| Emergency Generator            | 1.92            | 0.14              | 0.37                    | 0.27                               | 0.02              | 0.02              | 30.7          | 2.25             | 5.91            | 4.34                               | 0.35                            | 0.35              |
| Area Sources                   | 0.05            | 2.84              | 0.00                    | 0.00                               | 0.00              | 0.00              | 0.37          | 15.6             | 0.00            | 0.00                               | 0.00                            | 0.00              |
| Grand Total                    | 195             | 32.4              | 166                     | 12.9                               | 1.65              | 1.40              | 1,089         | 179              | 915             | 73.8                               | 9.27                            | 7.91              |
| Significance Threshold         | 100             | 10                | 10                      |                                    | 100               | 70                | 550           | 55               | 55              | 150                                | 150                             | 55                |
|                                | 872             | 168               | 838                     | 67.1                               | 7.34              | 7.09              | 4,796         | 921              | 4,598           | 371                                | 40.5                            | 39.1              |
|                                | Annual One      | erational Emissio | ins (tons) for Ph       | aso 1 (With Pro                    | ject Compared to  | Raceline)         | Daily Operati | onal Emissions   | (nounds) for Ph | ase 1 (With Proi                   | ect Compared to                 | Raseline)         |
| ſ                              | co              | VOC               | NO <sub>x</sub>         | SO <sub>x</sub>                    | PM <sub>10</sub>  | PM <sub>2.5</sub> | co            | VOC              | NO <sub>x</sub> | SO <sub>x</sub>                    | PM <sub>10</sub>                | PM <sub>2.5</sub> |
| Aircraft                       | 262             | 43.4              | 259                     | 17.9                               | 1.20              | 1.20              | 1,438         | 238              | 1,421           | 97.9                               | 6.58                            | 6.58              |
| Grand Total                    | 283             | 47.0              | 264                     | 18.5                               | 2.02              | 1.77              | 1,571         | 259              | 1,451           | 104                                | 11.3                            | 9.94              |
|                                | Annual Oper     | rational Emission | ns (tons) for Pha       | se 1 (With Proje                   | ect Compared to I | No Project)       | Daily Operati | onal Emissions   | (pounds) for Ph | ase 1 (With Proj                   | ect Copared to N                | lo Project)       |
|                                | co              | VOC               | NO <sub>x</sub>         | SO <sub>x</sub>                    | PM <sub>10</sub>  | PM <sub>2.5</sub> | CO            | VOC              | NO <sub>x</sub> | SO <sub>x</sub>                    | PM <sub>10</sub>                | PM <sub>2.5</sub> |
| Aircraft                       | 174             | 28.9              | 162                     | 12.3                               | 0.83              | 0.83              | 955           | 158              | 886             | 67.2                               | 4.55                            | 4.55              |
| Grand Total                    | 195             | 32.4              | 166                     | 12.9                               | 1.65              | 1.40              | 1,068         | 178              | 911             | 70.9                               | 9.0                             | 7.68              |
|                                | Annual O        | perational GHG E  | missions (metri         | c tons) for 2021                   | Raseline          |                   | 1,089         | 179              | 915             | 73.8                               | 9.27                            | 7.91              |
| r                              | CO <sub>2</sub> | CH <sub>4</sub>   | .missions (metri<br>N₂O | CO <sub>2</sub> e                  | Fuel (gallons)    |                   |               |                  |                 |                                    |                                 |                   |
|                                |                 |                   |                         |                                    |                   |                   |               |                  |                 |                                    |                                 |                   |

|                     | CO <sub>2</sub> | CH₄ | N <sub>2</sub> O | CO <sub>2</sub> e | Fuel (gallons) |
|---------------------|-----------------|-----|------------------|-------------------|----------------|
| Aircraft (Non-SACC) | 128.013         | 0   | 4                | 129.057           | 13.129.535     |

|            | Annual Operat   | ional GHG Emis | sions (metric ton | s) for Phase 1 | (Project-Related) |
|------------|-----------------|----------------|-------------------|----------------|-------------------|
|            | CO <sub>2</sub> | CH₄            | N <sub>2</sub> O  | CO₂€           | Fuel (gallons)    |
| aft (SACC) | 46,005          | 0              | 1                 | 46.380         | 4.718.427         |

|                                | CO <sub>2</sub> | CH₄ | N <sub>2</sub> O | CO <sub>2</sub> e | Fuel (gallons) |
|--------------------------------|-----------------|-----|------------------|-------------------|----------------|
| Aircraft (SACC)                | 46,005          | 0   | 1                | 46,380            | 4,718,427      |
| Aircraft (Non-SACC Taxi/Delay) | 2,558           | 0   | 0                | 2,579             | 262,352        |
| Grand Total Aircraft           | 48,563          | 0   | 1                | 48,959            | 4,980,779      |
| APU (SACC)                     | 985             | 0   | 0                | 994               | 100,981        |
| GSE (SACC)                     | 81              | 0   | 0                | 82                | 7,975          |
| Employee Motor Vehicles        | 3,879           | 0   | 0                | 3,902             | 437,888        |
| Delivery Trucks                | 1,518           | 0   | 0                | 1,528             | 150,556        |
| Emergency Generator            | 353             | 0   | 0                | 353               | 34,759         |
| Area Sources                   | 0               | 0   | 0                | 0                 |                |
| Electrical                     | 9,477           | 1   | 0                | 9,525             |                |
| Waste                          | 128             | 8   | 0                | 317               |                |
| Water                          | 416             | 5   | 0                | 574               |                |
| Grand Total                    | 65,399          | 13  | 2                | 66,232            | 195,289        |

| Compared | Compared to Baseline |           |  |  |  |
|----------|----------------------|-----------|--|--|--|
| CO₂e     | Fuel (gallons)       |           |  |  |  |
|          |                      |           |  |  |  |
| 62,283   | 6,336,307            |           |  |  |  |
| 994      | 100,981              | 6,437,288 |  |  |  |
| 82       | 7,975                |           |  |  |  |
| 3,902    | 437,888              |           |  |  |  |
| 1,528    | 150,556              |           |  |  |  |
| 353      | 34,759               |           |  |  |  |
| 0        |                      | ="        |  |  |  |
| 9,525    |                      |           |  |  |  |
| 317      |                      |           |  |  |  |
| 574      |                      |           |  |  |  |
| 79,556   |                      |           |  |  |  |
| ·        | •                    |           |  |  |  |

Notes: Aircraft (Non-SACC) are associated with increased taxi times due to the inclusion of SACC operations

Employee motor vehicle and delivery truck emissions based on EMFAC

Area, enregy, waste, ,and water-related emissions based on CalEEMod

Aircraft, APU, and GSE Emission Factors (emission-factors\_mar\_2018\_0.pdf (epa.gov), Emission Factors for Greenhouse Gas Inventories, March 9, 2018
Aircraft fuel usage based on AEDT, APU fuel usage based on Aviation Emissions and Air Quality Handbook, GSE fuel usage based on OFFROAD

5,081,761

Diesel Density 6.943 lb/gal

Jet A Density 6.84 lb/gal

GWP, Intergovernmental Panel on Climate Change, Fourth Assessment

Generator emissions based on USEPA AP-42 Section 3.4

#### **Global Warming Potentials**

| CO <sub>2</sub>  | = | 1   |
|------------------|---|-----|
| CH <sub>4</sub>  | = | 28  |
| N <sub>2</sub> O | = | 265 |

|  |  | A   | - 41 1 F1 1 -  | ( ) ( 20:   | 24 Daniella -   |                           |                   | D-11- O                       |                          | (                                   | d Danelline                    |                   |
|--|--|---|--|---|---|---------------------------|-------------------|-------------------------------|--------------------------|-------------------------------------|--------------------------------|-------------------|
|  | со   | VOC VOC   | NO <sub>x</sub>  | ns (tons) for 20:<br>SO <sub>x</sub>  | 21 Baseline<br>PM <sub>10</sub>   |                           | co                | VOC                           | NO <sub>x</sub>          | (pounds) for 202<br>SO <sub>x</sub> | 1 Baseline<br>PM <sub>10</sub> | PM <sub>2.5</sub> |
| Aircraft (Non-SACC)                            | 589  | 121   | NO <sub>x</sub> 574  | 48.6  | 5.32  | PM <sub>2.5</sub><br>5.32 | 3,225             | 663                           | NO <sub>x</sub><br>3,147 | 30 <sub>x</sub>                     | 29.2                           | 29.2              |
| All Clark (NOII-SACC)                          |  |   |  |   |   | 3.32                      | 3,223             |                               | •                        |                                     |                                | 25.2              |
|  |  | Annual Operation  |  |   | <u> </u>  |                           |                   | Daily Operation               |                          |                                     | <u> </u>                       |                   |
|  | со   | voc   | NO <sub>x</sub>  | SO <sub>x</sub>   | PM <sub>10</sub>  | PM <sub>2.5</sub>         | со                | voc                           | NO <sub>x</sub>          | SO <sub>x</sub>                     | PM <sub>10</sub>               | PM <sub>2.5</sub> |
| Aircraft (Non-SACC)                            | 717  | 142   | 782  | 59.7  | 6.07  | 6.07                      | 3,930             | 777                           | 4,286                    | 327                                 | 33.3                           | 33.3              |
|  | CO   | nual Operation  | al Emissions (to<br>NO,  | ns) for Phase 2<br>SO,  | (Project-Related  | PM <sub>2.5</sub>         | CO                | aily Operational I            | missions (pour           | nds) for Phase 2 (                  | Project-Related                | PM <sub>2.5</sub> |
| Aircraft (SACC)                                | 226  | 37.8  | 251  | 18.0  | 1.21  | 1.21                      | 1,238             | 207                           | 1,373                    | 98.5                                | 6.61                           | 6.61              |
| Aircraft (Non-SACC Taxi/Delay)                 | 28.0   | 4.50  | 3.00   | 1.00  | 0.08  | 0.08                      | 153               | 24.7                          | 16.4                     | 5.48                                | 0.44                           | 0.44              |
| Grand Total Aircraft                           | 254  | 42.3  | 254  | 19.0  | 1.29  | 1.29                      | 1,392             | 232                           | 1,390                    | 104                                 | 7.05                           | 7.05              |
| APU (SACC)                                     | 3.65   | 0.28  | 4.46   | 0.55  | 0.62  | 0.62                      | 20.0              | 1.54                          | 24.4                     | 3.03                                | 3.38                           | 3.38              |
| GSE (SACC)                                     | -  | -   | -  | -   | -   | -                         | -                 | -                             | -                        | -                                   | -                              | -                 |
| Employee Motor Vehicles                        | 9.05   | 0.12  | 0.69   | 0.04  | 0.32  | 0.13                      | 49.6              | 0.68                          | 3.80                     | 0.21                                | 1.77                           | 0.69              |
| Delivery Trucks                                | 4.66   | 0.07  | 0.36   | 0.02  | 0.12  | 0.05                      | 25.5              | 0.37                          | 1.97                     | 0.12                                | 0.66                           | 0.26              |
| Emergency Generator                            | 2.69   | 0.20  | 0.52   | 0.38  | 0.03  | 0.03                      | 30.7              | 2.25                          | 5.91                     | 4.34                                | 0.35                           | 0.35              |
| Area Sources                                   | 0.06   | 4.04  | 0.00   | 0.00  | 0.00  | 0.00                      | 0.51              | 22.2                          | 0.00                     | 0.00                                | 0.00                           | 0.00              |
| Grand Total                                    | 274  | 47.0  | 260  | 20.0  | 2.38  | 2.11                      | 1,518             | 259                           | 1,426                    | 112                                 | 13.2                           | 11.7              |
| Significance Threshold                         | 100  | 10.0  | 10   | 20.0  | 100   | 70                        | 550               | 55                            | 55                       | 150                                 | 150                            | 55                |
| -8   | 991  | 189   | 1.042  | 79.7  | 8.45  | 8.18                      | 5.448             | 1.036                         | 5.712                    | 439                                 | 46.5                           | 45.0              |
|  | Annual Oper  | rational Emissio  | ns (tons) for Ph   | ase 2 (With Proj  | ject Compared to  | Baseline)                 | Daily Opera       | tional Emissions              | (pounds) for Ph          | ase 2 (With Proj                    | ect Compared to                | Baseline)         |
|  | co   | VOC   | NO <sub>x</sub>  | SO <sub>x</sub>   | PM <sub>10</sub>  | PM <sub>2.5</sub>         | CO                | VOC                           | NO <sub>x</sub>          | SO <sub>x</sub>                     | PM <sub>10</sub>               | PM <sub>2.5</sub> |
| Aircraft                                       | 383  | 63.1  | 462  | 30.1  | 2.04  | 2.04                      | 2,097             | 346                           | 2,529                    | 165                                 | 11.2                           | 11.2              |
| Grand Total                                    | 403  | 67.9  | 468  | 31.1  | 3.13  | 2.86                      | 2,223             | 373                           | 2,565                    | 173                                 | 17.3                           | 15.8              |
|  | Annual Opera   | ational Emission  | s (tons) for Pha   | se 2 (With Proje  | ect Compared to   | No Project)               | Daily Operat      | ional Emissions (             | pounds) for Pha          | se 2 (With Proje                    | ct Compared to                 | No Project)       |
|  | CO   | VOC   | NO <sub>x</sub>  | SO <sub>x</sub>   | PM <sub>10</sub>  | PM <sub>2.5</sub>         | CO                | VOC                           | NO <sub>x</sub>          | SO <sub>x</sub>                     | PM <sub>10</sub>               | PM <sub>2.5</sub> |
| Aircraft                                       | 254  | 42.3  | 254  | 19.0  | 1.29  | 1.29                      | 1,392             | 232                           | 1,390                    | 104                                 | 7.05                           | 7.05              |
| Grand Total                                    | 274  | 47  | 260  | 20.0  | 2.38  | 2.11                      | 1,502             | 258                           | 1,423                    | 109                                 | 13.0                           | 11.6              |
| -  | Annual Op  | erational GHG E   | missions (metri  | c tons) for 2021  | L Baseline  |                           | 1,518             | 259                           | 1,426                    | 111.7                               | 13.22                          | 11.74             |
|  | CO   | CH₄   | N₂O  | ,<br>CO₂e   | Fuel (gallons)  |                           |                   |                               |                          |                                     |                                |                   |
| Aircraft (Non-SACC)                            | 114,797  | 0   | 4  | 115,733   | 11,774,007  |                           |                   |                               |                          |                                     |                                |                   |
|  |  |   |  | una) fau Dhasa 3  | (No Project)  |                           |                   |                               |                          |                                     |                                |                   |
|  | Annual Opera   | tional GHG Emis   | sions (metric to   | ms) for Phase 2   |   |                           |                   |                               |                          |                                     |                                |                   |
|  | Annual Opera<br>CO <sub>2</sub>                                    | tional GHG Emis   | sions (metric to<br>N <sub>2</sub> O                           | CO <sub>2</sub> e   | Fuel (gallons)  |                           |                   |                               |                          |                                     |                                |                   |
| Aircraft (Non-SACC)                            |  |   |  |   |   |                           |                   |                               |                          |                                     |                                |                   |
| Aircraft (Non-SACC)                            | CO <sub>2</sub> 141,299 Annual Opera                               | CH <sub>4</sub><br>0<br>tional Emissions                    | N₂O<br>4   | CO <sub>2</sub> e<br>142,451  | Fuel (gallons)<br>14,492,216  |                           | Compared          | to Baseline                   |                          |                                     |                                |                   |
| Aircraft (Non-SACC)                            | CO <sub>2</sub>  | CH <sub>4</sub>   | N₂O<br>4   | CO <sub>2</sub> e<br>142,451  | Fuel (gallons)<br>14,492,216  |                           | Compared CO₂e     | to Baseline<br>Fuel (gallons) |                          |                                     |                                |                   |
| Aircraft (Non-SACC)  Aircraft (SACC)           | CO <sub>2</sub> 141,299 Annual Opera                               | CH <sub>4</sub><br>0<br>tional Emissions                    | N <sub>2</sub> O<br>4<br>s (metric tons) f                     | CO <sub>2</sub> e<br>142,451<br>or Phase 2 (Proj                                | Fuel (gallons)<br>14,492,216<br>ject-Related)   |                           |                   |                               |                          |                                     |                                |                   |
| Aircraft (SACC)                                | CO <sub>2</sub> 141,299  Annual Opera CO <sub>2</sub>              | CH <sub>4</sub><br>0<br>tional Emissions<br>CH <sub>4</sub> | N <sub>2</sub> O<br>4<br>6 (metric tons) f<br>N <sub>2</sub> O | CO₂e<br>142,451<br>or Phase 2 (Proj<br>CO₂e                                     | Fuel (gallons)<br>14,492,216<br>ject-Related)<br>Fuel (gallons)                         |                           |                   |                               |                          |                                     |                                |                   |
|  | CO <sub>2</sub> 141,299  Annual Opera CO <sub>2</sub> 73,228       | CH <sub>4</sub> 0 tional Emissions CH <sub>4</sub> 0        | N <sub>2</sub> O<br>4<br>s (metric tons) f<br>N <sub>2</sub> O | CO <sub>2</sub> e<br>142,451<br>or Phase 2 (Proj<br>CO <sub>2</sub> e<br>73,825 | Fuel (gallons)<br>14,492,216<br>ject-Related)<br>Fuel (gallons)<br>7,510,521            |                           |                   |                               |                          |                                     |                                |                   |
| Aircraft (SACC) Aircraft (Non-SACC Taxi/Delay) | CO <sub>2</sub> 141,299  Annual Opera CO <sub>2</sub> 73,228 2,456 | CH <sub>4</sub> 0 tional Emissions CH <sub>4</sub> 0 0      | N <sub>2</sub> O 4 5 (metric tons) f N <sub>2</sub> O 2 0      | CO <sub>2</sub> e 142,451  or Phase 2 (Proj CO <sub>2</sub> e 73,825 2,476      | Fuel (gallons)<br>14,492,216<br>ject-Related)<br>Fuel (gallons)<br>7,510,521<br>251,859 | 7,924,196                 | CO <sub>2</sub> e | Fuel (gallons)                | 10,642,404               |                                     |                                |                   |

|                                | CO <sub>2</sub> | CH₄ | N <sub>2</sub> O | CO₂e    | Fuel (gallons) |  |
|--------------------------------|-----------------|-----|------------------|---------|----------------|--|
| Aircraft (SACC)                | 73,228          | 0   | 2                | 73,825  | 7,510,521      |  |
| Aircraft (Non-SACC Taxi/Delay) | 2,456           | 0   | 0                | 2,476   | 251,859        |  |
| Grand Total Aircraft           | 75,683          | 0   | 2                | 76,300  | 7,762,380      |  |
| APU (SACC)                     | 1,578           | 0   | 0                | 1,592   | 161,815        |  |
| GSE (SACC)                     | -               | -   | -                | -       |                |  |
| Employee Motor Vehicles        | 3,603           | 0   | 0                | 3,622   | 406,608        |  |
| Delivery Trucks                | 2,055           | 0   | 0                | 2,064   | 203,390        |  |
| Emergency Generator            | 494             | 0   | 0                | 494     | 48,662         |  |
| Area Sources                   | 0               | 0   | 0                | 0       |                |  |
| Electrical                     | 15,691          | 1   | 0                | 15,770  |                |  |
| Waste                          | 180             | 11  | 0                | 446     |                |  |
| Water                          | 582             | 7   | 0                | 807     |                |  |
| Grand Total                    | 99,866          | 19  | 3                | 101,096 | 243,548        |  |

| Compared |                |            |
|----------|----------------|------------|
| CO₂e     | Fuel (gallons) |            |
|          |                |            |
|          |                |            |
| 103,019  | 10,480,589     |            |
| 1,592    | 161,815        | 10,642,404 |
| 0        | 0              |            |
| 3,622    | 406,608        |            |
| 2,064    | 203,390        |            |
| 494      | 48,662         |            |
| 0        |                | · ·        |
| 15,770   |                |            |
| 446      |                |            |
| 807      |                |            |
| 127,815  |                |            |
|          |                |            |

Notes:

Aircraft (Non-SACC) are associated with increased taxi times due to the inclusion of SACC operations

Employee motor vehicle and delivery truck emissions based on EMFAC

Area, enregy, waste, ,and water-related emissions based on CalEEMod

Aircraft, APU, and GSE Emission Factors (emission-factors\_mar\_2018\_0.pdf (epa.gov), Emission Factors for Greenhouse Gas Inventories, March 9, 2018
Aircraft fuel usage based on AEDT, APU fuel usage based on Aviation Emissions and Air Quality Handbook, GSE fuel usage based on OFFROAD

Diesel Density 6.943 lb/gal

Jet A Density 6.84 lb/gal

GWP, Intergovernmental Panel on Climate Change, Fourth Assessment

Generator emissions based on USEPA AP-42 Section 3.4

#### **Global Warming Potentials**

| CO <sub>2</sub>  | = | 1   |
|------------------|---|-----|
| CH <sub>4</sub>  | = | 28  |
| N <sub>2</sub> O | = | 265 |

# **Attachment B**

# **Construction and Operational Area/Energy/Waste/Water Source Emissions CalEEMod Output Files**

## Phase 1

- Annual
- Summer
- Winter

## Phase 2

- Annual
- Summer
- Winter

**Recycling Plants Fugitive Dust** 

CalEEMod Version: CalEEMod.2020.4.0 Page 1 of 45 Date: 1/21/2023 7:44 AM

Ontario International Airport South Airport Cargo Center Project - Phase 1 - South Coast Air Basin, Annual

#### EMFAC Off-Model Adjustment Factors for Gasoline Light Duty Vehicle to Account for the SAFE Vehicle Rule Applied

# Ontario International Airport South Airport Cargo Center Project - Phase 1 South Coast Air Basin, Annual

#### 1.0 Project Characteristics

#### 1.1 Land Usage

| Land Uses                        | Size     | Metric   | Lot Acreage | Floor Surface Area | Population |
|----------------------------------|----------|----------|-------------|--------------------|------------|
| General Office Building          | 101.50   | 1000sqft | 1.00        | 101,500.00         | 0          |
| General Office Building          | 7.00     | 1000sqft | 0.00        | 7,000.00           | 0          |
| Unrefrigerated Warehouse-No Rail | 508.68   | 1000sqft | 5.00        | 508,675.00         | 0          |
| Unrefrigerated Warehouse-No Rail | 27.00    | 1000sqft | 0.50        | 27,000.00          | 0          |
| Enclosed Parking with Elevator   | 900.00   | Space    | 4.00        | 271,000.00         | 0          |
| Other Non-Asphalt Surfaces       | 2,047.32 | 1000sqft | 47.00       | 2,047,320.00       | 0          |
| Parking Lot                      | 33.00    | Space    | 0.30        | 15,300.00          | 0          |
| Parking Lot                      | 39.00    | Space    | 5.00        | 122,200.00         | 0          |

#### 1.2 Other Project Characteristics

UrbanizationUrbanWind Speed (m/s)2.2Precipitation Freq (Days)31

Climate Zone 10 Operational Year 2025

Utility Company Southern California Edison

 CO2 Intensity
 390.98
 CH4 Intensity
 0.033
 N20 Intensity
 0.004

 (lb/MWhr)
 (lb/MWhr)
 (lb/MWhr)
 (lb/MWhr)

#### 1.3 User Entered Comments & Non-Default Data

Project Characteristics -

Land Use - Project Description

Construction Phase - Project proponent, May 12, 2022

Off-road Equipment - Project proponent, December 15, 2021

Off-road Equipment - Project proponent, December 15, 2021

#### EMFAC Off-Model Adjustment Factors for Gasoline Light Duty Vehicle to Account for the SAFE Vehicle Rule Applied

Off-road Equipment - Project proponent, December 15, 2021

Trips and VMT - Project Description

Demolition - CHA, November 22, 2021, Updated November 10, 2022

**Grading - Project Description** 

Vehicle Trips - Motor vehicle emissions estimated externally

Energy Use - Calculations due to electrical usage are performed outside of the model and project would not use natural gas.

Construction Off-road Equipment Mitigation - Basic and Enhanced Emission Reduction Measures

**Energy Mitigation -**

| Table Name              | Column Name                  | Default Value | New Value |
|-------------------------|------------------------------|---------------|-----------|
| tblAreaCoating          | Area_Nonresidential_Exterior | 322088        | 335588    |
| tblAreaCoating          | Area_Nonresidential_Interior | 966263        | 1006763   |
| tblAreaCoating          | Area_Parking                 | 147349        | 150510    |
| tblConstDustMitigation  | WaterUnpavedRoadVehicleSpeed | 0             | 15        |
| tblConstEquipMitigation | NumberOfEquipmentMitigated   | 0.00          | 8.00      |
| tblConstEquipMitigation | NumberOfEquipmentMitigated   | 0.00          | 4.00      |
| tblConstEquipMitigation | NumberOfEquipmentMitigated   | 0.00          | 6.00      |
| tblConstEquipMitigation | NumberOfEquipmentMitigated   | 0.00          | 3.00      |
| tblConstEquipMitigation | NumberOfEquipmentMitigated   | 0.00          | 1.00      |
| tblConstEquipMitigation | NumberOfEquipmentMitigated   | 0.00          | 1.00      |
| tblConstEquipMitigation | NumberOfEquipmentMitigated   | 0.00          | 3.00      |
| tblConstEquipMitigation | NumberOfEquipmentMitigated   | 0.00          | 4.00      |
| tblConstEquipMitigation | NumberOfEquipmentMitigated   | 0.00          | 2.00      |
| tblConstEquipMitigation | NumberOfEquipmentMitigated   | 0.00          | 2.00      |
| tblConstEquipMitigation | NumberOfEquipmentMitigated   | 0.00          | 2.00      |
| tblConstEquipMitigation | NumberOfEquipmentMitigated   | 0.00          | 2.00      |

#### EMFAC Off-Model Adjustment Factors for Gasoline Light Duty Vehicle to Account for the SAFE Vehicle Rule Applied

| tblConstEquipMitigation | NumberOfEquipmentMitigated | 0.00      | 2.00         |
|-------------------------|----------------------------|-----------|--------------|
| tblConstEquipMitigation | NumberOfEquipmentMitigated | 0.00      | 4.00         |
| tblConstEquipMitigation | NumberOfEquipmentMitigated | 0.00      | 4.00         |
| tblConstEquipMitigation | NumberOfEquipmentMitigated | 0.00      | 2.00         |
| tblConstEquipMitigation | NumberOfEquipmentMitigated | 0.00      | 8.00         |
| tblConstEquipMitigation | NumberOfEquipmentMitigated | 0.00      | 3.00         |
| tblConstEquipMitigation | Tier                       | No Change | Tier 4 Final |
| tblConstEquipMitigation | Tier                       | No Change | Tier 4 Final |
| tblConstEquipMitigation | Tier                       | No Change | Tier 4 Final |
| tblConstEquipMitigation | Tier                       | No Change | Tier 4 Final |
| tblConstEquipMitigation | Tier                       | No Change | Tier 4 Final |
| tblConstEquipMitigation | Tier                       | No Change | Tier 4 Final |
| tblConstEquipMitigation | Tier                       | No Change | Tier 4 Final |
| tblConstEquipMitigation | Tier                       | No Change | Tier 4 Final |
| tblConstEquipMitigation | Tier                       | No Change | Tier 4 Final |
| tblConstEquipMitigation | Tier                       | No Change | Tier 4 Final |
| tblConstEquipMitigation | Tier                       | No Change | Tier 4 Final |
| tblConstEquipMitigation | Tier                       | No Change | Tier 4 Final |
| tblConstEquipMitigation | Tier                       | No Change | Tier 4 Final |
| tblConstEquipMitigation | Tier                       | No Change | Tier 4 Final |
| tblConstEquipMitigation | Tier                       | No Change | Tier 4 Final |
| tblConstEquipMitigation | Tier                       | No Change | Tier 4 Final |
| tblConstEquipMitigation | Tier                       | No Change | Tier 4 Final |
| tblConstEquipMitigation | Tier                       | No Change | Tier 4 Final |
| tblConstEquipMitigation | Tier                       | No Change | Tier 4 Final |
| tblConstructionPhase    | NumDays                    | 70.00     | 87.00        |
| tblConstructionPhase    | NumDays                    | 40.00     | 122.00       |
| tblConstructionPhase    | NumDays                    | 1,110.00  | 154.00       |
| tblConstructionPhase    | NumDays                    | 1,110.00  | 264.00       |

#### EMFAC Off-Model Adjustment Factors for Gasoline Light Duty Vehicle to Account for the SAFE Vehicle Rule Applied

| tblConstructionPhase | NumDays           | 7F 00      |            |
|----------------------|-------------------|------------|------------|
|                      | Numbays           | 75.00      | 155.00     |
| tblConstructionPhase | NumDays           | 1,110.00   | 208.00     |
| tblEnergyUse         | LightingElect     | 1.75       | 0.00       |
| tblEnergyUse         | LightingElect     | 3.66       | 0.00       |
| tblEnergyUse         | LightingElect     | 0.35       | 0.00       |
| tblEnergyUse         | LightingElect     | 1.17       | 0.00       |
| tblEnergyUse         | NT24E             | 0.19       | 0.00       |
| tblEnergyUse         | NT24E             | 2.79       | 0.00       |
| tblEnergyUse         | NT24E             | 0.82       | 0.00       |
| tblEnergyUse         | NT24NG            | 0.03       | 0.00       |
| tblEnergyUse         | T24E              | 3.50       | 0.00       |
| tblEnergyUse         | T24E              | 2.74       | 0.00       |
| tblEnergyUse         | T24E              | 0.33       | 0.00       |
| tblEnergyUse         | T24NG             | 3.43       | 0.00       |
| tblEnergyUse         | T24NG             | 1.98       | 0.00       |
| tblGrading           | AcresOfGrading    | 122.00     | 62.00      |
| tblGrading           | MaterialImported  | 0.00       | 107,000.00 |
| tblLandUse           | LandUseSquareFeet | 508,680.00 | 508,675.00 |
| tblLandUse           | LandUseSquareFeet | 360,000.00 | 271,000.00 |
| tblLandUse           | LandUseSquareFeet | 13,200.00  | 15,300.00  |
| tblLandUse           | LandUseSquareFeet | 15,600.00  | 122,200.00 |
| tblLandUse           | LotAcreage        | 2.33       | 1.00       |
| tblLandUse           | LotAcreage        | 0.16       | 0.00       |
| tblLandUse           | LotAcreage        | 0.62       | 0.50       |
| tblLandUse           | LotAcreage        | 11.68      | 5.00       |
| tblLandUse           | LotAcreage        | 8.10       | 4.00       |
| tblLandUse           | LotAcreage        | 0.35       | 5.00       |
| tblOffRoadEquipment  | HorsePower        | 158.00     | 450.00     |
| tblOffRoadEquipment  | HorsePower        | 89.00      | 50.00      |

#### EMFAC Off-Model Adjustment Factors for Gasoline Light Duty Vehicle to Account for the SAFE Vehicle Rule Applied

| tblOffRoadEquipment | HorsePower                 | 130.00 | 350.00 |
|---------------------|----------------------------|--------|--------|
| tblOffRoadEquipment | HorsePower                 | 80.00  | 120.00 |
| tblOffRoadEquipment | HorsePower                 | 247.00 | 250.00 |
| tblOffRoadEquipment | HorsePower                 | 97.00  | 120.00 |
| tblOffRoadEquipment | HorsePower                 | 97.00  | 120.00 |
| tblOffRoadEquipment | HorsePower                 | 97.00  | 120.00 |
| tblOffRoadEquipment | HorsePower                 | 46.00  | 10.00  |
| tblOffRoadEquipment | HorsePower                 | 63.00  | 75.00  |
| tblOffRoadEquipment | HorsePower                 | 63.00  | 75.00  |
| tblOffRoadEquipment | HorsePower                 | 158.00 | 425.00 |
| tblOffRoadEquipment | HorsePower                 | 187.00 | 200.00 |
| tblOffRoadEquipment | HorsePower                 | 402.00 | 300.00 |
| tblOffRoadEquipment | HorsePower                 | 172.00 | 425.00 |
| tblOffRoadEquipment | HorsePower                 | 172.00 | 385.00 |
| tblOffRoadEquipment | HorsePower                 | 8.00   | 250.00 |
| tblOffRoadEquipment | HorsePower                 | 84.00  | 200.00 |
| tblOffRoadEquipment | HorsePower                 | 84.00  | 200.00 |
| tblOffRoadEquipment | HorsePower                 | 80.00  | 120.00 |
| tblOffRoadEquipment | HorsePower                 | 65.00  | 225.00 |
| tblOffRoadEquipment | OffRoadEquipmentUnitAmount | 1.00   | 0.00   |
| tblOffRoadEquipment | OffRoadEquipmentUnitAmount | 1.00   | 2.00   |
| tblOffRoadEquipment | OffRoadEquipmentUnitAmount | 1.00   | 2.00   |
| tblOffRoadEquipment | OffRoadEquipmentUnitAmount | 1.00   | 0.00   |
| tblOffRoadEquipment | OffRoadEquipmentUnitAmount | 3.00   | 0.00   |
| tblOffRoadEquipment | OffRoadEquipmentUnitAmount | 3.00   | 0.00   |
| tblOffRoadEquipment | OffRoadEquipmentUnitAmount | 1.00   | 0.00   |
| tblOffRoadEquipment | OffRoadEquipmentUnitAmount | 1.00   | 0.00   |
| tblOffRoadEquipment | OffRoadEquipmentUnitAmount | 3.00   | 2.00   |
| tblOffRoadEquipment | OffRoadEquipmentUnitAmount | 3.00   | 2.00   |

#### EMFAC Off-Model Adjustment Factors for Gasoline Light Duty Vehicle to Account for the SAFE Vehicle Rule Applied

| tblOffRoadEquipment | OffRoadEquipmentUnitAmount | 3.00           | 2.00           |
|---------------------|----------------------------|----------------|----------------|
| tblOffRoadEquipment | OffRoadEquipmentUnitAmount | 3.00           | 1.00           |
| tblOffRoadEquipment | OffRoadEquipmentUnitAmount | 4.00           | 0.00           |
| tblOffRoadEquipment | OffRoadEquipmentUnitAmount | 1.00           | 0.00           |
| tblOffRoadEquipment | OffRoadEquipmentUnitAmount | 1.00           | 2.00           |
| tblOffRoadEquipment | UsageHours                 | 7.00           | 8.00           |
| tblOffRoadEquipment | UsageHours                 | 7.00           | 8.00           |
| tblOffRoadEquipment | UsageHours                 | 7.00           | 8.00           |
| tblSolidWaste       | SolidWasteGenerationRate   | 503.54         | 528.91         |
| tblTripsAndVMT      | VendorTripNumber           | 508.00         | 17.00          |
| tblTripsAndVMT      | VendorTripNumber           | 508.00         | 100.00         |
| tblTripsAndVMT      | VendorTripNumber           | 508.00         | 100.00         |
| tblTripsAndVMT      | WorkerTripNumber           | 25.00          | 20.00          |
| tblTripsAndVMT      | WorkerTripNumber           | 1,291.00       | 43.00          |
| tblTripsAndVMT      | WorkerTripNumber           | 1,291.00       | 240.00         |
| tblTripsAndVMT      | WorkerTripNumber           | 1,291.00       | 240.00         |
| tblVehicleTrips     | ST_TR                      | 2.21           | 0.00           |
| tblVehicleTrips     | ST_TR                      | 1.74           | 0.00           |
| tblVehicleTrips     | SU_TR                      | 0.70           | 0.00           |
| tblVehicleTrips     | SU_TR                      | 1.74           | 0.00           |
| tblVehicleTrips     | WD_TR                      | 9.74           | 0.00           |
| tblVehicleTrips     | WD_TR                      | 1.74           | 0.00           |
| tblWater            | IndoorWaterUseRate         | 123,876,000.00 | 130,117,437.50 |

# 2.0 Emissions Summary

CalEEMod Version: CalEEMod.2020.4.0 Page 7 of 45 Date: 1/21/2023 7:44 AM

#### Ontario International Airport South Airport Cargo Center Project - Phase 1 - South Coast Air Basin, Annual

#### EMFAC Off-Model Adjustment Factors for Gasoline Light Duty Vehicle to Account for the SAFE Vehicle Rule Applied

#### 2.1 Overall Construction

#### **Unmitigated Construction**

|         | ROG    | NOx    | СО     | SO2    | Fugitive<br>PM10 | Exhaust<br>PM10 | PM10<br>Total | Fugitive<br>PM2.5 | Exhaust<br>PM2.5 | PM2.5<br>Total | Bio- CO2 | NBio- CO2      | Total CO2      | CH4    | N2O    | CO2e           |
|---------|--------|--------|--------|--------|------------------|-----------------|---------------|-------------------|------------------|----------------|----------|----------------|----------------|--------|--------|----------------|
| Year    |        |        |        |        | ton              | s/yr            |               |                   |                  |                |          |                | MT             | /yr    |        |                |
| 2023    | 0.7703 | 7.6488 | 6.5127 | 0.0235 | 1.2055           | 0.2740          | 1.4796        | 0.5141            | 0.2539           | 0.7680         | 0.0000   | 2,125.300<br>7 | 2,125.300<br>7 | 0.4579 | 0.0829 | 2,161.449<br>7 |
| 2024    | 0.6286 | 5.3055 | 6.7986 | 0.0189 | 0.6502           | 0.1794          | 0.8296        | 0.1755            | 0.1673           | 0.3428         | 0.0000   | 1,712.746<br>5 | 1,712.746<br>5 | 0.2731 | 0.0598 | 1,737.381<br>2 |
| Maximum | 0.7703 | 7.6488 | 6.7986 | 0.0235 | 1.2055           | 0.2740          | 1.4796        | 0.5141            | 0.2539           | 0.7680         | 0.0000   | 2,125.300<br>7 | 2,125.300<br>7 | 0.4579 | 0.0829 | 2,161.449<br>7 |

#### **Mitigated Construction**

|         | ROG    | NOx    | СО     | SO2    | Fugitive<br>PM10 | Exhaust<br>PM10 | PM10<br>Total | Fugitive<br>PM2.5 | Exhaust<br>PM2.5 | PM2.5<br>Total | Bio- CO2 | NBio- CO2      | Total CO2      | CH4    | N2O    | CO2e           |
|---------|--------|--------|--------|--------|------------------|-----------------|---------------|-------------------|------------------|----------------|----------|----------------|----------------|--------|--------|----------------|
| Year    |        |        |        |        | ton              | s/yr            |               |                   |                  |                |          |                | MT             | /yr    |        |                |
| 2023    | 0.2760 | 2.0863 | 9.2497 | 0.0235 | 0.6758           | 0.0353          | 0.7111        | 0.2563            | 0.0349           | 0.2911         | 0.0000   | 2,125.298<br>9 | 2,125.298<br>9 | 0.4579 | 0.0829 | 2,161.447<br>9 |
| 2024    | 0.2983 | 1.6273 | 8.0722 | 0.0189 | 0.6502           | 0.0240          | 0.6742        | 0.1755            | 0.0236           | 0.1991         | 0.0000   | 1,712.745<br>3 | 1,712.745<br>3 | 0.2731 | 0.0598 | 1,737.380<br>1 |
| Maximum | 0.2983 | 2.0863 | 9.2497 | 0.0235 | 0.6758           | 0.0353          | 0.7111        | 0.2563            | 0.0349           | 0.2911         | 0.0000   | 2,125.298<br>9 | 2,125.298<br>9 | 0.4579 | 0.0829 | 2,161.447<br>9 |

#### EMFAC Off-Model Adjustment Factors for Gasoline Light Duty Vehicle to Account for the SAFE Vehicle Rule Applied

|                      | ROG   | NOx   | СО     | SO2  | Fugitive<br>PM10 | Exhaust<br>PM10 | PM10<br>Total | Fugitive<br>PM2.5 | Exhaust<br>PM2.5 | PM2.5<br>Total | Bio- CO2 | NBio-CO2 | Total CO2 | CH4  | N20  | CO2e |
|----------------------|-------|-------|--------|------|------------------|-----------------|---------------|-------------------|------------------|----------------|----------|----------|-----------|------|------|------|
| Percent<br>Reduction | 58.94 | 71.33 | -30.13 | 0.00 | 28.54            | 86.94           | 40.01         | 37.39             | 86.14            | 55.87          | 0.00     | 0.00     | 0.00      | 0.00 | 0.00 | 0.00 |

| Quarter | Start Date | End Date   | Maximum Unmitigated ROG + NOX (tons/quarter) | Maximum Mitigated ROG + NOX (tons/quarter) |
|---------|------------|------------|--|--|
| 1       | 3-1-2023   | 5-31-2023  | 1.7469                                       | 0.3449                                     |
| 2       | 6-1-2023   | 8-31-2023  | 2.5996                                       | 0.8207                                     |
| 3       | 9-1-2023   | 11-30-2023 | 3.1868                                       | 0.9812                                     |
| 4       | 12-1-2023  | 2-29-2024  | 2.3143                                       | 0.5239                                     |
| 5       | 3-1-2024   | 5-31-2024  | 2.2669                                       | 0.6560                                     |
| 6       | 6-1-2024   | 8-31-2024  | 1.5995                                       | 0.5740                                     |
| 7       | 9-1-2024   | 9-30-2024  | 0.1753                                       | 0.0897                                     |
|         |            | Highest    | 3.1868                                       | 0.9812                                     |

#### EMFAC Off-Model Adjustment Factors for Gasoline Light Duty Vehicle to Account for the SAFE Vehicle Rule Applied

### 2.2 Overall Operational

#### **Unmitigated Operational**

|          | ROG       | NOx             | CO     | SO2    | Fugitive<br>PM10 | Exhaust<br>PM10 | PM10<br>Total   | Fugitive<br>PM2.5 | Exhaust<br>PM2.5 | PM2.5<br>Total  | Bio- CO2 | NBio- CO2 | Total CO2 | CH4             | N2O    | CO2e     |
|----------|-----------|-----------------|--------|--------|------------------|-----------------|-----------------|-------------------|------------------|-----------------|----------|-----------|-----------|-----------------|--------|----------|
| Category |           |                 |        |        | ton              | s/yr            |                 |                   |                  |                 |          |           | МТ        | /yr             |        |          |
| Area     | 2.8367    | 4.2000e-<br>004 | 0.0466 | 0.0000 |                  | 1.7000e-<br>004 | 1.7000e-<br>004 | <br>              | 1.7000e-<br>004  | 1.7000e-<br>004 | 0.0000   | 0.0909    | 0.0909    | 2.4000e-<br>004 | 0.0000 | 0.0968   |
| Energy   | 0.0000    | 0.0000          | 0.0000 | 0.0000 |                  | 0.0000          | 0.0000          |                   | 0.0000           | 0.0000          | 0.0000   | 0.0000    | 0.0000    | 0.0000          | 0.0000 | 0.0000   |
| Mobile   | 0.0000    | 0.0000          | 0.0000 | 0.0000 | 0.0000           | 0.0000          | 0.0000          | 0.0000            | 0.0000           | 0.0000          | 0.0000   | 0.0000    | 0.0000    | 0.0000          | 0.0000 | 0.0000   |
| Waste    | <br>      |                 |        |        |                  | 0.0000          | 0.0000          | <br> <br> <br>    | 0.0000           | 0.0000          | 127.8478 | 0.0000    | 127.8478  | 7.5556          | 0.0000 | 316.7374 |
| Water    | <br> <br> |                 |        |        |                  | 0.0000          | 0.0000          |                   | 0.0000           | 0.0000          | 47.3982  | 368.2882  | 415.6864  | 4.8993          | 0.1187 | 573.5477 |
| Total    | 2.8367    | 4.2000e-<br>004 | 0.0466 | 0.0000 | 0.0000           | 1.7000e-<br>004 | 1.7000e-<br>004 | 0.0000            | 1.7000e-<br>004  | 1.7000e-<br>004 | 175.2460 | 368.3791  | 543.6251  | 12.4552         | 0.1187 | 890.3820 |

CalEEMod Version: CalEEMod.2020.4.0 Page 10 of 45 Date: 1/21/2023 7:44 AM

#### Ontario International Airport South Airport Cargo Center Project - Phase 1 - South Coast Air Basin, Annual

#### EMFAC Off-Model Adjustment Factors for Gasoline Light Duty Vehicle to Account for the SAFE Vehicle Rule Applied

#### 2.2 Overall Operational

#### **Mitigated Operational**

|          | ROG                 | NOx             | СО     | SO2    | Fugitive<br>PM10 | Exhaust<br>PM10 | PM10<br>Total   | Fugitive<br>PM2.5 | Exhaust<br>PM2.5 | PM2.5<br>Total  | Bio- CO2 | NBio- CO2 | Total CO2 | CH4             | N2O    | CO2e     |
|----------|---------------------|-----------------|--------|--------|------------------|-----------------|-----------------|-------------------|------------------|-----------------|----------|-----------|-----------|-----------------|--------|----------|
| Category |                     |                 |        |        | ton              | s/yr            |                 |                   |                  |                 |          |           | MT        | /yr             |        |          |
| Area     | 2.8367              | 4.2000e-<br>004 | 0.0466 | 0.0000 |                  | 1.7000e-<br>004 | 1.7000e-<br>004 |                   | 1.7000e-<br>004  | 1.7000e-<br>004 | 0.0000   | 0.0909    | 0.0909    | 2.4000e-<br>004 | 0.0000 | 0.0968   |
| Energy   | 0.0000              | 0.0000          | 0.0000 | 0.0000 |                  | 0.0000          | 0.0000          |                   | 0.0000           | 0.0000          | 0.0000   | 0.0000    | 0.0000    | 0.0000          | 0.0000 | 0.0000   |
| Mobile   | 0.0000              | 0.0000          | 0.0000 | 0.0000 | 0.0000           | 0.0000          | 0.0000          | 0.0000            | 0.0000           | 0.0000          | 0.0000   | 0.0000    | 0.0000    | 0.0000          | 0.0000 | 0.0000   |
| Waste    | *                   |                 |        |        |                  | 0.0000          | 0.0000          |                   | 0.0000           | 0.0000          | 127.8478 | 0.0000    | 127.8478  | 7.5556          | 0.0000 | 316.7374 |
| Water    | <br> <br> <br> <br> |                 |        |        |                  | 0.0000          | 0.0000          |                   | 0.0000           | 0.0000          | 47.3982  | 368.2882  | 415.6864  | 4.8993          | 0.1187 | 573.5477 |
| Total    | 2.8367              | 4.2000e-<br>004 | 0.0466 | 0.0000 | 0.0000           | 1.7000e-<br>004 | 1.7000e-<br>004 | 0.0000            | 1.7000e-<br>004  | 1.7000e-<br>004 | 175.2460 | 368.3791  | 543.6251  | 12.4552         | 0.1187 | 890.3820 |

|                      | ROG  | NOx  | СО   | SO2  | Fugitive<br>PM10 | Exhaust<br>PM10 | PM10<br>Total | Fugitive<br>PM2.5 | Exhaust<br>PM2.5 | PM2.5<br>Total | Bio- CO2 | NBio-CO2 | Total CO2 | CH4  | N20  | CO2e |
|----------------------|------|------|------|------|------------------|-----------------|---------------|-------------------|------------------|----------------|----------|----------|-----------|------|------|------|
| Percent<br>Reduction | 0.00 | 0.00 | 0.00 | 0.00 | 0.00             | 0.00            | 0.00          | 0.00              | 0.00             | 0.00           | 0.00     | 0.00     | 0.00      | 0.00 | 0.00 | 0.00 |

### 3.0 Construction Detail

#### **Construction Phase**

| Phase<br>Number | Phase Name          | Phase Type            | Start Date | End Date   | Num Days<br>Week | Num Days | Phase Description |
|-----------------|---------------------|-----------------------|------------|------------|------------------|----------|-------------------|
| 1               | Demolition          | Demolition            | 3/1/2023   | 6/29/2023  | 5                | 87       |                   |
| 2               | Site Preparation    | Site Preparation      | 5/26/2023  | 11/13/2023 | 5                | 122      |                   |
| 3               | Garage Construction | Building Construction | 7/3/2023   | 2/1/2024   | 5                | 154      |                   |

#### EMFAC Off-Model Adjustment Factors for Gasoline Light Duty Vehicle to Account for the SAFE Vehicle Rule Applied

| 4 | Building Construction | Building Construction | 9/1/2023   | 9/4/2024   | 5 | 264 |  |
|---|-----------------------|-----------------------|------------|------------|---|-----|--|
| 5 | Apron Paving          | Paving                | 11/15/2023 | 6/18/2024  | 5 | 155 |  |
| 6 | MHE Installation      | Building Construction | 3/15/2024  | 12/31/2024 | 5 | 208 |  |

Acres of Grading (Site Preparation Phase): 62

Acres of Grading (Grading Phase): 0

Acres of Paving: 56.3

Residential Indoor: 0; Residential Outdoor: 0; Non-Residential Indoor: 0; Non-Residential Outdoor: 0; Striped Parking Area: 0 (Architectural

Coating - sqft)

#### **OffRoad Equipment**

| Phase Name          | Offroad Equipment Type            | Amount | Usage Hours | Horse Power | Load Factor |
|---------------------|-----------------------------------|--------|-------------|-------------|-------------|
| Demolition          | Concrete/Industrial Saws          | 0      | 8.00        | 81          | 0.73        |
| Demolition          | Excavators                        | 3      | 8.00        | 450         | 0.38        |
| Demolition          | Other Construction Equipment      | 3      | 8.00        | 425         | 0.42        |
| Demolition          | Other Material Handling Equipment | 1      | 8.00        | 168         | 0.40        |
| Demolition          | Other Material Handling Equipment | 1      | 8.00        | 168         | 0.40        |
| Demolition          | Rubber Tired Dozers               | 2      | 8.00        | 247         | 0.40        |
| Site Preparation    | Excavators                        | 3      | 8.00        | 425         | 0.38        |
| Site Preparation    | Off-Highway Trucks                | 3      | 8.00        | 300         | 0.38        |
| Site Preparation    | Plate Compactors                  | 2      | 8.00        | 250         | 0.43        |
| Site Preparation    | Rollers                           | 2      | 8.00        | 120         | 0.38        |
| Site Preparation    | Rubber Tired Dozers               | 2      | 8.00        | 250         | 0.40        |
| Site Preparation    | Skid Steer Loaders                | 2      | 8.00        | 225         | 0.37        |
| Site Preparation    | Tractors/Loaders/Backhoes         | 0      | 8.00        | 97          | 0.37        |
| Garage Construction | Cranes                            | 2      | 7.00        | 231         | 0.29        |
| Garage Construction | Forklifts                         | 0      | 8.00        | 89          | 0.20        |
| Garage Construction | Generator Sets                    | 0      | 8.00        | 84          | 0.74        |
| Garage Construction | Pumps                             | 1      | 8.00        | 200         | 0.74        |

CalEEMod Version: CalEEMod.2020.4.0 Page 12 of 45 Date: 1/21/2023 7:44 AM

#### Ontario International Airport South Airport Cargo Center Project - Phase 1 - South Coast Air Basin, Annual

#### EMFAC Off-Model Adjustment Factors for Gasoline Light Duty Vehicle to Account for the SAFE Vehicle Rule Applied

| Garage Construction   | Tractors/Loaders/Backhoes    | 2 | 8.00 | 120 | 0.37 |
|-----------------------|------------------------------|---|------|-----|------|
| Garage Construction   | Welders                      | 0 | 8.00 | 46  | 0.45 |
| Building Construction | Aerial Lifts                 | 5 | 8.00 | 75  | 0.31 |
| Building Construction | Cranes                       | 2 | 7.00 | 231 | 0.29 |
| Building Construction | Forklifts                    | 0 | 8.00 | 89  | 0.20 |
| Building Construction | Generator Sets               | 1 | 8.00 | 84  | 0.74 |
| Building Construction | Pumps                        | 1 | 8.00 | 200 | 0.74 |
| Building Construction | Tractors/Loaders/Backhoes    | 3 | 7.00 | 97  | 0.37 |
| Building Construction | Tractors/Loaders/Backhoes    | 2 | 8.00 | 120 | 0.37 |
| Building Construction | Welders                      | 1 | 8.00 | 46  | 0.45 |
| Apron Paving          | Graders                      | 1 | 8.00 | 200 | 0.41 |
| Apron Paving          | Other Construction Equipment | 1 | 8.00 | 385 | 0.42 |
| Apron Paving          | Pavers                       | 2 | 8.00 | 350 | 0.42 |
| Apron Paving          | Paving Equipment             | 2 | 8.00 | 132 | 0.36 |
| Apron Paving          | Rollers                      | 2 | 8.00 | 120 | 0.38 |
| MHE Installation      | Aerial Lifts                 | 3 | 8.00 | 75  | 0.31 |
| MHE Installation      | Cranes                       | 0 | 7.00 | 231 | 0.29 |
| MHE Installation      | Forklifts                    | 3 | 8.00 | 50  | 0.20 |
| MHE Installation      | Generator Sets               | 0 | 8.00 | 84  | 0.74 |
| MHE Installation      | Tractors/Loaders/Backhoes    | 1 | 8.00 | 120 | 0.37 |
| MHE Installation      | Welders                      | 2 | 8.00 | 10  | 0.45 |
|                       |                              |   |      |     |      |

#### **Trips and VMT**

| Phase Name          | Offroad Equipment<br>Count | Worker Trip<br>Number | Vendor Trip<br>Number | Hauling Trip<br>Number | Worker Trip<br>Length | Vendor Trip<br>Length | Hauling Trip<br>Length | Worker Vehicle<br>Class | Vendor<br>Vehicle Class | Hauling<br>Vehicle Class |
|---------------------|----------------------------|-----------------------|-----------------------|------------------------|-----------------------|-----------------------|------------------------|-------------------------|-------------------------|--------------------------|
| Demolition          | 10                         | 20.00                 | 0.00                  | 876.00                 | 14.70                 | 6.90                  | 20.00                  | LD_Mix                  | HDT_Mix                 | HHDT                     |
| Site Preparation    | 14                         | 35.00                 | 0.00                  | 13,375.00              | 14.70                 | 6.90                  | 20.00                  | LD_Mix                  | HDT_Mix                 | HHDT                     |
| Garage Construction | 5                          | 43.00                 | 17.00                 | 0.00                   | 14.70                 | 6.90                  | 20.00                  | LD_Mix                  | HDT_Mix                 | HHDT                     |

#### EMFAC Off-Model Adjustment Factors for Gasoline Light Duty Vehicle to Account for the SAFE Vehicle Rule Applied

| Building Construction | 15 | 240.00 | 100.00 | 0.00 | 14.70 | 6.90 | 20.00 LD_Mix | HDT_Mix | HHDT |
|-----------------------|----|--------|--------|------|-------|------|--------------|---------|------|
| Apron Paving          | 8  | 20.00  | 0.00   | 0.00 | 14.70 | 6.90 | 20.00 LD_Mix | HDT_Mix | HHDT |
| MHE Installation      | 9  | 240.00 | 100.00 | 0.00 | 14.70 | 6.90 | 20.00 LD_Mix | HDT_Mix | HHDT |

#### **3.1 Mitigation Measures Construction**

Use Cleaner Engines for Construction Equipment

Water Exposed Area

Reduce Vehicle Speed on Unpaved Roads

#### 3.2 **Demolition - 2023**

|               | ROG    | NOx    | СО     | SO2             | Fugitive<br>PM10 | Exhaust<br>PM10 | PM10<br>Total | Fugitive<br>PM2.5 | Exhaust<br>PM2.5 | PM2.5<br>Total | Bio- CO2 | NBio- CO2 | Total CO2 | CH4    | N2O    | CO2e     |
|---------------|--------|--------|--------|-----------------|------------------|-----------------|---------------|-------------------|------------------|----------------|----------|-----------|-----------|--------|--------|----------|
| Category      |        |        |        |                 | ton              | s/yr            |               |                   |                  |                |          |           | MT        | /yr    |        |          |
| Fugitive Dust |        |        |        |                 | 0.0947           | 0.0000          | 0.0947        | 0.0143            | 0.0000           | 0.0143         | 0.0000   | 0.0000    | 0.0000    | 0.0000 | 0.0000 | 0.0000   |
| Off-Road      | 0.2041 | 1.8985 | 1.5843 | 5.1800e-<br>003 |                  | 0.0780          | 0.0780        |                   | 0.0717           | 0.0717         | 0.0000   | 454.6945  | 454.6945  | 0.1471 | 0.0000 | 458.3709 |
| Total         | 0.2041 | 1.8985 | 1.5843 | 5.1800e-<br>003 | 0.0947           | 0.0780          | 0.1727        | 0.0143            | 0.0717           | 0.0861         | 0.0000   | 454.6945  | 454.6945  | 0.1471 | 0.0000 | 458.3709 |

CalEEMod Version: CalEEMod.2020.4.0 Page 14 of 45 Date: 1/21/2023 7:44 AM

#### Ontario International Airport South Airport Cargo Center Project - Phase 1 - South Coast Air Basin, Annual

#### EMFAC Off-Model Adjustment Factors for Gasoline Light Duty Vehicle to Account for the SAFE Vehicle Rule Applied

## 3.2 Demolition - 2023

#### **Unmitigated Construction Off-Site**

|          | ROG             | NOx             | CO     | SO2             | Fugitive<br>PM10 | Exhaust<br>PM10 | PM10<br>Total   | Fugitive<br>PM2.5 | Exhaust<br>PM2.5 | PM2.5<br>Total  | Bio- CO2 | NBio- CO2 | Total CO2 | CH4             | N2O             | CO2e    |
|----------|-----------------|-----------------|--------|-----------------|------------------|-----------------|-----------------|-------------------|------------------|-----------------|----------|-----------|-----------|-----------------|-----------------|---------|
| Category |                 |                 |        |                 | ton              | s/yr            |                 |                   |                  |                 |          |           | MT        | /yr             |                 |         |
| Hauling  | 9.0000e-<br>004 | 0.0568          | 0.0151 | 2.5000e-<br>004 | 7.5400e-<br>003  | 3.8000e-<br>004 | 7.9100e-<br>003 | 2.0700e-<br>003   | 3.6000e-<br>004  | 2.4300e-<br>003 | 0.0000   | 25.2199   | 25.2199   | 1.5500e-<br>003 | 4.0100e-<br>003 | 26.4540 |
| Vendor   | 0.0000          | 0.0000          | 0.0000 | 0.0000          | 0.0000           | 0.0000          | 0.0000          | 0.0000            | 0.0000           | 0.0000          | 0.0000   | 0.0000    | 0.0000    | 0.0000          | 0.0000          | 0.0000  |
| Worker   | 2.7000e-<br>003 | 2.0800e-<br>003 | 0.0284 | 8.0000e-<br>005 | 9.5500e-<br>003  | 5.0000e-<br>005 | 9.6000e-<br>003 | 2.5300e-<br>003   | 5.0000e-<br>005  | 2.5900e-<br>003 | 0.0000   | 7.5628    | 7.5628    | 1.9000e-<br>004 | 1.9000e-<br>004 | 7.6249  |
| Total    | 3.6000e-<br>003 | 0.0589          | 0.0436 | 3.3000e-<br>004 | 0.0171           | 4.3000e-<br>004 | 0.0175          | 4.6000e-<br>003   | 4.1000e-<br>004  | 5.0200e-<br>003 | 0.0000   | 32.7828   | 32.7828   | 1.7400e-<br>003 | 4.2000e-<br>003 | 34.0789 |

|               | ROG    | NOx    | CO     | SO2             | Fugitive<br>PM10 | Exhaust<br>PM10 | PM10<br>Total   | Fugitive<br>PM2.5 | Exhaust<br>PM2.5 | PM2.5<br>Total  | Bio- CO2 | NBio- CO2 | Total CO2 | CH4    | N2O    | CO2e     |
|---------------|--------|--------|--------|-----------------|------------------|-----------------|-----------------|-------------------|------------------|-----------------|----------|-----------|-----------|--------|--------|----------|
| Category      |        |        |        |                 | ton              | s/yr            |                 |                   |                  |                 |          |           | MT        | /yr    |        |          |
| Fugitive Dust |        |        | <br>   |                 | 0.0370           | 0.0000          | 0.0370          | 5.5900e-<br>003   | 0.0000           | 5.5900e-<br>003 | 0.0000   | 0.0000    | 0.0000    | 0.0000 | 0.0000 | 0.0000   |
| Off-Road      | 0.0636 | 0.2754 | 2.4848 | 5.1800e-<br>003 |                  | 8.4700e-<br>003 | 8.4700e-<br>003 |                   | 8.4700e-<br>003  | 8.4700e-<br>003 | 0.0000   | 454.6939  | 454.6939  | 0.1471 | 0.0000 | 458.3704 |
| Total         | 0.0636 | 0.2754 | 2.4848 | 5.1800e-<br>003 | 0.0370           | 8.4700e-<br>003 | 0.0454          | 5.5900e-<br>003   | 8.4700e-<br>003  | 0.0141          | 0.0000   | 454.6939  | 454.6939  | 0.1471 | 0.0000 | 458.3704 |

CalEEMod Version: CalEEMod.2020.4.0 Page 15 of 45 Date: 1/21/2023 7:44 AM

#### Ontario International Airport South Airport Cargo Center Project - Phase 1 - South Coast Air Basin, Annual

#### EMFAC Off-Model Adjustment Factors for Gasoline Light Duty Vehicle to Account for the SAFE Vehicle Rule Applied

3.2 Demolition - 2023

#### **Mitigated Construction Off-Site**

|          | ROG             | NOx             | CO     | SO2             | Fugitive<br>PM10 | Exhaust<br>PM10 | PM10<br>Total   | Fugitive<br>PM2.5 | Exhaust<br>PM2.5 | PM2.5<br>Total  | Bio- CO2 | NBio- CO2 | Total CO2 | CH4             | N2O             | CO2e    |
|----------|-----------------|-----------------|--------|-----------------|------------------|-----------------|-----------------|-------------------|------------------|-----------------|----------|-----------|-----------|-----------------|-----------------|---------|
| Category |                 |                 |        |                 | ton              | s/yr            |                 |                   |                  |                 |          |           | MT        | ⁻/yr            |                 |         |
| Hauling  | 9.0000e-<br>004 | 0.0568          | 0.0151 | 2.5000e-<br>004 | 7.5400e-<br>003  | 3.8000e-<br>004 | 7.9100e-<br>003 | 2.0700e-<br>003   | 3.6000e-<br>004  | 2.4300e-<br>003 | 0.0000   | 25.2199   | 25.2199   | 1.5500e-<br>003 | 4.0100e-<br>003 | 26.4540 |
| Vendor   | 0.0000          | 0.0000          | 0.0000 | 0.0000          | 0.0000           | 0.0000          | 0.0000          | 0.0000            | 0.0000           | 0.0000          | 0.0000   | 0.0000    | 0.0000    | 0.0000          | 0.0000          | 0.0000  |
| Worker   | 2.7000e-<br>003 | 2.0800e-<br>003 | 0.0284 | 8.0000e-<br>005 | 9.5500e-<br>003  | 5.0000e-<br>005 | 9.6000e-<br>003 | 2.5300e-<br>003   | 5.0000e-<br>005  | 2.5900e-<br>003 | 0.0000   | 7.5628    | 7.5628    | 1.9000e-<br>004 | 1.9000e-<br>004 | 7.6249  |
| Total    | 3.6000e-<br>003 | 0.0589          | 0.0436 | 3.3000e-<br>004 | 0.0171           | 4.3000e-<br>004 | 0.0175          | 4.6000e-<br>003   | 4.1000e-<br>004  | 5.0200e-<br>003 | 0.0000   | 32.7828   | 32.7828   | 1.7400e-<br>003 | 4.2000e-<br>003 | 34.0789 |

#### 3.3 Site Preparation - 2023

|               | ROG    | NOx    | CO     | SO2             | Fugitive<br>PM10 | Exhaust<br>PM10 | PM10<br>Total | Fugitive<br>PM2.5 | Exhaust<br>PM2.5 | PM2.5<br>Total | Bio- CO2 | NBio- CO2 | Total CO2 | CH4    | N2O    | CO2e     |
|---------------|--------|--------|--------|-----------------|------------------|-----------------|---------------|-------------------|------------------|----------------|----------|-----------|-----------|--------|--------|----------|
| Category      |        |        |        |                 | ton              | s/yr            |               |                   |                  |                |          |           | MT        | /yr    |        |          |
| Fugitive Dust |        |        |        |                 | 0.7736           | 0.0000          | 0.7736        | 0.4083            | 0.0000           | 0.4083         | 0.0000   | 0.0000    | 0.0000    | 0.0000 | 0.0000 | 0.0000   |
| Off-Road      | 0.2451 | 2.1275 | 1.7194 | 5.8700e-<br>003 |                  | 0.0892          | 0.0892        |                   | 0.0821           | 0.0821         | 0.0000   | 515.5918  | 515.5918  | 0.1668 | 0.0000 | 519.7607 |
| Total         | 0.2451 | 2.1275 | 1.7194 | 5.8700e-<br>003 | 0.7736           | 0.0892          | 0.8628        | 0.4083            | 0.0821           | 0.4904         | 0.0000   | 515.5918  | 515.5918  | 0.1668 | 0.0000 | 519.7607 |

CalEEMod Version: CalEEMod.2020.4.0 Page 16 of 45 Date: 1/21/2023 7:44 AM

#### Ontario International Airport South Airport Cargo Center Project - Phase 1 - South Coast Air Basin, Annual

#### EMFAC Off-Model Adjustment Factors for Gasoline Light Duty Vehicle to Account for the SAFE Vehicle Rule Applied

## 3.3 Site Preparation - 2023

#### **Unmitigated Construction Off-Site**

|          | ROG             | NOx             | CO     | SO2             | Fugitive<br>PM10 | Exhaust<br>PM10 | PM10<br>Total | Fugitive<br>PM2.5 | Exhaust<br>PM2.5 | PM2.5<br>Total  | Bio- CO2 | NBio- CO2 | Total CO2 | CH4             | N2O             | CO2e     |
|----------|-----------------|-----------------|--------|-----------------|------------------|-----------------|---------------|-------------------|------------------|-----------------|----------|-----------|-----------|-----------------|-----------------|----------|
| Category |                 |                 |        |                 | ton              | s/yr            |               |                   |                  |                 |          |           | MT        | /yr             |                 |          |
| Hauling  | 0.0137          | 0.8675          | 0.2311 | 3.8400e-<br>003 | 0.1151           | 5.7800e-<br>003 | 0.1208        | 0.0316            | 5.5300e-<br>003  | 0.0371          | 0.0000   | 385.0643  | 385.0643  | 0.0236          | 0.0613          | 403.9064 |
| Vendor   | 0.0000          | 0.0000          | 0.0000 | 0.0000          | 0.0000           | 0.0000          | 0.0000        | 0.0000            | 0.0000           | 0.0000          | 0.0000   | 0.0000    | 0.0000    | 0.0000          | 0.0000          | 0.0000   |
| Worker   | 6.6400e-<br>003 | 5.1100e-<br>003 | 0.0698 | 2.0000e-<br>004 | 0.0234           | 1.3000e-<br>004 | 0.0236        | 6.2200e-<br>003   | 1.2000e-<br>004  | 6.3400e-<br>003 | 0.0000   | 18.5594   | 18.5594   | 4.7000e-<br>004 | 4.7000e-<br>004 | 18.7116  |
| Total    | 0.0204          | 0.8726          | 0.3009 | 4.0400e-<br>003 | 0.1385           | 5.9100e-<br>003 | 0.1444        | 0.0378            | 5.6500e-<br>003  | 0.0435          | 0.0000   | 403.6237  | 403.6237  | 0.0241          | 0.0617          | 422.6180 |

|               | ROG    | NOx    | CO     | SO2             | Fugitive<br>PM10 | Exhaust<br>PM10 | PM10<br>Total   | Fugitive<br>PM2.5 | Exhaust<br>PM2.5 | PM2.5<br>Total  | Bio- CO2 | NBio- CO2 | Total CO2 | CH4    | N2O    | CO2e     |
|---------------|--------|--------|--------|-----------------|------------------|-----------------|-----------------|-------------------|------------------|-----------------|----------|-----------|-----------|--------|--------|----------|
| Category      |        |        |        |                 | ton              | s/yr            |                 |                   |                  |                 |          |           | MT        | √yr    |        |          |
| Fugitive Dust |        |        |        |                 | 0.3017           | 0.0000          | 0.3017          | 0.1592            | 0.0000           | 0.1592          | 0.0000   | 0.0000    | 0.0000    | 0.0000 | 0.0000 | 0.0000   |
| Off-Road      | 0.0722 | 0.3127 | 2.7926 | 5.8700e-<br>003 |                  | 9.6200e-<br>003 | 9.6200e-<br>003 |                   | 9.6200e-<br>003  | 9.6200e-<br>003 | 0.0000   | 515.5912  | 515.5912  | 0.1668 | 0.0000 | 519.7601 |
| Total         | 0.0722 | 0.3127 | 2.7926 | 5.8700e-<br>003 | 0.3017           | 9.6200e-<br>003 | 0.3113          | 0.1592            | 9.6200e-<br>003  | 0.1689          | 0.0000   | 515.5912  | 515.5912  | 0.1668 | 0.0000 | 519.7601 |

CalEEMod Version: CalEEMod.2020.4.0 Page 17 of 45 Date: 1/21/2023 7:44 AM

#### Ontario International Airport South Airport Cargo Center Project - Phase 1 - South Coast Air Basin, Annual

#### EMFAC Off-Model Adjustment Factors for Gasoline Light Duty Vehicle to Account for the SAFE Vehicle Rule Applied

## 3.3 Site Preparation - 2023

**Mitigated Construction Off-Site** 

|          | ROG             | NOx             | СО     | SO2             | Fugitive<br>PM10 | Exhaust<br>PM10 | PM10<br>Total | Fugitive<br>PM2.5 | Exhaust<br>PM2.5 | PM2.5<br>Total  | Bio- CO2 | NBio- CO2 | Total CO2 | CH4             | N2O             | CO2e     |
|----------|-----------------|-----------------|--------|-----------------|------------------|-----------------|---------------|-------------------|------------------|-----------------|----------|-----------|-----------|-----------------|-----------------|----------|
| Category |                 |                 |        |                 | ton              | ıs/yr           |               |                   |                  |                 |          |           | MT        | /yr             |                 |          |
| Hauling  | 0.0137          | 0.8675          | 0.2311 | 3.8400e-<br>003 | 0.1151           | 5.7800e-<br>003 | 0.1208        | 0.0316            | 5.5300e-<br>003  | 0.0371          | 0.0000   | 385.0643  | 385.0643  | 0.0236          | 0.0613          | 403.9064 |
| Vendor   | 0.0000          | 0.0000          | 0.0000 | 0.0000          | 0.0000           | 0.0000          | 0.0000        | 0.0000            | 0.0000           | 0.0000          | 0.0000   | 0.0000    | 0.0000    | 0.0000          | 0.0000          | 0.0000   |
| Worker   | 6.6400e-<br>003 | 5.1100e-<br>003 | 0.0698 | 2.0000e-<br>004 | 0.0234           | 1.3000e-<br>004 | 0.0236        | 6.2200e-<br>003   | 1.2000e-<br>004  | 6.3400e-<br>003 | 0.0000   | 18.5594   | 18.5594   | 4.7000e-<br>004 | 4.7000e-<br>004 | 18.7116  |
| Total    | 0.0204          | 0.8726          | 0.3009 | 4.0400e-<br>003 | 0.1385           | 5.9100e-<br>003 | 0.1444        | 0.0378            | 5.6500e-<br>003  | 0.0435          | 0.0000   | 403.6237  | 403.6237  | 0.0241          | 0.0617          | 422.6180 |

## 3.4 Garage Construction - 2023

|          | ROG    | NOx    | СО     | SO2             | Fugitive<br>PM10 | Exhaust<br>PM10 | PM10<br>Total | Fugitive<br>PM2.5 | Exhaust<br>PM2.5 | PM2.5<br>Total | Bio- CO2 | NBio- CO2 | Total CO2 | CH4    | N2O    | CO2e     |
|----------|--------|--------|--------|-----------------|------------------|-----------------|---------------|-------------------|------------------|----------------|----------|-----------|-----------|--------|--------|----------|
| Category |        |        |        |                 | ton              | s/yr            |               |                   |                  |                |          |           | MT        | /yr    |        |          |
| Off-Road | 0.0944 | 0.9102 | 0.7408 | 2.1800e-<br>003 |                  | 0.0371          | 0.0371        |                   | 0.0347           | 0.0347         | 0.0000   | 189.1377  | 189.1377  | 0.0352 | 0.0000 | 190.0175 |
| Total    | 0.0944 | 0.9102 | 0.7408 | 2.1800e-<br>003 |                  | 0.0371          | 0.0371        |                   | 0.0347           | 0.0347         | 0.0000   | 189.1377  | 189.1377  | 0.0352 | 0.0000 | 190.0175 |

CalEEMod Version: CalEEMod.2020.4.0 Page 18 of 45 Date: 1/21/2023 7:44 AM

#### Ontario International Airport South Airport Cargo Center Project - Phase 1 - South Coast Air Basin, Annual

#### EMFAC Off-Model Adjustment Factors for Gasoline Light Duty Vehicle to Account for the SAFE Vehicle Rule Applied

## 3.4 Garage Construction - 2023 <u>Unmitigated Construction Off-Site</u>

#### ROG PM2.5 Bio- CO2 NBio- CO2 Total CO2 CH4 N2O NOx CO SO<sub>2</sub> **Fugitive** Exhaust PM10 **Fugitive** Exhaust CO2e PM10 PM2.5 PM10 Total PM2.5 Total MT/yr Category tons/yr 0.0000 0.0000 Hauling 0.0000 0.0000 0.0000 0.0000 0.0000 0.0000 0.0000 0.0000 0.0000 0.0000 0.0000 0.0000 0.0000 0.0000 Vendor 1.1600e-0.0424 0.0158 2.0000e-6.9700e-2.2000e-7.1900e-2.0100e-2.1000e-2.2200e-0.0000 19.7198 19.7198 7.3000e-2.8600e-20.5910 003 004 003 004 003 003 004 003 004 003 0.0307 0.0308 0.0000 24.2967 24.2967 Worker 8.6900e-6.6900e-0.0913 2.6000e-1.8000e-8.1400e-1.6000e-8.3100e-6.2000e-6.2000e-24.4960 003 003 004 004 003 004 003 004 004 9.8500e-0.0491 0.1071 4.6000e-0.0376 4.0000e-0.0380 3.7000e-0.0105 0.0000 44.0165 44.0165 1.3500e-3.4800e-45.0870 Total 0.0102 003 004 004 004 003 003

|          | ROG    | NOx    | СО     | SO2             | Fugitive<br>PM10 | Exhaust<br>PM10 | PM10<br>Total   | Fugitive<br>PM2.5 | Exhaust<br>PM2.5 | PM2.5<br>Total  | Bio- CO2 | NBio- CO2 | Total CO2 | CH4    | N2O    | CO2e     |
|----------|--------|--------|--------|-----------------|------------------|-----------------|-----------------|-------------------|------------------|-----------------|----------|-----------|-----------|--------|--------|----------|
| Category |        |        |        |                 | ton              | s/yr            |                 |                   |                  |                 |          |           | MT        | /yr    |        |          |
| Off-Road | 0.0244 | 0.1055 | 1.0456 | 2.1800e-<br>003 |                  | 3.2500e-<br>003 | 3.2500e-<br>003 |                   | 3.2500e-<br>003  | 3.2500e-<br>003 | 0.0000   | 189.1375  | 189.1375  | 0.0352 | 0.0000 | 190.0173 |
| Total    | 0.0244 | 0.1055 | 1.0456 | 2.1800e-<br>003 |                  | 3.2500e-<br>003 | 3.2500e-<br>003 |                   | 3.2500e-<br>003  | 3.2500e-<br>003 | 0.0000   | 189.1375  | 189.1375  | 0.0352 | 0.0000 | 190.0173 |

CalEEMod Version: CalEEMod.2020.4.0 Page 19 of 45 Date: 1/21/2023 7:44 AM

#### Ontario International Airport South Airport Cargo Center Project - Phase 1 - South Coast Air Basin, Annual

#### EMFAC Off-Model Adjustment Factors for Gasoline Light Duty Vehicle to Account for the SAFE Vehicle Rule Applied

## 3.4 Garage Construction - 2023

#### **Mitigated Construction Off-Site**

|          | ROG             | NOx             | CO     | SO2             | Fugitive<br>PM10 | Exhaust<br>PM10 | PM10<br>Total   | Fugitive<br>PM2.5 | Exhaust<br>PM2.5 | PM2.5<br>Total  | Bio- CO2 | NBio- CO2 | Total CO2 | CH4             | N2O             | CO2e    |
|----------|-----------------|-----------------|--------|-----------------|------------------|-----------------|-----------------|-------------------|------------------|-----------------|----------|-----------|-----------|-----------------|-----------------|---------|
| Category |                 |                 |        |                 | ton              | s/yr            |                 |                   |                  |                 |          |           | MT        | /yr             |                 |         |
| Hauling  | 0.0000          | 0.0000          | 0.0000 | 0.0000          | 0.0000           | 0.0000          | 0.0000          | 0.0000            | 0.0000           | 0.0000          | 0.0000   | 0.0000    | 0.0000    | 0.0000          | 0.0000          | 0.0000  |
| Vendor   | 1.1600e-<br>003 | 0.0424          | 0.0158 | 2.0000e-<br>004 | 6.9700e-<br>003  | 2.2000e-<br>004 | 7.1900e-<br>003 | 2.0100e-<br>003   | 2.1000e-<br>004  | 2.2200e-<br>003 | 0.0000   | 19.7198   | 19.7198   | 7.3000e-<br>004 | 2.8600e-<br>003 | 20.5910 |
| Worker   | 8.6900e-<br>003 | 6.6900e-<br>003 | 0.0913 | 2.6000e-<br>004 | 0.0307           | 1.8000e-<br>004 | 0.0308          | 8.1400e-<br>003   | 1.6000e-<br>004  | 8.3100e-<br>003 | 0.0000   | 24.2967   | 24.2967   | 6.2000e-<br>004 | 6.2000e-<br>004 | 24.4960 |
| Total    | 9.8500e-<br>003 | 0.0491          | 0.1071 | 4.6000e-<br>004 | 0.0376           | 4.0000e-<br>004 | 0.0380          | 0.0102            | 3.7000e-<br>004  | 0.0105          | 0.0000   | 44.0165   | 44.0165   | 1.3500e-<br>003 | 3.4800e-<br>003 | 45.0870 |

## 3.4 Garage Construction - 2024

|          | ROG    | NOx    | CO     | SO2             | Fugitive<br>PM10 | Exhaust<br>PM10 | PM10<br>Total   | Fugitive<br>PM2.5 | Exhaust<br>PM2.5 | PM2.5<br>Total  | Bio- CO2 | NBio- CO2 | Total CO2 | CH4             | N2O    | CO2e    |
|----------|--------|--------|--------|-----------------|------------------|-----------------|-----------------|-------------------|------------------|-----------------|----------|-----------|-----------|-----------------|--------|---------|
| Category |        |        |        |                 | ton              | s/yr            |                 |                   |                  |                 |          |           | MT        | /yr             |        |         |
| Off-Road | 0.0165 | 0.1538 | 0.1355 | 4.0000e-<br>004 |                  | 6.1000e-<br>003 | 6.1000e-<br>003 |                   | 5.7000e-<br>003  | 5.7000e-<br>003 | 0.0000   | 34.9227   | 34.9227   | 6.5000e-<br>003 | 0.0000 | 35.0851 |
| Total    | 0.0165 | 0.1538 | 0.1355 | 4.0000e-<br>004 |                  | 6.1000e-<br>003 | 6.1000e-<br>003 |                   | 5.7000e-<br>003  | 5.7000e-<br>003 | 0.0000   | 34.9227   | 34.9227   | 6.5000e-<br>003 | 0.0000 | 35.0851 |

CalEEMod Version: CalEEMod.2020.4.0 Page 20 of 45 Date: 1/21/2023 7:44 AM

#### Ontario International Airport South Airport Cargo Center Project - Phase 1 - South Coast Air Basin, Annual

#### EMFAC Off-Model Adjustment Factors for Gasoline Light Duty Vehicle to Account for the SAFE Vehicle Rule Applied

## 3.4 Garage Construction - 2024 <u>Unmitigated Construction Off-Site</u>

|          | ROG             | NOx             | CO              | SO2             | Fugitive<br>PM10 | Exhaust<br>PM10 | PM10<br>Total   | Fugitive<br>PM2.5 | Exhaust<br>PM2.5 | PM2.5<br>Total  | Bio- CO2 | NBio- CO2 | Total CO2 | CH4             | N2O             | CO2e   |
|----------|-----------------|-----------------|-----------------|-----------------|------------------|-----------------|-----------------|-------------------|------------------|-----------------|----------|-----------|-----------|-----------------|-----------------|--------|
| Category |                 |                 |                 |                 | ton              | s/yr            |                 |                   |                  |                 |          |           | MT        | /yr             |                 |        |
| Hauling  | 0.0000          | 0.0000          | 0.0000          | 0.0000          | 0.0000           | 0.0000          | 0.0000          | 0.0000            | 0.0000           | 0.0000          | 0.0000   | 0.0000    | 0.0000    | 0.0000          | 0.0000          | 0.0000 |
| Vendor   | 2.1000e-<br>004 | 7.8700e-<br>003 | 2.8600e-<br>003 | 4.0000e-<br>005 | 1.2900e-<br>003  | 4.0000e-<br>005 | 1.3300e-<br>003 | 3.7000e-<br>004   | 4.0000e-<br>005  | 4.1000e-<br>004 | 0.0000   | 3.5888    | 3.5888    | 1.3000e-<br>004 | 5.2000e-<br>004 | 3.7477 |
| Worker   | 1.5000e-<br>003 | 1.1000e-<br>003 | 0.0157          | 5.0000e-<br>005 | 5.6600e-<br>003  | 3.0000e-<br>005 | 5.6900e-<br>003 | 1.5000e-<br>003   | 3.0000e-<br>005  | 1.5300e-<br>003 | 0.0000   | 4.3891    | 4.3891    | 1.0000e-<br>004 | 1.1000e-<br>004 | 4.4232 |
| Total    | 1.7100e-<br>003 | 8.9700e-<br>003 | 0.0186          | 9.0000e-<br>005 | 6.9500e-<br>003  | 7.0000e-<br>005 | 7.0200e-<br>003 | 1.8700e-<br>003   | 7.0000e-<br>005  | 1.9400e-<br>003 | 0.0000   | 7.9779    | 7.9779    | 2.3000e-<br>004 | 6.3000e-<br>004 | 8.1709 |

|          | ROG             | NOx    | CO     | SO2             | Fugitive<br>PM10 | Exhaust<br>PM10 | PM10<br>Total   | Fugitive<br>PM2.5 | Exhaust<br>PM2.5 | PM2.5<br>Total  | Bio- CO2 | NBio- CO2 | Total CO2 | CH4             | N2O    | CO2e    |
|----------|-----------------|--------|--------|-----------------|------------------|-----------------|-----------------|-------------------|------------------|-----------------|----------|-----------|-----------|-----------------|--------|---------|
| Category |                 |        |        |                 | ton              | s/yr            |                 |                   |                  |                 |          |           | МТ        | /yr             |        |         |
| Off-Road | 4.5000e-<br>003 | 0.0195 | 0.1930 | 4.0000e-<br>004 |                  | 6.0000e-<br>004 | 6.0000e-<br>004 |                   | 6.0000e-<br>004  | 6.0000e-<br>004 | 0.0000   | 34.9226   | 34.9226   | 6.5000e-<br>003 | 0.0000 | 35.0851 |
| Total    | 4.5000e-<br>003 | 0.0195 | 0.1930 | 4.0000e-<br>004 |                  | 6.0000e-<br>004 | 6.0000e-<br>004 |                   | 6.0000e-<br>004  | 6.0000e-<br>004 | 0.0000   | 34.9226   | 34.9226   | 6.5000e-<br>003 | 0.0000 | 35.0851 |

CalEEMod Version: CalEEMod.2020.4.0 Page 21 of 45 Date: 1/21/2023 7:44 AM

#### Ontario International Airport South Airport Cargo Center Project - Phase 1 - South Coast Air Basin, Annual

#### EMFAC Off-Model Adjustment Factors for Gasoline Light Duty Vehicle to Account for the SAFE Vehicle Rule Applied

## 3.4 Garage Construction - 2024

**Mitigated Construction Off-Site** 

|          | ROG             | NOx             | CO              | SO2             | Fugitive<br>PM10 | Exhaust<br>PM10 | PM10<br>Total   | Fugitive<br>PM2.5 | Exhaust<br>PM2.5 | PM2.5<br>Total  | Bio- CO2 | NBio- CO2 | Total CO2 | CH4             | N2O             | CO2e   |
|----------|-----------------|-----------------|-----------------|-----------------|------------------|-----------------|-----------------|-------------------|------------------|-----------------|----------|-----------|-----------|-----------------|-----------------|--------|
| Category |                 |                 |                 |                 | ton              | s/yr            |                 |                   |                  |                 |          |           | МТ        | /yr             |                 |        |
| Hauling  | 0.0000          | 0.0000          | 0.0000          | 0.0000          | 0.0000           | 0.0000          | 0.0000          | 0.0000            | 0.0000           | 0.0000          | 0.0000   | 0.0000    | 0.0000    | 0.0000          | 0.0000          | 0.0000 |
| Vendor   | 2.1000e-<br>004 | 7.8700e-<br>003 | 2.8600e-<br>003 | 4.0000e-<br>005 | 1.2900e-<br>003  | 4.0000e-<br>005 | 1.3300e-<br>003 | 3.7000e-<br>004   | 4.0000e-<br>005  | 4.1000e-<br>004 | 0.0000   | 3.5888    | 3.5888    | 1.3000e-<br>004 | 5.2000e-<br>004 | 3.7477 |
| Worker   | 1.5000e-<br>003 | 1.1000e-<br>003 | 0.0157          | 5.0000e-<br>005 | 5.6600e-<br>003  | 3.0000e-<br>005 | 5.6900e-<br>003 | 1.5000e-<br>003   | 3.0000e-<br>005  | 1.5300e-<br>003 | 0.0000   | 4.3891    | 4.3891    | 1.0000e-<br>004 | 1.1000e-<br>004 | 4.4232 |
| Total    | 1.7100e-<br>003 | 8.9700e-<br>003 | 0.0186          | 9.0000e-<br>005 | 6.9500e-<br>003  | 7.0000e-<br>005 | 7.0200e-<br>003 | 1.8700e-<br>003   | 7.0000e-<br>005  | 1.9400e-<br>003 | 0.0000   | 7.9779    | 7.9779    | 2.3000e-<br>004 | 6.3000e-<br>004 | 8.1709 |

## 3.5 Building Construction - 2023

|          | ROG    | NOx    | СО     | SO2             | Fugitive<br>PM10 | Exhaust<br>PM10 | PM10<br>Total | Fugitive<br>PM2.5 | Exhaust<br>PM2.5 | PM2.5<br>Total | Bio- CO2 | NBio- CO2 | Total CO2 | CH4    | N2O    | CO2e     |
|----------|--------|--------|--------|-----------------|------------------|-----------------|---------------|-------------------|------------------|----------------|----------|-----------|-----------|--------|--------|----------|
| Category |        |        |        |                 | ton              | s/yr            |               |                   |                  |                |          |           | MT        | /yr    |        |          |
| Off-Road | 0.1125 | 1.0898 | 1.2513 | 2.6100e-<br>003 |                  | 0.0434          | 0.0434        | <br>              | 0.0409           | 0.0409         | 0.0000   | 226.1600  | 226.1600  | 0.0474 | 0.0000 | 227.3457 |
| Total    | 0.1125 | 1.0898 | 1.2513 | 2.6100e-<br>003 |                  | 0.0434          | 0.0434        |                   | 0.0409           | 0.0409         | 0.0000   | 226.1600  | 226.1600  | 0.0474 | 0.0000 | 227.3457 |

CalEEMod Version: CalEEMod.2020.4.0 Page 22 of 45 Date: 1/21/2023 7:44 AM

#### Ontario International Airport South Airport Cargo Center Project - Phase 1 - South Coast Air Basin, Annual

#### EMFAC Off-Model Adjustment Factors for Gasoline Light Duty Vehicle to Account for the SAFE Vehicle Rule Applied

## 3.5 Building Construction - 2023 <u>Unmitigated Construction Off-Site</u>

|          | ROG             | NOx    | CO     | SO2             | Fugitive<br>PM10 | Exhaust<br>PM10 | PM10<br>Total | Fugitive<br>PM2.5 | Exhaust<br>PM2.5 | PM2.5<br>Total  | Bio- CO2 | NBio- CO2 | Total CO2 | CH4             | N2O             | CO2e     |
|----------|-----------------|--------|--------|-----------------|------------------|-----------------|---------------|-------------------|------------------|-----------------|----------|-----------|-----------|-----------------|-----------------|----------|
| Category |                 |        |        |                 | ton              | s/yr            |               |                   |                  |                 |          |           | MT        | /yr             |                 |          |
| Hauling  | 0.0000          | 0.0000 | 0.0000 | 0.0000          | 0.0000           | 0.0000          | 0.0000        | 0.0000            | 0.0000           | 0.0000          | 0.0000   | 0.0000    | 0.0000    | 0.0000          | 0.0000          | 0.0000   |
| Vendor   | 4.5200e-<br>003 | 0.1651 | 0.0613 | 7.8000e-<br>004 | 0.0271           | 8.7000e-<br>004 | 0.0280        | 7.8200e-<br>003   | 8.3000e-<br>004  | 8.6600e-<br>003 | 0.0000   | 76.7375   | 76.7375   | 2.8300e-<br>003 | 0.0111          | 80.1278  |
| Worker   | 0.0321          | 0.0247 | 0.3373 | 9.7000e-<br>004 | 0.1132           | 6.5000e-<br>004 | 0.1139        | 0.0301            | 6.0000e-<br>004  | 0.0307          | 0.0000   | 89.7109   | 89.7109   | 2.2800e-<br>003 | 2.2800e-<br>003 | 90.4468  |
| Total    | 0.0366          | 0.1898 | 0.3986 | 1.7500e-<br>003 | 0.1403           | 1.5200e-<br>003 | 0.1419        | 0.0379            | 1.4300e-<br>003  | 0.0393          | 0.0000   | 166.4484  | 166.4484  | 5.1100e-<br>003 | 0.0134          | 170.5746 |

|          | ROG    | NOx    | CO     | SO2             | Fugitive<br>PM10 | Exhaust<br>PM10 | PM10<br>Total   | Fugitive<br>PM2.5 | Exhaust<br>PM2.5 | PM2.5<br>Total  | Bio- CO2 | NBio- CO2 | Total CO2 | CH4    | N2O    | CO2e     |
|----------|--------|--------|--------|-----------------|------------------|-----------------|-----------------|-------------------|------------------|-----------------|----------|-----------|-----------|--------|--------|----------|
| Category |        |        |        |                 | ton              | s/yr            |                 |                   |                  |                 |          |           | MT        | /yr    |        |          |
| Off-Road | 0.0304 | 0.1667 | 1.5211 | 2.6100e-<br>003 |                  | 3.9300e-<br>003 | 3.9300e-<br>003 |                   | 3.9300e-<br>003  | 3.9300e-<br>003 | 0.0000   | 226.1597  | 226.1597  | 0.0474 | 0.0000 | 227.3455 |
| Total    | 0.0304 | 0.1667 | 1.5211 | 2.6100e-<br>003 |                  | 3.9300e-<br>003 | 3.9300e-<br>003 |                   | 3.9300e-<br>003  | 3.9300e-<br>003 | 0.0000   | 226.1597  | 226.1597  | 0.0474 | 0.0000 | 227.3455 |

CalEEMod Version: CalEEMod.2020.4.0 Page 23 of 45 Date: 1/21/2023 7:44 AM

#### Ontario International Airport South Airport Cargo Center Project - Phase 1 - South Coast Air Basin, Annual

#### EMFAC Off-Model Adjustment Factors for Gasoline Light Duty Vehicle to Account for the SAFE Vehicle Rule Applied

## 3.5 Building Construction - 2023

**Mitigated Construction Off-Site** 

|          | ROG             | NOx    | CO     | SO2             | Fugitive<br>PM10 | Exhaust<br>PM10 | PM10<br>Total | Fugitive<br>PM2.5 | Exhaust<br>PM2.5 | PM2.5<br>Total  | Bio- CO2 | NBio- CO2 | Total CO2 | CH4             | N2O             | CO2e     |
|----------|-----------------|--------|--------|-----------------|------------------|-----------------|---------------|-------------------|------------------|-----------------|----------|-----------|-----------|-----------------|-----------------|----------|
| Category |                 |        |        |                 | ton              | s/yr            |               |                   |                  |                 |          |           | MT        | /yr             |                 |          |
| Hauling  | 0.0000          | 0.0000 | 0.0000 | 0.0000          | 0.0000           | 0.0000          | 0.0000        | 0.0000            | 0.0000           | 0.0000          | 0.0000   | 0.0000    | 0.0000    | 0.0000          | 0.0000          | 0.0000   |
| Vendor   | 4.5200e-<br>003 | 0.1651 | 0.0613 | 7.8000e-<br>004 | 0.0271           | 8.7000e-<br>004 | 0.0280        | 7.8200e-<br>003   | 8.3000e-<br>004  | 8.6600e-<br>003 | 0.0000   | 76.7375   | 76.7375   | 2.8300e-<br>003 | 0.0111          | 80.1278  |
| Worker   | 0.0321          | 0.0247 | 0.3373 | 9.7000e-<br>004 | 0.1132           | 6.5000e-<br>004 | 0.1139        | 0.0301            | 6.0000e-<br>004  | 0.0307          | 0.0000   | 89.7109   | 89.7109   | 2.2800e-<br>003 | 2.2800e-<br>003 | 90.4468  |
| Total    | 0.0366          | 0.1898 | 0.3986 | 1.7500e-<br>003 | 0.1403           | 1.5200e-<br>003 | 0.1419        | 0.0379            | 1.4300e-<br>003  | 0.0393          | 0.0000   | 166.4484  | 166.4484  | 5.1100e-<br>003 | 0.0134          | 170.5746 |

## 3.5 Building Construction - 2024

|          | ROG    | NOx    | CO     | SO2             | Fugitive<br>PM10 | Exhaust<br>PM10 | PM10<br>Total | Fugitive<br>PM2.5 | Exhaust<br>PM2.5 | PM2.5<br>Total | Bio- CO2 | NBio- CO2 | Total CO2 | CH4    | N2O    | CO2e     |
|----------|--------|--------|--------|-----------------|------------------|-----------------|---------------|-------------------|------------------|----------------|----------|-----------|-----------|--------|--------|----------|
| Category |        |        |        |                 | ton              | s/yr            |               |                   |                  |                |          |           | MT        | /yr    |        |          |
| Off-Road | 0.2207 | 2.1074 | 2.5806 | 5.4100e-<br>003 |                  | 0.0797          | 0.0797        | <br>              | 0.0751           | 0.0751         | 0.0000   | 468.1754  | 468.1754  | 0.0979 | 0.0000 | 470.6229 |
| Total    | 0.2207 | 2.1074 | 2.5806 | 5.4100e-<br>003 |                  | 0.0797          | 0.0797        |                   | 0.0751           | 0.0751         | 0.0000   | 468.1754  | 468.1754  | 0.0979 | 0.0000 | 470.6229 |

CalEEMod Version: CalEEMod.2020.4.0 Page 24 of 45 Date: 1/21/2023 7:44 AM

#### Ontario International Airport South Airport Cargo Center Project - Phase 1 - South Coast Air Basin, Annual

#### EMFAC Off-Model Adjustment Factors for Gasoline Light Duty Vehicle to Account for the SAFE Vehicle Rule Applied

## 3.5 Building Construction - 2024 <u>Unmitigated Construction Off-Site</u>

|          | ROG             | NOx    | CO     | SO2             | Fugitive<br>PM10 | Exhaust<br>PM10 | PM10<br>Total | Fugitive<br>PM2.5 | Exhaust<br>PM2.5 | PM2.5<br>Total | Bio- CO2 | NBio- CO2 | Total CO2 | CH4             | N2O             | CO2e     |
|----------|-----------------|--------|--------|-----------------|------------------|-----------------|---------------|-------------------|------------------|----------------|----------|-----------|-----------|-----------------|-----------------|----------|
| Category |                 |        |        |                 | ton              | s/yr            |               |                   |                  |                |          |           | MT        | /yr             |                 |          |
| Hauling  | 0.0000          | 0.0000 | 0.0000 | 0.0000          | 0.0000           | 0.0000          | 0.0000        | 0.0000            | 0.0000           | 0.0000         | 0.0000   | 0.0000    | 0.0000    | 0.0000          | 0.0000          | 0.0000   |
| Vendor   | 9.1100e-<br>003 | 0.3432 | 0.1248 | 1.6000e-<br>003 | 0.0561           | 1.8100e-<br>003 | 0.0579        | 0.0162            | 1.7300e-<br>003  | 0.0179         | 0.0000   | 156.5708  | 156.5708  | 5.8700e-<br>003 | 0.0228          | 163.5008 |
| Worker   | 0.0621          | 0.0457 | 0.6512 | 1.9400e-<br>003 | 0.2344           | 1.2900e-<br>003 | 0.2356        | 0.0622            | 1.1900e-<br>003  | 0.0634         | 0.0000   | 181.6865  | 181.6865  | 4.2800e-<br>003 | 4.3900e-<br>003 | 183.1010 |
| Total    | 0.0712          | 0.3889 | 0.7760 | 3.5400e-<br>003 | 0.2905           | 3.1000e-<br>003 | 0.2936        | 0.0784            | 2.9200e-<br>003  | 0.0814         | 0.0000   | 338.2573  | 338.2573  | 0.0102          | 0.0272          | 346.6018 |

|          | ROG    | NOx    | CO     | SO2             | Fugitive<br>PM10 | Exhaust<br>PM10 | PM10<br>Total   | Fugitive<br>PM2.5 | Exhaust<br>PM2.5 | PM2.5<br>Total  | Bio- CO2 | NBio- CO2 | Total CO2 | CH4    | N2O    | CO2e     |
|----------|--------|--------|--------|-----------------|------------------|-----------------|-----------------|-------------------|------------------|-----------------|----------|-----------|-----------|--------|--------|----------|
| Category |        |        |        |                 | ton              | s/yr            |                 |                   |                  |                 |          |           | MT        | /yr    |        |          |
| Off-Road | 0.0629 | 0.3451 | 3.1482 | 5.4100e-<br>003 |                  | 8.1300e-<br>003 | 8.1300e-<br>003 |                   | 8.1300e-<br>003  | 8.1300e-<br>003 | 0.0000   | 468.1748  | 468.1748  | 0.0979 | 0.0000 | 470.6224 |
| Total    | 0.0629 | 0.3451 | 3.1482 | 5.4100e-<br>003 |                  | 8.1300e-<br>003 | 8.1300e-<br>003 |                   | 8.1300e-<br>003  | 8.1300e-<br>003 | 0.0000   | 468.1748  | 468.1748  | 0.0979 | 0.0000 | 470.6224 |

CalEEMod Version: CalEEMod.2020.4.0 Page 25 of 45 Date: 1/21/2023 7:44 AM

#### Ontario International Airport South Airport Cargo Center Project - Phase 1 - South Coast Air Basin, Annual

#### EMFAC Off-Model Adjustment Factors for Gasoline Light Duty Vehicle to Account for the SAFE Vehicle Rule Applied

## 3.5 Building Construction - 2024

**Mitigated Construction Off-Site** 

|          | ROG             | NOx    | СО     | SO2             | Fugitive<br>PM10 | Exhaust<br>PM10 | PM10<br>Total | Fugitive<br>PM2.5 | Exhaust<br>PM2.5 | PM2.5<br>Total | Bio- CO2 | NBio- CO2 | Total CO2 | CH4             | N2O             | CO2e     |
|----------|-----------------|--------|--------|-----------------|------------------|-----------------|---------------|-------------------|------------------|----------------|----------|-----------|-----------|-----------------|-----------------|----------|
| Category |                 |        |        |                 | ton              | s/yr            |               |                   |                  |                |          |           | MT        | /yr             |                 |          |
| Hauling  | 0.0000          | 0.0000 | 0.0000 | 0.0000          | 0.0000           | 0.0000          | 0.0000        | 0.0000            | 0.0000           | 0.0000         | 0.0000   | 0.0000    | 0.0000    | 0.0000          | 0.0000          | 0.0000   |
| Vendor   | 9.1100e-<br>003 | 0.3432 | 0.1248 | 1.6000e-<br>003 | 0.0561           | 1.8100e-<br>003 | 0.0579        | 0.0162            | 1.7300e-<br>003  | 0.0179         | 0.0000   | 156.5708  | 156.5708  | 5.8700e-<br>003 | 0.0228          | 163.5008 |
| Worker   | 0.0621          | 0.0457 | 0.6512 | 1.9400e-<br>003 | 0.2344           | 1.2900e-<br>003 | 0.2356        | 0.0622            | 1.1900e-<br>003  | 0.0634         | 0.0000   | 181.6865  | 181.6865  | 4.2800e-<br>003 | 4.3900e-<br>003 | 183.1010 |
| Total    | 0.0712          | 0.3889 | 0.7760 | 3.5400e-<br>003 | 0.2905           | 3.1000e-<br>003 | 0.2936        | 0.0784            | 2.9200e-<br>003  | 0.0814         | 0.0000   | 338.2573  | 338.2573  | 0.0102          | 0.0272          | 346.6018 |

## **3.6 Apron Paving - 2023**

|          | ROG             | NOx    | CO     | SO2                 | Fugitive<br>PM10 | Exhaust<br>PM10 | PM10<br>Total | Fugitive<br>PM2.5 | Exhaust<br>PM2.5 | PM2.5<br>Total | Bio- CO2 | NBio- CO2 | Total CO2 | CH4    | N2O    | CO2e    |
|----------|-----------------|--------|--------|---------------------|------------------|-----------------|---------------|-------------------|------------------|----------------|----------|-----------|-----------|--------|--------|---------|
| Category |                 |        |        |                     | ton              | s/yr            |               |                   |                  |                |          |           | МТ        | /yr    |        |         |
| Off-Road | 0.0415          | 0.4515 | 0.3560 | 1.0200e-<br>003     |                  | 0.0181          | 0.0181        |                   | 0.0167           | 0.0167         | 0.0000   | 89.9767   | 89.9767   | 0.0291 | 0.0000 | 90.7042 |
| Paving   | 1.4800e-<br>003 |        |        | <br> <br> <br> <br> |                  | 0.0000          | 0.0000        |                   | 0.0000           | 0.0000         | 0.0000   | 0.0000    | 0.0000    | 0.0000 | 0.0000 | 0.0000  |
| Total    | 0.0430          | 0.4515 | 0.3560 | 1.0200e-<br>003     |                  | 0.0181          | 0.0181        |                   | 0.0167           | 0.0167         | 0.0000   | 89.9767   | 89.9767   | 0.0291 | 0.0000 | 90.7042 |

CalEEMod Version: CalEEMod.2020.4.0 Page 26 of 45 Date: 1/21/2023 7:44 AM

#### Ontario International Airport South Airport Cargo Center Project - Phase 1 - South Coast Air Basin, Annual

#### EMFAC Off-Model Adjustment Factors for Gasoline Light Duty Vehicle to Account for the SAFE Vehicle Rule Applied

# 3.6 Apron Paving - 2023 <u>Unmitigated Construction Off-Site</u>

|          | ROG             | NOx             | СО     | SO2             | Fugitive<br>PM10 | Exhaust<br>PM10 | PM10<br>Total   | Fugitive<br>PM2.5 | Exhaust<br>PM2.5 | PM2.5<br>Total  | Bio- CO2 | NBio- CO2 | Total CO2 | CH4             | N2O             | CO2e   |
|----------|-----------------|-----------------|--------|-----------------|------------------|-----------------|-----------------|-------------------|------------------|-----------------|----------|-----------|-----------|-----------------|-----------------|--------|
| Category |                 |                 |        |                 | ton              | s/yr            |                 |                   |                  |                 |          |           | MT        | /yr             |                 |        |
| Hauling  | 0.0000          | 0.0000          | 0.0000 | 0.0000          | 0.0000           | 0.0000          | 0.0000          | 0.0000            | 0.0000           | 0.0000          | 0.0000   | 0.0000    | 0.0000    | 0.0000          | 0.0000          | 0.0000 |
| Vendor   | 0.0000          | 0.0000          | 0.0000 | 0.0000          | 0.0000           | 0.0000          | 0.0000          | 0.0000            | 0.0000           | 0.0000          | 0.0000   | 0.0000    | 0.0000    | 0.0000          | 0.0000          | 0.0000 |
| Worker   | 1.0300e-<br>003 | 7.9000e-<br>004 | 0.0108 | 3.0000e-<br>005 | 3.6200e-<br>003  | 2.0000e-<br>005 | 3.6400e-<br>003 | 9.6000e-<br>004   | 2.0000e-<br>005  | 9.8000e-<br>004 | 0.0000   | 2.8687    | 2.8687    | 7.0000e-<br>005 | 7.0000e-<br>005 | 2.8922 |
| Total    | 1.0300e-<br>003 | 7.9000e-<br>004 | 0.0108 | 3.0000e-<br>005 | 3.6200e-<br>003  | 2.0000e-<br>005 | 3.6400e-<br>003 | 9.6000e-<br>004   | 2.0000e-<br>005  | 9.8000e-<br>004 | 0.0000   | 2.8687    | 2.8687    | 7.0000e-<br>005 | 7.0000e-<br>005 | 2.8922 |

|          | ROG             | NOx    | СО     | SO2             | Fugitive<br>PM10 | Exhaust<br>PM10 | PM10<br>Total   | Fugitive<br>PM2.5 | Exhaust<br>PM2.5 | PM2.5<br>Total  | Bio- CO2 | NBio- CO2 | Total CO2 | CH4    | N2O    | CO2e    |
|----------|-----------------|--------|--------|-----------------|------------------|-----------------|-----------------|-------------------|------------------|-----------------|----------|-----------|-----------|--------|--------|---------|
| Category |                 |        |        |                 | ton              | s/yr            |                 |                   |                  |                 |          |           | MT        | /yr    |        |         |
| Off-Road | 0.0126          | 0.0548 | 0.5448 | 1.0200e-<br>003 |                  | 1.6900e-<br>003 | 1.6900e-<br>003 | <br>              | 1.6900e-<br>003  | 1.6900e-<br>003 | 0.0000   | 89.9766   | 89.9766   | 0.0291 | 0.0000 | 90.7041 |
| Paving   | 1.4800e-<br>003 |        |        |                 |                  | 0.0000          | 0.0000          | <br>              | 0.0000           | 0.0000          | 0.0000   | 0.0000    | 0.0000    | 0.0000 | 0.0000 | 0.0000  |
| Total    | 0.0141          | 0.0548 | 0.5448 | 1.0200e-<br>003 |                  | 1.6900e-<br>003 | 1.6900e-<br>003 |                   | 1.6900e-<br>003  | 1.6900e-<br>003 | 0.0000   | 89.9766   | 89.9766   | 0.0291 | 0.0000 | 90.7041 |

CalEEMod Version: CalEEMod.2020.4.0 Page 27 of 45 Date: 1/21/2023 7:44 AM

#### Ontario International Airport South Airport Cargo Center Project - Phase 1 - South Coast Air Basin, Annual

#### EMFAC Off-Model Adjustment Factors for Gasoline Light Duty Vehicle to Account for the SAFE Vehicle Rule Applied

3.6 Apron Paving - 2023

<u>Mitigated Construction Off-Site</u>

|          | ROG             | NOx             | CO     | SO2             | Fugitive<br>PM10 | Exhaust<br>PM10 | PM10<br>Total   | Fugitive<br>PM2.5 | Exhaust<br>PM2.5 | PM2.5<br>Total  | Bio- CO2 | NBio- CO2 | Total CO2 | CH4             | N2O             | CO2e   |
|----------|-----------------|-----------------|--------|-----------------|------------------|-----------------|-----------------|-------------------|------------------|-----------------|----------|-----------|-----------|-----------------|-----------------|--------|
| Category |                 |                 |        |                 | ton              | s/yr            |                 |                   |                  |                 |          |           | MT        | /yr             |                 |        |
| Hauling  | 0.0000          | 0.0000          | 0.0000 | 0.0000          | 0.0000           | 0.0000          | 0.0000          | 0.0000            | 0.0000           | 0.0000          | 0.0000   | 0.0000    | 0.0000    | 0.0000          | 0.0000          | 0.0000 |
| Vendor   | 0.0000          | 0.0000          | 0.0000 | 0.0000          | 0.0000           | 0.0000          | 0.0000          | 0.0000            | 0.0000           | 0.0000          | 0.0000   | 0.0000    | 0.0000    | 0.0000          | 0.0000          | 0.0000 |
| Worker   | 1.0300e-<br>003 | 7.9000e-<br>004 | 0.0108 | 3.0000e-<br>005 | 3.6200e-<br>003  | 2.0000e-<br>005 | 3.6400e-<br>003 | 9.6000e-<br>004   | 2.0000e-<br>005  | 9.8000e-<br>004 | 0.0000   | 2.8687    | 2.8687    | 7.0000e-<br>005 | 7.0000e-<br>005 | 2.8922 |
| Total    | 1.0300e-<br>003 | 7.9000e-<br>004 | 0.0108 | 3.0000e-<br>005 | 3.6200e-<br>003  | 2.0000e-<br>005 | 3.6400e-<br>003 | 9.6000e-<br>004   | 2.0000e-<br>005  | 9.8000e-<br>004 | 0.0000   | 2.8687    | 2.8687    | 7.0000e-<br>005 | 7.0000e-<br>005 | 2.8922 |

## 3.6 Apron Paving - 2024

|          | ROG             | NOx    | СО     | SO2             | Fugitive<br>PM10    | Exhaust<br>PM10 | PM10<br>Total | Fugitive<br>PM2.5 | Exhaust<br>PM2.5 | PM2.5<br>Total | Bio- CO2 | NBio- CO2 | Total CO2 | CH4    | N2O    | CO2e     |
|----------|-----------------|--------|--------|-----------------|---------------------|-----------------|---------------|-------------------|------------------|----------------|----------|-----------|-----------|--------|--------|----------|
| Category |                 |        |        |                 | ton                 | s/yr            |               |                   |                  |                |          |           | MT        | /yr    |        |          |
| Off-Road | 0.1455          | 1.5140 | 1.3126 | 3.7900e-<br>003 |                     | 0.0606          | 0.0606        | <br>              | 0.0557           | 0.0557         | 0.0000   | 333.0089  | 333.0089  | 0.1077 | 0.0000 | 335.7015 |
| Paving   | 5.4600e-<br>003 |        | <br>   | <br>            | <br> <br> <br> <br> | 0.0000          | 0.0000        | <br>              | 0.0000           | 0.0000         | 0.0000   | 0.0000    | 0.0000    | 0.0000 | 0.0000 | 0.0000   |
| Total    | 0.1509          | 1.5140 | 1.3126 | 3.7900e-<br>003 |                     | 0.0606          | 0.0606        |                   | 0.0557           | 0.0557         | 0.0000   | 333.0089  | 333.0089  | 0.1077 | 0.0000 | 335.7015 |

CalEEMod Version: CalEEMod.2020.4.0 Page 28 of 45 Date: 1/21/2023 7:44 AM

#### Ontario International Airport South Airport Cargo Center Project - Phase 1 - South Coast Air Basin, Annual

#### EMFAC Off-Model Adjustment Factors for Gasoline Light Duty Vehicle to Account for the SAFE Vehicle Rule Applied

## 3.6 Apron Paving - 2024

## <u>Unmitigated Construction Off-Site</u>

|          | ROG             | NOx             | СО     | SO2             | Fugitive<br>PM10 | Exhaust<br>PM10 | PM10<br>Total | Fugitive<br>PM2.5 | Exhaust<br>PM2.5 | PM2.5<br>Total  | Bio- CO2 | NBio- CO2 | Total CO2 | CH4             | N2O             | CO2e    |
|----------|-----------------|-----------------|--------|-----------------|------------------|-----------------|---------------|-------------------|------------------|-----------------|----------|-----------|-----------|-----------------|-----------------|---------|
| Category |                 |                 |        |                 | ton              | s/yr            |               |                   |                  |                 |          |           | MT        | /yr             |                 |         |
| Hauling  | 0.0000          | 0.0000          | 0.0000 | 0.0000          | 0.0000           | 0.0000          | 0.0000        | 0.0000            | 0.0000           | 0.0000          | 0.0000   | 0.0000    | 0.0000    | 0.0000          | 0.0000          | 0.0000  |
| Vendor   | 0.0000          | 0.0000          | 0.0000 | 0.0000          | 0.0000           | 0.0000          | 0.0000        | 0.0000            | 0.0000           | 0.0000          | 0.0000   | 0.0000    | 0.0000    | 0.0000          | 0.0000          | 0.0000  |
| Worker   | 3.5400e-<br>003 | 2.6100e-<br>003 | 0.0372 | 1.1000e-<br>004 | 0.0134           | 7.0000e-<br>005 | 0.0135        | 3.5500e-<br>003   | 7.0000e-<br>005  | 3.6200e-<br>003 | 0.0000   | 10.3772   | 10.3772   | 2.4000e-<br>004 | 2.5000e-<br>004 | 10.4580 |
| Total    | 3.5400e-<br>003 | 2.6100e-<br>003 | 0.0372 | 1.1000e-<br>004 | 0.0134           | 7.0000e-<br>005 | 0.0135        | 3.5500e-<br>003   | 7.0000e-<br>005  | 3.6200e-<br>003 | 0.0000   | 10.3772   | 10.3772   | 2.4000e-<br>004 | 2.5000e-<br>004 | 10.4580 |

|          | ROG             | NOx    | CO     | SO2             | Fugitive<br>PM10 | Exhaust<br>PM10 | PM10<br>Total   | Fugitive<br>PM2.5 | Exhaust<br>PM2.5 | PM2.5<br>Total  | Bio- CO2 | NBio- CO2 | Total CO2 | CH4    | N2O    | CO2e     |
|----------|-----------------|--------|--------|-----------------|------------------|-----------------|-----------------|-------------------|------------------|-----------------|----------|-----------|-----------|--------|--------|----------|
| Category |                 |        |        |                 | ton              | s/yr            |                 |                   |                  |                 |          |           | МТ        | /yr    |        |          |
| Off-Road | 0.0467          | 0.2025 | 2.0140 | 3.7900e-<br>003 |                  | 6.2300e-<br>003 | 6.2300e-<br>003 | <br>              | 6.2300e-<br>003  | 6.2300e-<br>003 | 0.0000   | 333.0085  | 333.0085  | 0.1077 | 0.0000 | 335.7011 |
| Paving   | 5.4600e-<br>003 |        |        |                 |                  | 0.0000          | 0.0000          | <br>              | 0.0000           | 0.0000          | 0.0000   | 0.0000    | 0.0000    | 0.0000 | 0.0000 | 0.0000   |
| Total    | 0.0522          | 0.2025 | 2.0140 | 3.7900e-<br>003 |                  | 6.2300e-<br>003 | 6.2300e-<br>003 |                   | 6.2300e-<br>003  | 6.2300e-<br>003 | 0.0000   | 333.0085  | 333.0085  | 0.1077 | 0.0000 | 335.7011 |

CalEEMod Version: CalEEMod.2020.4.0 Page 29 of 45 Date: 1/21/2023 7:44 AM

#### Ontario International Airport South Airport Cargo Center Project - Phase 1 - South Coast Air Basin, Annual

#### EMFAC Off-Model Adjustment Factors for Gasoline Light Duty Vehicle to Account for the SAFE Vehicle Rule Applied

3.6 Apron Paving - 2024

<u>Mitigated Construction Off-Site</u>

|          | ROG             | NOx             | CO     | SO2             | Fugitive<br>PM10 | Exhaust<br>PM10 | PM10<br>Total | Fugitive<br>PM2.5 | Exhaust<br>PM2.5 | PM2.5<br>Total  | Bio- CO2 | NBio- CO2 | Total CO2 | CH4             | N2O             | CO2e    |
|----------|-----------------|-----------------|--------|-----------------|------------------|-----------------|---------------|-------------------|------------------|-----------------|----------|-----------|-----------|-----------------|-----------------|---------|
| Category |                 |                 |        |                 | ton              | s/yr            |               |                   |                  |                 |          |           | MT        | /yr             |                 |         |
| Hauling  | 0.0000          | 0.0000          | 0.0000 | 0.0000          | 0.0000           | 0.0000          | 0.0000        | 0.0000            | 0.0000           | 0.0000          | 0.0000   | 0.0000    | 0.0000    | 0.0000          | 0.0000          | 0.0000  |
| Vendor   | 0.0000          | 0.0000          | 0.0000 | 0.0000          | 0.0000           | 0.0000          | 0.0000        | 0.0000            | 0.0000           | 0.0000          | 0.0000   | 0.0000    | 0.0000    | 0.0000          | 0.0000          | 0.0000  |
| Worker   | 3.5400e-<br>003 | 2.6100e-<br>003 | 0.0372 | 1.1000e-<br>004 | 0.0134           | 7.0000e-<br>005 | 0.0135        | 3.5500e-<br>003   | 7.0000e-<br>005  | 3.6200e-<br>003 | 0.0000   | 10.3772   | 10.3772   | 2.4000e-<br>004 | 2.5000e-<br>004 | 10.4580 |
| Total    | 3.5400e-<br>003 | 2.6100e-<br>003 | 0.0372 | 1.1000e-<br>004 | 0.0134           | 7.0000e-<br>005 | 0.0135        | 3.5500e-<br>003   | 7.0000e-<br>005  | 3.6200e-<br>003 | 0.0000   | 10.3772   | 10.3772   | 2.4000e-<br>004 | 2.5000e-<br>004 | 10.4580 |

#### 3.7 MHE Installation - 2024

|          | ROG    | NOx    | CO     | SO2             | Fugitive<br>PM10 | Exhaust<br>PM10 | PM10<br>Total | Fugitive<br>PM2.5 | Exhaust<br>PM2.5 | PM2.5<br>Total | Bio- CO2 | NBio- CO2 | Total CO2 | CH4    | N2O    | CO2e     |
|----------|--------|--------|--------|-----------------|------------------|-----------------|---------------|-------------------|------------------|----------------|----------|-----------|-----------|--------|--------|----------|
| Category |        |        |        |                 | ton              | s/yr            |               |                   |                  |                |          |           | MT        | /yr    |        |          |
| Off-Road | 0.0809 | 0.6753 | 1.0313 | 1.4600e-<br>003 |                  | 0.0262          | 0.0262        |                   | 0.0244           | 0.0244         | 0.0000   | 124.7601  | 124.7601  | 0.0385 | 0.0000 | 125.7233 |
| Total    | 0.0809 | 0.6753 | 1.0313 | 1.4600e-<br>003 |                  | 0.0262          | 0.0262        |                   | 0.0244           | 0.0244         | 0.0000   | 124.7601  | 124.7601  | 0.0385 | 0.0000 | 125.7233 |

CalEEMod Version: CalEEMod.2020.4.0 Page 30 of 45 Date: 1/21/2023 7:44 AM

#### Ontario International Airport South Airport Cargo Center Project - Phase 1 - South Coast Air Basin, Annual

#### EMFAC Off-Model Adjustment Factors for Gasoline Light Duty Vehicle to Account for the SAFE Vehicle Rule Applied

## 3.7 MHE Installation - 2024

#### **Unmitigated Construction Off-Site**

|          | ROG    | NOx    | СО     | SO2             | Fugitive<br>PM10 | Exhaust<br>PM10 | PM10<br>Total | Fugitive<br>PM2.5 | Exhaust<br>PM2.5 | PM2.5<br>Total | Bio- CO2 | NBio- CO2 | Total CO2 | CH4             | N2O             | CO2e     |
|----------|--------|--------|--------|-----------------|------------------|-----------------|---------------|-------------------|------------------|----------------|----------|-----------|-----------|-----------------|-----------------|----------|
| Category |        |        |        |                 | ton              | s/yr            |               |                   |                  |                |          |           | MT        | /yr             |                 |          |
| Hauling  | 0.0000 | 0.0000 | 0.0000 | 0.0000          | 0.0000           | 0.0000          | 0.0000        | 0.0000            | 0.0000           | 0.0000         | 0.0000   | 0.0000    | 0.0000    | 0.0000          | 0.0000          | 0.0000   |
| Vendor   | 0.0107 | 0.4011 | 0.1458 | 1.8700e-<br>003 | 0.0656           | 2.1200e-<br>003 | 0.0677        | 0.0189            | 2.0300e-<br>003  | 0.0210         | 0.0000   | 182.9592  | 182.9592  | 6.8500e-<br>003 | 0.0266          | 191.0571 |
| Worker   | 0.0725 | 0.0534 | 0.7610 | 2.2700e-<br>003 | 0.2738           | 1.5100e-<br>003 | 0.2754        | 0.0727            | 1.3900e-<br>003  | 0.0741         | 0.0000   | 212.3078  | 212.3078  | 5.0000e-<br>003 | 5.1300e-<br>003 | 213.9607 |
| Total    | 0.0832 | 0.4545 | 0.9068 | 4.1400e-<br>003 | 0.3394           | 3.6300e-<br>003 | 0.3431        | 0.0917            | 3.4200e-<br>003  | 0.0951         | 0.0000   | 395.2670  | 395.2670  | 0.0119          | 0.0317          | 405.0178 |

|          | ROG    | NOx    | CO     | SO2             | Fugitive<br>PM10 | Exhaust<br>PM10 | PM10<br>Total   | Fugitive<br>PM2.5 | Exhaust<br>PM2.5 | PM2.5<br>Total  | Bio- CO2 | NBio- CO2 | Total CO2 | CH4    | N2O    | CO2e     |
|----------|--------|--------|--------|-----------------|------------------|-----------------|-----------------|-------------------|------------------|-----------------|----------|-----------|-----------|--------|--------|----------|
| Category |        |        |        |                 | ton              | s/yr            |                 |                   |                  |                 |          |           | MT        | /yr    |        |          |
| Off-Road | 0.0192 | 0.2052 | 0.9783 | 1.4600e-<br>003 |                  | 2.1200e-<br>003 | 2.1200e-<br>003 |                   | 2.1200e-<br>003  | 2.1200e-<br>003 | 0.0000   | 124.7600  | 124.7600  | 0.0385 | 0.0000 | 125.7231 |
| Total    | 0.0192 | 0.2052 | 0.9783 | 1.4600e-<br>003 |                  | 2.1200e-<br>003 | 2.1200e-<br>003 |                   | 2.1200e-<br>003  | 2.1200e-<br>003 | 0.0000   | 124.7600  | 124.7600  | 0.0385 | 0.0000 | 125.7231 |

CalEEMod Version: CalEEMod.2020.4.0 Page 31 of 45 Date: 1/21/2023 7:44 AM

Ontario International Airport South Airport Cargo Center Project - Phase 1 - South Coast Air Basin, Annual

#### EMFAC Off-Model Adjustment Factors for Gasoline Light Duty Vehicle to Account for the SAFE Vehicle Rule Applied

### 3.7 MHE Installation - 2024

**Mitigated Construction Off-Site** 

|          | ROG    | NOx    | СО     | SO2             | Fugitive<br>PM10 | Exhaust<br>PM10 | PM10<br>Total | Fugitive<br>PM2.5 | Exhaust<br>PM2.5 | PM2.5<br>Total | Bio- CO2 | NBio- CO2 | Total CO2 | CH4             | N2O             | CO2e     |
|----------|--------|--------|--------|-----------------|------------------|-----------------|---------------|-------------------|------------------|----------------|----------|-----------|-----------|-----------------|-----------------|----------|
| Category |        |        |        |                 | ton              | s/yr            |               |                   |                  |                |          |           | MT        | /yr             |                 |          |
| Hauling  | 0.0000 | 0.0000 | 0.0000 | 0.0000          | 0.0000           | 0.0000          | 0.0000        | 0.0000            | 0.0000           | 0.0000         | 0.0000   | 0.0000    | 0.0000    | 0.0000          | 0.0000          | 0.0000   |
| Vendor   | 0.0107 | 0.4011 | 0.1458 | 1.8700e-<br>003 | 0.0656           | 2.1200e-<br>003 | 0.0677        | 0.0189            | 2.0300e-<br>003  | 0.0210         | 0.0000   | 182.9592  | 182.9592  | 6.8500e-<br>003 | 0.0266          | 191.0571 |
| Worker   | 0.0725 | 0.0534 | 0.7610 | 2.2700e-<br>003 | 0.2738           | 1.5100e-<br>003 | 0.2754        | 0.0727            | 1.3900e-<br>003  | 0.0741         | 0.0000   | 212.3078  | 212.3078  | 5.0000e-<br>003 | 5.1300e-<br>003 | 213.9607 |
| Total    | 0.0832 | 0.4545 | 0.9068 | 4.1400e-<br>003 | 0.3394           | 3.6300e-<br>003 | 0.3431        | 0.0917            | 3.4200e-<br>003  | 0.0951         | 0.0000   | 395.2670  | 395.2670  | 0.0119          | 0.0317          | 405.0178 |

### 4.0 Operational Detail - Mobile

#### **4.1 Mitigation Measures Mobile**

CalEEMod Version: CalEEMod.2020.4.0 Page 32 of 45 Date: 1/21/2023 7:44 AM

#### Ontario International Airport South Airport Cargo Center Project - Phase 1 - South Coast Air Basin, Annual

#### EMFAC Off-Model Adjustment Factors for Gasoline Light Duty Vehicle to Account for the SAFE Vehicle Rule Applied

|             | ROG    | NOx    | CO     | SO2    | Fugitive<br>PM10 | Exhaust<br>PM10 | PM10<br>Total | Fugitive<br>PM2.5 | Exhaust<br>PM2.5 | PM2.5<br>Total | Bio- CO2 | NBio- CO2 | Total CO2 | CH4    | N2O    | CO2e   |
|-------------|--------|--------|--------|--------|------------------|-----------------|---------------|-------------------|------------------|----------------|----------|-----------|-----------|--------|--------|--------|
| Category    |        |        |        |        | ton              | s/yr            |               |                   |                  |                |          |           | MT        | /yr    |        |        |
| Mitigated   | 0.0000 | 0.0000 | 0.0000 | 0.0000 | 0.0000           | 0.0000          | 0.0000        | 0.0000            | 0.0000           | 0.0000         | 0.0000   | 0.0000    | 0.0000    | 0.0000 | 0.0000 | 0.0000 |
| Unmitigated | 0.0000 | 0.0000 | 0.0000 | 0.0000 | 0.0000           | 0.0000          | 0.0000        | 0.0000            | 0.0000           | 0.0000         | 0.0000   | 0.0000    | 0.0000    | 0.0000 | 0.0000 | 0.0000 |

### **4.2 Trip Summary Information**

|                                  | Avei    | age Daily Trip Ra | ate    | Unmitigated | Mitigated  |
|----------------------------------|---------|-------------------|--------|-------------|------------|
| Land Use                         | Weekday | Saturday          | Sunday | Annual VMT  | Annual VMT |
| Enclosed Parking with Elevator   | 0.00    | 0.00              | 0.00   |             |            |
| General Office Building          | 0.00    | 0.00              | 0.00   |             |            |
| General Office Building          | 0.00    | 0.00              | 0.00   |             |            |
| Other Non-Asphalt Surfaces       | 0.00    | 0.00              | 0.00   |             |            |
| Parking Lot                      | 0.00    | 0.00              | 0.00   |             |            |
| Parking Lot                      | 0.00    | 0.00              | 0.00   |             |            |
| Unrefrigerated Warehouse-No Rail | 0.00    | 0.00              | 0.00   |             |            |
| Unrefrigerated Warehouse-No Rail | 0.00    | 0.00              | 0.00   |             |            |
| Total                            | 0.00    | 0.00              | 0.00   |             |            |

### 4.3 Trip Type Information

|                                |            | Miles      |             |            | Trip %     |             |         | Trip Purpos | e %     |
|--------------------------------|------------|------------|-------------|------------|------------|-------------|---------|-------------|---------|
| Land Use                       | H-W or C-W | H-S or C-C | H-O or C-NW | H-W or C-W | H-S or C-C | H-O or C-NW | Primary | Diverted    | Pass-by |
| Enclosed Parking with Elevator | 16.60      | 8.40       | 6.90        | 0.00       | 0.00       | 0.00        | 0       | 0           | 0       |
| General Office Building        | 16.60      | 8.40       | 6.90        | 33.00      | 48.00      | 19.00       | 77      | 19          | 4       |
| General Office Building        | 16.60      | 8.40       | 6.90        | 33.00      | 48.00      | 19.00       | 77      | 19          | 4       |
| Other Non-Asphalt Surfaces     | 16.60      | 8.40       | 6.90        | 0.00       | 0.00       | 0.00        | 0       | 0           | 0       |

CalEEMod Version: CalEEMod.2020.4.0 Page 33 of 45 Date: 1/21/2023 7:44 AM

#### Ontario International Airport South Airport Cargo Center Project - Phase 1 - South Coast Air Basin, Annual

#### EMFAC Off-Model Adjustment Factors for Gasoline Light Duty Vehicle to Account for the SAFE Vehicle Rule Applied

|                             |            | Miles      |             |            | Trip %     |             |         | Trip Purpos | e %     |
|-----------------------------|------------|------------|-------------|------------|------------|-------------|---------|-------------|---------|
| Land Use                    | H-W or C-W | H-S or C-C | H-O or C-NW | H-W or C-W | H-S or C-C | H-O or C-NW | Primary | Diverted    | Pass-by |
| Parking Lot                 | 16.60      | 8.40       | 6.90        | 0.00       | 0.00       | 0.00        | 0       | 0           | 0       |
| Parking Lot                 | 16.60      | 8.40       | 6.90        | 0.00       | 0.00       | 0.00        | 0       | 0           | 0       |
| Unrefrigerated Warehouse-No | 16.60      | 8.40       | 6.90        | 59.00      | 0.00       | 41.00       | 92      | 5           | 3       |
| Unrefrigerated Warehouse-No | 16.60      | 8.40       | 6.90        | 59.00      | 0.00       | 41.00       | 92      | 5           | 3       |

#### 4.4 Fleet Mix

| Land Use                            | LDA      | LDT1     | LDT2     | MDV      | LHD1     | LHD2     | MHD      | HHD      | OBUS     | UBUS     | MCY      | SBUS     | MH       |
|-------------------------------------|----------|----------|----------|----------|----------|----------|----------|----------|----------|----------|----------|----------|----------|
| Enclosed Parking with Elevator      | 0.542639 | 0.062168 | 0.185423 | 0.128137 | 0.023809 | 0.006526 | 0.012163 | 0.008660 | 0.000816 | 0.000502 | 0.024766 | 0.000746 | 0.003644 |
| General Office Building             | 0.542639 | 0.062168 | 0.185423 | 0.128137 | 0.023809 | 0.006526 | 0.012163 | 0.008660 | 0.000816 | 0.000502 | 0.024766 | 0.000746 | 0.003644 |
| Other Non-Asphalt Surfaces          | 0.542639 | 0.062168 | 0.185423 | 0.128137 | 0.023809 | 0.006526 | 0.012163 | 0.008660 | 0.000816 | 0.000502 | 0.024766 | 0.000746 | 0.003644 |
| Parking Lot                         | 0.542639 | 0.062168 | 0.185423 | 0.128137 | 0.023809 | 0.006526 | 0.012163 | 0.008660 | 0.000816 | 0.000502 | 0.024766 | 0.000746 | 0.003644 |
| Unrefrigerated Warehouse-No<br>Rail | 0.542639 | 0.062168 | 0.185423 | 0.128137 | 0.023809 | 0.006526 | 0.012163 | 0.008660 | 0.000816 | 0.000502 | 0.024766 | 0.000746 | 0.003644 |

### 5.0 Energy Detail

Historical Energy Use: N

#### **5.1 Mitigation Measures Energy**

CalEEMod Version: CalEEMod.2020.4.0 Page 34 of 45 Date: 1/21/2023 7:44 AM

#### Ontario International Airport South Airport Cargo Center Project - Phase 1 - South Coast Air Basin, Annual

#### EMFAC Off-Model Adjustment Factors for Gasoline Light Duty Vehicle to Account for the SAFE Vehicle Rule Applied

|                            | ROG    | NOx    | СО     | SO2    | Fugitive<br>PM10 | Exhaust<br>PM10 | PM10<br>Total | Fugitive<br>PM2.5 | Exhaust<br>PM2.5 | PM2.5<br>Total | Bio- CO2 | NBio- CO2 | Total CO2 | CH4    | N2O    | CO2e   |
|----------------------------|--------|--------|--------|--------|------------------|-----------------|---------------|-------------------|------------------|----------------|----------|-----------|-----------|--------|--------|--------|
| Category                   |        |        |        |        | ton              | s/yr            |               |                   |                  |                | MT       | /yr       |           |        |        |        |
| Electricity<br>Mitigated   |        |        |        |        |                  | 0.0000          | 0.0000        |                   | 0.0000           | 0.0000         | 0.0000   | 0.0000    | 0.0000    | 0.0000 | 0.0000 | 0.0000 |
| Electricity<br>Unmitigated |        |        |        |        |                  | 0.0000          | 0.0000        |                   | 0.0000           | 0.0000         | 0.0000   | 0.0000    | 0.0000    | 0.0000 | 0.0000 | 0.0000 |
| NaturalGas<br>Mitigated    | 0.0000 | 0.0000 | 0.0000 | 0.0000 |                  | 0.0000          | 0.0000        |                   | 0.0000           | 0.0000         | 0.0000   | 0.0000    | 0.0000    | 0.0000 | 0.0000 | 0.0000 |
| NaturalGas<br>Unmitigated  | 0.0000 | 0.0000 | 0.0000 | 0.0000 |                  | 0.0000          | 0.0000        |                   | 0.0000           | 0.0000         | 0.0000   | 0.0000    | 0.0000    | 0.0000 | 0.0000 | 0.0000 |

#### EMFAC Off-Model Adjustment Factors for Gasoline Light Duty Vehicle to Account for the SAFE Vehicle Rule Applied

### **5.2 Energy by Land Use - NaturalGas**

#### **Unmitigated**

|  | NaturalGa<br>s Use | ROG    | NOx    | CO     | SO2    | Fugitive<br>PM10 | Exhaust<br>PM10 | PM10<br>Total | Fugitive<br>PM2.5 | Exhaust<br>PM2.5 | PM2.5<br>Total | Bio- CO2 | NBio- CO2 | Total CO2 | CH4    | N2O    | CO2e   |
|--|--------------------|--------|--------|--------|--------|------------------|-----------------|---------------|-------------------|------------------|----------------|----------|-----------|-----------|--------|--------|--------|
| Land Use                               | kBTU/yr            |        |        |        |        | ton              | s/yr            |               |                   |                  |                |          |           | MT        | /yr    |        |        |
| Enclosed Parking with Elevator         | 0                  | 0.0000 | 0.0000 | 0.0000 | 0.0000 |                  | 0.0000          | 0.0000        | <br>              | 0.0000           | 0.0000         | 0.0000   | 0.0000    | 0.0000    | 0.0000 | 0.0000 | 0.0000 |
| General Office<br>Building             | 0                  | 0.0000 | 0.0000 | 0.0000 | 0.0000 |                  | 0.0000          | 0.0000        |                   | 0.0000           | 0.0000         | 0.0000   | 0.0000    | 0.0000    | 0.0000 | 0.0000 | 0.0000 |
| Other Non-<br>Asphalt Surfaces         | 0                  | 0.0000 | 0.0000 | 0.0000 | 0.0000 |                  | 0.0000          | 0.0000        |                   | 0.0000           | 0.0000         | 0.0000   | 0.0000    | 0.0000    | 0.0000 | 0.0000 | 0.0000 |
| Parking Lot                            | 0                  | 0.0000 | 0.0000 | 0.0000 | 0.0000 |                  | 0.0000          | 0.0000        |                   | 0.0000           | 0.0000         | 0.0000   | 0.0000    | 0.0000    | 0.0000 | 0.0000 | 0.0000 |
| Unrefrigerated<br>Warehouse-No<br>Rail | 0                  | 0.0000 | 0.0000 | 0.0000 | 0.0000 |                  | 0.0000          | 0.0000        |                   | 0.0000           | 0.0000         | 0.0000   | 0.0000    | 0.0000    | 0.0000 | 0.0000 | 0.0000 |
| Total                                  |                    | 0.0000 | 0.0000 | 0.0000 | 0.0000 |                  | 0.0000          | 0.0000        |                   | 0.0000           | 0.0000         | 0.0000   | 0.0000    | 0.0000    | 0.0000 | 0.0000 | 0.0000 |

#### EMFAC Off-Model Adjustment Factors for Gasoline Light Duty Vehicle to Account for the SAFE Vehicle Rule Applied

### **5.2 Energy by Land Use - NaturalGas**

#### **Mitigated**

|  | NaturalGa<br>s Use | ROG    | NOx    | CO     | SO2    | Fugitive<br>PM10 | Exhaust<br>PM10 | PM10<br>Total | Fugitive<br>PM2.5 | Exhaust<br>PM2.5 | PM2.5<br>Total | Bio- CO2 | NBio- CO2 | Total CO2 | CH4    | N2O    | CO2e   |
|--|--------------------|--------|--------|--------|--------|------------------|-----------------|---------------|-------------------|------------------|----------------|----------|-----------|-----------|--------|--------|--------|
| Land Use                               | kBTU/yr            |        |        |        |        | ton              | s/yr            |               |                   |                  | MT             | /yr      |           |           |        |        |        |
| Enclosed Parking with Elevator         | 0                  | 0.0000 | 0.0000 | 0.0000 | 0.0000 |                  | 0.0000          | 0.0000        | <br>              | 0.0000           | 0.0000         | 0.0000   | 0.0000    | 0.0000    | 0.0000 | 0.0000 | 0.0000 |
| General Office<br>Building             | 0                  | 0.0000 | 0.0000 | 0.0000 | 0.0000 |                  | 0.0000          | 0.0000        |                   | 0.0000           | 0.0000         | 0.0000   | 0.0000    | 0.0000    | 0.0000 | 0.0000 | 0.0000 |
| Other Non-<br>Asphalt Surfaces         | 0                  | 0.0000 | 0.0000 | 0.0000 | 0.0000 |                  | 0.0000          | 0.0000        | <br> <br> <br>    | 0.0000           | 0.0000         | 0.0000   | 0.0000    | 0.0000    | 0.0000 | 0.0000 | 0.0000 |
| Parking Lot                            | 0                  | 0.0000 | 0.0000 | 0.0000 | 0.0000 |                  | 0.0000          | 0.0000        |                   | 0.0000           | 0.0000         | 0.0000   | 0.0000    | 0.0000    | 0.0000 | 0.0000 | 0.0000 |
| Unrefrigerated<br>Warehouse-No<br>Rail | 0                  | 0.0000 | 0.0000 | 0.0000 | 0.0000 |                  | 0.0000          | 0.0000        |                   | 0.0000           | 0.0000         | 0.0000   | 0.0000    | 0.0000    | 0.0000 | 0.0000 | 0.0000 |
| Total                                  |                    | 0.0000 | 0.0000 | 0.0000 | 0.0000 |                  | 0.0000          | 0.0000        |                   | 0.0000           | 0.0000         | 0.0000   | 0.0000    | 0.0000    | 0.0000 | 0.0000 | 0.0000 |

#### EMFAC Off-Model Adjustment Factors for Gasoline Light Duty Vehicle to Account for the SAFE Vehicle Rule Applied

## 5.3 Energy by Land Use - Electricity Unmitigated

|  | Electricity<br>Use | Total CO2 | CH4    | N2O    | CO2e   |
|--|--------------------|-----------|--------|--------|--------|
| Land Use                               | kWh/yr             |           | MT     | /yr    |        |
| Enclosed Parking<br>with Elevator      | 0                  | 0.0000    | 0.0000 | 0.0000 | 0.0000 |
| General Office<br>Building             | 0                  | 0.0000    | 0.0000 | 0.0000 | 0.0000 |
| Other Non-<br>Asphalt Surfaces         | 0                  | 0.0000    | 0.0000 | 0.0000 | 0.0000 |
| Parking Lot                            | 0                  | 0.0000    | 0.0000 | 0.0000 | 0.0000 |
| Unrefrigerated<br>Warehouse-No<br>Rail | 0                  | 0.0000    | 0.0000 | 0.0000 | 0.0000 |
| Total                                  |                    | 0.0000    | 0.0000 | 0.0000 | 0.0000 |

CalEEMod Version: CalEEMod.2020.4.0 Page 38 of 45 Date: 1/21/2023 7:44 AM

Ontario International Airport South Airport Cargo Center Project - Phase 1 - South Coast Air Basin, Annual

#### EMFAC Off-Model Adjustment Factors for Gasoline Light Duty Vehicle to Account for the SAFE Vehicle Rule Applied

## 5.3 Energy by Land Use - Electricity

#### **Mitigated**

|  | Electricity<br>Use | Total CO2 | CH4    | N2O    | CO2e   |
|--|--------------------|-----------|--------|--------|--------|
| Land Use                               | kWh/yr             |           | MT     | /yr    |        |
| Enclosed Parking with Elevator         | 0                  | 0.0000    | 0.0000 | 0.0000 | 0.0000 |
| General Office<br>Building             | 0                  | 0.0000    | 0.0000 | 0.0000 | 0.0000 |
| Other Non-<br>Asphalt Surfaces         | 0                  | 0.0000    | 0.0000 | 0.0000 | 0.0000 |
| Parking Lot                            | 0                  | 0.0000    | 0.0000 | 0.0000 | 0.0000 |
| Unrefrigerated<br>Warehouse-No<br>Rail | 0                  | 0.0000    | 0.0000 | 0.0000 | 0.0000 |
| Total                                  |                    | 0.0000    | 0.0000 | 0.0000 | 0.0000 |

### 6.0 Area Detail

#### **6.1 Mitigation Measures Area**

CalEEMod Version: CalEEMod.2020.4.0 Page 39 of 45 Date: 1/21/2023 7:44 AM

#### Ontario International Airport South Airport Cargo Center Project - Phase 1 - South Coast Air Basin, Annual

#### EMFAC Off-Model Adjustment Factors for Gasoline Light Duty Vehicle to Account for the SAFE Vehicle Rule Applied

|             | ROG    | NOx             | СО     | SO2    | Fugitive<br>PM10 | Exhaust<br>PM10 | PM10<br>Total   | Fugitive<br>PM2.5 | Exhaust<br>PM2.5 | PM2.5<br>Total  | Bio- CO2 | NBio- CO2 | Total CO2 | CH4             | N2O    | CO2e   |
|-------------|--------|-----------------|--------|--------|------------------|-----------------|-----------------|-------------------|------------------|-----------------|----------|-----------|-----------|-----------------|--------|--------|
| Category    |        |                 |        |        | ton              | s/yr            |                 |                   |                  |                 |          |           | MT        | /yr             |        |        |
| Mitigated   | 2.8367 | 4.2000e-<br>004 | 0.0466 | 0.0000 |                  | 1.7000e-<br>004 | 1.7000e-<br>004 |                   | 1.7000e-<br>004  | 1.7000e-<br>004 | 0.0000   | 0.0909    | 0.0909    | 2.4000e-<br>004 | 0.0000 | 0.0968 |
| Unmitigated | 2.8367 | 4.2000e-<br>004 | 0.0466 | 0.0000 |                  | 1.7000e-<br>004 | 1.7000e-<br>004 |                   | 1.7000e-<br>004  | 1.7000e-<br>004 | 0.0000   | 0.0909    | 0.0909    | 2.4000e-<br>004 | 0.0000 | 0.0968 |

## 6.2 Area by SubCategory

#### **Unmitigated**

|                          | ROG             | NOx             | СО     | SO2    | Fugitive<br>PM10 | Exhaust<br>PM10 | PM10<br>Total   | Fugitive<br>PM2.5 | Exhaust<br>PM2.5 | PM2.5<br>Total  | Bio- CO2 | NBio- CO2 | Total CO2 | CH4             | N2O    | CO2e   |
|--------------------------|-----------------|-----------------|--------|--------|------------------|-----------------|-----------------|-------------------|------------------|-----------------|----------|-----------|-----------|-----------------|--------|--------|
| SubCategory              | tons/yr MT/yr   |                 |        |        |                  |                 |                 |                   |                  |                 |          | /yr       |           |                 |        |        |
| Architectural<br>Coating | 0.3460          |                 |        |        |                  | 0.0000          | 0.0000          |                   | 0.0000           | 0.0000          | 0.0000   | 0.0000    | 0.0000    | 0.0000          | 0.0000 | 0.0000 |
| Consumer<br>Products     | 2.4865          |                 |        |        |                  | 0.0000          | 0.0000          |                   | 0.0000           | 0.0000          | 0.0000   | 0.0000    | 0.0000    | 0.0000          | 0.0000 | 0.0000 |
| Landscaping              | 4.2900e-<br>003 | 4.2000e-<br>004 | 0.0466 | 0.0000 |                  | 1.7000e-<br>004 | 1.7000e-<br>004 |                   | 1.7000e-<br>004  | 1.7000e-<br>004 | 0.0000   | 0.0909    | 0.0909    | 2.4000e-<br>004 | 0.0000 | 0.0968 |
| Total                    | 2.8367          | 4.2000e-<br>004 | 0.0466 | 0.0000 |                  | 1.7000e-<br>004 | 1.7000e-<br>004 |                   | 1.7000e-<br>004  | 1.7000e-<br>004 | 0.0000   | 0.0909    | 0.0909    | 2.4000e-<br>004 | 0.0000 | 0.0968 |

CalEEMod Version: CalEEMod.2020.4.0 Page 40 of 45 Date: 1/21/2023 7:44 AM

Ontario International Airport South Airport Cargo Center Project - Phase 1 - South Coast Air Basin, Annual

#### EMFAC Off-Model Adjustment Factors for Gasoline Light Duty Vehicle to Account for the SAFE Vehicle Rule Applied

### 6.2 Area by SubCategory

#### **Mitigated**

|                          | ROG             | NOx             | СО     | SO2    | Fugitive<br>PM10 | Exhaust<br>PM10 | PM10<br>Total   | Fugitive<br>PM2.5 | Exhaust<br>PM2.5 | PM2.5<br>Total  | Bio- CO2 | NBio- CO2 | Total CO2 | CH4             | N2O    | CO2e   |
|--------------------------|-----------------|-----------------|--------|--------|------------------|-----------------|-----------------|-------------------|------------------|-----------------|----------|-----------|-----------|-----------------|--------|--------|
| SubCategory              | tons/yr         |                 |        |        |                  |                 |                 | MT/yr             |                  |                 |          |           |           |                 |        |        |
| Architectural<br>Coating | 0.3460          |                 |        |        |                  | 0.0000          | 0.0000          | <br>              | 0.0000           | 0.0000          | 0.0000   | 0.0000    | 0.0000    | 0.0000          | 0.0000 | 0.0000 |
| Consumer<br>Products     | 2.4865          |                 |        |        |                  | 0.0000          | 0.0000          |                   | 0.0000           | 0.0000          | 0.0000   | 0.0000    | 0.0000    | 0.0000          | 0.0000 | 0.0000 |
| Landscaping              | 4.2900e-<br>003 | 4.2000e-<br>004 | 0.0466 | 0.0000 |                  | 1.7000e-<br>004 | 1.7000e-<br>004 |                   | 1.7000e-<br>004  | 1.7000e-<br>004 | 0.0000   | 0.0909    | 0.0909    | 2.4000e-<br>004 | 0.0000 | 0.0968 |
| Total                    | 2.8367          | 4.2000e-<br>004 | 0.0466 | 0.0000 |                  | 1.7000e-<br>004 | 1.7000e-<br>004 |                   | 1.7000e-<br>004  | 1.7000e-<br>004 | 0.0000   | 0.0909    | 0.0909    | 2.4000e-<br>004 | 0.0000 | 0.0968 |

### 7.0 Water Detail

## 7.1 Mitigation Measures Water

#### EMFAC Off-Model Adjustment Factors for Gasoline Light Duty Vehicle to Account for the SAFE Vehicle Rule Applied

|   | Total CO2 | CH4    | N2O    | CO2e     |  |  |  |
|---|-----------|--------|--------|----------|--|--|--|
| Category                                | MT/yr     |        |        |          |  |  |  |
| Mitigated                               | 415.6864  | 4.8993 | 0.1187 | 573.5477 |  |  |  |
| • · · · · · · · · · · · · · · · · · · · | 415.6864  | 4.8993 | 0.1187 | 573.5477 |  |  |  |

## 7.2 Water by Land Use <u>Unmitigated</u>

|  | Indoor/Out<br>door Use | Total CO2 | CH4    | N2O    | CO2e     |  |  |  |
|--|------------------------|-----------|--------|--------|----------|--|--|--|
| Land Use                               | Mgal                   | MT/yr     |        |        |          |  |  |  |
| Enclosed Parking<br>with Elevator      | 0/0                    | 0.0000    | 0.0000 | 0.0000 | 0.0000   |  |  |  |
| General Office<br>Building             | 19.2841 /<br>11.8193   | 73.9368   | 0.6341 | 0.0155 | 94.4175  |  |  |  |
| Other Non-<br>Asphalt Surfaces         | 0/0                    | 0.0000    | 0.0000 | 0.0000 | 0.0000   |  |  |  |
| Parking Lot                            | 0/0                    | 0.0000    | 0.0000 | 0.0000 | 0.0000   |  |  |  |
| Unrefrigerated<br>Warehouse-No<br>Rail | 130.117 /<br>0         | 341.7496  | 4.2652 | 0.1032 | 479.1302 |  |  |  |
| Total                                  |                        | 415.6864  | 4.8993 | 0.1187 | 573.5477 |  |  |  |

CalEEMod Version: CalEEMod.2020.4.0 Page 42 of 45 Date: 1/21/2023 7:44 AM

Ontario International Airport South Airport Cargo Center Project - Phase 1 - South Coast Air Basin, Annual

#### EMFAC Off-Model Adjustment Factors for Gasoline Light Duty Vehicle to Account for the SAFE Vehicle Rule Applied

#### 7.2 Water by Land Use

#### **Mitigated**

|  | Indoor/Out<br>door Use | Total CO2 | CH4    | N2O    | CO2e     |  |  |  |
|--|------------------------|-----------|--------|--------|----------|--|--|--|
| Land Use                               | Mgal                   | MT/yr     |        |        |          |  |  |  |
| Enclosed Parking with Elevator         | 0/0                    | 0.0000    | 0.0000 | 0.0000 | 0.0000   |  |  |  |
| General Office<br>Building             | 19.2841 /<br>11.8193   | 73.9368   | 0.6341 | 0.0155 | 94.4175  |  |  |  |
| Other Non-<br>Asphalt Surfaces         | 0/0                    | 0.0000    | 0.0000 | 0.0000 | 0.0000   |  |  |  |
| Parking Lot                            | 0/0                    | 0.0000    | 0.0000 | 0.0000 | 0.0000   |  |  |  |
| Unrefrigerated<br>Warehouse-No<br>Rail | 130.117 /<br>0         | 341.7496  | 4.2652 | 0.1032 | 479.1302 |  |  |  |
| Total                                  |                        | 415.6864  | 4.8993 | 0.1187 | 573.5477 |  |  |  |

#### 8.0 Waste Detail

#### 8.1 Mitigation Measures Waste

#### EMFAC Off-Model Adjustment Factors for Gasoline Light Duty Vehicle to Account for the SAFE Vehicle Rule Applied

#### Category/Year

|           | Total CO2 | CH4    | N2O    | CO2e     |  |
|-----------|-----------|--------|--------|----------|--|
|           | MT/yr     |        |        |          |  |
| Mitigated | 127.8478  | 7.5556 | 0.0000 | 316.7374 |  |
| • •       |           | 7.5556 | 0.0000 | 316.7374 |  |

## 8.2 Waste by Land Use <u>Unmitigated</u>

|  | Waste<br>Disposed | Total CO2 | CH4    | N2O              | CO2e     |
|--|-------------------|-----------|--------|------------------|----------|
| Land Use                               | tons              |           | МТ     | <sup>-</sup> /yr |          |
| Enclosed Parking<br>with Elevator      | 0                 | 0.0000    | 0.0000 | 0.0000           | 0.0000   |
| General Office<br>Building             | 100.91            | 20.4838   | 1.2106 | 0.0000           | 50.7478  |
| Other Non-<br>Asphalt Surfaces         | 0                 | 0.0000    | 0.0000 | 0.0000           | 0.0000   |
| Parking Lot                            | 0                 | 0.0000    | 0.0000 | 0.0000           | 0.0000   |
| Unrefrigerated<br>Warehouse-No<br>Rail | 528.91            | 107.3640  | 6.3450 | 0.0000           | 265.9896 |
| Total                                  |                   | 127.8478  | 7.5556 | 0.0000           | 316.7374 |

Date: 1/21/2023 7:44 AM

#### EMFAC Off-Model Adjustment Factors for Gasoline Light Duty Vehicle to Account for the SAFE Vehicle Rule Applied

#### 8.2 Waste by Land Use

#### **Mitigated**

|  | Waste<br>Disposed | Total CO2 | CH4    | N2O    | CO2e     |
|--|-------------------|-----------|--------|--------|----------|
| Land Use                               | tons              |           | МТ     | -/yr   |          |
| Enclosed Parking with Elevator         | 0                 | 0.0000    | 0.0000 | 0.0000 | 0.0000   |
| General Office<br>Building             | 100.91            | 20.4838   | 1.2106 | 0.0000 | 50.7478  |
| Other Non-<br>Asphalt Surfaces         | 0                 | 0.0000    | 0.0000 | 0.0000 | 0.0000   |
| Parking Lot                            | 0                 | 0.0000    | 0.0000 | 0.0000 | 0.0000   |
| Unrefrigerated<br>Warehouse-No<br>Rail | 528.91            | 107.3640  | 6.3450 | 0.0000 | 265.9896 |
| Total                                  |                   | 127.8478  | 7.5556 | 0.0000 | 316.7374 |

## 9.0 Operational Offroad

| Equipment Type | Number | Hours/Day | Days/Year | Horse Power | Load Factor | Fuel Type |
|----------------|--------|-----------|-----------|-------------|-------------|-----------|

## **10.0 Stationary Equipment**

## **Fire Pumps and Emergency Generators**

| Equipment Type | Number | Hours/Day | Hours/Year | Horse Power | Load Factor | Fuel Type |
|----------------|--------|-----------|------------|-------------|-------------|-----------|
|----------------|--------|-----------|------------|-------------|-------------|-----------|

#### **Boilers**

| Equipment Type | Number | Heat Input/Day | Heat Input/Year | Boiler Rating | Fuel Type |
|----------------|--------|----------------|-----------------|---------------|-----------|

CalEEMod Version: CalEEMod.2020.4.0 Page 45 of 45 Date: 1/21/2023 7:44 AM

Ontario International Airport South Airport Cargo Center Project - Phase 1 - South Coast Air Basin, Annual

#### EMFAC Off-Model Adjustment Factors for Gasoline Light Duty Vehicle to Account for the SAFE Vehicle Rule Applied

#### **User Defined Equipment**

Equipment Type Number

## 11.0 Vegetation

CalEEMod Version: CalEEMod.2020.4.0 Page 1 of 37 Date: 1/21/2023 7:45 AM

Ontario International Airport South Airport Cargo Center Project - Phase 1 - South Coast Air Basin, Summer

#### EMFAC Off-Model Adjustment Factors for Gasoline Light Duty Vehicle to Account for the SAFE Vehicle Rule Applied

## Ontario International Airport South Airport Cargo Center Project - Phase 1 South Coast Air Basin, Summer

#### 1.0 Project Characteristics

#### 1.1 Land Usage

| Land Uses                        | Size     | Metric   | Lot Acreage | Floor Surface Area | Population |
|----------------------------------|----------|----------|-------------|--------------------|------------|
| General Office Building          | 101.50   | 1000sqft | 1.00        | 101,500.00         | 0          |
| General Office Building          | 7.00     | 1000sqft | 0.00        | 7,000.00           | 0          |
| Unrefrigerated Warehouse-No Rail | 508.68   | 1000sqft | 5.00        | 508,675.00         | 0          |
| Unrefrigerated Warehouse-No Rail | 27.00    | 1000sqft | 0.50        | 27,000.00          | 0          |
| Enclosed Parking with Elevator   | 900.00   | Space    | 4.00        | 271,000.00         | 0          |
| Other Non-Asphalt Surfaces       | 2,047.32 | 1000sqft | 47.00       | 2,047,320.00       | 0          |
| Parking Lot                      | 33.00    | Space    | 0.30        | 15,300.00          | 0          |
| Parking Lot                      | 39.00    | Space    | 5.00        | 122,200.00         | 0          |

#### 1.2 Other Project Characteristics

UrbanizationUrbanWind Speed (m/s)2.2Precipitation Freq (Days)31

Climate Zone 10 Operational Year 2025

 Utility Company
 Southern California Edison

 CO2 Intensity
 390.98
 CH4 Intensity
 0.033
 N2O Intensity
 0.004

 (lb/MWhr)
 (lb/MWhr)
 (lb/MWhr)
 (lb/MWhr)

#### 1.3 User Entered Comments & Non-Default Data

Project Characteristics -

Land Use - Project Description

Construction Phase - Project proponent, May 12, 2022

Off-road Equipment - Project proponent, December 15, 2021

Off-road Equipment - Project proponent, December 15, 2021

#### EMFAC Off-Model Adjustment Factors for Gasoline Light Duty Vehicle to Account for the SAFE Vehicle Rule Applied

Off-road Equipment - Project proponent, December 15, 2021

Trips and VMT - Project Description

Demolition - CHA, November 22, 2021, Updated November 10, 2022

**Grading - Project Description** 

Vehicle Trips - Motor vehicle emissions estimated externally

Energy Use - Calculations due to electrical usage are performed outside of the model and project would not use natural gas.

Construction Off-road Equipment Mitigation - Basic and Enhanced Emission Reduction Measures

**Energy Mitigation -**

| Table Name              | Column Name                  | Default Value | New Value |
|-------------------------|------------------------------|---------------|-----------|
| tblAreaCoating          | Area_Nonresidential_Exterior | 322088        | 335588    |
| tblAreaCoating          | Area_Nonresidential_Interior | 966263        | 1006763   |
| tblAreaCoating          | Area_Parking                 | 147349        | 150510    |
| tblConstDustMitigation  | WaterUnpavedRoadVehicleSpeed | 0             | 15        |
| tblConstEquipMitigation | NumberOfEquipmentMitigated   | 0.00          | 8.00      |
| tblConstEquipMitigation | NumberOfEquipmentMitigated   | 0.00          | 4.00      |
| tblConstEquipMitigation | NumberOfEquipmentMitigated   | 0.00          | 6.00      |
| tblConstEquipMitigation | NumberOfEquipmentMitigated   | 0.00          | 3.00      |
| tblConstEquipMitigation | NumberOfEquipmentMitigated   | 0.00          | 1.00      |
| tblConstEquipMitigation | NumberOfEquipmentMitigated   | 0.00          | 1.00      |
| tblConstEquipMitigation | NumberOfEquipmentMitigated   | 0.00          | 3.00      |
| tblConstEquipMitigation | NumberOfEquipmentMitigated   | 0.00          | 4.00      |
| tblConstEquipMitigation | NumberOfEquipmentMitigated   | 0.00          | 2.00      |
| tblConstEquipMitigation | NumberOfEquipmentMitigated   | 0.00          | 2.00      |
| tblConstEquipMitigation | NumberOfEquipmentMitigated   | 0.00          | 2.00      |
| tblConstEquipMitigation | NumberOfEquipmentMitigated   | 0.00          | 2.00      |

| tblConstEquipMitigation | NumberOfEquipmentMitigated | 0.00      | 2.00         |
|-------------------------|----------------------------|-----------|--------------|
| tblConstEquipMitigation | NumberOfEquipmentMitigated | 0.00      | 4.00         |
| tblConstEquipMitigation | NumberOfEquipmentMitigated | 0.00      | 4.00         |
| tblConstEquipMitigation | NumberOfEquipmentMitigated | 0.00      | 2.00         |
| tblConstEquipMitigation | NumberOfEquipmentMitigated | 0.00      | 8.00         |
| tblConstEquipMitigation | NumberOfEquipmentMitigated | 0.00      | 3.00         |
| tblConstEquipMitigation | Tier                       | No Change | Tier 4 Final |
| tblConstEquipMitigation | Tier                       | No Change | Tier 4 Final |
| tblConstEquipMitigation | Tier                       | No Change | Tier 4 Final |
| tblConstEquipMitigation | Tier                       | No Change | Tier 4 Final |
| tblConstEquipMitigation | Tier                       | No Change | Tier 4 Final |
| tblConstEquipMitigation | Tier                       | No Change | Tier 4 Final |
| tblConstEquipMitigation | Tier                       | No Change | Tier 4 Final |
| tblConstEquipMitigation | Tier                       | No Change | Tier 4 Final |
| tblConstEquipMitigation | Tier                       | No Change | Tier 4 Final |
| tblConstEquipMitigation | Tier                       | No Change | Tier 4 Final |
| tblConstEquipMitigation | Tier                       | No Change | Tier 4 Final |
| tblConstEquipMitigation | Tier                       | No Change | Tier 4 Final |
| tblConstEquipMitigation | Tier                       | No Change | Tier 4 Final |
| tblConstEquipMitigation | Tier                       | No Change | Tier 4 Final |
| tblConstEquipMitigation | Tier                       | No Change | Tier 4 Final |
| tblConstEquipMitigation | Tier                       | No Change | Tier 4 Final |
| tblConstEquipMitigation | Tier                       | No Change | Tier 4 Final |
| tblConstEquipMitigation | Tier                       | No Change | Tier 4 Final |
| tblConstEquipMitigation | Tier                       | No Change | Tier 4 Final |
| tblConstructionPhase    | NumDays                    | 70.00     | 87.00        |
| tblConstructionPhase    | NumDays                    | 40.00     | 122.00       |
| tblConstructionPhase    | NumDays                    | 1,110.00  | 154.00       |
| tblConstructionPhase    | NumDays                    | 1,110.00  | 264.00       |

| tblConstructionPhase | NumDays           | 75.00      | 155.00     |
|----------------------|-------------------|------------|------------|
| tblConstructionPhase | NumDays           | 1,110.00   | 208.00     |
| tblEnergyUse         | LightingElect     | 1.75       | 0.00       |
| tblEnergyUse         | LightingElect     | 3.66       | 0.00       |
| tblEnergyUse         | LightingElect     | 0.35       | 0.00       |
| tblEnergyUse         | LightingElect     | 1.17       | 0.00       |
| tblEnergyUse         | NT24E             | 0.19       | 0.00       |
| tblEnergyUse         | NT24E             | 2.79       | 0.00       |
| tblEnergyUse         | NT24E             | 0.82       | 0.00       |
| tblEnergyUse         | NT24NG            | 0.03       | 0.00       |
| tblEnergyUse         | T24E              | 3.50       | 0.00       |
| tblEnergyUse         | T24E              | 2.74       | 0.00       |
| tblEnergyUse         | T24E              | 0.33       | 0.00       |
| tblEnergyUse         | T24NG             | 3.43       | 0.00       |
| tblEnergyUse         | T24NG             | 1.98       | 0.00       |
| tblGrading           | AcresOfGrading    | 122.00     | 62.00      |
| tblGrading           | MaterialImported  | 0.00       | 107,000.00 |
| tblLandUse           | LandUseSquareFeet | 508,680.00 | 508,675.00 |
| tblLandUse           | LandUseSquareFeet | 360,000.00 | 271,000.00 |
| tblLandUse           | LandUseSquareFeet | 13,200.00  | 15,300.00  |
| tblLandUse           | LandUseSquareFeet | 15,600.00  | 122,200.00 |
| tblLandUse           | LotAcreage        | 2.33       | 1.00       |
| tblLandUse           | LotAcreage        | 0.16       | 0.00       |
| tblLandUse           | LotAcreage        | 0.62       | 0.50       |
| tblLandUse           | LotAcreage        | 11.68      | 5.00       |
| tblLandUse           | LotAcreage        | 8.10       | 4.00       |
| tblLandUse           | LotAcreage        | 0.35       | 5.00       |
| tblOffRoadEquipment  | HorsePower        | 158.00     | 450.00     |
| tblOffRoadEquipment  | HorsePower        | 89.00      | 50.00      |

| tblOffRoadEquipment | HorsePower                 | 130.00 | 350.00 |
|---------------------|----------------------------|--------|--------|
| tblOffRoadEquipment | HorsePower                 | 80.00  | 120.00 |
| tblOffRoadEquipment | HorsePower                 | 247.00 | 250.00 |
| tblOffRoadEquipment | HorsePower                 | 97.00  | 120.00 |
| tblOffRoadEquipment | HorsePower                 | 97.00  | 120.00 |
| tblOffRoadEquipment | HorsePower                 | 97.00  | 120.00 |
| tblOffRoadEquipment | HorsePower                 | 46.00  | 10.00  |
| tblOffRoadEquipment | HorsePower                 | 63.00  | 75.00  |
| tblOffRoadEquipment | HorsePower                 | 63.00  | 75.00  |
| tblOffRoadEquipment | HorsePower                 | 158.00 | 425.00 |
| tblOffRoadEquipment | HorsePower                 | 187.00 | 200.00 |
| tblOffRoadEquipment | HorsePower                 | 402.00 | 300.00 |
| tblOffRoadEquipment | HorsePower                 | 172.00 | 425.00 |
| tblOffRoadEquipment | HorsePower                 | 172.00 | 385.00 |
| tblOffRoadEquipment | HorsePower                 | 8.00   | 250.00 |
| tblOffRoadEquipment | HorsePower                 | 84.00  | 200.00 |
| tblOffRoadEquipment | HorsePower                 | 84.00  | 200.00 |
| tblOffRoadEquipment | HorsePower                 | 80.00  | 120.00 |
| tblOffRoadEquipment | HorsePower                 | 65.00  | 225.00 |
| tblOffRoadEquipment | OffRoadEquipmentUnitAmount | 1.00   | 0.00   |
| tblOffRoadEquipment | OffRoadEquipmentUnitAmount | 1.00   | 2.00   |
| tblOffRoadEquipment | OffRoadEquipmentUnitAmount | 1.00   | 2.00   |
| tblOffRoadEquipment | OffRoadEquipmentUnitAmount | 1.00   | 0.00   |
| tblOffRoadEquipment | OffRoadEquipmentUnitAmount | 3.00   | 0.00   |
| tblOffRoadEquipment | OffRoadEquipmentUnitAmount | 3.00   | 0.00   |
| tblOffRoadEquipment | OffRoadEquipmentUnitAmount | 1.00   | 0.00   |
| tblOffRoadEquipment | OffRoadEquipmentUnitAmount | 1.00   | 0.00   |
| tblOffRoadEquipment | OffRoadEquipmentUnitAmount | 3.00   | 2.00   |
| tblOffRoadEquipment | OffRoadEquipmentUnitAmount | 3.00   | 2.00   |

#### EMFAC Off-Model Adjustment Factors for Gasoline Light Duty Vehicle to Account for the SAFE Vehicle Rule Applied

| tblOffRoadEquipment | OffRoadEquipmentUnitAmount | 3.00           | 2.00           |
|---------------------|----------------------------|----------------|----------------|
| tblOffRoadEquipment | OffRoadEquipmentUnitAmount | 3.00           | 1.00           |
| tblOffRoadEquipment | OffRoadEquipmentUnitAmount | 4.00           | 0.00           |
| tblOffRoadEquipment | OffRoadEquipmentUnitAmount | 1.00           | 0.00           |
| tblOffRoadEquipment | OffRoadEquipmentUnitAmount | 1.00           | 2.00           |
| tblOffRoadEquipment | UsageHours                 | 7.00           | 8.00           |
| tblOffRoadEquipment | UsageHours                 | 7.00           | 8.00           |
| tblOffRoadEquipment | UsageHours                 | 7.00           | 8.00           |
| tblSolidWaste       | SolidWasteGenerationRate   | 503.54         | 528.91         |
| tblTripsAndVMT      | VendorTripNumber           | 508.00         | 17.00          |
| tblTripsAndVMT      | VendorTripNumber           | 508.00         | 100.00         |
| tblTripsAndVMT      | VendorTripNumber           | 508.00         | 100.00         |
| tblTripsAndVMT      | WorkerTripNumber           | 25.00          | 20.00          |
| tblTripsAndVMT      | WorkerTripNumber           | 1,291.00       | 43.00          |
| tblTripsAndVMT      | WorkerTripNumber           | 1,291.00       | 240.00         |
| tblTripsAndVMT      | WorkerTripNumber           | 1,291.00       | 240.00         |
| tblVehicleTrips     | ST_TR                      | 2.21           | 0.00           |
| tblVehicleTrips     | ST_TR                      | 1.74           | 0.00           |
| tblVehicleTrips     | SU_TR                      | 0.70           | 0.00           |
| tblVehicleTrips     | SU_TR                      | 1.74           | 0.00           |
| tblVehicleTrips     | WD_TR                      | 9.74           | 0.00           |
| tblVehicleTrips     | WD_TR                      | 1.74           | 0.00           |
| tblWater            | IndoorWaterUseRate         | 123,876,000.00 | 130,117,437.50 |

## 2.0 Emissions Summary

CalEEMod Version: CalEEMod.2020.4.0 Page 7 of 37 Date: 1/21/2023 7:45 AM

#### Ontario International Airport South Airport Cargo Center Project - Phase 1 - South Coast Air Basin, Summer

#### EMFAC Off-Model Adjustment Factors for Gasoline Light Duty Vehicle to Account for the SAFE Vehicle Rule Applied

#### 2.1 Overall Construction (Maximum Daily Emission)

#### **Unmitigated Construction**

|         | ROG    | NOx     | CO      | SO2    | Fugitive<br>PM10 | Exhaust<br>PM10 | PM10<br>Total | Fugitive<br>PM2.5 | Exhaust<br>PM2.5 | PM2.5<br>Total | Bio- CO2 | NBio- CO2       | Total CO2       | CH4    | N2O    | CO2e            |
|---------|--------|---------|---------|--------|------------------|-----------------|---------------|-------------------|------------------|----------------|----------|-----------------|-----------------|--------|--------|-----------------|
| Year    |        |         |         |        | lb/d             | day             |               |                   |                  |                |          |                 | lb/d            | lay    |        |                 |
| 2023    | 9.4475 | 93.3743 | 85.2132 | 0.3058 | 18.9027          | 3.3615          | 22.0824       | 8.3774            | 3.0964           | 11.3384        | 0.0000   | 30,759.65<br>17 | 30,759.65<br>17 | 7.2191 | 1.5115 | 31,345.43<br>45 |
| 2024    | 7.4182 | 66.1944 | 79.4931 | 0.2203 | 6.8692           | 2.4384          | 9.0801        | 1.8508            | 2.2711           | 3.9085         | 0.0000   | 21,909.73<br>51 | 21,909.73<br>51 | 3.9066 | 0.6679 | 22,204.29<br>63 |
| Maximum | 9.4475 | 93.3743 | 85.2132 | 0.3058 | 18.9027          | 3.3615          | 22.0824       | 8.3774            | 3.0964           | 11.3384        | 0.0000   | 30,759.65<br>17 | 30,759.65<br>17 | 7.2191 | 1.5115 | 31,345.43<br>45 |

#### **Mitigated Construction**

|         | ROG    | NOx     | СО       | SO2    | Fugitive<br>PM10 | Exhaust<br>PM10 | PM10<br>Total | Fugitive<br>PM2.5 | Exhaust<br>PM2.5 | PM2.5<br>Total | Bio- CO2 | NBio- CO2       | Total CO2       | CH4    | N2O    | CO2e            |
|---------|--------|---------|----------|--------|------------------|-----------------|---------------|-------------------|------------------|----------------|----------|-----------------|-----------------|--------|--------|-----------------|
| Year    |        |         |          |        | lb/d             | day             |               |                   |                  |                |          |                 | lb/d            | lay    |        |                 |
| 2023    | 3.6276 | 29.0819 | 113.7696 | 0.3058 | 11.1665          | 0.4593          | 11.6039       | 4.2942            | 0.4546           | 4.7249         | 0.0000   | 30,759.65<br>17 | 30,759.65<br>17 | 7.2191 | 1.5115 | 31,345.43<br>45 |
| 2024    | 3.4335 | 17.4732 | 96.8607  | 0.2203 | 6.8692           | 0.2856          | 7.1540        | 1.8508            | 0.2831           | 2.1314         | 0.0000   | 21,909.73<br>51 | 21,909.73<br>51 | 3.9066 | 0.6679 | 22,204.29<br>63 |
| Maximum | 3.6276 | 29.0819 | 113.7696 | 0.3058 | 11.1665          | 0.4593          | 11.6039       | 4.2942            | 0.4546           | 4.7249         | 0.0000   | 30,759.65<br>17 | 30,759.65<br>17 | 7.2191 | 1.5115 | 31,345.43<br>45 |

CalEEMod Version: CalEEMod.2020.4.0 Page 8 of 37 Date: 1/21/2023 7:45 AM

#### Ontario International Airport South Airport Cargo Center Project - Phase 1 - South Coast Air Basin, Summer

|                      | ROG   | NOx   | СО     | SO2  | Fugitive<br>PM10 | Exhaust<br>PM10 | PM10<br>Total | Fugitive<br>PM2.5 | Exhaust<br>PM2.5 | PM2.5<br>Total | Bio- CO2 | NBio-CO2 | Total CO2 | CH4  | N20  | CO2e |
|----------------------|-------|-------|--------|------|------------------|-----------------|---------------|-------------------|------------------|----------------|----------|----------|-----------|------|------|------|
| Percent<br>Reduction | 58.13 | 70.82 | -27.88 | 0.00 | 30.02            | 87.16           | 39.81         | 39.92             | 86.26            | 55.03          | 0.00     | 0.00     | 0.00      | 0.00 | 0.00 | 0.00 |

CalEEMod Version: CalEEMod.2020.4.0 Page 9 of 37 Date: 1/21/2023 7:45 AM

#### Ontario International Airport South Airport Cargo Center Project - Phase 1 - South Coast Air Basin, Summer

#### EMFAC Off-Model Adjustment Factors for Gasoline Light Duty Vehicle to Account for the SAFE Vehicle Rule Applied

## 2.2 Overall Operational

#### **Unmitigated Operational**

|          | ROG     | NOx             | СО     | SO2             | Fugitive<br>PM10 | Exhaust<br>PM10 | PM10<br>Total   | Fugitive<br>PM2.5 | Exhaust<br>PM2.5 | PM2.5<br>Total  | Bio- CO2 | NBio- CO2 | Total CO2 | CH4             | N2O    | CO2e   |
|----------|---------|-----------------|--------|-----------------|------------------|-----------------|-----------------|-------------------|------------------|-----------------|----------|-----------|-----------|-----------------|--------|--------|
| Category |         |                 |        |                 | lb/d             | day             |                 |                   |                  |                 |          |           | lb/c      | day             |        |        |
| Area     | 15.5546 | 3.3800e-<br>003 | 0.3731 | 3.0000e-<br>005 |                  | 1.3300e-<br>003 | 1.3300e-<br>003 |                   | 1.3300e-<br>003  | 1.3300e-<br>003 |          | 0.8018    | 0.8018    | 2.0900e-<br>003 |        | 0.8539 |
| Energy   | 0.0000  | 0.0000          | 0.0000 | 0.0000          |                  | 0.0000          | 0.0000          |                   | 0.0000           | 0.0000          |          | 0.0000    | 0.0000    | 0.0000          | 0.0000 | 0.0000 |
| Mobile   | 0.0000  | 0.0000          | 0.0000 | 0.0000          | 0.0000           | 0.0000          | 0.0000          | 0.0000            | 0.0000           | 0.0000          |          | 0.0000    | 0.0000    | 0.0000          | 0.0000 | 0.0000 |
| Total    | 15.5546 | 3.3800e-<br>003 | 0.3731 | 3.0000e-<br>005 | 0.0000           | 1.3300e-<br>003 | 1.3300e-<br>003 | 0.0000            | 1.3300e-<br>003  | 1.3300e-<br>003 |          | 0.8018    | 0.8018    | 2.0900e-<br>003 | 0.0000 | 0.8539 |

#### **Mitigated Operational**

|          | ROG     | NOx             | СО     | SO2             | Fugitive<br>PM10 | Exhaust<br>PM10 | PM10<br>Total   | Fugitive<br>PM2.5 | Exhaust<br>PM2.5 | PM2.5<br>Total  | Bio- CO2 | NBio- CO2 | Total CO2 | CH4             | N2O    | CO2e   |
|----------|---------|-----------------|--------|-----------------|------------------|-----------------|-----------------|-------------------|------------------|-----------------|----------|-----------|-----------|-----------------|--------|--------|
| Category |         |                 |        |                 | lb/e             | day             |                 |                   |                  |                 |          |           | lb/c      | lay             |        |        |
| Area     | 15.5546 | 3.3800e-<br>003 | 0.3731 | 3.0000e-<br>005 |                  | 1.3300e-<br>003 | 1.3300e-<br>003 |                   | 1.3300e-<br>003  | 1.3300e-<br>003 |          | 0.8018    | 0.8018    | 2.0900e-<br>003 |        | 0.8539 |
| Energy   | 0.0000  | 0.0000          | 0.0000 | 0.0000          |                  | 0.0000          | 0.0000          |                   | 0.0000           | 0.0000          |          | 0.0000    | 0.0000    | 0.0000          | 0.0000 | 0.0000 |
| Mobile   | 0.0000  | 0.0000          | 0.0000 | 0.0000          | 0.0000           | 0.0000          | 0.0000          | 0.0000            | 0.0000           | 0.0000          |          | 0.0000    | 0.0000    | 0.0000          | 0.0000 | 0.0000 |
| Total    | 15.5546 | 3.3800e-<br>003 | 0.3731 | 3.0000e-<br>005 | 0.0000           | 1.3300e-<br>003 | 1.3300e-<br>003 | 0.0000            | 1.3300e-<br>003  | 1.3300e-<br>003 |          | 0.8018    | 0.8018    | 2.0900e-<br>003 | 0.0000 | 0.8539 |

#### EMFAC Off-Model Adjustment Factors for Gasoline Light Duty Vehicle to Account for the SAFE Vehicle Rule Applied

|                      | ROG  | NOx  | СО   | SO2  | Fugitive<br>PM10 | Exhaust<br>PM10 | PM10<br>Total | Fugitive<br>PM2.5 | Exhaust<br>PM2.5 | PM2.5<br>Total | Bio- CO2 | NBio-CO2 | Total CO2 | CH4  | N20  | CO2e |
|----------------------|------|------|------|------|------------------|-----------------|---------------|-------------------|------------------|----------------|----------|----------|-----------|------|------|------|
| Percent<br>Reduction | 0.00 | 0.00 | 0.00 | 0.00 | 0.00             | 0.00            | 0.00          | 0.00              | 0.00             | 0.00           | 0.00     | 0.00     | 0.00      | 0.00 | 0.00 | 0.00 |

## 3.0 Construction Detail

#### **Construction Phase**

| Phase<br>Number | Phase Name            | Phase Type            | Start Date | End Date   | Num Days<br>Week | Num Days | Phase Description |
|-----------------|-----------------------|-----------------------|------------|------------|------------------|----------|-------------------|
| 1               | Demolition            | Demolition            | 3/1/2023   | 6/29/2023  | 5                | 87       |                   |
| 2               | Site Preparation      | Site Preparation      | 5/26/2023  | 11/13/2023 | 5                | 122      |                   |
| 3               | Garage Construction   | Building Construction | 7/3/2023   | 2/1/2024   | 5                | 154      |                   |
| 4               | Building Construction | Building Construction | 9/1/2023   | 9/4/2024   | 5                | 264      |                   |
| 5               | Apron Paving          | Paving                | 11/15/2023 | 6/18/2024  | 5                | 155      |                   |
| 6               | MHE Installation      | Building Construction | 3/15/2024  | 12/31/2024 | 5                | 208      |                   |

Acres of Grading (Site Preparation Phase): 62

Acres of Grading (Grading Phase): 0

Acres of Paving: 56.3

Residential Indoor: 0; Residential Outdoor: 0; Non-Residential Indoor: 0; Non-Residential Outdoor: 0; Striped Parking Area: 0 (Architectural Coating – sqft)

#### **OffRoad Equipment**

| Phase Name | Offroad Equipment Type            | Amount | Usage Hours | Horse Power | Load Factor |
|------------|-----------------------------------|--------|-------------|-------------|-------------|
| Demolition | Concrete/Industrial Saws          | 0      | 8.00        | 81          | 0.73        |
| Demolition | Excavators                        | 3      | 8.00        | 450         | 0.38        |
| Demolition | Other Construction Equipment      | 3      | 8.00        | 425         | 0.42        |
| Demolition | Other Material Handling Equipment | 1      | 8.00        | 168         | 0.40        |
| Demolition | Other Material Handling Equipment | 1      | 8.00        | 168         | 0.40        |

| Demolition            | Rubber Tired Dozers          | 2 | 8.00 | 247 | 0.40 |
|-----------------------|------------------------------|---|------|-----|------|
| Site Preparation      | Excavators                   | 3 | 8.00 | 425 | 0.38 |
| Site Preparation      | Off-Highway Trucks           | 3 | 8.00 | 300 | 0.38 |
| Site Preparation      | Plate Compactors             | 2 | 8.00 | 250 | 0.43 |
| Site Preparation      | Rollers                      | 2 | 8.00 | 120 | 0.38 |
| Site Preparation      | Rubber Tired Dozers          | 2 | 8.00 | 250 | 0.40 |
| Site Preparation      | Skid Steer Loaders           | 2 | 8.00 | 225 | 0.37 |
| Site Preparation      | Tractors/Loaders/Backhoes    | 0 | 8.00 | 97  | 0.37 |
| Garage Construction   | Cranes                       | 2 | 7.00 | 231 | 0.29 |
| Garage Construction   | Forklifts                    | 0 | 8.00 | 89  | 0.20 |
| Garage Construction   | Generator Sets               | 0 | 8.00 | 84  | 0.74 |
| Garage Construction   | Pumps                        | 1 | 8.00 | 200 | 0.74 |
| Garage Construction   | Tractors/Loaders/Backhoes    | 2 | 8.00 | 120 | 0.37 |
| Garage Construction   | Welders                      | 0 | 8.00 | 46  | 0.45 |
| Building Construction | Aerial Lifts                 | 5 | 8.00 | 75  | 0.31 |
| Building Construction | Cranes                       | 2 | 7.00 | 231 | 0.29 |
| Building Construction | Forklifts                    | 0 | 8.00 | 89  | 0.20 |
| Building Construction | Generator Sets               | 1 | 8.00 | 84  | 0.74 |
| Building Construction | Pumps                        | 1 | 8.00 | 200 | 0.74 |
| Building Construction | Tractors/Loaders/Backhoes    | 3 | 7.00 | 97  | 0.37 |
| Building Construction | Tractors/Loaders/Backhoes    | 2 | 8.00 | 120 | 0.37 |
| Building Construction | Welders                      | 1 | 8.00 | 46  | 0.45 |
| Apron Paving          | Graders                      | 1 | 8.00 | 200 | 0.41 |
| Apron Paving          | Other Construction Equipment | 1 | 8.00 | 385 | 0.42 |
| Apron Paving          | Pavers                       | 2 | 8.00 | 350 | 0.42 |
| Apron Paving          | Paving Equipment             | 2 | 8.00 | 132 | 0.36 |
| Apron Paving          | Rollers                      | 2 | 8.00 | 120 | 0.38 |
| MHE Installation      | Aerial Lifts                 | 3 | 8.00 | 75  | 0.31 |
| MHE Installation      | Cranes                       | 0 | 7.00 | 231 | 0.29 |
|                       | •                            |   |      |     |      |

CalEEMod Version: CalEEMod.2020.4.0 Page 12 of 37 Date: 1/21/2023 7:45 AM

#### Ontario International Airport South Airport Cargo Center Project - Phase 1 - South Coast Air Basin, Summer

#### EMFAC Off-Model Adjustment Factors for Gasoline Light Duty Vehicle to Account for the SAFE Vehicle Rule Applied

| MHE Installation | Forklifts                 | 3 | 8.00 | 50  | 0.20 |
|------------------|---------------------------|---|------|-----|------|
| MHE Installation | Generator Sets            | 0 | 8.00 | 84  | 0.74 |
| MHE Installation | Tractors/Loaders/Backhoes | 1 | 8.00 | 120 | 0.37 |
| MHE Installation | Welders                   | 2 | 8.00 | 10  | 0.45 |

#### **Trips and VMT**

| Phase Name            | Offroad Equipment<br>Count | Worker Trip<br>Number | Vendor Trip<br>Number | Hauling Trip<br>Number | Worker Trip<br>Length | Vendor Trip<br>Length | Hauling Trip<br>Length | Worker Vehicle<br>Class | Vendor<br>Vehicle Class | Hauling<br>Vehicle Class |
|-----------------------|----------------------------|-----------------------|-----------------------|------------------------|-----------------------|-----------------------|------------------------|-------------------------|-------------------------|--------------------------|
| D 199                 | 40                         | 22.22                 | 0.00                  | 070.00                 | 1170                  |                       | 00.00                  | 1.5.4                   | LUDT M                  | LUIDT                    |
| Demolition            | 10                         | 20.00                 | 0.00                  | 876.00                 | 14.70                 | 6.90                  | 20.00                  | LD_Mix                  | HDT_Mix                 | HHDT                     |
| Site Preparation      | 14                         | 35.00                 | 0.00                  | 13,375.00              | 14.70                 | 6.90                  | 20.00                  | LD_Mix                  | HDT_Mix                 | HHDT                     |
| Garage Construction   | 5                          | 43.00                 | 17.00                 | 0.00                   | 14.70                 | 6.90                  | 20.00                  | LD_Mix                  | HDT_Mix                 | HHDT                     |
| Building Construction | 15                         | 240.00                | 100.00                | 0.00                   | 14.70                 | 6.90                  | 20.00                  | LD_Mix                  | HDT_Mix                 | HHDT                     |
| Apron Paving          | 8                          | 20.00                 | 0.00                  | 0.00                   | 14.70                 | 6.90                  | 20.00                  | LD_Mix                  | HDT_Mix                 | HHDT                     |
| MHE Installation      | 9                          | 240.00                | 100.00                | 0.00                   | 14.70                 | 6.90                  | 20.00                  | LD_Mix                  | HDT_Mix                 | HHDT                     |

## **3.1 Mitigation Measures Construction**

Use Cleaner Engines for Construction Equipment

Water Exposed Area

Reduce Vehicle Speed on Unpaved Roads

CalEEMod Version: CalEEMod.2020.4.0 Page 13 of 37 Date: 1/21/2023 7:45 AM

#### Ontario International Airport South Airport Cargo Center Project - Phase 1 - South Coast Air Basin, Summer

#### EMFAC Off-Model Adjustment Factors for Gasoline Light Duty Vehicle to Account for the SAFE Vehicle Rule Applied

# 3.2 Demolition - 2023 <u>Unmitigated Construction On-Site</u>

|               | ROG          | NOx     | CO      | SO2    | Fugitive<br>PM10 | Exhaust<br>PM10 | PM10<br>Total | Fugitive<br>PM2.5 | Exhaust<br>PM2.5 | PM2.5<br>Total | Bio- CO2 | NBio- CO2       | Total CO2       | CH4    | N2O | CO2e            |
|---------------|--------------|---------|---------|--------|------------------|-----------------|---------------|-------------------|------------------|----------------|----------|-----------------|-----------------|--------|-----|-----------------|
| Category      |              |         |         |        | lb/d             | day             |               |                   |                  |                |          |                 | lb/d            | day    |     |                 |
| Fugitive Dust | <br> -<br> - | <br>    |         |        | 2.1778           | 0.0000          | 2.1778        | 0.3298            | 0.0000           | 0.3298         |          |                 | 0.0000          |        |     | 0.0000          |
| Off-Road      | 4.6908       | 43.6442 | 36.4213 | 0.1190 |                  | 1.7923          | 1.7923        |                   | 1.6489           | 1.6489         |          | 11,522.18<br>05 | 11,522.18<br>05 | 3.7265 |     | 11,615.34<br>32 |
| Total         | 4.6908       | 43.6442 | 36.4213 | 0.1190 | 2.1778           | 1.7923          | 3.9701        | 0.3298            | 1.6489           | 1.9787         |          | 11,522.18<br>05 | 11,522.18<br>05 | 3.7265 |     | 11,615.34<br>32 |

|          | ROG    | NOx    | СО     | SO2             | Fugitive<br>PM10 | Exhaust<br>PM10 | PM10<br>Total | Fugitive<br>PM2.5 | Exhaust<br>PM2.5 | PM2.5<br>Total | Bio- CO2 | NBio- CO2 | Total CO2 | CH4             | N2O             | CO2e     |
|----------|--------|--------|--------|-----------------|------------------|-----------------|---------------|-------------------|------------------|----------------|----------|-----------|-----------|-----------------|-----------------|----------|
| Category |        |        |        |                 | lb/d             | day             |               |                   |                  |                |          |           | lb/d      | lay             |                 |          |
| Hauling  | 0.0212 | 1.2395 | 0.3461 | 5.7800e-<br>003 | 0.1761           | 8.6900e-<br>003 | 0.1848        | 0.0483            | 8.3200e-<br>003  | 0.0566         |          | 638.8091  | 638.8091  | 0.0392          | 0.1016          | 670.0678 |
| Vendor   | 0.0000 | 0.0000 | 0.0000 | 0.0000          | 0.0000           | 0.0000          | 0.0000        | 0.0000            | 0.0000           | 0.0000         |          | 0.0000    | 0.0000    | 0.0000          | 0.0000          | 0.0000   |
| Worker   | 0.0633 | 0.0426 | 0.6992 | 1.9600e-<br>003 | 0.2236           | 1.2600e-<br>003 | 0.2248        | 0.0593            | 1.1600e-<br>003  | 0.0605         |          | 200.1282  | 200.1282  | 4.7900e-<br>003 | 4.5000e-<br>003 | 201.5906 |
| Total    | 0.0845 | 1.2822 | 1.0453 | 7.7400e-<br>003 | 0.3996           | 9.9500e-<br>003 | 0.4096        | 0.1075            | 9.4800e-<br>003  | 0.1170         |          | 838.9373  | 838.9373  | 0.0440          | 0.1061          | 871.6584 |

CalEEMod Version: CalEEMod.2020.4.0 Page 14 of 37 Date: 1/21/2023 7:45 AM

#### Ontario International Airport South Airport Cargo Center Project - Phase 1 - South Coast Air Basin, Summer

#### EMFAC Off-Model Adjustment Factors for Gasoline Light Duty Vehicle to Account for the SAFE Vehicle Rule Applied

# 3.2 Demolition - 2023 <u>Mitigated Construction On-Site</u>

|               | ROG          | NOx    | СО      | SO2    | Fugitive<br>PM10 | Exhaust<br>PM10 | PM10<br>Total | Fugitive<br>PM2.5 | Exhaust<br>PM2.5 | PM2.5<br>Total | Bio- CO2 | NBio- CO2       | Total CO2       | CH4    | N2O | CO2e            |
|---------------|--------------|--------|---------|--------|------------------|-----------------|---------------|-------------------|------------------|----------------|----------|-----------------|-----------------|--------|-----|-----------------|
| Category      |              |        |         |        | lb/d             | day             |               |                   |                  |                |          |                 | lb/d            | day    |     |                 |
| Fugitive Dust | <br> -<br> - | <br>   |         |        | 0.8494           | 0.0000          | 0.8494        | 0.1286            | 0.0000           | 0.1286         |          |                 | 0.0000          |        |     | 0.0000          |
| Off-Road      | 1.4609       | 6.3304 | 57.1209 | 0.1190 |                  | 0.1948          | 0.1948        |                   | 0.1948           | 0.1948         | 0.0000   | 11,522.18<br>05 | 11,522.18<br>05 | 3.7265 |     | 11,615.34<br>32 |
| Total         | 1.4609       | 6.3304 | 57.1209 | 0.1190 | 0.8494           | 0.1948          | 1.0441        | 0.1286            | 0.1948           | 0.3234         | 0.0000   | 11,522.18<br>05 | 11,522.18<br>05 | 3.7265 |     | 11,615.34<br>32 |

|          | ROG    | NOx    | СО     | SO2             | Fugitive<br>PM10 | Exhaust<br>PM10 | PM10<br>Total | Fugitive<br>PM2.5 | Exhaust<br>PM2.5 | PM2.5<br>Total | Bio- CO2 | NBio- CO2 | Total CO2 | CH4             | N2O             | CO2e     |
|----------|--------|--------|--------|-----------------|------------------|-----------------|---------------|-------------------|------------------|----------------|----------|-----------|-----------|-----------------|-----------------|----------|
| Category |        |        |        |                 | lb/d             | day             |               |                   |                  |                |          |           | lb/d      | lay             |                 |          |
| Hauling  | 0.0212 | 1.2395 | 0.3461 | 5.7800e-<br>003 | 0.1761           | 8.6900e-<br>003 | 0.1848        | 0.0483            | 8.3200e-<br>003  | 0.0566         |          | 638.8091  | 638.8091  | 0.0392          | 0.1016          | 670.0678 |
| Vendor   | 0.0000 | 0.0000 | 0.0000 | 0.0000          | 0.0000           | 0.0000          | 0.0000        | 0.0000            | 0.0000           | 0.0000         |          | 0.0000    | 0.0000    | 0.0000          | 0.0000          | 0.0000   |
| Worker   | 0.0633 | 0.0426 | 0.6992 | 1.9600e-<br>003 | 0.2236           | 1.2600e-<br>003 | 0.2248        | 0.0593            | 1.1600e-<br>003  | 0.0605         |          | 200.1282  | 200.1282  | 4.7900e-<br>003 | 4.5000e-<br>003 | 201.5906 |
| Total    | 0.0845 | 1.2822 | 1.0453 | 7.7400e-<br>003 | 0.3996           | 9.9500e-<br>003 | 0.4096        | 0.1075            | 9.4800e-<br>003  | 0.1170         |          | 838.9373  | 838.9373  | 0.0440          | 0.1061          | 871.6584 |

CalEEMod Version: CalEEMod.2020.4.0 Page 15 of 37 Date: 1/21/2023 7:45 AM

#### Ontario International Airport South Airport Cargo Center Project - Phase 1 - South Coast Air Basin, Summer

#### EMFAC Off-Model Adjustment Factors for Gasoline Light Duty Vehicle to Account for the SAFE Vehicle Rule Applied

## 3.3 Site Preparation - 2023

#### **Unmitigated Construction On-Site**

|               | ROG    | NOx     | CO      | SO2    | Fugitive<br>PM10    | Exhaust<br>PM10 | PM10<br>Total | Fugitive<br>PM2.5 | Exhaust<br>PM2.5 | PM2.5<br>Total | Bio- CO2 | NBio- CO2      | Total CO2      | CH4    | N2O | CO2e           |
|---------------|--------|---------|---------|--------|---------------------|-----------------|---------------|-------------------|------------------|----------------|----------|----------------|----------------|--------|-----|----------------|
| Category      |        |         |         |        | lb/d                | day             |               |                   |                  |                |          |                | lb/d           | day    |     |                |
| Fugitive Dust |        |         |         |        | 12.6823             | 0.0000          | 12.6823       | 6.6937            | 0.0000           | 6.6937         |          |                | 0.0000         |        |     | 0.0000         |
| Off-Road      | 4.0175 | 34.8773 | 28.1874 | 0.0963 | <br> <br> <br> <br> | 1.4624          | 1.4624        |                   | 1.3454           | 1.3454         |          | 9,317.093<br>8 | 9,317.093<br>8 | 3.0133 |     | 9,392.427<br>2 |
| Total         | 4.0175 | 34.8773 | 28.1874 | 0.0963 | 12.6823             | 1.4624          | 14.1447       | 6.6937            | 1.3454           | 8.0391         |          | 9,317.093<br>8 | 9,317.093<br>8 | 3.0133 |     | 9,392.427<br>2 |

|          | ROG    | NOx     | СО     | SO2             | Fugitive<br>PM10 | Exhaust<br>PM10 | PM10<br>Total | Fugitive<br>PM2.5 | Exhaust<br>PM2.5 | PM2.5<br>Total | Bio- CO2 | NBio- CO2      | Total CO2      | CH4             | N2O             | CO2e           |
|----------|--------|---------|--------|-----------------|------------------|-----------------|---------------|-------------------|------------------|----------------|----------|----------------|----------------|-----------------|-----------------|----------------|
| Category |        |         |        |                 | lb/d             | day             |               |                   |                  |                |          |                | lb/d           | lay             |                 |                |
| Hauling  | 0.2313 | 13.4960 | 3.7679 | 0.0630          | 1.9169           | 0.0947          | 2.0116        | 0.5254            | 0.0906           | 0.6159         |          | 6,955.369<br>6 | 6,955.369<br>6 | 0.4269          | 1.1063          | 7,295.715<br>4 |
| Vendor   | 0.0000 | 0.0000  | 0.0000 | 0.0000          | 0.0000           | 0.0000          | 0.0000        | 0.0000            | 0.0000           | 0.0000         |          | 0.0000         | 0.0000         | 0.0000          | 0.0000          | 0.0000         |
| Worker   | 0.1108 | 0.0746  | 1.2237 | 3.4200e-<br>003 | 0.3912           | 2.2100e-<br>003 | 0.3934        | 0.1038            | 2.0400e-<br>003  | 0.1058         |          | 350.2244       | 350.2244       | 8.3900e-<br>003 | 7.8800e-<br>003 | 352.7835       |
| Total    | 0.3421 | 13.5706 | 4.9915 | 0.0664          | 2.3081           | 0.0969          | 2.4050        | 0.6291            | 0.0926           | 0.7217         |          | 7,305.594<br>0 | 7,305.594<br>0 | 0.4353          | 1.1142          | 7,648.498<br>9 |

CalEEMod Version: CalEEMod.2020.4.0 Page 16 of 37 Date: 1/21/2023 7:45 AM

#### Ontario International Airport South Airport Cargo Center Project - Phase 1 - South Coast Air Basin, Summer

#### EMFAC Off-Model Adjustment Factors for Gasoline Light Duty Vehicle to Account for the SAFE Vehicle Rule Applied

## 3.3 Site Preparation - 2023

#### **Mitigated Construction On-Site**

|               | ROG         | NOx    | СО      | SO2    | Fugitive<br>PM10 | Exhaust<br>PM10 | PM10<br>Total | Fugitive<br>PM2.5 | Exhaust<br>PM2.5 | PM2.5<br>Total | Bio- CO2    | NBio- CO2      | Total CO2      | CH4    | N2O                 | CO2e           |
|---------------|-------------|--------|---------|--------|------------------|-----------------|---------------|-------------------|------------------|----------------|-------------|----------------|----------------|--------|---------------------|----------------|
| Category      |             |        |         |        | lb/d             | day             |               |                   |                  |                |             |                | lb/d           | day    |                     |                |
| Fugitive Dust | :<br>:<br>: |        |         |        | 4.9461           | 0.0000          | 4.9461        | 2.6105            | 0.0000           | 2.6105         | i<br>i<br>i |                | 0.0000         |        |                     | 0.0000         |
| Off-Road      | 1.1828      | 5.1253 | 45.7810 | 0.0963 |                  | 0.1577          | 0.1577        |                   | 0.1577           | 0.1577         | 0.0000      | 9,317.093<br>8 | 9,317.093<br>8 | 3.0133 | <br> <br> <br> <br> | 9,392.427<br>2 |
| Total         | 1.1828      | 5.1253 | 45.7810 | 0.0963 | 4.9461           | 0.1577          | 5.1038        | 2.6105            | 0.1577           | 2.7682         | 0.0000      | 9,317.093<br>8 | 9,317.093<br>8 | 3.0133 |                     | 9,392.427<br>2 |

|          | ROG    | NOx     | СО     | SO2             | Fugitive<br>PM10 | Exhaust<br>PM10 | PM10<br>Total | Fugitive<br>PM2.5 | Exhaust<br>PM2.5 | PM2.5<br>Total | Bio- CO2 | NBio- CO2      | Total CO2      | CH4             | N2O             | CO2e           |
|----------|--------|---------|--------|-----------------|------------------|-----------------|---------------|-------------------|------------------|----------------|----------|----------------|----------------|-----------------|-----------------|----------------|
| Category |        |         |        |                 | lb/d             | day             |               |                   |                  |                |          |                | lb/d           | day             |                 |                |
| Hauling  | 0.2313 | 13.4960 | 3.7679 | 0.0630          | 1.9169           | 0.0947          | 2.0116        | 0.5254            | 0.0906           | 0.6159         |          | 6,955.369<br>6 | 6,955.369<br>6 | 0.4269          | 1.1063          | 7,295.715<br>4 |
| Vendor   | 0.0000 | 0.0000  | 0.0000 | 0.0000          | 0.0000           | 0.0000          | 0.0000        | 0.0000            | 0.0000           | 0.0000         |          | 0.0000         | 0.0000         | 0.0000          | 0.0000          | 0.0000         |
| Worker   | 0.1108 | 0.0746  | 1.2237 | 3.4200e-<br>003 | 0.3912           | 2.2100e-<br>003 | 0.3934        | 0.1038            | 2.0400e-<br>003  | 0.1058         |          | 350.2244       | 350.2244       | 8.3900e-<br>003 | 7.8800e-<br>003 | 352.7835       |
| Total    | 0.3421 | 13.5706 | 4.9915 | 0.0664          | 2.3081           | 0.0969          | 2.4050        | 0.6291            | 0.0926           | 0.7217         |          | 7,305.594<br>0 | 7,305.594<br>0 | 0.4353          | 1.1142          | 7,648.498<br>9 |

CalEEMod Version: CalEEMod.2020.4.0 Page 17 of 37 Date: 1/21/2023 7:45 AM

#### Ontario International Airport South Airport Cargo Center Project - Phase 1 - South Coast Air Basin, Summer

#### EMFAC Off-Model Adjustment Factors for Gasoline Light Duty Vehicle to Account for the SAFE Vehicle Rule Applied

## 3.4 Garage Construction - 2023

**Unmitigated Construction On-Site** 

|          | ROG    | NOx     | CO      | SO2    | Fugitive<br>PM10 | Exhaust<br>PM10 | PM10<br>Total | Fugitive<br>PM2.5 | Exhaust<br>PM2.5 | PM2.5<br>Total | Bio- CO2 | NBio- CO2      | Total CO2      | CH4    | N2O | CO2e           |
|----------|--------|---------|---------|--------|------------------|-----------------|---------------|-------------------|------------------|----------------|----------|----------------|----------------|--------|-----|----------------|
| Category |        |         |         |        | lb/d             | day             |               |                   |                  |                |          |                | lb/c           | lay    |     |                |
| Off-Road | 1.4515 | 14.0033 | 11.3961 | 0.0335 |                  | 0.5708          | 0.5708        |                   | 0.5335           | 0.5335         |          | 3,207.518<br>0 | 3,207.518<br>0 | 0.5968 |     | 3,222.437<br>1 |
| Total    | 1.4515 | 14.0033 | 11.3961 | 0.0335 |                  | 0.5708          | 0.5708        |                   | 0.5335           | 0.5335         |          | 3,207.518<br>0 | 3,207.518<br>0 | 0.5968 |     | 3,222.437<br>1 |

|          | ROG    | NOx    | СО     | SO2             | Fugitive<br>PM10 | Exhaust<br>PM10 | PM10<br>Total | Fugitive<br>PM2.5 | Exhaust<br>PM2.5 | PM2.5<br>Total | Bio- CO2 | NBio- CO2 | Total CO2 | CH4    | N2O             | CO2e     |
|----------|--------|--------|--------|-----------------|------------------|-----------------|---------------|-------------------|------------------|----------------|----------|-----------|-----------|--------|-----------------|----------|
| Category |        |        |        |                 | lb/d             | day             |               |                   |                  |                |          |           | lb/d      | day    |                 |          |
| Hauling  | 0.0000 | 0.0000 | 0.0000 | 0.0000          | 0.0000           | 0.0000          | 0.0000        | 0.0000            | 0.0000           | 0.0000         |          | 0.0000    | 0.0000    | 0.0000 | 0.0000          | 0.0000   |
| Vendor   | 0.0182 | 0.6221 | 0.2388 | 3.0900e-<br>003 | 0.1088           | 3.4400e-<br>003 | 0.1123        | 0.0313            | 3.2900e-<br>003  | 0.0346         |          | 334.1863  | 334.1863  | 0.0124 | 0.0485          | 348.9393 |
| Worker   | 0.1361 | 0.0917 | 1.5034 | 4.2000e-<br>003 | 0.4806           | 2.7200e-<br>003 | 0.4834        | 0.1275            | 2.5000e-<br>003  | 0.1300         |          | 430.2757  | 430.2757  | 0.0103 | 9.6900e-<br>003 | 433.4197 |
| Total    | 0.1543 | 0.7138 | 1.7421 | 7.2900e-<br>003 | 0.5895           | 6.1600e-<br>003 | 0.5956        | 0.1588            | 5.7900e-<br>003  | 0.1646         |          | 764.4619  | 764.4619  | 0.0227 | 0.0582          | 782.3590 |

CalEEMod Version: CalEEMod.2020.4.0 Page 18 of 37 Date: 1/21/2023 7:45 AM

#### Ontario International Airport South Airport Cargo Center Project - Phase 1 - South Coast Air Basin, Summer

#### EMFAC Off-Model Adjustment Factors for Gasoline Light Duty Vehicle to Account for the SAFE Vehicle Rule Applied

## 3.4 Garage Construction - 2023

#### **Mitigated Construction On-Site**

|          | ROG    | NOx    | CO      | SO2    | Fugitive<br>PM10 | Exhaust<br>PM10 | PM10<br>Total | Fugitive<br>PM2.5 | Exhaust<br>PM2.5 | PM2.5<br>Total | Bio- CO2 | NBio- CO2      | Total CO2      | CH4    | N2O | CO2e           |
|----------|--------|--------|---------|--------|------------------|-----------------|---------------|-------------------|------------------|----------------|----------|----------------|----------------|--------|-----|----------------|
| Category |        |        |         |        | lb/d             | day             |               |                   |                  |                |          |                | lb/c           | lay    |     |                |
| Off-Road | 0.3746 | 1.6235 | 16.0862 | 0.0335 |                  | 0.0500          | 0.0500        |                   | 0.0500           | 0.0500         | 0.0000   | 3,207.518<br>0 | 3,207.518<br>0 | 0.5968 |     | 3,222.437<br>1 |
| Total    | 0.3746 | 1.6235 | 16.0862 | 0.0335 |                  | 0.0500          | 0.0500        |                   | 0.0500           | 0.0500         | 0.0000   | 3,207.518<br>0 | 3,207.518<br>0 | 0.5968 |     | 3,222.437<br>1 |

|          | ROG    | NOx    | СО     | SO2             | Fugitive<br>PM10 | Exhaust<br>PM10 | PM10<br>Total | Fugitive<br>PM2.5 | Exhaust<br>PM2.5 | PM2.5<br>Total | Bio- CO2 | NBio- CO2 | Total CO2 | CH4    | N2O             | CO2e     |
|----------|--------|--------|--------|-----------------|------------------|-----------------|---------------|-------------------|------------------|----------------|----------|-----------|-----------|--------|-----------------|----------|
| Category |        |        |        |                 | lb/d             | day             |               |                   |                  |                |          |           | lb/d      | day    |                 |          |
| Hauling  | 0.0000 | 0.0000 | 0.0000 | 0.0000          | 0.0000           | 0.0000          | 0.0000        | 0.0000            | 0.0000           | 0.0000         |          | 0.0000    | 0.0000    | 0.0000 | 0.0000          | 0.0000   |
| Vendor   | 0.0182 | 0.6221 | 0.2388 | 3.0900e-<br>003 | 0.1088           | 3.4400e-<br>003 | 0.1123        | 0.0313            | 3.2900e-<br>003  | 0.0346         |          | 334.1863  | 334.1863  | 0.0124 | 0.0485          | 348.9393 |
| Worker   | 0.1361 | 0.0917 | 1.5034 | 4.2000e-<br>003 | 0.4806           | 2.7200e-<br>003 | 0.4834        | 0.1275            | 2.5000e-<br>003  | 0.1300         |          | 430.2757  | 430.2757  | 0.0103 | 9.6900e-<br>003 | 433.4197 |
| Total    | 0.1543 | 0.7138 | 1.7421 | 7.2900e-<br>003 | 0.5895           | 6.1600e-<br>003 | 0.5956        | 0.1588            | 5.7900e-<br>003  | 0.1646         |          | 764.4619  | 764.4619  | 0.0227 | 0.0582          | 782.3590 |

CalEEMod Version: CalEEMod.2020.4.0 Page 19 of 37 Date: 1/21/2023 7:45 AM

Ontario International Airport South Airport Cargo Center Project - Phase 1 - South Coast Air Basin, Summer

#### EMFAC Off-Model Adjustment Factors for Gasoline Light Duty Vehicle to Account for the SAFE Vehicle Rule Applied

## 3.4 Garage Construction - 2024 <u>Unmitigated Construction On-Site</u>

|          | ROG    | NOx     | CO      | SO2    | Fugitive<br>PM10 | Exhaust<br>PM10 | PM10<br>Total | Fugitive<br>PM2.5 | Exhaust<br>PM2.5 | PM2.5<br>Total | Bio- CO2 | NBio- CO2      | Total CO2      | CH4    | N2O | CO2e           |
|----------|--------|---------|---------|--------|------------------|-----------------|---------------|-------------------|------------------|----------------|----------|----------------|----------------|--------|-----|----------------|
| Category |        |         |         |        | lb/d             | day             |               |                   |                  |                |          |                | lb/d           | lay    |     |                |
| Off-Road | 1.3752 | 12.8194 | 11.2944 | 0.0335 |                  | 0.5084          | 0.5084        |                   | 0.4748           | 0.4748         |          | 3,207.970<br>5 | 3,207.970<br>5 | 0.5969 |     | 3,222.893<br>2 |
| Total    | 1.3752 | 12.8194 | 11.2944 | 0.0335 |                  | 0.5084          | 0.5084        |                   | 0.4748           | 0.4748         |          | 3,207.970<br>5 | 3,207.970<br>5 | 0.5969 |     | 3,222.893      |

|          | ROG    | NOx    | СО     | SO2             | Fugitive<br>PM10 | Exhaust<br>PM10 | PM10<br>Total | Fugitive<br>PM2.5 | Exhaust<br>PM2.5 | PM2.5<br>Total | Bio- CO2 | NBio- CO2 | Total CO2 | CH4             | N2O             | CO2e     |
|----------|--------|--------|--------|-----------------|------------------|-----------------|---------------|-------------------|------------------|----------------|----------|-----------|-----------|-----------------|-----------------|----------|
| Category |        |        |        |                 | lb/d             | day             |               |                   |                  |                |          |           | lb/d      | lay             |                 |          |
| Hauling  | 0.0000 | 0.0000 | 0.0000 | 0.0000          | 0.0000           | 0.0000          | 0.0000        | 0.0000            | 0.0000           | 0.0000         |          | 0.0000    | 0.0000    | 0.0000          | 0.0000          | 0.0000   |
| Vendor   | 0.0178 | 0.6248 | 0.2349 | 3.0500e-<br>003 | 0.1088           | 3.4600e-<br>003 | 0.1123        | 0.0313            | 3.3100e-<br>003  | 0.0346         |          | 329.4309  | 329.4309  | 0.0124          | 0.0479          | 344.0018 |
| Worker   | 0.1271 | 0.0819 | 1.4018 | 4.0800e-<br>003 | 0.4806           | 2.6000e-<br>003 | 0.4832        | 0.1275            | 2.4000e-<br>003  | 0.1299         |          | 421.0073  | 421.0073  | 9.3400e-<br>003 | 9.0200e-<br>003 | 423.9279 |
| Total    | 0.1448 | 0.7067 | 1.6367 | 7.1300e-<br>003 | 0.5895           | 6.0600e-<br>003 | 0.5955        | 0.1588            | 5.7100e-<br>003  | 0.1645         |          | 750.4382  | 750.4382  | 0.0217          | 0.0569          | 767.9297 |

CalEEMod Version: CalEEMod.2020.4.0 Page 20 of 37 Date: 1/21/2023 7:45 AM

Ontario International Airport South Airport Cargo Center Project - Phase 1 - South Coast Air Basin, Summer

#### EMFAC Off-Model Adjustment Factors for Gasoline Light Duty Vehicle to Account for the SAFE Vehicle Rule Applied

## 3.4 Garage Construction - 2024

#### **Mitigated Construction On-Site**

|          | ROG    | NOx    | СО      | SO2    | Fugitive<br>PM10 | Exhaust<br>PM10 | PM10<br>Total | Fugitive<br>PM2.5 | Exhaust<br>PM2.5 | PM2.5<br>Total | Bio- CO2 | NBio- CO2      | Total CO2      | CH4    | N2O | CO2e           |
|----------|--------|--------|---------|--------|------------------|-----------------|---------------|-------------------|------------------|----------------|----------|----------------|----------------|--------|-----|----------------|
| Category |        |        |         |        | lb/d             | day             |               |                   |                  |                |          |                | lb/d           | lay    |     |                |
| Off-Road | 0.3746 | 1.6235 | 16.0862 | 0.0335 |                  | 0.0500          | 0.0500        |                   | 0.0500           | 0.0500         | 0.0000   | 3,207.970<br>5 | 3,207.970<br>5 | 0.5969 |     | 3,222.893      |
| Total    | 0.3746 | 1.6235 | 16.0862 | 0.0335 |                  | 0.0500          | 0.0500        |                   | 0.0500           | 0.0500         | 0.0000   | 3,207.970<br>5 | 3,207.970<br>5 | 0.5969 |     | 3,222.893<br>2 |

|          | ROG    | NOx    | СО     | SO2             | Fugitive<br>PM10 | Exhaust<br>PM10 | PM10<br>Total | Fugitive<br>PM2.5 | Exhaust<br>PM2.5 | PM2.5<br>Total | Bio- CO2 | NBio- CO2 | Total CO2 | CH4             | N2O             | CO2e     |
|----------|--------|--------|--------|-----------------|------------------|-----------------|---------------|-------------------|------------------|----------------|----------|-----------|-----------|-----------------|-----------------|----------|
| Category |        |        |        |                 | lb/d             | day             |               |                   |                  |                |          |           | lb/d      | lay             |                 |          |
| Hauling  | 0.0000 | 0.0000 | 0.0000 | 0.0000          | 0.0000           | 0.0000          | 0.0000        | 0.0000            | 0.0000           | 0.0000         |          | 0.0000    | 0.0000    | 0.0000          | 0.0000          | 0.0000   |
| Vendor   | 0.0178 | 0.6248 | 0.2349 | 3.0500e-<br>003 | 0.1088           | 3.4600e-<br>003 | 0.1123        | 0.0313            | 3.3100e-<br>003  | 0.0346         |          | 329.4309  | 329.4309  | 0.0124          | 0.0479          | 344.0018 |
| Worker   | 0.1271 | 0.0819 | 1.4018 | 4.0800e-<br>003 | 0.4806           | 2.6000e-<br>003 | 0.4832        | 0.1275            | 2.4000e-<br>003  | 0.1299         |          | 421.0073  | 421.0073  | 9.3400e-<br>003 | 9.0200e-<br>003 | 423.9279 |
| Total    | 0.1448 | 0.7067 | 1.6367 | 7.1300e-<br>003 | 0.5895           | 6.0600e-<br>003 | 0.5955        | 0.1588            | 5.7100e-<br>003  | 0.1645         |          | 750.4382  | 750.4382  | 0.0217          | 0.0569          | 767.9297 |

CalEEMod Version: CalEEMod.2020.4.0 Page 21 of 37 Date: 1/21/2023 7:45 AM

Ontario International Airport South Airport Cargo Center Project - Phase 1 - South Coast Air Basin, Summer

#### EMFAC Off-Model Adjustment Factors for Gasoline Light Duty Vehicle to Account for the SAFE Vehicle Rule Applied

## 3.5 Building Construction - 2023 <u>Unmitigated Construction On-Site</u>

|          | ROG    | NOx     | СО      | SO2    | Fugitive<br>PM10 | Exhaust<br>PM10 | PM10<br>Total | Fugitive<br>PM2.5 | Exhaust<br>PM2.5 | PM2.5<br>Total | Bio- CO2 | NBio- CO2      | Total CO2      | CH4    | N2O | CO2e           |
|----------|--------|---------|---------|--------|------------------|-----------------|---------------|-------------------|------------------|----------------|----------|----------------|----------------|--------|-----|----------------|
| Category |        |         |         |        | lb/d             | day             |               |                   |                  |                |          |                | lb/c           | lay    |     |                |
| Off-Road | 2.6152 | 25.3446 | 29.1007 | 0.0608 |                  | 1.0081          | 1.0081        |                   | 0.9504           | 0.9504         |          | 5,797.643<br>8 | 5,797.643<br>8 | 1.2159 |     | 5,828.041<br>4 |
| Total    | 2.6152 | 25.3446 | 29.1007 | 0.0608 |                  | 1.0081          | 1.0081        |                   | 0.9504           | 0.9504         |          | 5,797.643<br>8 | 5,797.643<br>8 | 1.2159 |     | 5,828.041<br>4 |

|          | ROG    | NOx    | СО     | SO2    | Fugitive<br>PM10 | Exhaust<br>PM10 | PM10<br>Total | Fugitive<br>PM2.5 | Exhaust<br>PM2.5 | PM2.5<br>Total | Bio- CO2 | NBio- CO2      | Total CO2      | CH4    | N2O    | CO2e           |
|----------|--------|--------|--------|--------|------------------|-----------------|---------------|-------------------|------------------|----------------|----------|----------------|----------------|--------|--------|----------------|
| Category |        |        |        |        | lb/d             | day             |               |                   |                  |                |          |                | lb/d           | lay    |        |                |
| Hauling  | 0.0000 | 0.0000 | 0.0000 | 0.0000 | 0.0000           | 0.0000          | 0.0000        | 0.0000            | 0.0000           | 0.0000         |          | 0.0000         | 0.0000         | 0.0000 | 0.0000 | 0.0000         |
| Vendor   | 0.1073 | 3.6594 | 1.4044 | 0.0182 | 0.6402           | 0.0202          | 0.6604        | 0.1843            | 0.0193           | 0.2037         |          | 1,965.801<br>6 | 1,965.801<br>6 | 0.0728 | 0.2851 | 2,052.584<br>0 |
| Worker   | 0.7596 | 0.5117 | 8.3909 | 0.0235 | 2.6826           | 0.0152          | 2.6978        | 0.7115            | 0.0140           | 0.7254         |          | 2,401.538<br>6 | 2,401.538<br>6 | 0.0575 | 0.0541 | 2,419.086<br>9 |
| Total    | 0.8668 | 4.1711 | 9.7953 | 0.0417 | 3.3228           | 0.0354          | 3.3582        | 0.8958            | 0.0333           | 0.9291         |          | 4,367.340<br>2 | 4,367.340      | 0.1303 | 0.3392 | 4,471.670<br>9 |

CalEEMod Version: CalEEMod.2020.4.0 Page 22 of 37 Date: 1/21/2023 7:45 AM

Ontario International Airport South Airport Cargo Center Project - Phase 1 - South Coast Air Basin, Summer

#### EMFAC Off-Model Adjustment Factors for Gasoline Light Duty Vehicle to Account for the SAFE Vehicle Rule Applied

## 3.5 Building Construction - 2023

#### **Mitigated Construction On-Site**

|          | ROG    | NOx    | CO      | SO2    | Fugitive<br>PM10 | Exhaust<br>PM10 | PM10<br>Total | Fugitive<br>PM2.5 | Exhaust<br>PM2.5 | PM2.5<br>Total | Bio- CO2 | NBio- CO2      | Total CO2      | CH4    | N2O | CO2e           |
|----------|--------|--------|---------|--------|------------------|-----------------|---------------|-------------------|------------------|----------------|----------|----------------|----------------|--------|-----|----------------|
| Category |        |        |         |        | lb/d             | day             |               |                   |                  |                |          |                | lb/c           | lay    |     |                |
| Off-Road | 0.7070 | 3.8776 | 35.3734 | 0.0608 |                  | 0.0913          | 0.0913        |                   | 0.0913           | 0.0913         | 0.0000   | 5,797.643<br>8 | 5,797.643<br>8 | 1.2159 |     | 5,828.041<br>4 |
| Total    | 0.7070 | 3.8776 | 35.3734 | 0.0608 |                  | 0.0913          | 0.0913        |                   | 0.0913           | 0.0913         | 0.0000   | 5,797.643<br>8 | 5,797.643<br>8 | 1.2159 |     | 5,828.041<br>4 |

|          | ROG    | NOx    | СО     | SO2    | Fugitive<br>PM10 | Exhaust<br>PM10 | PM10<br>Total | Fugitive<br>PM2.5 | Exhaust<br>PM2.5 | PM2.5<br>Total | Bio- CO2 | NBio- CO2      | Total CO2      | CH4    | N2O    | CO2e           |
|----------|--------|--------|--------|--------|------------------|-----------------|---------------|-------------------|------------------|----------------|----------|----------------|----------------|--------|--------|----------------|
| Category |        |        |        |        | lb/d             | day             |               |                   |                  |                |          |                | lb/c           | lay    |        |                |
| Hauling  | 0.0000 | 0.0000 | 0.0000 | 0.0000 | 0.0000           | 0.0000          | 0.0000        | 0.0000            | 0.0000           | 0.0000         |          | 0.0000         | 0.0000         | 0.0000 | 0.0000 | 0.0000         |
| Vendor   | 0.1073 | 3.6594 | 1.4044 | 0.0182 | 0.6402           | 0.0202          | 0.6604        | 0.1843            | 0.0193           | 0.2037         |          | 1,965.801<br>6 | 1,965.801<br>6 | 0.0728 | 0.2851 | 2,052.584<br>0 |
| Worker   | 0.7596 | 0.5117 | 8.3909 | 0.0235 | 2.6826           | 0.0152          | 2.6978        | 0.7115            | 0.0140           | 0.7254         |          | 2,401.538<br>6 | 2,401.538<br>6 | 0.0575 | 0.0541 | 2,419.086<br>9 |
| Total    | 0.8668 | 4.1711 | 9.7953 | 0.0417 | 3.3228           | 0.0354          | 3.3582        | 0.8958            | 0.0333           | 0.9291         |          | 4,367.340<br>2 | 4,367.340<br>2 | 0.1303 | 0.3392 | 4,471.670<br>9 |

CalEEMod Version: CalEEMod.2020.4.0 Page 23 of 37 Date: 1/21/2023 7:45 AM

#### Ontario International Airport South Airport Cargo Center Project - Phase 1 - South Coast Air Basin, Summer

#### EMFAC Off-Model Adjustment Factors for Gasoline Light Duty Vehicle to Account for the SAFE Vehicle Rule Applied

## 3.5 Building Construction - 2024 <u>Unmitigated Construction On-Site</u>

|          | ROG    | NOx     | СО      | SO2    | Fugitive<br>PM10 | Exhaust<br>PM10 | PM10<br>Total | Fugitive<br>PM2.5 | Exhaust<br>PM2.5 | PM2.5<br>Total | Bio- CO2 | NBio- CO2      | Total CO2      | CH4    | N2O | CO2e           |
|----------|--------|---------|---------|--------|------------------|-----------------|---------------|-------------------|------------------|----------------|----------|----------------|----------------|--------|-----|----------------|
| Category |        |         |         |        | lb/d             | day             |               |                   |                  |                |          |                | lb/c           | lay    |     |                |
| Off-Road | 2.4799 | 23.6790 | 28.9951 | 0.0608 |                  | 0.8953          | 0.8953        |                   | 0.8435           | 0.8435         |          | 5,798.595<br>7 | 5,798.595<br>7 | 1.2126 |     | 5,828.909<br>6 |
| Total    | 2.4799 | 23.6790 | 28.9951 | 0.0608 |                  | 0.8953          | 0.8953        |                   | 0.8435           | 0.8435         |          | 5,798.595<br>7 | 5,798.595<br>7 | 1.2126 |     | 5,828.909<br>6 |

|          | ROG    | NOx    | СО     | SO2    | Fugitive<br>PM10 | Exhaust<br>PM10 | PM10<br>Total | Fugitive<br>PM2.5 | Exhaust<br>PM2.5 | PM2.5<br>Total | Bio- CO2 | NBio- CO2      | Total CO2      | CH4    | N2O    | CO2e           |
|----------|--------|--------|--------|--------|------------------|-----------------|---------------|-------------------|------------------|----------------|----------|----------------|----------------|--------|--------|----------------|
| Category |        |        |        |        | lb/d             | day             |               |                   |                  |                |          |                | lb/d           | lay    |        |                |
| Hauling  | 0.0000 | 0.0000 | 0.0000 | 0.0000 | 0.0000           | 0.0000          | 0.0000        | 0.0000            | 0.0000           | 0.0000         |          | 0.0000         | 0.0000         | 0.0000 | 0.0000 | 0.0000         |
| Vendor   | 0.1046 | 3.6750 | 1.3816 | 0.0179 | 0.6402           | 0.0203          | 0.6605        | 0.1843            | 0.0195           | 0.2038         |          | 1,937.828<br>8 | 1,937.828<br>8 | 0.0728 | 0.2815 | 2,023.540<br>1 |
| Worker   | 0.7091 | 0.4573 | 7.8242 | 0.0228 | 2.6826           | 0.0145          | 2.6972        | 0.7115            | 0.0134           | 0.7248         |          | 2,349.808<br>4 | 2,349.808<br>4 | 0.0521 | 0.0503 | 2,366.109<br>2 |
| Total    | 0.8138 | 4.1323 | 9.2058 | 0.0407 | 3.3228           | 0.0349          | 3.3577        | 0.8958            | 0.0328           | 0.9286         |          | 4,287.637<br>1 | 4,287.637<br>1 | 0.1249 | 0.3319 | 4,389.649<br>3 |

CalEEMod Version: CalEEMod.2020.4.0 Page 24 of 37 Date: 1/21/2023 7:45 AM

Ontario International Airport South Airport Cargo Center Project - Phase 1 - South Coast Air Basin, Summer

#### EMFAC Off-Model Adjustment Factors for Gasoline Light Duty Vehicle to Account for the SAFE Vehicle Rule Applied

## 3.5 Building Construction - 2024

**Mitigated Construction On-Site** 

|          | ROG    | NOx    | CO      | SO2    | Fugitive<br>PM10 | Exhaust<br>PM10 | PM10<br>Total | Fugitive<br>PM2.5 | Exhaust<br>PM2.5 | PM2.5<br>Total | Bio- CO2 | NBio- CO2      | Total CO2      | CH4    | N2O | CO2e           |
|----------|--------|--------|---------|--------|------------------|-----------------|---------------|-------------------|------------------|----------------|----------|----------------|----------------|--------|-----|----------------|
| Category |        |        |         |        | lb/d             | day             |               |                   |                  |                |          |                | lb/c           | lay    |     |                |
| Off-Road | 0.7070 | 3.8776 | 35.3734 | 0.0608 |                  | 0.0913          | 0.0913        |                   | 0.0913           | 0.0913         | 0.0000   | 5,798.595<br>7 | 5,798.595<br>7 | 1.2126 |     | 5,828.909<br>6 |
| Total    | 0.7070 | 3.8776 | 35.3734 | 0.0608 |                  | 0.0913          | 0.0913        |                   | 0.0913           | 0.0913         | 0.0000   | 5,798.595<br>7 | 5,798.595<br>7 | 1.2126 |     | 5,828.909<br>6 |

|          | ROG    | NOx    | СО     | SO2    | Fugitive<br>PM10 | Exhaust<br>PM10 | PM10<br>Total | Fugitive<br>PM2.5 | Exhaust<br>PM2.5 | PM2.5<br>Total | Bio- CO2 | NBio- CO2      | Total CO2      | CH4    | N2O    | CO2e           |
|----------|--------|--------|--------|--------|------------------|-----------------|---------------|-------------------|------------------|----------------|----------|----------------|----------------|--------|--------|----------------|
| Category |        |        |        |        | lb/d             | day             |               |                   |                  |                |          |                | lb/d           | lay    |        |                |
| Hauling  | 0.0000 | 0.0000 | 0.0000 | 0.0000 | 0.0000           | 0.0000          | 0.0000        | 0.0000            | 0.0000           | 0.0000         |          | 0.0000         | 0.0000         | 0.0000 | 0.0000 | 0.0000         |
| Vendor   | 0.1046 | 3.6750 | 1.3816 | 0.0179 | 0.6402           | 0.0203          | 0.6605        | 0.1843            | 0.0195           | 0.2038         |          | 1,937.828<br>8 | 1,937.828<br>8 | 0.0728 | 0.2815 | 2,023.540<br>1 |
| Worker   | 0.7091 | 0.4573 | 7.8242 | 0.0228 | 2.6826           | 0.0145          | 2.6972        | 0.7115            | 0.0134           | 0.7248         |          | 2,349.808<br>4 | 2,349.808<br>4 | 0.0521 | 0.0503 | 2,366.109<br>2 |
| Total    | 0.8138 | 4.1323 | 9.2058 | 0.0407 | 3.3228           | 0.0349          | 3.3577        | 0.8958            | 0.0328           | 0.9286         |          | 4,287.637<br>1 | 4,287.637<br>1 | 0.1249 | 0.3319 | 4,389.649<br>3 |

CalEEMod Version: CalEEMod.2020.4.0 Page 25 of 37 Date: 1/21/2023 7:45 AM

#### Ontario International Airport South Airport Cargo Center Project - Phase 1 - South Coast Air Basin, Summer

#### EMFAC Off-Model Adjustment Factors for Gasoline Light Duty Vehicle to Account for the SAFE Vehicle Rule Applied

# 3.6 Apron Paving - 2023 <u>Unmitigated Construction On-Site</u>

|          | ROG    | NOx     | CO      | SO2    | Fugitive<br>PM10 | Exhaust<br>PM10 | PM10<br>Total | Fugitive<br>PM2.5 | Exhaust<br>PM2.5 | PM2.5<br>Total | Bio- CO2 | NBio- CO2      | Total CO2      | CH4    | N2O | CO2e           |
|----------|--------|---------|---------|--------|------------------|-----------------|---------------|-------------------|------------------|----------------|----------|----------------|----------------|--------|-----|----------------|
| Category |        |         |         |        | lb/d             | day             |               |                   |                  |                |          |                | lb/d           | day    |     |                |
| Off-Road | 2.5141 | 27.3643 | 21.5770 | 0.0621 |                  | 1.0987          | 1.0987        |                   | 1.0108           | 1.0108         |          | 6,011.051<br>7 | 6,011.051<br>7 | 1.9441 |     | 6,059.654<br>1 |
| Paving   | 0.0896 |         |         |        |                  | 0.0000          | 0.0000        |                   | 0.0000           | 0.0000         |          | <br>           | 0.0000         |        |     | 0.0000         |
| Total    | 2.6036 | 27.3643 | 21.5770 | 0.0621 |                  | 1.0987          | 1.0987        |                   | 1.0108           | 1.0108         |          | 6,011.051<br>7 | 6,011.051<br>7 | 1.9441 |     | 6,059.654<br>1 |

|          | ROG    | NOx    | СО     | SO2             | Fugitive<br>PM10 | Exhaust<br>PM10 | PM10<br>Total | Fugitive<br>PM2.5 | Exhaust<br>PM2.5 | PM2.5<br>Total | Bio- CO2 | NBio- CO2 | Total CO2 | CH4             | N2O             | CO2e     |
|----------|--------|--------|--------|-----------------|------------------|-----------------|---------------|-------------------|------------------|----------------|----------|-----------|-----------|-----------------|-----------------|----------|
| Category |        |        |        |                 | lb/d             | day             |               |                   |                  |                |          |           | lb/d      | lay             |                 |          |
| Hauling  | 0.0000 | 0.0000 | 0.0000 | 0.0000          | 0.0000           | 0.0000          | 0.0000        | 0.0000            | 0.0000           | 0.0000         |          | 0.0000    | 0.0000    | 0.0000          | 0.0000          | 0.0000   |
| Vendor   | 0.0000 | 0.0000 | 0.0000 | 0.0000          | 0.0000           | 0.0000          | 0.0000        | 0.0000            | 0.0000           | 0.0000         |          | 0.0000    | 0.0000    | 0.0000          | 0.0000          | 0.0000   |
| Worker   | 0.0633 | 0.0426 | 0.6992 | 1.9600e-<br>003 | 0.2236           | 1.2600e-<br>003 | 0.2248        | 0.0593            | 1.1600e-<br>003  | 0.0605         |          | 200.1282  | 200.1282  | 4.7900e-<br>003 | 4.5000e-<br>003 | 201.5906 |
| Total    | 0.0633 | 0.0426 | 0.6992 | 1.9600e-<br>003 | 0.2236           | 1.2600e-<br>003 | 0.2248        | 0.0593            | 1.1600e-<br>003  | 0.0605         |          | 200.1282  | 200.1282  | 4.7900e-<br>003 | 4.5000e-<br>003 | 201.5906 |

CalEEMod Version: CalEEMod.2020.4.0 Page 26 of 37 Date: 1/21/2023 7:45 AM

#### Ontario International Airport South Airport Cargo Center Project - Phase 1 - South Coast Air Basin, Summer

#### EMFAC Off-Model Adjustment Factors for Gasoline Light Duty Vehicle to Account for the SAFE Vehicle Rule Applied

3.6 Apron Paving - 2023

<u>Mitigated Construction On-Site</u>

|          | ROG    | NOx    | CO      | SO2    | Fugitive<br>PM10 | Exhaust<br>PM10 | PM10<br>Total | Fugitive<br>PM2.5 | Exhaust<br>PM2.5 | PM2.5<br>Total | Bio- CO2 | NBio- CO2      | Total CO2      | CH4    | N2O | CO2e           |
|----------|--------|--------|---------|--------|------------------|-----------------|---------------|-------------------|------------------|----------------|----------|----------------|----------------|--------|-----|----------------|
| Category |        |        |         |        | lb/d             | day             |               |                   |                  |                |          |                | lb/c           | lay    |     |                |
| Off-Road | 0.7661 | 3.3197 | 33.0169 | 0.0621 |                  | 0.1021          | 0.1021        |                   | 0.1021           | 0.1021         | 0.0000   | 6,011.051<br>7 | 6,011.051<br>7 | 1.9441 |     | 6,059.654<br>0 |
| Paving   | 0.0896 |        |         |        |                  | 0.0000          | 0.0000        |                   | 0.0000           | 0.0000         |          |                | 0.0000         |        |     | 0.0000         |
| Total    | 0.8557 | 3.3197 | 33.0169 | 0.0621 |                  | 0.1021          | 0.1021        |                   | 0.1021           | 0.1021         | 0.0000   | 6,011.051<br>7 | 6,011.051<br>7 | 1.9441 |     | 6,059.654<br>0 |

|          | ROG    | NOx    | СО     | SO2             | Fugitive<br>PM10 | Exhaust<br>PM10 | PM10<br>Total | Fugitive<br>PM2.5 | Exhaust<br>PM2.5 | PM2.5<br>Total | Bio- CO2 | NBio- CO2 | Total CO2 | CH4             | N2O             | CO2e     |
|----------|--------|--------|--------|-----------------|------------------|-----------------|---------------|-------------------|------------------|----------------|----------|-----------|-----------|-----------------|-----------------|----------|
| Category |        |        |        |                 | lb/d             | day             |               |                   |                  |                |          |           | lb/d      | lay             |                 |          |
| Hauling  | 0.0000 | 0.0000 | 0.0000 | 0.0000          | 0.0000           | 0.0000          | 0.0000        | 0.0000            | 0.0000           | 0.0000         |          | 0.0000    | 0.0000    | 0.0000          | 0.0000          | 0.0000   |
| Vendor   | 0.0000 | 0.0000 | 0.0000 | 0.0000          | 0.0000           | 0.0000          | 0.0000        | 0.0000            | 0.0000           | 0.0000         |          | 0.0000    | 0.0000    | 0.0000          | 0.0000          | 0.0000   |
| Worker   | 0.0633 | 0.0426 | 0.6992 | 1.9600e-<br>003 | 0.2236           | 1.2600e-<br>003 | 0.2248        | 0.0593            | 1.1600e-<br>003  | 0.0605         |          | 200.1282  | 200.1282  | 4.7900e-<br>003 | 4.5000e-<br>003 | 201.5906 |
| Total    | 0.0633 | 0.0426 | 0.6992 | 1.9600e-<br>003 | 0.2236           | 1.2600e-<br>003 | 0.2248        | 0.0593            | 1.1600e-<br>003  | 0.0605         |          | 200.1282  | 200.1282  | 4.7900e-<br>003 | 4.5000e-<br>003 | 201.5906 |

CalEEMod Version: CalEEMod.2020.4.0 Page 27 of 37 Date: 1/21/2023 7:45 AM

#### Ontario International Airport South Airport Cargo Center Project - Phase 1 - South Coast Air Basin, Summer

#### EMFAC Off-Model Adjustment Factors for Gasoline Light Duty Vehicle to Account for the SAFE Vehicle Rule Applied

# 3.6 Apron Paving - 2024 <u>Unmitigated Construction On-Site</u>

|          | ROG    | NOx     | CO      | SO2    | Fugitive<br>PM10 | Exhaust<br>PM10 | PM10<br>Total | Fugitive<br>PM2.5 | Exhaust<br>PM2.5 | PM2.5<br>Total | Bio- CO2 | NBio- CO2      | Total CO2      | CH4    | N2O | CO2e           |
|----------|--------|---------|---------|--------|------------------|-----------------|---------------|-------------------|------------------|----------------|----------|----------------|----------------|--------|-----|----------------|
| Category |        |         |         |        | lb/d             | day             |               |                   |                  |                |          |                | lb/c           | lay    |     |                |
| Off-Road | 2.3847 | 24.8189 | 21.5181 | 0.0622 |                  | 0.9926          | 0.9926        |                   | 0.9132           | 0.9132         |          | 6,017.697<br>0 | 6,017.697<br>0 | 1.9463 |     | 6,066.353<br>1 |
| Paving   | 0.0896 |         |         |        |                  | 0.0000          | 0.0000        |                   | 0.0000           | 0.0000         |          |                | 0.0000         |        |     | 0.0000         |
| Total    | 2.4743 | 24.8189 | 21.5181 | 0.0622 |                  | 0.9926          | 0.9926        |                   | 0.9132           | 0.9132         |          | 6,017.697<br>0 | 6,017.697<br>0 | 1.9463 |     | 6,066.353<br>1 |

|          | ROG    | NOx    | СО     | SO2             | Fugitive<br>PM10 | Exhaust<br>PM10 | PM10<br>Total | Fugitive<br>PM2.5 | Exhaust<br>PM2.5 | PM2.5<br>Total | Bio- CO2 | NBio- CO2 | Total CO2 | CH4             | N2O             | CO2e     |
|----------|--------|--------|--------|-----------------|------------------|-----------------|---------------|-------------------|------------------|----------------|----------|-----------|-----------|-----------------|-----------------|----------|
| Category |        |        |        |                 | lb/d             | day             |               |                   |                  |                |          |           | lb/d      | lay             |                 |          |
| Hauling  | 0.0000 | 0.0000 | 0.0000 | 0.0000          | 0.0000           | 0.0000          | 0.0000        | 0.0000            | 0.0000           | 0.0000         |          | 0.0000    | 0.0000    | 0.0000          | 0.0000          | 0.0000   |
| Vendor   | 0.0000 | 0.0000 | 0.0000 | 0.0000          | 0.0000           | 0.0000          | 0.0000        | 0.0000            | 0.0000           | 0.0000         |          | 0.0000    | 0.0000    | 0.0000          | 0.0000          | 0.0000   |
| Worker   | 0.0591 | 0.0381 | 0.6520 | 1.9000e-<br>003 | 0.2236           | 1.2100e-<br>003 | 0.2248        | 0.0593            | 1.1100e-<br>003  | 0.0604         |          | 195.8174  | 195.8174  | 4.3400e-<br>003 | 4.1900e-<br>003 | 197.1758 |
| Total    | 0.0591 | 0.0381 | 0.6520 | 1.9000e-<br>003 | 0.2236           | 1.2100e-<br>003 | 0.2248        | 0.0593            | 1.1100e-<br>003  | 0.0604         |          | 195.8174  | 195.8174  | 4.3400e-<br>003 | 4.1900e-<br>003 | 197.1758 |

CalEEMod Version: CalEEMod.2020.4.0 Page 28 of 37 Date: 1/21/2023 7:45 AM

#### Ontario International Airport South Airport Cargo Center Project - Phase 1 - South Coast Air Basin, Summer

#### EMFAC Off-Model Adjustment Factors for Gasoline Light Duty Vehicle to Account for the SAFE Vehicle Rule Applied

3.6 Apron Paving - 2024

<u>Mitigated Construction On-Site</u>

|          | ROG    | NOx            | СО      | SO2    | Fugitive<br>PM10 | Exhaust<br>PM10 | PM10<br>Total | Fugitive<br>PM2.5 | Exhaust<br>PM2.5 | PM2.5<br>Total | Bio- CO2 | NBio- CO2      | Total CO2      | CH4    | N2O | CO2e           |
|----------|--------|----------------|---------|--------|------------------|-----------------|---------------|-------------------|------------------|----------------|----------|----------------|----------------|--------|-----|----------------|
| Category |        |                |         |        | lb/d             | day             |               |                   |                  |                |          |                | lb/d           | day    |     |                |
| Off-Road | 0.7661 | 3.3197         | 33.0169 | 0.0622 |                  | 0.1021          | 0.1021        |                   | 0.1021           | 0.1021         | 0.0000   | 6,017.697<br>0 | 6,017.697<br>0 | 1.9463 |     | 6,066.353<br>1 |
| Paving   | 0.0896 | <br> <br> <br> |         |        |                  | 0.0000          | 0.0000        |                   | 0.0000           | 0.0000         |          |                | 0.0000         |        |     | 0.0000         |
| Total    | 0.8557 | 3.3197         | 33.0169 | 0.0622 |                  | 0.1021          | 0.1021        |                   | 0.1021           | 0.1021         | 0.0000   | 6,017.697<br>0 | 6,017.697<br>0 | 1.9463 |     | 6,066.353<br>1 |

|          | ROG    | NOx    | СО     | SO2             | Fugitive<br>PM10 | Exhaust<br>PM10 | PM10<br>Total | Fugitive<br>PM2.5 | Exhaust<br>PM2.5 | PM2.5<br>Total | Bio- CO2 | NBio- CO2 | Total CO2 | CH4             | N2O             | CO2e     |
|----------|--------|--------|--------|-----------------|------------------|-----------------|---------------|-------------------|------------------|----------------|----------|-----------|-----------|-----------------|-----------------|----------|
| Category |        |        |        |                 | lb/d             | day             |               |                   |                  |                |          |           | lb/d      | lay             |                 |          |
| Hauling  | 0.0000 | 0.0000 | 0.0000 | 0.0000          | 0.0000           | 0.0000          | 0.0000        | 0.0000            | 0.0000           | 0.0000         |          | 0.0000    | 0.0000    | 0.0000          | 0.0000          | 0.0000   |
| Vendor   | 0.0000 | 0.0000 | 0.0000 | 0.0000          | 0.0000           | 0.0000          | 0.0000        | 0.0000            | 0.0000           | 0.0000         |          | 0.0000    | 0.0000    | 0.0000          | 0.0000          | 0.0000   |
| Worker   | 0.0591 | 0.0381 | 0.6520 | 1.9000e-<br>003 | 0.2236           | 1.2100e-<br>003 | 0.2248        | 0.0593            | 1.1100e-<br>003  | 0.0604         |          | 195.8174  | 195.8174  | 4.3400e-<br>003 | 4.1900e-<br>003 | 197.1758 |
| Total    | 0.0591 | 0.0381 | 0.6520 | 1.9000e-<br>003 | 0.2236           | 1.2100e-<br>003 | 0.2248        | 0.0593            | 1.1100e-<br>003  | 0.0604         |          | 195.8174  | 195.8174  | 4.3400e-<br>003 | 4.1900e-<br>003 | 197.1758 |

CalEEMod Version: CalEEMod.2020.4.0 Page 29 of 37 Date: 1/21/2023 7:45 AM

Ontario International Airport South Airport Cargo Center Project - Phase 1 - South Coast Air Basin, Summer

#### EMFAC Off-Model Adjustment Factors for Gasoline Light Duty Vehicle to Account for the SAFE Vehicle Rule Applied

## 3.7 MHE Installation - 2024

## **Unmitigated Construction On-Site**

|          | ROG    | NOx    | СО     | SO2    | Fugitive<br>PM10 | Exhaust<br>PM10 | PM10<br>Total | Fugitive<br>PM2.5 | Exhaust<br>PM2.5 | PM2.5<br>Total | Bio- CO2 | NBio- CO2      | Total CO2      | CH4    | N2O | CO2e           |
|----------|--------|--------|--------|--------|------------------|-----------------|---------------|-------------------|------------------|----------------|----------|----------------|----------------|--------|-----|----------------|
| Category |        |        |        |        | lb/d             | day             |               |                   |                  |                |          |                | lb/c           | lay    |     |                |
| Off-Road | 0.7775 | 6.4936 | 9.9163 | 0.0140 |                  | 0.2521          | 0.2521        |                   | 0.2343           | 0.2343         |          | 1,322.350<br>8 | 1,322.350<br>8 | 0.4083 |     | 1,332.559<br>3 |
| Total    | 0.7775 | 6.4936 | 9.9163 | 0.0140 |                  | 0.2521          | 0.2521        |                   | 0.2343           | 0.2343         |          | 1,322.350<br>8 | 1,322.350<br>8 | 0.4083 |     | 1,332.559<br>3 |

|          | ROG    | NOx    | СО     | SO2    | Fugitive<br>PM10 | Exhaust<br>PM10 | PM10<br>Total | Fugitive<br>PM2.5 | Exhaust<br>PM2.5 | PM2.5<br>Total | Bio- CO2 | NBio- CO2      | Total CO2      | CH4    | N2O    | CO2e           |
|----------|--------|--------|--------|--------|------------------|-----------------|---------------|-------------------|------------------|----------------|----------|----------------|----------------|--------|--------|----------------|
| Category |        |        |        |        | lb/d             | day             |               |                   |                  |                |          |                | lb/d           | lay    |        |                |
| Hauling  | 0.0000 | 0.0000 | 0.0000 | 0.0000 | 0.0000           | 0.0000          | 0.0000        | 0.0000            | 0.0000           | 0.0000         |          | 0.0000         | 0.0000         | 0.0000 | 0.0000 | 0.0000         |
| Vendor   | 0.1046 | 3.6750 | 1.3816 | 0.0179 | 0.6402           | 0.0203          | 0.6605        | 0.1843            | 0.0195           | 0.2038         |          | 1,937.828<br>8 | 1,937.828<br>8 | 0.0728 | 0.2815 | 2,023.540<br>1 |
| Worker   | 0.7091 | 0.4573 | 7.8242 | 0.0228 | 2.6826           | 0.0145          | 2.6972        | 0.7115            | 0.0134           | 0.7248         |          | 2,349.808<br>4 | 2,349.808<br>4 | 0.0521 | 0.0503 | 2,366.109<br>2 |
| Total    | 0.8138 | 4.1323 | 9.2058 | 0.0407 | 3.3228           | 0.0349          | 3.3577        | 0.8958            | 0.0328           | 0.9286         |          | 4,287.637<br>1 | 4,287.637<br>1 | 0.1249 | 0.3319 | 4,389.649<br>3 |

CalEEMod Version: CalEEMod.2020.4.0 Page 30 of 37 Date: 1/21/2023 7:45 AM

#### Ontario International Airport South Airport Cargo Center Project - Phase 1 - South Coast Air Basin, Summer

#### EMFAC Off-Model Adjustment Factors for Gasoline Light Duty Vehicle to Account for the SAFE Vehicle Rule Applied

## 3.7 MHE Installation - 2024

#### **Mitigated Construction On-Site**

|          | ROG    | NOx    | CO     | SO2    | Fugitive<br>PM10 | Exhaust<br>PM10 | PM10<br>Total | Fugitive<br>PM2.5 | Exhaust<br>PM2.5 | PM2.5<br>Total | Bio- CO2 | NBio- CO2      | Total CO2      | CH4    | N2O | CO2e           |
|----------|--------|--------|--------|--------|------------------|-----------------|---------------|-------------------|------------------|----------------|----------|----------------|----------------|--------|-----|----------------|
| Category |        |        |        |        | lb/d             | day             |               |                   |                  |                |          |                | lb/c           | lay    |     |                |
| Off-Road | 0.1843 | 1.9732 | 9.4068 | 0.0140 |                  | 0.0203          | 0.0203        | <br>              | 0.0203           | 0.0203         | 0.0000   | 1,322.350<br>8 | 1,322.350<br>8 | 0.4083 |     | 1,332.559<br>3 |
| Total    | 0.1843 | 1.9732 | 9.4068 | 0.0140 |                  | 0.0203          | 0.0203        |                   | 0.0203           | 0.0203         | 0.0000   | 1,322.350<br>8 | 1,322.350<br>8 | 0.4083 |     | 1,332.559<br>3 |

|          | ROG    | NOx    | СО     | SO2    | Fugitive<br>PM10 | Exhaust<br>PM10 | PM10<br>Total | Fugitive<br>PM2.5 | Exhaust<br>PM2.5 | PM2.5<br>Total | Bio- CO2 | NBio- CO2      | Total CO2      | CH4    | N2O    | CO2e           |
|----------|--------|--------|--------|--------|------------------|-----------------|---------------|-------------------|------------------|----------------|----------|----------------|----------------|--------|--------|----------------|
| Category |        |        |        |        | lb/d             | day             |               |                   |                  |                |          |                | lb/c           | lay    |        |                |
| Hauling  | 0.0000 | 0.0000 | 0.0000 | 0.0000 | 0.0000           | 0.0000          | 0.0000        | 0.0000            | 0.0000           | 0.0000         |          | 0.0000         | 0.0000         | 0.0000 | 0.0000 | 0.0000         |
| Vendor   | 0.1046 | 3.6750 | 1.3816 | 0.0179 | 0.6402           | 0.0203          | 0.6605        | 0.1843            | 0.0195           | 0.2038         |          | 1,937.828<br>8 | 1,937.828<br>8 | 0.0728 | 0.2815 | 2,023.540<br>1 |
| Worker   | 0.7091 | 0.4573 | 7.8242 | 0.0228 | 2.6826           | 0.0145          | 2.6972        | 0.7115            | 0.0134           | 0.7248         |          | 2,349.808<br>4 | 2,349.808<br>4 | 0.0521 | 0.0503 | 2,366.109<br>2 |
| Total    | 0.8138 | 4.1323 | 9.2058 | 0.0407 | 3.3228           | 0.0349          | 3.3577        | 0.8958            | 0.0328           | 0.9286         |          | 4,287.637<br>1 | 4,287.637<br>1 | 0.1249 | 0.3319 | 4,389.649<br>3 |

CalEEMod Version: CalEEMod.2020.4.0 Page 31 of 37 Date: 1/21/2023 7:45 AM

#### Ontario International Airport South Airport Cargo Center Project - Phase 1 - South Coast Air Basin, Summer

#### EMFAC Off-Model Adjustment Factors for Gasoline Light Duty Vehicle to Account for the SAFE Vehicle Rule Applied

## **4.1 Mitigation Measures Mobile**

|             | ROG    | NOx    | СО     | SO2    | Fugitive<br>PM10 | Exhaust<br>PM10 | PM10<br>Total | Fugitive<br>PM2.5 | Exhaust<br>PM2.5 | PM2.5<br>Total | Bio- CO2 | NBio- CO2 | Total CO2 | CH4    | N2O    | CO2e   |
|-------------|--------|--------|--------|--------|------------------|-----------------|---------------|-------------------|------------------|----------------|----------|-----------|-----------|--------|--------|--------|
| Category    |        |        |        |        | lb/d             | day             |               |                   |                  |                |          |           | lb/c      | lay    |        |        |
| Mitigated   | 0.0000 | 0.0000 | 0.0000 | 0.0000 | 0.0000           | 0.0000          | 0.0000        | 0.0000            | 0.0000           | 0.0000         |          | 0.0000    | 0.0000    | 0.0000 | 0.0000 | 0.0000 |
| Unmitigated | 0.0000 | 0.0000 | 0.0000 | 0.0000 | 0.0000           | 0.0000          | 0.0000        | 0.0000            | 0.0000           | 0.0000         |          | 0.0000    | 0.0000    | 0.0000 | 0.0000 | 0.0000 |

## **4.2 Trip Summary Information**

|                                  | Ave     | rage Daily Trip Ra | ate    | Unmitigated | Mitigated  |
|----------------------------------|---------|--------------------|--------|-------------|------------|
| Land Use                         | Weekday | Saturday           | Sunday | Annual VMT  | Annual VMT |
| Enclosed Parking with Elevator   | 0.00    | 0.00               | 0.00   |             |            |
| General Office Building          | 0.00    | 0.00               | 0.00   |             |            |
| General Office Building          | 0.00    | 0.00               | 0.00   |             |            |
| Other Non-Asphalt Surfaces       | 0.00    | 0.00               | 0.00   |             |            |
| Parking Lot                      | 0.00    | 0.00               | 0.00   |             |            |
| Parking Lot                      | 0.00    | 0.00               | 0.00   |             |            |
| Unrefrigerated Warehouse-No Rail | 0.00    | 0.00               | 0.00   |             |            |
| Unrefrigerated Warehouse-No Rail | 0.00    | 0.00               | 0.00   |             |            |
| Total                            | 0.00    | 0.00               | 0.00   |             |            |

## 4.3 Trip Type Information

|                                |            | Miles      |             |            | Trip %     |             | Trip Purpose % |          |         |  |  |
|--------------------------------|------------|------------|-------------|------------|------------|-------------|----------------|----------|---------|--|--|
| Land Use                       | H-W or C-W | H-S or C-C | H-O or C-NW | H-W or C-W | H-S or C-C | H-O or C-NW | Primary        | Diverted | Pass-by |  |  |
| Enclosed Parking with Elevator | 16.60 8.40 |            | 6.90        | 0.00       | 0.00       | 0.00        | 0              | 0        | 0       |  |  |

CalEEMod Version: CalEEMod.2020.4.0 Page 32 of 37 Date: 1/21/2023 7:45 AM

#### Ontario International Airport South Airport Cargo Center Project - Phase 1 - South Coast Air Basin, Summer

#### EMFAC Off-Model Adjustment Factors for Gasoline Light Duty Vehicle to Account for the SAFE Vehicle Rule Applied

|                             |            | Miles      |             |            | Trip %     |             | Trip Purpose % |          |         |  |  |  |
|-----------------------------|------------|------------|-------------|------------|------------|-------------|----------------|----------|---------|--|--|--|
| Land Use                    | H-W or C-W | H-S or C-C | H-O or C-NW | H-W or C-W | H-S or C-C | H-O or C-NW | Primary        | Diverted | Pass-by |  |  |  |
| General Office Building     | 16.60      | 8.40       | 6.90        | 33.00      | 48.00      | 19.00       | 77             | 19       | 4       |  |  |  |
| General Office Building     | 16.60      | 8.40       | 6.90        | 33.00      | 48.00      | 19.00       | 77             | 19       | 4       |  |  |  |
| Other Non-Asphalt Surfaces  | 16.60      | 8.40       | 6.90        | 0.00       | 0.00       | 0.00        | 0              | 0        | 0       |  |  |  |
| Parking Lot                 | 16.60      | 8.40       | 6.90        | 0.00       | 0.00       | 0.00        | 0              | 0        | 0       |  |  |  |
| Parking Lot                 | 16.60      | 8.40       | 6.90        | 0.00       | 0.00       | 0.00        | 0              | 0        | 0       |  |  |  |
| Unrefrigerated Warehouse-No | 16.60      | 8.40       | 6.90        | 59.00      | 0.00       | 41.00       | 92             | 5        | 3       |  |  |  |
| Unrefrigerated Warehouse-No | 16.60      | 8.40       | 6.90        | 59.00      | 0.00       | 41.00       | 92             | 5        | 3       |  |  |  |

#### 4.4 Fleet Mix

| Land Use                            | LDA      | LDT1     | LDT2     | MDV      | LHD1     | LHD2     | MHD      | HHD      | OBUS     | UBUS     | MCY      | SBUS     | МН       |
|-------------------------------------|----------|----------|----------|----------|----------|----------|----------|----------|----------|----------|----------|----------|----------|
| Enclosed Parking with Elevator      | 0.542639 | 0.062168 | 0.185423 | 0.128137 | 0.023809 | 0.006526 | 0.012163 | 0.008660 | 0.000816 | 0.000502 | 0.024766 | 0.000746 | 0.003644 |
| General Office Building             | 0.542639 | 0.062168 | 0.185423 | 0.128137 | 0.023809 | 0.006526 | 0.012163 | 0.008660 | 0.000816 | 0.000502 | 0.024766 | 0.000746 | 0.003644 |
| Other Non-Asphalt Surfaces          | 0.542639 | 0.062168 | 0.185423 | 0.128137 | 0.023809 | 0.006526 | 0.012163 | 0.008660 | 0.000816 | 0.000502 | 0.024766 | 0.000746 | 0.003644 |
| Parking Lot                         | 0.542639 | 0.062168 | 0.185423 | 0.128137 | 0.023809 | 0.006526 | 0.012163 | 0.008660 | 0.000816 | 0.000502 | 0.024766 | 0.000746 | 0.003644 |
| Unrefrigerated Warehouse-No<br>Rail | 0.542639 | 0.062168 | 0.185423 | 0.128137 | 0.023809 | 0.006526 | 0.012163 | 0.008660 | 0.000816 | 0.000502 | 0.024766 | 0.000746 | 0.003644 |

## 5.0 Energy Detail

Historical Energy Use: N

## **5.1 Mitigation Measures Energy**

CalEEMod Version: CalEEMod.2020.4.0 Page 33 of 37 Date: 1/21/2023 7:45 AM

#### Ontario International Airport South Airport Cargo Center Project - Phase 1 - South Coast Air Basin, Summer

#### EMFAC Off-Model Adjustment Factors for Gasoline Light Duty Vehicle to Account for the SAFE Vehicle Rule Applied

|                           | ROG    | NOx    | СО     | SO2    | Fugitive<br>PM10 | Exhaust<br>PM10 | PM10<br>Total | Fugitive<br>PM2.5 | Exhaust<br>PM2.5 | PM2.5<br>Total | Bio- CO2 | NBio- CO2 | Total CO2 | CH4    | N2O    | CO2e   |
|---------------------------|--------|--------|--------|--------|------------------|-----------------|---------------|-------------------|------------------|----------------|----------|-----------|-----------|--------|--------|--------|
| Category                  |        |        |        |        | lb/d             | day             |               |                   |                  |                |          |           | lb/c      | lay    |        |        |
| NaturalGas<br>Mitigated   | 0.0000 | 0.0000 | 0.0000 | 0.0000 |                  | 0.0000          | 0.0000        |                   | 0.0000           | 0.0000         |          | 0.0000    | 0.0000    | 0.0000 | 0.0000 | 0.0000 |
| NaturalGas<br>Unmitigated | 0.0000 | 0.0000 | 0.0000 | 0.0000 |                  | 0.0000          | 0.0000        |                   | 0.0000           | 0.0000         |          | 0.0000    | 0.0000    | 0.0000 | 0.0000 | 0.0000 |

## **5.2 Energy by Land Use - NaturalGas**

#### **Unmitigated**

|  | NaturalGa<br>s Use | ROG    | NOx    | CO     | SO2    | Fugitive<br>PM10 | Exhaust<br>PM10 | PM10<br>Total | Fugitive<br>PM2.5 | Exhaust<br>PM2.5 | PM2.5<br>Total | Bio- CO2 | NBio- CO2 | Total CO2 | CH4    | N2O    | CO2e   |  |
|--|--------------------|--------|--------|--------|--------|------------------|-----------------|---------------|-------------------|------------------|----------------|----------|-----------|-----------|--------|--------|--------|--|
| Land Use                               | kBTU/yr            | lb/day |        |        |        |                  |                 |               |                   |                  |                |          | lb/day    |           |        |        |        |  |
| Enclosed Parking with Elevator         | 0                  | 0.0000 | 0.0000 | 0.0000 | 0.0000 |                  | 0.0000          | 0.0000        |                   | 0.0000           | 0.0000         |          | 0.0000    | 0.0000    | 0.0000 | 0.0000 | 0.0000 |  |
| General Office<br>Building             | 0                  | 0.0000 | 0.0000 | 0.0000 | 0.0000 |                  | 0.0000          | 0.0000        |                   | 0.0000           | 0.0000         |          | 0.0000    | 0.0000    | 0.0000 | 0.0000 | 0.0000 |  |
| Other Non-<br>Asphalt Surfaces         | 0                  | 0.0000 | 0.0000 | 0.0000 | 0.0000 |                  | 0.0000          | 0.0000        |                   | 0.0000           | 0.0000         |          | 0.0000    | 0.0000    | 0.0000 | 0.0000 | 0.0000 |  |
| Parking Lot                            | 0                  | 0.0000 | 0.0000 | 0.0000 | 0.0000 |                  | 0.0000          | 0.0000        |                   | 0.0000           | 0.0000         | •        | 0.0000    | 0.0000    | 0.0000 | 0.0000 | 0.0000 |  |
| Unrefrigerated<br>Warehouse-No<br>Rail | 0                  | 0.0000 | 0.0000 | 0.0000 | 0.0000 |                  | 0.0000          | 0.0000        |                   | 0.0000           | 0.0000         | *        | 0.0000    | 0.0000    | 0.0000 | 0.0000 | 0.0000 |  |
| Total                                  |                    | 0.0000 | 0.0000 | 0.0000 | 0.0000 |                  | 0.0000          | 0.0000        |                   | 0.0000           | 0.0000         |          | 0.0000    | 0.0000    | 0.0000 | 0.0000 | 0.0000 |  |

CalEEMod Version: CalEEMod.2020.4.0 Page 34 of 37 Date: 1/21/2023 7:45 AM

Ontario International Airport South Airport Cargo Center Project - Phase 1 - South Coast Air Basin, Summer

### EMFAC Off-Model Adjustment Factors for Gasoline Light Duty Vehicle to Account for the SAFE Vehicle Rule Applied

# **5.2 Energy by Land Use - NaturalGas**

### **Mitigated**

|  | NaturalGa<br>s Use | ROG    | NOx    | CO     | SO2    | Fugitive<br>PM10 | Exhaust<br>PM10 | PM10<br>Total | Fugitive<br>PM2.5   | Exhaust<br>PM2.5 | PM2.5<br>Total | Bio- CO2                              | NBio- CO2 | Total CO2 | CH4    | N2O    | CO2e   |
|--|--------------------|--------|--------|--------|--------|------------------|-----------------|---------------|---------------------|------------------|----------------|---------------------------------------|-----------|-----------|--------|--------|--------|
| Land Use                               | kBTU/yr            |        | lb/day |        |        |                  |                 |               |                     |                  | lb/day         |                                       |           |           |        |        |        |
| Enclosed Parking with Elevator         | 0                  | 0.0000 | 0.0000 | 0.0000 | 0.0000 |                  | 0.0000          | 0.0000        | <br>                | 0.0000           | 0.0000         |                                       | 0.0000    | 0.0000    | 0.0000 | 0.0000 | 0.0000 |
| General Office<br>Building             | 0                  | 0.0000 | 0.0000 | 0.0000 | 0.0000 |                  | 0.0000          | 0.0000        |                     | 0.0000           | 0.0000         |                                       | 0.0000    | 0.0000    | 0.0000 | 0.0000 | 0.0000 |
| Other Non-<br>Asphalt Surfaces         | 0                  | 0.0000 | 0.0000 | 0.0000 | 0.0000 |                  | 0.0000          | 0.0000        | <br> <br> <br> <br> | 0.0000           | 0.0000         |                                       | 0.0000    | 0.0000    | 0.0000 | 0.0000 | 0.0000 |
| Parking Lot                            | 0                  | 0.0000 | 0.0000 | 0.0000 | 0.0000 |                  | 0.0000          | 0.0000        | <br>                | 0.0000           | 0.0000         | • • • • • • • • • • • • • • • • • • • | 0.0000    | 0.0000    | 0.0000 | 0.0000 | 0.0000 |
| Unrefrigerated<br>Warehouse-No<br>Rail | 0                  | 0.0000 | 0.0000 | 0.0000 | 0.0000 |                  | 0.0000          | 0.0000        | <br> <br>           | 0.0000           | 0.0000         | i<br>i<br>i                           | 0.0000    | 0.0000    | 0.0000 | 0.0000 | 0.0000 |
| Total                                  |                    | 0.0000 | 0.0000 | 0.0000 | 0.0000 |                  | 0.0000          | 0.0000        |                     | 0.0000           | 0.0000         |                                       | 0.0000    | 0.0000    | 0.0000 | 0.0000 | 0.0000 |

### 6.0 Area Detail

### **6.1 Mitigation Measures Area**

CalEEMod Version: CalEEMod.2020.4.0 Page 35 of 37 Date: 1/21/2023 7:45 AM

### Ontario International Airport South Airport Cargo Center Project - Phase 1 - South Coast Air Basin, Summer

### EMFAC Off-Model Adjustment Factors for Gasoline Light Duty Vehicle to Account for the SAFE Vehicle Rule Applied

|             | ROG     | NOx             | СО     | SO2             | Fugitive<br>PM10 | Exhaust<br>PM10 | PM10<br>Total   | Fugitive<br>PM2.5 | Exhaust<br>PM2.5 | PM2.5<br>Total  | Bio- CO2 | NBio- CO2 | Total CO2 | CH4             | N2O | CO2e   |
|-------------|---------|-----------------|--------|-----------------|------------------|-----------------|-----------------|-------------------|------------------|-----------------|----------|-----------|-----------|-----------------|-----|--------|
| Category    |         |                 |        |                 | lb/d             | day             |                 |                   |                  |                 |          |           | lb/d      | day             |     |        |
| Mitigated   | 15.5546 | 3.3800e-<br>003 | 0.3731 | 3.0000e-<br>005 |                  | 1.3300e-<br>003 | 1.3300e-<br>003 |                   | 1.3300e-<br>003  | 1.3300e-<br>003 |          | 0.8018    | 0.8018    | 2.0900e-<br>003 |     | 0.8539 |
| Unmitigated | 15.5546 | 3.3800e-<br>003 | 0.3731 | 3.0000e-<br>005 |                  | 1.3300e-<br>003 | 1.3300e-<br>003 |                   | 1.3300e-<br>003  | 1.3300e-<br>003 |          | 0.8018    | 0.8018    | 2.0900e-<br>003 |     | 0.8539 |

# 6.2 Area by SubCategory

### **Unmitigated**

|                          | ROG           | NOx             | CO     | SO2             | Fugitive<br>PM10 | Exhaust<br>PM10 | PM10<br>Total   | Fugitive<br>PM2.5 | Exhaust<br>PM2.5 | PM2.5<br>Total  | Bio- CO2 | NBio- CO2 | Total CO2 | CH4             | N2O | CO2e   |
|--------------------------|---------------|-----------------|--------|-----------------|------------------|-----------------|-----------------|-------------------|------------------|-----------------|----------|-----------|-----------|-----------------|-----|--------|
| SubCategory              | lb/day lb/day |                 |        |                 |                  |                 |                 |                   |                  |                 |          |           |           |                 |     |        |
| Architectural<br>Coating | 1.8957        |                 |        |                 |                  | 0.0000          | 0.0000          |                   | 0.0000           | 0.0000          |          |           | 0.0000    |                 |     | 0.0000 |
| Consumer<br>Products     | 13.6245       |                 |        |                 |                  | 0.0000          | 0.0000          |                   | 0.0000           | 0.0000          |          |           | 0.0000    |                 |     | 0.0000 |
| Landscaping              | 0.0344        | 3.3800e-<br>003 | 0.3731 | 3.0000e-<br>005 |                  | 1.3300e-<br>003 | 1.3300e-<br>003 |                   | 1.3300e-<br>003  | 1.3300e-<br>003 |          | 0.8018    | 0.8018    | 2.0900e-<br>003 |     | 0.8539 |
| Total                    | 15.5546       | 3.3800e-<br>003 | 0.3731 | 3.0000e-<br>005 |                  | 1.3300e-<br>003 | 1.3300e-<br>003 |                   | 1.3300e-<br>003  | 1.3300e-<br>003 |          | 0.8018    | 0.8018    | 2.0900e-<br>003 |     | 0.8539 |

CalEEMod Version: CalEEMod.2020.4.0 Page 36 of 37 Date: 1/21/2023 7:45 AM

Ontario International Airport South Airport Cargo Center Project - Phase 1 - South Coast Air Basin, Summer

### EMFAC Off-Model Adjustment Factors for Gasoline Light Duty Vehicle to Account for the SAFE Vehicle Rule Applied

# 6.2 Area by SubCategory

### **Mitigated**

|                          | ROG           | NOx             | CO     | SO2             | Fugitive<br>PM10 | Exhaust<br>PM10 | PM10<br>Total   | Fugitive<br>PM2.5 | Exhaust<br>PM2.5 | PM2.5<br>Total  | Bio- CO2 | NBio- CO2 | Total CO2 | CH4             | N2O | CO2e   |
|--------------------------|---------------|-----------------|--------|-----------------|------------------|-----------------|-----------------|-------------------|------------------|-----------------|----------|-----------|-----------|-----------------|-----|--------|
| SubCategory              | lb/day lb/day |                 |        |                 |                  |                 |                 |                   |                  |                 |          |           |           |                 |     |        |
| Architectural<br>Coating | 1.8957        |                 |        |                 |                  | 0.0000          | 0.0000          |                   | 0.0000           | 0.0000          |          |           | 0.0000    |                 |     | 0.0000 |
| Consumer<br>Products     | 13.6245       |                 |        |                 |                  | 0.0000          | 0.0000          | <br> <br> <br>    | 0.0000           | 0.0000          |          |           | 0.0000    |                 |     | 0.0000 |
| Landscaping              | 0.0344        | 3.3800e-<br>003 | 0.3731 | 3.0000e-<br>005 |                  | 1.3300e-<br>003 | 1.3300e-<br>003 |                   | 1.3300e-<br>003  | 1.3300e-<br>003 |          | 0.8018    | 0.8018    | 2.0900e-<br>003 |     | 0.8539 |
| Total                    | 15.5546       | 3.3800e-<br>003 | 0.3731 | 3.0000e-<br>005 |                  | 1.3300e-<br>003 | 1.3300e-<br>003 |                   | 1.3300e-<br>003  | 1.3300e-<br>003 |          | 0.8018    | 0.8018    | 2.0900e-<br>003 |     | 0.8539 |

# 7.0 Water Detail

# 7.1 Mitigation Measures Water

CalEEMod Version: CalEEMod.2020.4.0 Page 37 of 37 Date: 1/21/2023 7:45 AM

Ontario International Airport South Airport Cargo Center Project - Phase 1 - South Coast Air Basin, Summer

### EMFAC Off-Model Adjustment Factors for Gasoline Light Duty Vehicle to Account for the SAFE Vehicle Rule Applied

### 8.0 Waste Detail

### **8.1 Mitigation Measures Waste**

# 9.0 Operational Offroad

| Equipment Type | Number | Hours/Day | Days/Year | Horse Power | Load Factor | Fuel Type |
|----------------|--------|-----------|-----------|-------------|-------------|-----------|

### **10.0 Stationary Equipment**

### **Fire Pumps and Emergency Generators**

| Equipment Type | Number | Hours/Day | Hours/Year | Horse Power | Load Factor | Fuel Type |
|----------------|--------|-----------|------------|-------------|-------------|-----------|
|----------------|--------|-----------|------------|-------------|-------------|-----------|

### **Boilers**

| Equipment Type | Number | Heat Input/Day | Heat Input/Year | Boiler Rating | Fuel Type |
|----------------|--------|----------------|-----------------|---------------|-----------|

### **User Defined Equipment**

| Equipment Type | Number |
|----------------|--------|
|----------------|--------|

# 11.0 Vegetation

CalEEMod Version: CalEEMod.2020.4.0 Page 1 of 37 Date: 1/21/2023 7:46 AM

Ontario International Airport South Airport Cargo Center Project - Phase 1 - South Coast Air Basin, Winter

#### EMFAC Off-Model Adjustment Factors for Gasoline Light Duty Vehicle to Account for the SAFE Vehicle Rule Applied

# Ontario International Airport South Airport Cargo Center Project - Phase 1 South Coast Air Basin, Winter

### 1.0 Project Characteristics

#### 1.1 Land Usage

| Land Uses                        | Size     | Metric   | Lot Acreage | Floor Surface Area | Population |
|----------------------------------|----------|----------|-------------|--------------------|------------|
| General Office Building          | 101.50   | 1000sqft | 1.00        | 101,500.00         | 0          |
| General Office Building          | 7.00     | 1000sqft | 0.00        | 7,000.00           | 0          |
| Unrefrigerated Warehouse-No Rail | 508.68   | 1000sqft | 5.00        | 508,675.00         | 0          |
| Unrefrigerated Warehouse-No Rail | 27.00    | 1000sqft | 0.50        | 27,000.00          | 0          |
| Enclosed Parking with Elevator   | 900.00   | Space    | 4.00        | 271,000.00         | 0          |
| Other Non-Asphalt Surfaces       | 2,047.32 | 1000sqft | 47.00       | 2,047,320.00       | 0          |
| Parking Lot                      | 33.00    | Space    | 0.30        | 15,300.00          | 0          |
| Parking Lot                      | 39.00    | Space    | 5.00        | 122,200.00         | 0          |

### 1.2 Other Project Characteristics

UrbanizationUrbanWind Speed (m/s)2.2Precipitation Freq (Days)31

Climate Zone 10 Operational Year 2025

Utility Company Southern California Edison

 CO2 Intensity
 390.98
 CH4 Intensity
 0.033
 N20 Intensity
 0.004

 (lb/MWhr)
 (lb/MWhr)
 (lb/MWhr)
 (lb/MWhr)

#### 1.3 User Entered Comments & Non-Default Data

Project Characteristics -

Land Use - Project Description

Construction Phase - Project proponent, May 12, 2022

Off-road Equipment - Project proponent, December 15, 2021

Off-road Equipment - Project proponent, December 15, 2021

### EMFAC Off-Model Adjustment Factors for Gasoline Light Duty Vehicle to Account for the SAFE Vehicle Rule Applied

Off-road Equipment - Project proponent, December 15, 2021

Trips and VMT - Project Description

Demolition - CHA, November 22, 2021, Updated November 10, 2022

**Grading - Project Description** 

Vehicle Trips - Motor vehicle emissions estimated externally

Energy Use - Calculations due to electrical usage are performed outside of the model and project would not use natural gas.

Construction Off-road Equipment Mitigation - Basic and Enhanced Emission Reduction Measures

**Energy Mitigation -**

| Table Name              | Column Name                  | Default Value | New Value |
|-------------------------|------------------------------|---------------|-----------|
| tblAreaCoating          | Area_Nonresidential_Exterior | 322088        | 335588    |
| tblAreaCoating          | Area_Nonresidential_Interior | 966263        | 1006763   |
| tblAreaCoating          | Area_Parking                 | 147349        | 150510    |
| tblConstDustMitigation  | WaterUnpavedRoadVehicleSpeed | 0             | 15        |
| tblConstEquipMitigation | NumberOfEquipmentMitigated   | 0.00          | 8.00      |
| tblConstEquipMitigation | NumberOfEquipmentMitigated   | 0.00          | 4.00      |
| tblConstEquipMitigation | NumberOfEquipmentMitigated   | 0.00          | 6.00      |
| tblConstEquipMitigation | NumberOfEquipmentMitigated   | 0.00          | 3.00      |
| tblConstEquipMitigation | NumberOfEquipmentMitigated   | 0.00          | 1.00      |
| tblConstEquipMitigation | NumberOfEquipmentMitigated   | 0.00          | 1.00      |
| tblConstEquipMitigation | NumberOfEquipmentMitigated   | 0.00          | 3.00      |
| tblConstEquipMitigation | NumberOfEquipmentMitigated   | 0.00          | 4.00      |
| tblConstEquipMitigation | NumberOfEquipmentMitigated   | 0.00          | 2.00      |
| tblConstEquipMitigation | NumberOfEquipmentMitigated   | 0.00          | 2.00      |
| tblConstEquipMitigation | NumberOfEquipmentMitigated   | 0.00          | 2.00      |
| tblConstEquipMitigation | NumberOfEquipmentMitigated   | 0.00          | 2.00      |

| tblConstEquipMitigation | NumberOfEquipmentMitigated | 0.00      | 2.00         |
|-------------------------|----------------------------|-----------|--------------|
| tblConstEquipMitigation | NumberOfEquipmentMitigated | 0.00      | 4.00         |
| tblConstEquipMitigation | NumberOfEquipmentMitigated | 0.00      | 4.00         |
| tblConstEquipMitigation | NumberOfEquipmentMitigated | 0.00      | 2.00         |
| tblConstEquipMitigation | NumberOfEquipmentMitigated | 0.00      | 8.00         |
| tblConstEquipMitigation | NumberOfEquipmentMitigated | 0.00      | 3.00         |
| tblConstEquipMitigation | Tier                       | No Change | Tier 4 Final |
| tblConstEquipMitigation | Tier                       | No Change | Tier 4 Final |
| tblConstEquipMitigation | Tier                       | No Change | Tier 4 Final |
| tblConstEquipMitigation | Tier                       | No Change | Tier 4 Final |
| tblConstEquipMitigation | Tier                       | No Change | Tier 4 Final |
| tblConstEquipMitigation | Tier                       | No Change | Tier 4 Final |
| tblConstEquipMitigation | Tier                       | No Change | Tier 4 Final |
| tblConstEquipMitigation | Tier                       | No Change | Tier 4 Final |
| tblConstEquipMitigation | Tier                       | No Change | Tier 4 Final |
| tblConstEquipMitigation | Tier                       | No Change | Tier 4 Final |
| tblConstEquipMitigation | Tier                       | No Change | Tier 4 Final |
| tblConstEquipMitigation | Tier                       | No Change | Tier 4 Final |
| tblConstEquipMitigation | Tier                       | No Change | Tier 4 Final |
| tblConstEquipMitigation | Tier                       | No Change | Tier 4 Final |
| tblConstEquipMitigation | Tier                       | No Change | Tier 4 Final |
| tblConstEquipMitigation | Tier                       | No Change | Tier 4 Final |
| tblConstEquipMitigation | Tier                       | No Change | Tier 4 Final |
| tblConstEquipMitigation | Tier                       | No Change | Tier 4 Final |
| tblConstEquipMitigation | Tier                       | No Change | Tier 4 Final |
| tblConstructionPhase    | NumDays                    | 70.00     | 87.00        |
| tblConstructionPhase    | NumDays                    | 40.00     | 122.00       |
| tblConstructionPhase    | NumDays                    | 1,110.00  | 154.00       |
| tblConstructionPhase    | NumDays                    | 1,110.00  | 264.00       |

| tblConstructionPhase | NumDays           | 75.00      | 155.00     |
|----------------------|-------------------|------------|------------|
| tblConstructionPhase | NumDays           | 1,110.00   | 208.00     |
| tblEnergyUse         | LightingElect     | 1.75       | 0.00       |
| tblEnergyUse         | LightingElect     | 3.66       | 0.00       |
| tblEnergyUse         | LightingElect     | 0.35       | 0.00       |
| tblEnergyUse         | LightingElect     | 1.17       | 0.00       |
| tblEnergyUse         | NT24E             | 0.19       | 0.00       |
| tblEnergyUse         | NT24E             | 2.79       | 0.00       |
| tblEnergyUse         | NT24E             | 0.82       | 0.00       |
| tblEnergyUse         | NT24NG            | 0.03       | 0.00       |
| tblEnergyUse         | T24E              | 3.50       | 0.00       |
| tblEnergyUse         | T24E              | 2.74       | 0.00       |
| tblEnergyUse         | T24E              | 0.33       | 0.00       |
| tblEnergyUse         | T24NG             | 3.43       | 0.00       |
| tblEnergyUse         | T24NG             | 1.98       | 0.00       |
| tblGrading           | AcresOfGrading    | 122.00     | 62.00      |
| tblGrading           | MaterialImported  | 0.00       | 107,000.00 |
| tblLandUse           | LandUseSquareFeet | 508,680.00 | 508,675.00 |
| tblLandUse           | LandUseSquareFeet | 360,000.00 | 271,000.00 |
| tblLandUse           | LandUseSquareFeet | 13,200.00  | 15,300.00  |
| tblLandUse           | LandUseSquareFeet | 15,600.00  | 122,200.00 |
| tblLandUse           | LotAcreage        | 2.33       | 1.00       |
| tblLandUse           | LotAcreage        | 0.16       | 0.00       |
| tblLandUse           | LotAcreage        | 0.62       | 0.50       |
| tblLandUse           | LotAcreage        | 11.68      | 5.00       |
| tblLandUse           | LotAcreage        | 8.10       | 4.00       |
| tblLandUse           | LotAcreage        | 0.35       | 5.00       |
| tblOffRoadEquipment  | HorsePower        | 158.00     | 450.00     |
| tblOffRoadEquipment  | HorsePower        | 89.00      | 50.00      |

| tblOffRoadEquipment  tblOffRoadEquipment  tblOffRoadEquipment  tblOffRoadEquipment  tblOffRoadEquipment  tblOffRoadEquipment  tblOffRoadEquipment  tblOffRoadEquipment  tblOffRoadEquipment | HorsePower | 130.00<br>80.00<br>247.00<br>97.00<br>97.00<br>97.00<br>46.00<br>63.00<br>63.00 | 350.00<br>120.00<br>250.00<br>120.00<br>120.00<br>120.00<br>10.00<br>75.00 |
|---|--|---|--|
| tblOffRoadEquipment  tblOffRoadEquipment  tblOffRoadEquipment  tblOffRoadEquipment  tblOffRoadEquipment  tblOffRoadEquipment  | HorsePower  HorsePower  HorsePower  HorsePower  HorsePower  HorsePower  HorsePower                                       | 247.00<br>97.00<br>97.00<br>97.00<br>46.00<br>63.00                             | 250.00<br>120.00<br>120.00<br>120.00<br>10.00<br>75.00                     |
| tblOffRoadEquipment  tblOffRoadEquipment  tblOffRoadEquipment  tblOffRoadEquipment  tblOffRoadEquipment   | HorsePower HorsePower HorsePower HorsePower HorsePower HorsePower  | 97.00<br>97.00<br>97.00<br>46.00<br>63.00                                       | 120.00<br>120.00<br>120.00<br>10.00<br>75.00                               |
| tblOffRoadEquipment  tblOffRoadEquipment  tblOffRoadEquipment  tblOffRoadEquipment  | HorsePower HorsePower HorsePower HorsePower HorsePower   | 97.00<br>97.00<br>46.00<br>63.00  | 120.00<br>120.00<br>10.00<br>75.00   |
| tblOffRoadEquipment<br>tblOffRoadEquipment<br>tblOffRoadEquipment   | HorsePower<br>HorsePower<br>HorsePower<br>HorsePower   | 97.00<br>46.00<br>63.00   | 120.00<br>10.00<br>75.00   |
| tblOffRoadEquipment<br>tblOffRoadEquipment  | HorsePower<br>HorsePower<br>HorsePower   | 46.00<br>63.00  | 10.00<br>75.00   |
| tblOffRoadEquipment   | HorsePower<br>HorsePower   | 63.00   | 75.00  |
| i   | HorsePower   |   |  |
| tblOffRoadEquipment   |  | 63.00   | 75.00  |
|   | HorsePower   |   | 1 3.00   |
| tblOffRoadEquipment   | •  | 158.00  | 425.00   |
| tblOffRoadEquipment   | HorsePower   | 187.00  | 200.00   |
| tblOffRoadEquipment   | HorsePower   | 402.00  | 300.00   |
| tblOffRoadEquipment   | HorsePower   | 172.00  | 425.00   |
| tblOffRoadEquipment   | HorsePower   | 172.00  | 385.00   |
| tblOffRoadEquipment   | HorsePower   | 8.00  | 250.00   |
| tblOffRoadEquipment   | HorsePower   | 84.00   | 200.00   |
| tblOffRoadEquipment   | HorsePower   | 84.00   | 200.00   |
| tblOffRoadEquipment   | HorsePower   | 80.00   | 120.00   |
| tblOffRoadEquipment   | HorsePower   | 65.00   | 225.00   |
| tblOffRoadEquipment   | OffRoadEquipmentUnitAmount   | 1.00  | 0.00   |
| tblOffRoadEquipment   | OffRoadEquipmentUnitAmount   | 1.00  | 2.00   |
| tblOffRoadEquipment   | OffRoadEquipmentUnitAmount   | 1.00  | 2.00   |
| tblOffRoadEquipment   | OffRoadEquipmentUnitAmount   | 1.00  | 0.00   |
| tblOffRoadEquipment   | OffRoadEquipmentUnitAmount   | 3.00  | 0.00   |
| tblOffRoadEquipment   | OffRoadEquipmentUnitAmount   | 3.00  | 0.00   |
| tblOffRoadEquipment   | OffRoadEquipmentUnitAmount   | 1.00  | 0.00   |
| tblOffRoadEquipment   | OffRoadEquipmentUnitAmount   | 1.00  | 0.00   |
| tblOffRoadEquipment   | OffRoadEquipmentUnitAmount   | 3.00  | 2.00   |
| tblOffRoadEquipment   | OffRoadEquipmentUnitAmount   | 3.00  | 2.00   |

### EMFAC Off-Model Adjustment Factors for Gasoline Light Duty Vehicle to Account for the SAFE Vehicle Rule Applied

| tblOffRoadEquipment | OffRoadEquipmentUnitAmount | 3.00           | 2.00           |
|---------------------|----------------------------|----------------|----------------|
| tblOffRoadEquipment | OffRoadEquipmentUnitAmount | 3.00           | 1.00           |
| tblOffRoadEquipment | OffRoadEquipmentUnitAmount | 4.00           | 0.00           |
| tblOffRoadEquipment | OffRoadEquipmentUnitAmount | 1.00           | 0.00           |
| tblOffRoadEquipment | OffRoadEquipmentUnitAmount | 1.00           | 2.00           |
| tblOffRoadEquipment | UsageHours                 | 7.00           | 8.00           |
| tblOffRoadEquipment | UsageHours                 | 7.00           | 8.00           |
| tblOffRoadEquipment | UsageHours                 | 7.00           | 8.00           |
| tblSolidWaste       | SolidWasteGenerationRate   | 503.54         | 528.91         |
| tblTripsAndVMT      | VendorTripNumber           | 508.00         | 17.00          |
| tblTripsAndVMT      | VendorTripNumber           | 508.00         | 100.00         |
| tblTripsAndVMT      | VendorTripNumber           | 508.00         | 100.00         |
| tblTripsAndVMT      | WorkerTripNumber           | 25.00          | 20.00          |
| tblTripsAndVMT      | WorkerTripNumber           | 1,291.00       | 43.00          |
| tblTripsAndVMT      | WorkerTripNumber           | 1,291.00       | 240.00         |
| tblTripsAndVMT      | WorkerTripNumber           | 1,291.00       | 240.00         |
| tblVehicleTrips     | ST_TR                      | 2.21           | 0.00           |
| tblVehicleTrips     | ST_TR                      | 1.74           | 0.00           |
| tblVehicleTrips     | SU_TR                      | 0.70           | 0.00           |
| tblVehicleTrips     | SU_TR                      | 1.74           | 0.00           |
| tblVehicleTrips     | WD_TR                      | 9.74           | 0.00           |
| tblVehicleTrips     | WD_TR                      | 1.74           | 0.00           |
| tblWater            | IndoorWaterUseRate         | 123,876,000.00 | 130,117,437.50 |

# 2.0 Emissions Summary

CalEEMod Version: CalEEMod.2020.4.0 Page 7 of 37 Date: 1/21/2023 7:46 AM

### Ontario International Airport South Airport Cargo Center Project - Phase 1 - South Coast Air Basin, Winter

### EMFAC Off-Model Adjustment Factors for Gasoline Light Duty Vehicle to Account for the SAFE Vehicle Rule Applied

### 2.1 Overall Construction (Maximum Daily Emission)

### **Unmitigated Construction**

|         | ROG    | NOx     | СО      | SO2    | Fugitive<br>PM10 | Exhaust<br>PM10 | PM10<br>Total | Fugitive<br>PM2.5 | Exhaust<br>PM2.5 | PM2.5<br>Total | Bio- CO2 | NBio- CO2       | Total CO2       | CH4    | N2O    | CO2e            |
|---------|--------|---------|---------|--------|------------------|-----------------|---------------|-------------------|------------------|----------------|----------|-----------------|-----------------|--------|--------|-----------------|
| Year    |        |         |         |        | lb/d             | day             |               |                   |                  |                |          |                 | lb/c            | day    |        |                 |
| 2023    | 9.4932 | 94.0483 | 84.3335 | 0.3042 | 18.9027          | 3.3618          | 22.0828       | 8.3774            | 3.0966           | 11.3387        | 0.0000   | 30,593.28<br>84 | 30,593.28<br>84 | 7.2185 | 1.5180 | 31,181.00<br>42 |
| 2024    | 7.5105 | 66.4531 | 78.1482 | 0.2177 | 6.8692           | 2.4385          | 9.0803        | 1.8508            | 2.2712           | 3.9087         | 0.0000   | 21,643.70<br>76 | 21,643.70<br>76 | 3.9074 | 0.6758 | 21,940.66<br>04 |
| Maximum | 9.4932 | 94.0483 | 84.3335 | 0.3042 | 18.9027          | 3.3618          | 22.0828       | 8.3774            | 3.0966           | 11.3387        | 0.0000   | 30,593.28<br>84 | 30,593.28<br>84 | 7.2185 | 1.5180 | 31,181.00<br>42 |

### **Mitigated Construction**

|         | ROG    | NOx     | СО       | SO2    | Fugitive<br>PM10 | Exhaust<br>PM10 | PM10<br>Total | Fugitive<br>PM2.5 | Exhaust<br>PM2.5 | PM2.5<br>Total | Bio- CO2 | NBio- CO2       | Total CO2       | CH4    | N2O    | CO2e            |
|---------|--------|---------|----------|--------|------------------|-----------------|---------------|-------------------|------------------|----------------|----------|-----------------|-----------------|--------|--------|-----------------|
| Year    |        |         |          |        | lb/d             | day             |               |                   |                  |                |          |                 | lb/c            | lay    |        |                 |
| 2023    | 3.6734 | 29.9565 | 112.8899 | 0.3042 | 11.1665          | 0.4596          | 11.6043       | 4.2942            | 0.4548           | 4.7252         | 0.0000   | 30,593.28<br>84 | 30,593.28<br>84 | 7.2185 | 1.5180 | 31,181.00<br>42 |
| 2024    | 3.5258 | 17.9121 | 95.5159  | 0.2177 | 6.8692           | 0.2857          | 7.1542        | 1.8508            | 0.2832           | 2.1316         | 0.0000   | 21,643.70<br>76 | 21,643.70<br>76 | 3.9074 | 0.6758 | 21,940.66<br>04 |
| Maximum | 3.6734 | 29.9565 | 112.8899 | 0.3042 | 11.1665          | 0.4596          | 11.6043       | 4.2942            | 0.4548           | 4.7252         | 0.0000   | 30,593.28<br>84 | 30,593.28<br>84 | 7.2185 | 1.5180 | 31,181.00<br>42 |

CalEEMod Version: CalEEMod.2020.4.0 Page 8 of 37 Date: 1/21/2023 7:46 AM

### Ontario International Airport South Airport Cargo Center Project - Phase 1 - South Coast Air Basin, Winter

|                      | ROG   | NOx   | СО     | SO2  | Fugitive<br>PM10 | Exhaust<br>PM10 | PM10<br>Total | Fugitive<br>PM2.5 | Exhaust<br>PM2.5 | PM2.5<br>Total | Bio- CO2 | NBio-CO2 | Total CO2 | CH4  | N20  | CO2e |
|----------------------|-------|-------|--------|------|------------------|-----------------|---------------|-------------------|------------------|----------------|----------|----------|-----------|------|------|------|
| Percent<br>Reduction | 57.66 | 70.18 | -28.26 | 0.00 | 30.02            | 87.15           | 39.81         | 39.92             | 86.25            | 55.03          | 0.00     | 0.00     | 0.00      | 0.00 | 0.00 | 0.00 |

CalEEMod Version: CalEEMod.2020.4.0 Page 9 of 37 Date: 1/21/2023 7:46 AM

### Ontario International Airport South Airport Cargo Center Project - Phase 1 - South Coast Air Basin, Winter

### EMFAC Off-Model Adjustment Factors for Gasoline Light Duty Vehicle to Account for the SAFE Vehicle Rule Applied

# 2.2 Overall Operational

### **Unmitigated Operational**

|          | ROG     | NOx             | СО     | SO2             | Fugitive<br>PM10 | Exhaust<br>PM10 | PM10<br>Total   | Fugitive<br>PM2.5 | Exhaust<br>PM2.5 | PM2.5<br>Total  | Bio- CO2 | NBio- CO2 | Total CO2 | CH4             | N2O    | CO2e   |
|----------|---------|-----------------|--------|-----------------|------------------|-----------------|-----------------|-------------------|------------------|-----------------|----------|-----------|-----------|-----------------|--------|--------|
| Category |         |                 |        |                 | lb/d             | day             |                 |                   |                  |                 |          |           | lb/d      | day             |        |        |
| Area     | 15.5546 | 3.3800e-<br>003 | 0.3731 | 3.0000e-<br>005 |                  | 1.3300e-<br>003 | 1.3300e-<br>003 |                   | 1.3300e-<br>003  | 1.3300e-<br>003 |          | 0.8018    | 0.8018    | 2.0900e-<br>003 |        | 0.8539 |
| Energy   | 0.0000  | 0.0000          | 0.0000 | 0.0000          |                  | 0.0000          | 0.0000          |                   | 0.0000           | 0.0000          |          | 0.0000    | 0.0000    | 0.0000          | 0.0000 | 0.0000 |
| Mobile   | 0.0000  | 0.0000          | 0.0000 | 0.0000          | 0.0000           | 0.0000          | 0.0000          | 0.0000            | 0.0000           | 0.0000          |          | 0.0000    | 0.0000    | 0.0000          | 0.0000 | 0.0000 |
| Total    | 15.5546 | 3.3800e-<br>003 | 0.3731 | 3.0000e-<br>005 | 0.0000           | 1.3300e-<br>003 | 1.3300e-<br>003 | 0.0000            | 1.3300e-<br>003  | 1.3300e-<br>003 |          | 0.8018    | 0.8018    | 2.0900e-<br>003 | 0.0000 | 0.8539 |

### **Mitigated Operational**

|          | ROG     | NOx             | СО     | SO2             | Fugitive<br>PM10 | Exhaust<br>PM10 | PM10<br>Total   | Fugitive<br>PM2.5 | Exhaust<br>PM2.5 | PM2.5<br>Total  | Bio- CO2 | NBio- CO2 | Total CO2 | CH4             | N2O    | CO2e   |
|----------|---------|-----------------|--------|-----------------|------------------|-----------------|-----------------|-------------------|------------------|-----------------|----------|-----------|-----------|-----------------|--------|--------|
| Category |         |                 |        |                 | lb/d             | day             |                 |                   |                  |                 |          |           | lb/d      | day             |        |        |
| Area     | 15.5546 | 3.3800e-<br>003 | 0.3731 | 3.0000e-<br>005 |                  | 1.3300e-<br>003 | 1.3300e-<br>003 |                   | 1.3300e-<br>003  | 1.3300e-<br>003 |          | 0.8018    | 0.8018    | 2.0900e-<br>003 |        | 0.8539 |
| Energy   | 0.0000  | 0.0000          | 0.0000 | 0.0000          |                  | 0.0000          | 0.0000          |                   | 0.0000           | 0.0000          |          | 0.0000    | 0.0000    | 0.0000          | 0.0000 | 0.0000 |
| Mobile   | 0.0000  | 0.0000          | 0.0000 | 0.0000          | 0.0000           | 0.0000          | 0.0000          | 0.0000            | 0.0000           | 0.0000          |          | 0.0000    | 0.0000    | 0.0000          | 0.0000 | 0.0000 |
| Total    | 15.5546 | 3.3800e-<br>003 | 0.3731 | 3.0000e-<br>005 | 0.0000           | 1.3300e-<br>003 | 1.3300e-<br>003 | 0.0000            | 1.3300e-<br>003  | 1.3300e-<br>003 |          | 0.8018    | 0.8018    | 2.0900e-<br>003 | 0.0000 | 0.8539 |

### EMFAC Off-Model Adjustment Factors for Gasoline Light Duty Vehicle to Account for the SAFE Vehicle Rule Applied

|                      | ROG  | NOx  | СО   | SO2  | Fugitive<br>PM10 | Exhaust<br>PM10 | PM10<br>Total | Fugitive<br>PM2.5 | Exhaust<br>PM2.5 | PM2.5<br>Total | Bio- CO2 | NBio-CO2 | Total CO2 | CH4  | N20  | CO2e |
|----------------------|------|------|------|------|------------------|-----------------|---------------|-------------------|------------------|----------------|----------|----------|-----------|------|------|------|
| Percent<br>Reduction | 0.00 | 0.00 | 0.00 | 0.00 | 0.00             | 0.00            | 0.00          | 0.00              | 0.00             | 0.00           | 0.00     | 0.00     | 0.00      | 0.00 | 0.00 | 0.00 |

# 3.0 Construction Detail

### **Construction Phase**

| Phase<br>Number | Phase Name            | Phase Type            | Start Date | End Date   | Num Days<br>Week | Num Days | Phase Description |
|-----------------|-----------------------|-----------------------|------------|------------|------------------|----------|-------------------|
| 1               | Demolition            | Demolition            | 3/1/2023   | 6/29/2023  | 5                | 87       |                   |
| 2               | Site Preparation      | Site Preparation      | 5/26/2023  | 11/13/2023 | 5                | 122      |                   |
| 3               | Garage Construction   | Building Construction | 7/3/2023   | 2/1/2024   | 5                | 154      |                   |
| 4               | Building Construction | Building Construction | 9/1/2023   | 9/4/2024   | 5                | 264      |                   |
| 5               | Apron Paving          | Paving                | 11/15/2023 | 6/18/2024  | 5                | 155      |                   |
| 6               | MHE Installation      | Building Construction | 3/15/2024  | 12/31/2024 | 5                | 208      |                   |

Acres of Grading (Site Preparation Phase): 62

Acres of Grading (Grading Phase): 0

Acres of Paving: 56.3

Residential Indoor: 0; Residential Outdoor: 0; Non-Residential Indoor: 0; Non-Residential Outdoor: 0; Striped Parking Area: 0 (Architectural Coating – sqft)

### **OffRoad Equipment**

| Phase Name | Offroad Equipment Type            | Amount | Usage Hours | Horse Power | Load Factor |
|------------|-----------------------------------|--------|-------------|-------------|-------------|
| Demolition | Concrete/Industrial Saws          | 0      | 8.00        | 81          | 0.73        |
| Demolition | Excavators                        | 3      | 8.00        | 450         | 0.38        |
| Demolition | Other Construction Equipment      | 3      | 8.00        | 425         | 0.42        |
| Demolition | Other Material Handling Equipment | 1      | 8.00        | 168         | 0.40        |
| Demolition | Other Material Handling Equipment | 1      | 8.00        | 168         | 0.40        |

| Demolition            | Rubber Tired Dozers          | 2 | 8.00 | 247 | 0.40 |
|-----------------------|------------------------------|---|------|-----|------|
| Site Preparation      | Excavators                   | 3 | 8.00 | 425 | 0.38 |
| Site Preparation      | Off-Highway Trucks           | 3 | 8.00 | 300 | 0.38 |
| Site Preparation      | Plate Compactors             | 2 | 8.00 | 250 | 0.43 |
| Site Preparation      | Rollers                      | 2 | 8.00 | 120 | 0.38 |
| Site Preparation      | Rubber Tired Dozers          | 2 | 8.00 | 250 | 0.40 |
| Site Preparation      | Skid Steer Loaders           | 2 | 8.00 | 225 | 0.37 |
| Site Preparation      | Tractors/Loaders/Backhoes    | 0 | 8.00 | 97  | 0.37 |
| Garage Construction   | Cranes                       | 2 | 7.00 | 231 | 0.29 |
| Garage Construction   | Forklifts                    | 0 | 8.00 | 89  | 0.20 |
| Garage Construction   | Generator Sets               | 0 | 8.00 | 84  | 0.74 |
| Garage Construction   | Pumps                        | 1 | 8.00 | 200 | 0.74 |
| Garage Construction   | Tractors/Loaders/Backhoes    | 2 | 8.00 | 120 | 0.37 |
| Garage Construction   | Welders                      | 0 | 8.00 | 46  | 0.45 |
| Building Construction | Aerial Lifts                 | 5 | 8.00 | 75  | 0.31 |
| Building Construction | Cranes                       | 2 | 7.00 | 231 | 0.29 |
| Building Construction | Forklifts                    | 0 | 8.00 | 89  | 0.20 |
| Building Construction | Generator Sets               | 1 | 8.00 | 84  | 0.74 |
| Building Construction | Pumps                        | 1 | 8.00 | 200 | 0.74 |
| Building Construction | Tractors/Loaders/Backhoes    | 3 | 7.00 | 97  | 0.37 |
| Building Construction | Tractors/Loaders/Backhoes    | 2 | 8.00 | 120 | 0.37 |
| Building Construction | Welders                      | 1 | 8.00 | 46  | 0.45 |
| Apron Paving          | Graders                      | 1 | 8.00 | 200 | 0.41 |
| Apron Paving          | Other Construction Equipment | 1 | 8.00 | 385 | 0.42 |
| Apron Paving          | Pavers                       | 2 | 8.00 | 350 | 0.42 |
| Apron Paving          | Paving Equipment             | 2 | 8.00 | 132 | 0.36 |
| Apron Paving          | Rollers                      | 2 | 8.00 | 120 | 0.38 |
| MHE Installation      | Aerial Lifts                 | 3 | 8.00 | 75  | 0.31 |
| MHE Installation      | Cranes                       | 0 | 7.00 | 231 | 0.29 |
|                       | •                            |   |      |     |      |

CalEEMod Version: CalEEMod.2020.4.0 Page 12 of 37 Date: 1/21/2023 7:46 AM

### Ontario International Airport South Airport Cargo Center Project - Phase 1 - South Coast Air Basin, Winter

### EMFAC Off-Model Adjustment Factors for Gasoline Light Duty Vehicle to Account for the SAFE Vehicle Rule Applied

| MHE Installation | Forklifts                 | 3 | 8.00 | 50  | 0.20 |
|------------------|---------------------------|---|------|-----|------|
| MHE Installation | Generator Sets            | 0 | 8.00 | 84  | 0.74 |
| MHE Installation | Tractors/Loaders/Backhoes | 1 | 8.00 | 120 | 0.37 |
| MHE Installation | Welders                   | 2 | 8.00 | 10  | 0.45 |

### **Trips and VMT**

| Phase Name            | Offroad Equipment<br>Count | Worker Trip<br>Number | Vendor Trip<br>Number | Hauling Trip<br>Number | Worker Trip<br>Length | Vendor Trip<br>Length | Hauling Trip<br>Length | Worker Vehicle<br>Class | Vendor<br>Vehicle Class | Hauling<br>Vehicle Class |
|-----------------------|----------------------------|-----------------------|-----------------------|------------------------|-----------------------|-----------------------|------------------------|-------------------------|-------------------------|--------------------------|
| Demolition            | 10                         | 20.00                 | 0.00                  | 876.00                 | 14.70                 | 6.90                  | 20.00                  | LD_Mix                  | HDT_Mix                 | HHDT                     |
| Site Preparation      | 14                         | 35.00                 | 0.00                  | 13,375.00              | 14.70                 | 6.90                  | 20.00                  | LD_Mix                  | HDT_Mix                 | HHDT                     |
| Garage Construction   | 5                          | 43.00                 | 17.00                 | 0.00                   | 14.70                 | 6.90                  | 20.00                  | LD_Mix                  | HDT_Mix                 | HHDT                     |
| Building Construction | 15                         | 240.00                | 100.00                | 0.00                   | 14.70                 | 6.90                  | 20.00                  | LD_Mix                  | HDT_Mix                 | HHDT                     |
| Apron Paving          | 8                          | 20.00                 | 0.00                  | 0.00                   | 14.70                 | 6.90                  | 20.00                  | LD_Mix                  | HDT_Mix                 | HHDT                     |
| MHE Installation      | 9                          | 240.00                | 100.00                | 0.00                   | 14.70                 | 6.90                  | 20.00                  | LD_Mix                  | HDT_Mix                 | HHDT                     |

# **3.1 Mitigation Measures Construction**

Use Cleaner Engines for Construction Equipment

Water Exposed Area

Reduce Vehicle Speed on Unpaved Roads

CalEEMod Version: CalEEMod.2020.4.0 Page 13 of 37 Date: 1/21/2023 7:46 AM

### Ontario International Airport South Airport Cargo Center Project - Phase 1 - South Coast Air Basin, Winter

### EMFAC Off-Model Adjustment Factors for Gasoline Light Duty Vehicle to Account for the SAFE Vehicle Rule Applied

# 3.2 Demolition - 2023

### **Unmitigated Construction On-Site**

|               | ROG    | NOx     | СО      | SO2    | Fugitive<br>PM10 | Exhaust<br>PM10 | PM10<br>Total | Fugitive<br>PM2.5 | Exhaust<br>PM2.5 | PM2.5<br>Total | Bio- CO2 | NBio- CO2       | Total CO2       | CH4    | N2O | CO2e            |
|---------------|--------|---------|---------|--------|------------------|-----------------|---------------|-------------------|------------------|----------------|----------|-----------------|-----------------|--------|-----|-----------------|
| Category      |        |         |         |        | lb/d             | day             |               |                   |                  |                |          |                 | lb/d            | lay    |     |                 |
| Fugitive Dust |        |         |         |        | 2.1778           | 0.0000          | 2.1778        | 0.3298            | 0.0000           | 0.3298         |          |                 | 0.0000          |        |     | 0.0000          |
| Off-Road      | 4.6908 | 43.6442 | 36.4213 | 0.1190 | <br>             | 1.7923          | 1.7923        |                   | 1.6489           | 1.6489         |          | 11,522.18<br>05 | 11,522.18<br>05 | 3.7265 |     | 11,615.34<br>32 |
| Total         | 4.6908 | 43.6442 | 36.4213 | 0.1190 | 2.1778           | 1.7923          | 3.9701        | 0.3298            | 1.6489           | 1.9787         |          | 11,522.18<br>05 | 11,522.18<br>05 | 3.7265 |     | 11,615.34<br>32 |

|          | ROG    | NOx    | СО     | SO2             | Fugitive<br>PM10 | Exhaust<br>PM10 | PM10<br>Total | Fugitive<br>PM2.5 | Exhaust<br>PM2.5 | PM2.5<br>Total | Bio- CO2 | NBio- CO2 | Total CO2 | CH4             | N2O             | CO2e     |
|----------|--------|--------|--------|-----------------|------------------|-----------------|---------------|-------------------|------------------|----------------|----------|-----------|-----------|-----------------|-----------------|----------|
| Category |        |        |        |                 | lb/d             | day             |               |                   |                  |                |          |           | lb/d      | lay             |                 |          |
| Hauling  | 0.0199 | 1.2953 | 0.3508 | 5.7900e-<br>003 | 0.1761           | 8.7100e-<br>003 | 0.1848        | 0.0483            | 8.3400e-<br>003  | 0.0566         |          | 639.4661  | 639.4661  | 0.0391          | 0.1017          | 670.7547 |
| Vendor   | 0.0000 | 0.0000 | 0.0000 | 0.0000          | 0.0000           | 0.0000          | 0.0000        | 0.0000            | 0.0000           | 0.0000         |          | 0.0000    | 0.0000    | 0.0000          | 0.0000          | 0.0000   |
| Worker   | 0.0674 | 0.0468 | 0.6374 | 1.8500e-<br>003 | 0.2236           | 1.2600e-<br>003 | 0.2248        | 0.0593            | 1.1600e-<br>003  | 0.0605         |          | 188.9748  | 188.9748  | 4.8700e-<br>003 | 4.7900e-<br>003 | 190.5233 |
| Total    | 0.0873 | 1.3420 | 0.9882 | 7.6400e-<br>003 | 0.3996           | 9.9700e-<br>003 | 0.4096        | 0.1075            | 9.5000e-<br>003  | 0.1170         |          | 828.4409  | 828.4409  | 0.0440          | 0.1065          | 861.2780 |

CalEEMod Version: CalEEMod.2020.4.0 Page 14 of 37 Date: 1/21/2023 7:46 AM

Ontario International Airport South Airport Cargo Center Project - Phase 1 - South Coast Air Basin, Winter

### EMFAC Off-Model Adjustment Factors for Gasoline Light Duty Vehicle to Account for the SAFE Vehicle Rule Applied

3.2 Demolition - 2023

<u>Mitigated Construction On-Site</u>

|               | ROG    | NOx    | CO      | SO2    | Fugitive<br>PM10 | Exhaust<br>PM10 | PM10<br>Total | Fugitive<br>PM2.5 | Exhaust<br>PM2.5 | PM2.5<br>Total | Bio- CO2 | NBio- CO2       | Total CO2       | CH4    | N2O | CO2e            |
|---------------|--------|--------|---------|--------|------------------|-----------------|---------------|-------------------|------------------|----------------|----------|-----------------|-----------------|--------|-----|-----------------|
| Category      |        |        |         |        | lb/d             | day             |               |                   |                  |                |          |                 | lb/d            | day    |     |                 |
| Fugitive Dust |        |        |         |        | 0.8494           | 0.0000          | 0.8494        | 0.1286            | 0.0000           | 0.1286         |          |                 | 0.0000          |        |     | 0.0000          |
| Off-Road      | 1.4609 | 6.3304 | 57.1209 | 0.1190 | <br>             | 0.1948          | 0.1948        |                   | 0.1948           | 0.1948         | 0.0000   | 11,522.18<br>05 | 11,522.18<br>05 | 3.7265 |     | 11,615.34<br>32 |
| Total         | 1.4609 | 6.3304 | 57.1209 | 0.1190 | 0.8494           | 0.1948          | 1.0441        | 0.1286            | 0.1948           | 0.3234         | 0.0000   | 11,522.18<br>05 | 11,522.18<br>05 | 3.7265 |     | 11,615.34<br>32 |

|          | ROG    | NOx    | СО     | SO2             | Fugitive<br>PM10 | Exhaust<br>PM10 | PM10<br>Total | Fugitive<br>PM2.5 | Exhaust<br>PM2.5 | PM2.5<br>Total | Bio- CO2    | NBio- CO2 | Total CO2 | CH4             | N2O             | CO2e     |
|----------|--------|--------|--------|-----------------|------------------|-----------------|---------------|-------------------|------------------|----------------|-------------|-----------|-----------|-----------------|-----------------|----------|
| Category |        |        |        |                 | lb/              | day             |               |                   |                  |                |             |           | lb/d      | lay             |                 |          |
| Hauling  | 0.0199 | 1.2953 | 0.3508 | 5.7900e-<br>003 | 0.1761           | 8.7100e-<br>003 | 0.1848        | 0.0483            | 8.3400e-<br>003  | 0.0566         | i<br>i<br>i | 639.4661  | 639.4661  | 0.0391          | 0.1017          | 670.7547 |
| Vendor   | 0.0000 | 0.0000 | 0.0000 | 0.0000          | 0.0000           | 0.0000          | 0.0000        | 0.0000            | 0.0000           | 0.0000         |             | 0.0000    | 0.0000    | 0.0000          | 0.0000          | 0.0000   |
| Worker   | 0.0674 | 0.0468 | 0.6374 | 1.8500e-<br>003 | 0.2236           | 1.2600e-<br>003 | 0.2248        | 0.0593            | 1.1600e-<br>003  | 0.0605         | i<br>i      | 188.9748  | 188.9748  | 4.8700e-<br>003 | 4.7900e-<br>003 | 190.5233 |
| Total    | 0.0873 | 1.3420 | 0.9882 | 7.6400e-<br>003 | 0.3996           | 9.9700e-<br>003 | 0.4096        | 0.1075            | 9.5000e-<br>003  | 0.1170         |             | 828.4409  | 828.4409  | 0.0440          | 0.1065          | 861.2780 |

CalEEMod Version: CalEEMod.2020.4.0 Page 15 of 37 Date: 1/21/2023 7:46 AM

### Ontario International Airport South Airport Cargo Center Project - Phase 1 - South Coast Air Basin, Winter

### EMFAC Off-Model Adjustment Factors for Gasoline Light Duty Vehicle to Account for the SAFE Vehicle Rule Applied

# 3.3 Site Preparation - 2023

### **Unmitigated Construction On-Site**

|               | ROG          | NOx     | СО      | SO2    | Fugitive<br>PM10 | Exhaust<br>PM10 | PM10<br>Total | Fugitive<br>PM2.5 | Exhaust<br>PM2.5 | PM2.5<br>Total | Bio- CO2 | NBio- CO2      | Total CO2      | CH4    | N2O | CO2e           |
|---------------|--------------|---------|---------|--------|------------------|-----------------|---------------|-------------------|------------------|----------------|----------|----------------|----------------|--------|-----|----------------|
| Category      |              |         |         |        | lb/d             | day             |               |                   |                  |                |          |                | lb/d           | day    |     |                |
| Fugitive Dust | <br> -<br> - |         |         |        | 12.6823          | 0.0000          | 12.6823       | 6.6937            | 0.0000           | 6.6937         |          |                | 0.0000         |        |     | 0.0000         |
| Off-Road      | 4.0175       | 34.8773 | 28.1874 | 0.0963 |                  | 1.4624          | 1.4624        |                   | 1.3454           | 1.3454         |          | 9,317.093<br>8 | 9,317.093<br>8 | 3.0133 |     | 9,392.427<br>2 |
| Total         | 4.0175       | 34.8773 | 28.1874 | 0.0963 | 12.6823          | 1.4624          | 14.1447       | 6.6937            | 1.3454           | 8.0391         |          | 9,317.093<br>8 | 9,317.093<br>8 | 3.0133 |     | 9,392.427<br>2 |

|          | ROG    | NOx     | СО     | SO2             | Fugitive<br>PM10 | Exhaust<br>PM10 | PM10<br>Total | Fugitive<br>PM2.5 | Exhaust<br>PM2.5 | PM2.5<br>Total | Bio- CO2 | NBio- CO2      | Total CO2      | CH4             | N2O             | CO2e           |
|----------|--------|---------|--------|-----------------|------------------|-----------------|---------------|-------------------|------------------|----------------|----------|----------------|----------------|-----------------|-----------------|----------------|
| Category |        |         |        |                 | lb/d             | day             |               |                   |                  |                |          |                | lb/d           | day             |                 |                |
| Hauling  | 0.2166 | 14.1030 | 3.8192 | 0.0630          | 1.9169           | 0.0949          | 2.0118        | 0.5254            | 0.0908           | 0.6162         |          | 6,962.522<br>9 | 6,962.522<br>9 | 0.4261          | 1.1074          | 7,303.193<br>3 |
| Vendor   | 0.0000 | 0.0000  | 0.0000 | 0.0000          | 0.0000           | 0.0000          | 0.0000        | 0.0000            | 0.0000           | 0.0000         |          | 0.0000         | 0.0000         | 0.0000          | 0.0000          | 0.0000         |
| Worker   | 0.1180 | 0.0819  | 1.1154 | 3.2300e-<br>003 | 0.3912           | 2.2100e-<br>003 | 0.3934        | 0.1038            | 2.0400e-<br>003  | 0.1058         |          | 330.7059       | 330.7059       | 8.5200e-<br>003 | 8.3800e-<br>003 | 333.4158       |
| Total    | 0.3345 | 14.1848 | 4.9346 | 0.0663          | 2.3081           | 0.0971          | 2.4052        | 0.6291            | 0.0928           | 0.7219         |          | 7,293.228<br>8 | 7,293.228<br>8 | 0.4346          | 1.1158          | 7,636.609<br>1 |

CalEEMod Version: CalEEMod.2020.4.0 Page 16 of 37 Date: 1/21/2023 7:46 AM

Ontario International Airport South Airport Cargo Center Project - Phase 1 - South Coast Air Basin, Winter

### EMFAC Off-Model Adjustment Factors for Gasoline Light Duty Vehicle to Account for the SAFE Vehicle Rule Applied

# 3.3 Site Preparation - 2023

### **Mitigated Construction On-Site**

|               | ROG    | NOx    | CO      | SO2    | Fugitive<br>PM10 | Exhaust<br>PM10 | PM10<br>Total | Fugitive<br>PM2.5 | Exhaust<br>PM2.5 | PM2.5<br>Total | Bio- CO2 | NBio- CO2      | Total CO2      | CH4    | N2O | CO2e           |
|---------------|--------|--------|---------|--------|------------------|-----------------|---------------|-------------------|------------------|----------------|----------|----------------|----------------|--------|-----|----------------|
| Category      |        |        |         |        | lb/d             | day             |               |                   |                  |                |          |                | lb/c           | day    |     |                |
| Fugitive Dust |        |        |         |        | 4.9461           | 0.0000          | 4.9461        | 2.6105            | 0.0000           | 2.6105         |          |                | 0.0000         |        |     | 0.0000         |
| Off-Road      | 1.1828 | 5.1253 | 45.7810 | 0.0963 |                  | 0.1577          | 0.1577        | <br>              | 0.1577           | 0.1577         | 0.0000   | 9,317.093<br>8 | 9,317.093<br>8 | 3.0133 |     | 9,392.427<br>2 |
| Total         | 1.1828 | 5.1253 | 45.7810 | 0.0963 | 4.9461           | 0.1577          | 5.1038        | 2.6105            | 0.1577           | 2.7682         | 0.0000   | 9,317.093<br>8 | 9,317.093<br>8 | 3.0133 |     | 9,392.427<br>2 |

|          | ROG    | NOx     | CO     | SO2             | Fugitive<br>PM10 | Exhaust<br>PM10 | PM10<br>Total | Fugitive<br>PM2.5 | Exhaust<br>PM2.5 | PM2.5<br>Total | Bio- CO2 | NBio- CO2      | Total CO2      | CH4             | N2O             | CO2e           |
|----------|--------|---------|--------|-----------------|------------------|-----------------|---------------|-------------------|------------------|----------------|----------|----------------|----------------|-----------------|-----------------|----------------|
| Category |        |         |        |                 | lb/d             | day             |               |                   |                  |                |          |                | lb/d           | lay             |                 |                |
| Hauling  | 0.2166 | 14.1030 | 3.8192 | 0.0630          | 1.9169           | 0.0949          | 2.0118        | 0.5254            | 0.0908           | 0.6162         |          | 6,962.522<br>9 | 6,962.522<br>9 | 0.4261          | 1.1074          | 7,303.193<br>3 |
| Vendor   | 0.0000 | 0.0000  | 0.0000 | 0.0000          | 0.0000           | 0.0000          | 0.0000        | 0.0000            | 0.0000           | 0.0000         |          | 0.0000         | 0.0000         | 0.0000          | 0.0000          | 0.0000         |
| Worker   | 0.1180 | 0.0819  | 1.1154 | 3.2300e-<br>003 | 0.3912           | 2.2100e-<br>003 | 0.3934        | 0.1038            | 2.0400e-<br>003  | 0.1058         |          | 330.7059       | 330.7059       | 8.5200e-<br>003 | 8.3800e-<br>003 | 333.4158       |
| Total    | 0.3345 | 14.1848 | 4.9346 | 0.0663          | 2.3081           | 0.0971          | 2.4052        | 0.6291            | 0.0928           | 0.7219         |          | 7,293.228<br>8 | 7,293.228<br>8 | 0.4346          | 1.1158          | 7,636.609<br>1 |

CalEEMod Version: CalEEMod.2020.4.0 Page 17 of 37 Date: 1/21/2023 7:46 AM

### Ontario International Airport South Airport Cargo Center Project - Phase 1 - South Coast Air Basin, Winter

### EMFAC Off-Model Adjustment Factors for Gasoline Light Duty Vehicle to Account for the SAFE Vehicle Rule Applied

# 3.4 Garage Construction - 2023

**Unmitigated Construction On-Site** 

|          | ROG    | NOx     | CO      | SO2    | Fugitive<br>PM10 | Exhaust<br>PM10 | PM10<br>Total | Fugitive<br>PM2.5 | Exhaust<br>PM2.5 | PM2.5<br>Total | Bio- CO2 | NBio- CO2      | Total CO2      | CH4    | N2O | CO2e           |
|----------|--------|---------|---------|--------|------------------|-----------------|---------------|-------------------|------------------|----------------|----------|----------------|----------------|--------|-----|----------------|
| Category |        |         |         |        | lb/d             | day             |               |                   |                  |                |          |                | lb/c           | lay    |     |                |
| Off-Road | 1.4515 | 14.0033 | 11.3961 | 0.0335 |                  | 0.5708          | 0.5708        |                   | 0.5335           | 0.5335         |          | 3,207.518<br>0 | 3,207.518<br>0 | 0.5968 |     | 3,222.437<br>1 |
| Total    | 1.4515 | 14.0033 | 11.3961 | 0.0335 |                  | 0.5708          | 0.5708        |                   | 0.5335           | 0.5335         |          | 3,207.518<br>0 | 3,207.518<br>0 | 0.5968 |     | 3,222.437<br>1 |

|          | ROG    | NOx    | СО     | SO2             | Fugitive<br>PM10 | Exhaust<br>PM10 | PM10<br>Total | Fugitive<br>PM2.5 | Exhaust<br>PM2.5 | PM2.5<br>Total | Bio- CO2 | NBio- CO2 | Total CO2 | CH4    | N2O    | CO2e     |
|----------|--------|--------|--------|-----------------|------------------|-----------------|---------------|-------------------|------------------|----------------|----------|-----------|-----------|--------|--------|----------|
| Category |        |        |        |                 | lb/d             | day             |               |                   |                  |                |          |           | lb/d      | lay    |        |          |
| Hauling  | 0.0000 | 0.0000 | 0.0000 | 0.0000          | 0.0000           | 0.0000          | 0.0000        | 0.0000            | 0.0000           | 0.0000         |          | 0.0000    | 0.0000    | 0.0000 | 0.0000 | 0.0000   |
| Vendor   | 0.0175 | 0.6514 | 0.2464 | 3.1000e-<br>003 | 0.1088           | 3.4600e-<br>003 | 0.1123        | 0.0313            | 3.3100e-<br>003  | 0.0346         |          | 334.7417  | 334.7417  | 0.0123 | 0.0486 | 349.5294 |
| Worker   | 0.1449 | 0.1006 | 1.3704 | 3.9700e-<br>003 | 0.4806           | 2.7200e-<br>003 | 0.4834        | 0.1275            | 2.5000e-<br>003  | 0.1300         |          | 406.2958  | 406.2958  | 0.0105 | 0.0103 | 409.6251 |
| Total    | 0.1625 | 0.7520 | 1.6168 | 7.0700e-<br>003 | 0.5895           | 6.1800e-<br>003 | 0.5957        | 0.1588            | 5.8100e-<br>003  | 0.1646         |          | 741.0375  | 741.0375  | 0.0228 | 0.0589 | 759.1545 |

CalEEMod Version: CalEEMod.2020.4.0 Page 18 of 37 Date: 1/21/2023 7:46 AM

### Ontario International Airport South Airport Cargo Center Project - Phase 1 - South Coast Air Basin, Winter

### EMFAC Off-Model Adjustment Factors for Gasoline Light Duty Vehicle to Account for the SAFE Vehicle Rule Applied

# 3.4 Garage Construction - 2023

### **Mitigated Construction On-Site**

|          | ROG    | NOx    | CO      | SO2    | Fugitive<br>PM10 | Exhaust<br>PM10 | PM10<br>Total | Fugitive<br>PM2.5 | Exhaust<br>PM2.5 | PM2.5<br>Total | Bio- CO2 | NBio- CO2      | Total CO2      | CH4    | N2O | CO2e           |
|----------|--------|--------|---------|--------|------------------|-----------------|---------------|-------------------|------------------|----------------|----------|----------------|----------------|--------|-----|----------------|
| Category |        |        |         |        | lb/d             | day             |               |                   |                  |                |          |                | lb/c           | lay    |     |                |
| Off-Road | 0.3746 | 1.6235 | 16.0862 | 0.0335 |                  | 0.0500          | 0.0500        |                   | 0.0500           | 0.0500         | 0.0000   | 3,207.518<br>0 | 3,207.518<br>0 | 0.5968 |     | 3,222.437<br>1 |
| Total    | 0.3746 | 1.6235 | 16.0862 | 0.0335 |                  | 0.0500          | 0.0500        |                   | 0.0500           | 0.0500         | 0.0000   | 3,207.518<br>0 | 3,207.518<br>0 | 0.5968 |     | 3,222.437<br>1 |

|          | ROG    | NOx    | СО     | SO2             | Fugitive<br>PM10 | Exhaust<br>PM10 | PM10<br>Total | Fugitive<br>PM2.5 | Exhaust<br>PM2.5 | PM2.5<br>Total | Bio- CO2 | NBio- CO2 | Total CO2 | CH4    | N2O    | CO2e     |
|----------|--------|--------|--------|-----------------|------------------|-----------------|---------------|-------------------|------------------|----------------|----------|-----------|-----------|--------|--------|----------|
| Category |        |        |        |                 | lb/d             | day             |               |                   |                  |                |          |           | lb/d      | lay    |        |          |
| Hauling  | 0.0000 | 0.0000 | 0.0000 | 0.0000          | 0.0000           | 0.0000          | 0.0000        | 0.0000            | 0.0000           | 0.0000         |          | 0.0000    | 0.0000    | 0.0000 | 0.0000 | 0.0000   |
| Vendor   | 0.0175 | 0.6514 | 0.2464 | 3.1000e-<br>003 | 0.1088           | 3.4600e-<br>003 | 0.1123        | 0.0313            | 3.3100e-<br>003  | 0.0346         |          | 334.7417  | 334.7417  | 0.0123 | 0.0486 | 349.5294 |
| Worker   | 0.1449 | 0.1006 | 1.3704 | 3.9700e-<br>003 | 0.4806           | 2.7200e-<br>003 | 0.4834        | 0.1275            | 2.5000e-<br>003  | 0.1300         |          | 406.2958  | 406.2958  | 0.0105 | 0.0103 | 409.6251 |
| Total    | 0.1625 | 0.7520 | 1.6168 | 7.0700e-<br>003 | 0.5895           | 6.1800e-<br>003 | 0.5957        | 0.1588            | 5.8100e-<br>003  | 0.1646         |          | 741.0375  | 741.0375  | 0.0228 | 0.0589 | 759.1545 |

CalEEMod Version: CalEEMod.2020.4.0 Page 19 of 37 Date: 1/21/2023 7:46 AM

### Ontario International Airport South Airport Cargo Center Project - Phase 1 - South Coast Air Basin, Winter

### EMFAC Off-Model Adjustment Factors for Gasoline Light Duty Vehicle to Account for the SAFE Vehicle Rule Applied

# 3.4 Garage Construction - 2024

# **Unmitigated Construction On-Site**

|          | ROG    | NOx     | СО      | SO2    | Fugitive<br>PM10 | Exhaust<br>PM10 | PM10<br>Total | Fugitive<br>PM2.5 | Exhaust<br>PM2.5 | PM2.5<br>Total | Bio- CO2 | NBio- CO2      | Total CO2      | CH4    | N2O | CO2e           |
|----------|--------|---------|---------|--------|------------------|-----------------|---------------|-------------------|------------------|----------------|----------|----------------|----------------|--------|-----|----------------|
| Category |        |         |         |        | lb/d             | day             |               |                   |                  |                |          |                | lb/c           | lay    |     |                |
| Off-Road | 1.3752 | 12.8194 | 11.2944 | 0.0335 |                  | 0.5084          | 0.5084        |                   | 0.4748           | 0.4748         |          | 3,207.970<br>5 | 3,207.970<br>5 | 0.5969 |     | 3,222.893<br>2 |
| Total    | 1.3752 | 12.8194 | 11.2944 | 0.0335 |                  | 0.5084          | 0.5084        |                   | 0.4748           | 0.4748         |          | 3,207.970<br>5 | 3,207.970<br>5 | 0.5969 |     | 3,222.893      |

|          | ROG    | NOx    | СО     | SO2             | Fugitive<br>PM10 | Exhaust<br>PM10 | PM10<br>Total | Fugitive<br>PM2.5 | Exhaust<br>PM2.5 | PM2.5<br>Total | Bio- CO2 | NBio- CO2 | Total CO2 | CH4             | N2O             | CO2e     |
|----------|--------|--------|--------|-----------------|------------------|-----------------|---------------|-------------------|------------------|----------------|----------|-----------|-----------|-----------------|-----------------|----------|
| Category |        |        |        |                 | lb/d             | day             |               |                   |                  |                |          |           | lb/d      | lay             |                 |          |
| Hauling  | 0.0000 | 0.0000 | 0.0000 | 0.0000          | 0.0000           | 0.0000          | 0.0000        | 0.0000            | 0.0000           | 0.0000         |          | 0.0000    | 0.0000    | 0.0000          | 0.0000          | 0.0000   |
| Vendor   | 0.0171 | 0.6542 | 0.2424 | 3.0500e-<br>003 | 0.1088           | 3.4700e-<br>003 | 0.1123        | 0.0313            | 3.3200e-<br>003  | 0.0347         |          | 329.9889  | 329.9889  | 0.0123          | 0.0480          | 344.5936 |
| Worker   | 0.1357 | 0.0898 | 1.2786 | 3.8500e-<br>003 | 0.4806           | 2.6000e-<br>003 | 0.4832        | 0.1275            | 2.4000e-<br>003  | 0.1299         |          | 397.5644  | 397.5644  | 9.4900e-<br>003 | 9.5800e-<br>003 | 400.6565 |
| Total    | 0.1528 | 0.7441 | 1.5210 | 6.9000e-<br>003 | 0.5895           | 6.0700e-<br>003 | 0.5956        | 0.1588            | 5.7200e-<br>003  | 0.1645         |          | 727.5533  | 727.5533  | 0.0218          | 0.0576          | 745.2501 |

CalEEMod Version: CalEEMod.2020.4.0 Page 20 of 37 Date: 1/21/2023 7:46 AM

### Ontario International Airport South Airport Cargo Center Project - Phase 1 - South Coast Air Basin, Winter

### EMFAC Off-Model Adjustment Factors for Gasoline Light Duty Vehicle to Account for the SAFE Vehicle Rule Applied

# 3.4 Garage Construction - 2024

### **Mitigated Construction On-Site**

|          | ROG    | NOx    | СО      | SO2    | Fugitive<br>PM10 | Exhaust<br>PM10 | PM10<br>Total | Fugitive<br>PM2.5 | Exhaust<br>PM2.5 | PM2.5<br>Total | Bio- CO2 | NBio- CO2      | Total CO2      | CH4    | N2O | CO2e           |
|----------|--------|--------|---------|--------|------------------|-----------------|---------------|-------------------|------------------|----------------|----------|----------------|----------------|--------|-----|----------------|
| Category |        |        |         |        | lb/d             | day             |               |                   |                  |                |          |                | lb/c           | lay    |     |                |
| Off-Road | 0.3746 | 1.6235 | 16.0862 | 0.0335 |                  | 0.0500          | 0.0500        |                   | 0.0500           | 0.0500         | 0.0000   | 3,207.970<br>5 | 3,207.970<br>5 | 0.5969 |     | 3,222.893<br>2 |
| Total    | 0.3746 | 1.6235 | 16.0862 | 0.0335 |                  | 0.0500          | 0.0500        |                   | 0.0500           | 0.0500         | 0.0000   | 3,207.970<br>5 | 3,207.970<br>5 | 0.5969 |     | 3,222.893      |

|          | ROG    | NOx    | СО     | SO2             | Fugitive<br>PM10 | Exhaust<br>PM10 | PM10<br>Total | Fugitive<br>PM2.5 | Exhaust<br>PM2.5 | PM2.5<br>Total | Bio- CO2 | NBio- CO2 | Total CO2 | CH4             | N2O             | CO2e     |
|----------|--------|--------|--------|-----------------|------------------|-----------------|---------------|-------------------|------------------|----------------|----------|-----------|-----------|-----------------|-----------------|----------|
| Category |        |        |        |                 | lb/d             | day             |               |                   |                  |                |          |           | lb/d      | lay             |                 |          |
| Hauling  | 0.0000 | 0.0000 | 0.0000 | 0.0000          | 0.0000           | 0.0000          | 0.0000        | 0.0000            | 0.0000           | 0.0000         |          | 0.0000    | 0.0000    | 0.0000          | 0.0000          | 0.0000   |
| Vendor   | 0.0171 | 0.6542 | 0.2424 | 3.0500e-<br>003 | 0.1088           | 3.4700e-<br>003 | 0.1123        | 0.0313            | 3.3200e-<br>003  | 0.0347         |          | 329.9889  | 329.9889  | 0.0123          | 0.0480          | 344.5936 |
| Worker   | 0.1357 | 0.0898 | 1.2786 | 3.8500e-<br>003 | 0.4806           | 2.6000e-<br>003 | 0.4832        | 0.1275            | 2.4000e-<br>003  | 0.1299         |          | 397.5644  | 397.5644  | 9.4900e-<br>003 | 9.5800e-<br>003 | 400.6565 |
| Total    | 0.1528 | 0.7441 | 1.5210 | 6.9000e-<br>003 | 0.5895           | 6.0700e-<br>003 | 0.5956        | 0.1588            | 5.7200e-<br>003  | 0.1645         |          | 727.5533  | 727.5533  | 0.0218          | 0.0576          | 745.2501 |

CalEEMod Version: CalEEMod.2020.4.0 Page 21 of 37 Date: 1/21/2023 7:46 AM

### Ontario International Airport South Airport Cargo Center Project - Phase 1 - South Coast Air Basin, Winter

### EMFAC Off-Model Adjustment Factors for Gasoline Light Duty Vehicle to Account for the SAFE Vehicle Rule Applied

# 3.5 Building Construction - 2023

**Unmitigated Construction On-Site** 

|          | ROG    | NOx     | CO      | SO2    | Fugitive<br>PM10 | Exhaust<br>PM10 | PM10<br>Total | Fugitive<br>PM2.5 | Exhaust<br>PM2.5 | PM2.5<br>Total | Bio- CO2 | NBio- CO2      | Total CO2      | CH4    | N2O | CO2e           |
|----------|--------|---------|---------|--------|------------------|-----------------|---------------|-------------------|------------------|----------------|----------|----------------|----------------|--------|-----|----------------|
| Category |        |         |         |        | lb/d             | day             |               |                   |                  |                |          |                | lb/c           | lay    |     |                |
| Off-Road | 2.6152 | 25.3446 | 29.1007 | 0.0608 |                  | 1.0081          | 1.0081        |                   | 0.9504           | 0.9504         |          | 5,797.643<br>8 | 5,797.643<br>8 | 1.2159 |     | 5,828.041<br>4 |
| Total    | 2.6152 | 25.3446 | 29.1007 | 0.0608 |                  | 1.0081          | 1.0081        |                   | 0.9504           | 0.9504         |          | 5,797.643<br>8 | 5,797.643<br>8 | 1.2159 |     | 5,828.041<br>4 |

|          | ROG    | NOx    | СО     | SO2    | Fugitive<br>PM10 | Exhaust<br>PM10 | PM10<br>Total | Fugitive<br>PM2.5 | Exhaust<br>PM2.5 | PM2.5<br>Total | Bio- CO2 | NBio- CO2      | Total CO2      | CH4    | N2O    | CO2e           |
|----------|--------|--------|--------|--------|------------------|-----------------|---------------|-------------------|------------------|----------------|----------|----------------|----------------|--------|--------|----------------|
| Category |        |        |        |        | lb/d             | day             |               |                   |                  |                |          |                | lb/d           | lay    |        |                |
| Hauling  | 0.0000 | 0.0000 | 0.0000 | 0.0000 | 0.0000           | 0.0000          | 0.0000        | 0.0000            | 0.0000           | 0.0000         |          | 0.0000         | 0.0000         | 0.0000 | 0.0000 | 0.0000         |
| Vendor   | 0.1031 | 3.8320 | 1.4492 | 0.0182 | 0.6402           | 0.0203          | 0.6605        | 0.1843            | 0.0195           | 0.2038         |          | 1,969.069<br>1 | 1,969.069<br>1 | 0.0725 | 0.2858 | 2,056.055<br>4 |
| Worker   | 0.8089 | 0.5613 | 7.6487 | 0.0222 | 2.6826           | 0.0152          | 2.6978        | 0.7115            | 0.0140           | 0.7254         |          | 2,267.697<br>4 | 2,267.697<br>4 | 0.0584 | 0.0575 | 2,286.279<br>6 |
| Total    | 0.9120 | 4.3933 | 9.0979 | 0.0404 | 3.3228           | 0.0355          | 3.3583        | 0.8958            | 0.0334           | 0.9292         |          | 4,236.766<br>5 | 4,236.766<br>5 | 0.1309 | 0.3433 | 4,342.335<br>0 |

CalEEMod Version: CalEEMod.2020.4.0 Page 22 of 37 Date: 1/21/2023 7:46 AM

### Ontario International Airport South Airport Cargo Center Project - Phase 1 - South Coast Air Basin, Winter

### EMFAC Off-Model Adjustment Factors for Gasoline Light Duty Vehicle to Account for the SAFE Vehicle Rule Applied

# 3.5 Building Construction - 2023

### **Mitigated Construction On-Site**

|          | ROG    | NOx    | CO      | SO2    | Fugitive<br>PM10 | Exhaust<br>PM10 | PM10<br>Total | Fugitive<br>PM2.5 | Exhaust<br>PM2.5 | PM2.5<br>Total | Bio- CO2 | NBio- CO2      | Total CO2      | CH4    | N2O | CO2e           |
|----------|--------|--------|---------|--------|------------------|-----------------|---------------|-------------------|------------------|----------------|----------|----------------|----------------|--------|-----|----------------|
| Category |        |        |         |        | lb/d             | day             |               |                   |                  |                |          |                | lb/c           | lay    |     |                |
| Off-Road | 0.7070 | 3.8776 | 35.3734 | 0.0608 |                  | 0.0913          | 0.0913        |                   | 0.0913           | 0.0913         | 0.0000   | 5,797.643<br>8 | 5,797.643<br>8 | 1.2159 |     | 5,828.041<br>4 |
| Total    | 0.7070 | 3.8776 | 35.3734 | 0.0608 |                  | 0.0913          | 0.0913        |                   | 0.0913           | 0.0913         | 0.0000   | 5,797.643<br>8 | 5,797.643<br>8 | 1.2159 |     | 5,828.041<br>4 |

|          | ROG    | NOx    | СО     | SO2    | Fugitive<br>PM10 | Exhaust<br>PM10 | PM10<br>Total | Fugitive<br>PM2.5 | Exhaust<br>PM2.5 | PM2.5<br>Total | Bio- CO2 | NBio- CO2      | Total CO2      | CH4    | N2O    | CO2e           |
|----------|--------|--------|--------|--------|------------------|-----------------|---------------|-------------------|------------------|----------------|----------|----------------|----------------|--------|--------|----------------|
| Category |        |        |        |        | lb/d             | day             |               |                   |                  |                |          |                | lb/d           | lay    |        |                |
| Hauling  | 0.0000 | 0.0000 | 0.0000 | 0.0000 | 0.0000           | 0.0000          | 0.0000        | 0.0000            | 0.0000           | 0.0000         |          | 0.0000         | 0.0000         | 0.0000 | 0.0000 | 0.0000         |
| Vendor   | 0.1031 | 3.8320 | 1.4492 | 0.0182 | 0.6402           | 0.0203          | 0.6605        | 0.1843            | 0.0195           | 0.2038         |          | 1,969.069<br>1 | 1,969.069<br>1 | 0.0725 | 0.2858 | 2,056.055<br>4 |
| Worker   | 0.8089 | 0.5613 | 7.6487 | 0.0222 | 2.6826           | 0.0152          | 2.6978        | 0.7115            | 0.0140           | 0.7254         |          | 2,267.697<br>4 | 2,267.697<br>4 | 0.0584 | 0.0575 | 2,286.279<br>6 |
| Total    | 0.9120 | 4.3933 | 9.0979 | 0.0404 | 3.3228           | 0.0355          | 3.3583        | 0.8958            | 0.0334           | 0.9292         |          | 4,236.766<br>5 | 4,236.766<br>5 | 0.1309 | 0.3433 | 4,342.335<br>0 |

CalEEMod Version: CalEEMod.2020.4.0 Page 23 of 37 Date: 1/21/2023 7:46 AM

### Ontario International Airport South Airport Cargo Center Project - Phase 1 - South Coast Air Basin, Winter

### EMFAC Off-Model Adjustment Factors for Gasoline Light Duty Vehicle to Account for the SAFE Vehicle Rule Applied

# 3.5 Building Construction - 2024 <u>Unmitigated Construction On-Site</u>

|          | ROG    | NOx     | CO      | SO2    | Fugitive<br>PM10 | Exhaust<br>PM10 | PM10<br>Total | Fugitive<br>PM2.5 | Exhaust<br>PM2.5 | PM2.5<br>Total | Bio- CO2 | NBio- CO2      | Total CO2      | CH4    | N2O | CO2e           |
|----------|--------|---------|---------|--------|------------------|-----------------|---------------|-------------------|------------------|----------------|----------|----------------|----------------|--------|-----|----------------|
| Category |        |         |         |        | lb/d             | day             |               |                   |                  |                |          |                | lb/d           | lay    |     |                |
| Off-Road | 2.4799 | 23.6790 | 28.9951 | 0.0608 |                  | 0.8953          | 0.8953        |                   | 0.8435           | 0.8435         |          | 5,798.595<br>7 | 5,798.595<br>7 | 1.2126 |     | 5,828.909<br>6 |
| Total    | 2.4799 | 23.6790 | 28.9951 | 0.0608 |                  | 0.8953          | 0.8953        |                   | 0.8435           | 0.8435         |          | 5,798.595<br>7 | 5,798.595<br>7 | 1.2126 |     | 5,828.909<br>6 |

|          | ROG    | NOx    | СО     | SO2    | Fugitive<br>PM10 | Exhaust<br>PM10 | PM10<br>Total | Fugitive<br>PM2.5 | Exhaust<br>PM2.5 | PM2.5<br>Total | Bio- CO2 | NBio- CO2      | Total CO2      | CH4    | N2O    | CO2e           |
|----------|--------|--------|--------|--------|------------------|-----------------|---------------|-------------------|------------------|----------------|----------|----------------|----------------|--------|--------|----------------|
| Category |        |        |        |        | lb/d             | day             |               |                   |                  |                |          |                | lb/d           | lay    |        |                |
| Hauling  | 0.0000 | 0.0000 | 0.0000 | 0.0000 | 0.0000           | 0.0000          | 0.0000        | 0.0000            | 0.0000           | 0.0000         |          | 0.0000         | 0.0000         | 0.0000 | 0.0000 | 0.0000         |
| Vendor   | 0.1003 | 3.8485 | 1.4257 | 0.0180 | 0.6402           | 0.0204          | 0.6606        | 0.1843            | 0.0196           | 0.2039         |          | 1,941.111<br>2 | 1,941.111<br>2 | 0.0725 | 0.2822 | 2,027.021<br>2 |
| Worker   | 0.7575 | 0.5015 | 7.1364 | 0.0215 | 2.6826           | 0.0145          | 2.6972        | 0.7115            | 0.0134           | 0.7248         |          | 2,218.964<br>0 | 2,218.964<br>0 | 0.0530 | 0.0535 | 2,236.222<br>1 |
| Total    | 0.8579 | 4.3499 | 8.5620 | 0.0395 | 3.3228           | 0.0350          | 3.3578        | 0.8958            | 0.0329           | 0.9287         |          | 4,160.075<br>2 | 4,160.075<br>2 | 0.1254 | 0.3357 | 4,263.243<br>3 |

CalEEMod Version: CalEEMod.2020.4.0 Page 24 of 37 Date: 1/21/2023 7:46 AM

### Ontario International Airport South Airport Cargo Center Project - Phase 1 - South Coast Air Basin, Winter

### EMFAC Off-Model Adjustment Factors for Gasoline Light Duty Vehicle to Account for the SAFE Vehicle Rule Applied

# 3.5 Building Construction - 2024 Mitigated Construction On-Site

|          | ROG    | NOx    | CO      | SO2    | Fugitive<br>PM10 | Exhaust<br>PM10 | PM10<br>Total | Fugitive<br>PM2.5 | Exhaust<br>PM2.5 | PM2.5<br>Total | Bio- CO2 | NBio- CO2      | Total CO2      | CH4    | N2O | CO2e           |
|----------|--------|--------|---------|--------|------------------|-----------------|---------------|-------------------|------------------|----------------|----------|----------------|----------------|--------|-----|----------------|
| Category |        |        |         |        | lb/d             | day             |               |                   |                  |                |          |                | lb/c           | lay    |     |                |
| Off-Road | 0.7070 | 3.8776 | 35.3734 | 0.0608 |                  | 0.0913          | 0.0913        |                   | 0.0913           | 0.0913         | 0.0000   | 5,798.595<br>7 | 5,798.595<br>7 | 1.2126 |     | 5,828.909<br>6 |
| Total    | 0.7070 | 3.8776 | 35.3734 | 0.0608 |                  | 0.0913          | 0.0913        |                   | 0.0913           | 0.0913         | 0.0000   | 5,798.595<br>7 | 5,798.595<br>7 | 1.2126 |     | 5,828.909<br>6 |

|          | ROG    | NOx    | СО     | SO2    | Fugitive<br>PM10 | Exhaust<br>PM10 | PM10<br>Total | Fugitive<br>PM2.5 | Exhaust<br>PM2.5 | PM2.5<br>Total | Bio- CO2 | NBio- CO2      | Total CO2      | CH4    | N2O    | CO2e           |
|----------|--------|--------|--------|--------|------------------|-----------------|---------------|-------------------|------------------|----------------|----------|----------------|----------------|--------|--------|----------------|
| Category |        |        |        |        | lb/d             | day             |               |                   |                  |                |          |                | lb/d           | lay    |        |                |
| Hauling  | 0.0000 | 0.0000 | 0.0000 | 0.0000 | 0.0000           | 0.0000          | 0.0000        | 0.0000            | 0.0000           | 0.0000         |          | 0.0000         | 0.0000         | 0.0000 | 0.0000 | 0.0000         |
| Vendor   | 0.1003 | 3.8485 | 1.4257 | 0.0180 | 0.6402           | 0.0204          | 0.6606        | 0.1843            | 0.0196           | 0.2039         |          | 1,941.111<br>2 | 1,941.111<br>2 | 0.0725 | 0.2822 | 2,027.021<br>2 |
| Worker   | 0.7575 | 0.5015 | 7.1364 | 0.0215 | 2.6826           | 0.0145          | 2.6972        | 0.7115            | 0.0134           | 0.7248         |          | 2,218.964<br>0 | 2,218.964<br>0 | 0.0530 | 0.0535 | 2,236.222<br>1 |
| Total    | 0.8579 | 4.3499 | 8.5620 | 0.0395 | 3.3228           | 0.0350          | 3.3578        | 0.8958            | 0.0329           | 0.9287         |          | 4,160.075<br>2 | 4,160.075<br>2 | 0.1254 | 0.3357 | 4,263.243<br>3 |

CalEEMod Version: CalEEMod.2020.4.0 Page 25 of 37 Date: 1/21/2023 7:46 AM

### Ontario International Airport South Airport Cargo Center Project - Phase 1 - South Coast Air Basin, Winter

### EMFAC Off-Model Adjustment Factors for Gasoline Light Duty Vehicle to Account for the SAFE Vehicle Rule Applied

# 3.6 Apron Paving - 2023 <u>Unmitigated Construction On-Site</u>

|          | ROG    | NOx     | СО      | SO2    | Fugitive<br>PM10 | Exhaust<br>PM10 | PM10<br>Total | Fugitive<br>PM2.5 | Exhaust<br>PM2.5 | PM2.5<br>Total | Bio- CO2 | NBio- CO2      | Total CO2      | CH4    | N2O | CO2e           |
|----------|--------|---------|---------|--------|------------------|-----------------|---------------|-------------------|------------------|----------------|----------|----------------|----------------|--------|-----|----------------|
| Category |        |         |         |        | lb/d             | day             |               |                   |                  |                |          |                | lb/d           | day    |     |                |
| Off-Road | 2.5141 | 27.3643 | 21.5770 | 0.0621 |                  | 1.0987          | 1.0987        |                   | 1.0108           | 1.0108         |          | 6,011.051<br>7 | 6,011.051<br>7 | 1.9441 |     | 6,059.654<br>1 |
| Paving   | 0.0896 |         |         |        |                  | 0.0000          | 0.0000        |                   | 0.0000           | 0.0000         |          |                | 0.0000         |        |     | 0.0000         |
| Total    | 2.6036 | 27.3643 | 21.5770 | 0.0621 |                  | 1.0987          | 1.0987        |                   | 1.0108           | 1.0108         |          | 6,011.051<br>7 | 6,011.051<br>7 | 1.9441 |     | 6,059.654<br>1 |

|          | ROG    | NOx    | СО     | SO2             | Fugitive<br>PM10 | Exhaust<br>PM10 | PM10<br>Total | Fugitive<br>PM2.5 | Exhaust<br>PM2.5 | PM2.5<br>Total | Bio- CO2 | NBio- CO2 | Total CO2 | CH4             | N2O             | CO2e     |
|----------|--------|--------|--------|-----------------|------------------|-----------------|---------------|-------------------|------------------|----------------|----------|-----------|-----------|-----------------|-----------------|----------|
| Category |        |        |        |                 | lb/d             | day             |               |                   |                  |                |          |           | lb/d      | day             |                 |          |
| Hauling  | 0.0000 | 0.0000 | 0.0000 | 0.0000          | 0.0000           | 0.0000          | 0.0000        | 0.0000            | 0.0000           | 0.0000         |          | 0.0000    | 0.0000    | 0.0000          | 0.0000          | 0.0000   |
| Vendor   | 0.0000 | 0.0000 | 0.0000 | 0.0000          | 0.0000           | 0.0000          | 0.0000        | 0.0000            | 0.0000           | 0.0000         |          | 0.0000    | 0.0000    | 0.0000          | 0.0000          | 0.0000   |
| Worker   | 0.0674 | 0.0468 | 0.6374 | 1.8500e-<br>003 | 0.2236           | 1.2600e-<br>003 | 0.2248        | 0.0593            | 1.1600e-<br>003  | 0.0605         |          | 188.9748  | 188.9748  | 4.8700e-<br>003 | 4.7900e-<br>003 | 190.5233 |
| Total    | 0.0674 | 0.0468 | 0.6374 | 1.8500e-<br>003 | 0.2236           | 1.2600e-<br>003 | 0.2248        | 0.0593            | 1.1600e-<br>003  | 0.0605         |          | 188.9748  | 188.9748  | 4.8700e-<br>003 | 4.7900e-<br>003 | 190.5233 |

CalEEMod Version: CalEEMod.2020.4.0 Page 26 of 37 Date: 1/21/2023 7:46 AM

### Ontario International Airport South Airport Cargo Center Project - Phase 1 - South Coast Air Basin, Winter

### EMFAC Off-Model Adjustment Factors for Gasoline Light Duty Vehicle to Account for the SAFE Vehicle Rule Applied

# 3.6 Apron Paving - 2023 <u>Mitigated Construction On-Site</u>

|          | ROG    | NOx    | CO      | SO2    | Fugitive<br>PM10 | Exhaust<br>PM10 | PM10<br>Total | Fugitive<br>PM2.5 | Exhaust<br>PM2.5 | PM2.5<br>Total | Bio- CO2 | NBio- CO2      | Total CO2      | CH4    | N2O | CO2e           |
|----------|--------|--------|---------|--------|------------------|-----------------|---------------|-------------------|------------------|----------------|----------|----------------|----------------|--------|-----|----------------|
| Category |        |        |         |        | lb/d             | day             |               |                   |                  |                |          |                | lb/d           | lay    |     |                |
| Off-Road | 0.7661 | 3.3197 | 33.0169 | 0.0621 |                  | 0.1021          | 0.1021        | <br>              | 0.1021           | 0.1021         | 0.0000   | 6,011.051<br>7 | 6,011.051<br>7 | 1.9441 |     | 6,059.654<br>0 |
| Paving   | 0.0896 |        |         |        |                  | 0.0000          | 0.0000        | <br>              | 0.0000           | 0.0000         |          |                | 0.0000         |        |     | 0.0000         |
| Total    | 0.8557 | 3.3197 | 33.0169 | 0.0621 |                  | 0.1021          | 0.1021        |                   | 0.1021           | 0.1021         | 0.0000   | 6,011.051<br>7 | 6,011.051<br>7 | 1.9441 |     | 6,059.654<br>0 |

|          | ROG    | NOx    | СО     | SO2             | Fugitive<br>PM10 | Exhaust<br>PM10 | PM10<br>Total | Fugitive<br>PM2.5 | Exhaust<br>PM2.5 | PM2.5<br>Total | Bio- CO2 | NBio- CO2 | Total CO2 | CH4             | N2O             | CO2e     |
|----------|--------|--------|--------|-----------------|------------------|-----------------|---------------|-------------------|------------------|----------------|----------|-----------|-----------|-----------------|-----------------|----------|
| Category |        |        |        |                 | lb/d             | day             |               |                   |                  |                |          |           | lb/d      | lay             |                 |          |
| Hauling  | 0.0000 | 0.0000 | 0.0000 | 0.0000          | 0.0000           | 0.0000          | 0.0000        | 0.0000            | 0.0000           | 0.0000         |          | 0.0000    | 0.0000    | 0.0000          | 0.0000          | 0.0000   |
| Vendor   | 0.0000 | 0.0000 | 0.0000 | 0.0000          | 0.0000           | 0.0000          | 0.0000        | 0.0000            | 0.0000           | 0.0000         |          | 0.0000    | 0.0000    | 0.0000          | 0.0000          | 0.0000   |
| Worker   | 0.0674 | 0.0468 | 0.6374 | 1.8500e-<br>003 | 0.2236           | 1.2600e-<br>003 | 0.2248        | 0.0593            | 1.1600e-<br>003  | 0.0605         |          | 188.9748  | 188.9748  | 4.8700e-<br>003 | 4.7900e-<br>003 | 190.5233 |
| Total    | 0.0674 | 0.0468 | 0.6374 | 1.8500e-<br>003 | 0.2236           | 1.2600e-<br>003 | 0.2248        | 0.0593            | 1.1600e-<br>003  | 0.0605         |          | 188.9748  | 188.9748  | 4.8700e-<br>003 | 4.7900e-<br>003 | 190.5233 |

CalEEMod Version: CalEEMod.2020.4.0 Page 27 of 37 Date: 1/21/2023 7:46 AM

### Ontario International Airport South Airport Cargo Center Project - Phase 1 - South Coast Air Basin, Winter

### EMFAC Off-Model Adjustment Factors for Gasoline Light Duty Vehicle to Account for the SAFE Vehicle Rule Applied

# 3.6 Apron Paving - 2024 <u>Unmitigated Construction On-Site</u>

|          | ROG    | NOx     | CO      | SO2    | Fugitive<br>PM10 | Exhaust<br>PM10 | PM10<br>Total | Fugitive<br>PM2.5 | Exhaust<br>PM2.5 | PM2.5<br>Total | Bio- CO2 | NBio- CO2           | Total CO2      | CH4    | N2O | CO2e           |
|----------|--------|---------|---------|--------|------------------|-----------------|---------------|-------------------|------------------|----------------|----------|---------------------|----------------|--------|-----|----------------|
| Category |        |         |         |        | lb/d             | day             |               |                   |                  |                |          |                     | lb/d           | day    |     |                |
| Off-Road | 2.3847 | 24.8189 | 21.5181 | 0.0622 |                  | 0.9926          | 0.9926        |                   | 0.9132           | 0.9132         |          | 6,017.697<br>0      | 6,017.697<br>0 | 1.9463 |     | 6,066.353<br>1 |
| Paving   | 0.0896 |         |         |        |                  | 0.0000          | 0.0000        |                   | 0.0000           | 0.0000         |          | <br> <br> <br> <br> | 0.0000         |        |     | 0.0000         |
| Total    | 2.4743 | 24.8189 | 21.5181 | 0.0622 |                  | 0.9926          | 0.9926        |                   | 0.9132           | 0.9132         |          | 6,017.697<br>0      | 6,017.697<br>0 | 1.9463 |     | 6,066.353<br>1 |

|          | ROG    | NOx    | CO     | SO2             | Fugitive<br>PM10 | Exhaust<br>PM10 | PM10<br>Total | Fugitive<br>PM2.5 | Exhaust<br>PM2.5 | PM2.5<br>Total | Bio- CO2 | NBio- CO2 | Total CO2 | CH4             | N2O             | CO2e     |
|----------|--------|--------|--------|-----------------|------------------|-----------------|---------------|-------------------|------------------|----------------|----------|-----------|-----------|-----------------|-----------------|----------|
| Category |        |        |        |                 | lb/d             | day             |               |                   |                  |                |          |           | lb/d      | lay             |                 |          |
| Hauling  | 0.0000 | 0.0000 | 0.0000 | 0.0000          | 0.0000           | 0.0000          | 0.0000        | 0.0000            | 0.0000           | 0.0000         |          | 0.0000    | 0.0000    | 0.0000          | 0.0000          | 0.0000   |
| Vendor   | 0.0000 | 0.0000 | 0.0000 | 0.0000          | 0.0000           | 0.0000          | 0.0000        | 0.0000            | 0.0000           | 0.0000         |          | 0.0000    | 0.0000    | 0.0000          | 0.0000          | 0.0000   |
| Worker   | 0.0631 | 0.0418 | 0.5947 | 1.7900e-<br>003 | 0.2236           | 1.2100e-<br>003 | 0.2248        | 0.0593            | 1.1100e-<br>003  | 0.0604         |          | 184.9137  | 184.9137  | 4.4100e-<br>003 | 4.4600e-<br>003 | 186.3518 |
| Total    | 0.0631 | 0.0418 | 0.5947 | 1.7900e-<br>003 | 0.2236           | 1.2100e-<br>003 | 0.2248        | 0.0593            | 1.1100e-<br>003  | 0.0604         |          | 184.9137  | 184.9137  | 4.4100e-<br>003 | 4.4600e-<br>003 | 186.3518 |

CalEEMod Version: CalEEMod.2020.4.0 Page 28 of 37 Date: 1/21/2023 7:46 AM

Ontario International Airport South Airport Cargo Center Project - Phase 1 - South Coast Air Basin, Winter

### EMFAC Off-Model Adjustment Factors for Gasoline Light Duty Vehicle to Account for the SAFE Vehicle Rule Applied

3.6 Apron Paving - 2024

<u>Mitigated Construction On-Site</u>

|          | ROG    | NOx    | СО      | SO2    | Fugitive<br>PM10 | Exhaust<br>PM10 | PM10<br>Total | Fugitive<br>PM2.5 | Exhaust<br>PM2.5 | PM2.5<br>Total | Bio- CO2 | NBio- CO2      | Total CO2      | CH4    | N2O | CO2e           |
|----------|--------|--------|---------|--------|------------------|-----------------|---------------|-------------------|------------------|----------------|----------|----------------|----------------|--------|-----|----------------|
| Category |        |        |         |        | lb/d             | day             |               |                   |                  |                |          |                | lb/d           | day    |     |                |
| Off-Road | 0.7661 | 3.3197 | 33.0169 | 0.0622 |                  | 0.1021          | 0.1021        |                   | 0.1021           | 0.1021         | 0.0000   | 6,017.697<br>0 | 6,017.697<br>0 | 1.9463 |     | 6,066.353<br>1 |
| Paving   | 0.0896 |        |         |        |                  | 0.0000          | 0.0000        |                   | 0.0000           | 0.0000         |          |                | 0.0000         |        |     | 0.0000         |
| Total    | 0.8557 | 3.3197 | 33.0169 | 0.0622 |                  | 0.1021          | 0.1021        |                   | 0.1021           | 0.1021         | 0.0000   | 6,017.697<br>0 | 6,017.697<br>0 | 1.9463 |     | 6,066.353<br>1 |

|          | ROG    | NOx    | СО     | SO2             | Fugitive<br>PM10 | Exhaust<br>PM10 | PM10<br>Total | Fugitive<br>PM2.5 | Exhaust<br>PM2.5 | PM2.5<br>Total | Bio- CO2 | NBio- CO2 | Total CO2 | CH4             | N2O             | CO2e     |
|----------|--------|--------|--------|-----------------|------------------|-----------------|---------------|-------------------|------------------|----------------|----------|-----------|-----------|-----------------|-----------------|----------|
| Category |        |        |        |                 | lb/d             | day             |               |                   |                  |                |          |           | lb/d      | day             |                 |          |
| Hauling  | 0.0000 | 0.0000 | 0.0000 | 0.0000          | 0.0000           | 0.0000          | 0.0000        | 0.0000            | 0.0000           | 0.0000         |          | 0.0000    | 0.0000    | 0.0000          | 0.0000          | 0.0000   |
| Vendor   | 0.0000 | 0.0000 | 0.0000 | 0.0000          | 0.0000           | 0.0000          | 0.0000        | 0.0000            | 0.0000           | 0.0000         |          | 0.0000    | 0.0000    | 0.0000          | 0.0000          | 0.0000   |
| Worker   | 0.0631 | 0.0418 | 0.5947 | 1.7900e-<br>003 | 0.2236           | 1.2100e-<br>003 | 0.2248        | 0.0593            | 1.1100e-<br>003  | 0.0604         |          | 184.9137  | 184.9137  | 4.4100e-<br>003 | 4.4600e-<br>003 | 186.3518 |
| Total    | 0.0631 | 0.0418 | 0.5947 | 1.7900e-<br>003 | 0.2236           | 1.2100e-<br>003 | 0.2248        | 0.0593            | 1.1100e-<br>003  | 0.0604         |          | 184.9137  | 184.9137  | 4.4100e-<br>003 | 4.4600e-<br>003 | 186.3518 |

CalEEMod Version: CalEEMod.2020.4.0 Page 29 of 37 Date: 1/21/2023 7:46 AM

### Ontario International Airport South Airport Cargo Center Project - Phase 1 - South Coast Air Basin, Winter

### EMFAC Off-Model Adjustment Factors for Gasoline Light Duty Vehicle to Account for the SAFE Vehicle Rule Applied

# 3.7 MHE Installation - 2024

### **Unmitigated Construction On-Site**

|          | ROG    | NOx    | CO     | SO2    | Fugitive<br>PM10 | Exhaust<br>PM10 | PM10<br>Total | Fugitive<br>PM2.5 | Exhaust<br>PM2.5 | PM2.5<br>Total | Bio- CO2 | NBio- CO2      | Total CO2      | CH4    | N2O | CO2e           |
|----------|--------|--------|--------|--------|------------------|-----------------|---------------|-------------------|------------------|----------------|----------|----------------|----------------|--------|-----|----------------|
| Category |        |        |        |        | lb/d             | day             |               |                   |                  |                |          |                | lb/d           | lay    |     |                |
| Off-Road | 0.7775 | 6.4936 | 9.9163 | 0.0140 |                  | 0.2521          | 0.2521        |                   | 0.2343           | 0.2343         |          | 1,322.350<br>8 | 1,322.350<br>8 | 0.4083 |     | 1,332.559<br>3 |
| Total    | 0.7775 | 6.4936 | 9.9163 | 0.0140 |                  | 0.2521          | 0.2521        |                   | 0.2343           | 0.2343         |          | 1,322.350<br>8 | 1,322.350<br>8 | 0.4083 |     | 1,332.559<br>3 |

|          | ROG    | NOx    | СО     | SO2    | Fugitive<br>PM10 | Exhaust<br>PM10 | PM10<br>Total | Fugitive<br>PM2.5 | Exhaust<br>PM2.5 | PM2.5<br>Total | Bio- CO2 | NBio- CO2      | Total CO2      | CH4    | N2O    | CO2e           |
|----------|--------|--------|--------|--------|------------------|-----------------|---------------|-------------------|------------------|----------------|----------|----------------|----------------|--------|--------|----------------|
| Category |        |        |        |        | lb/d             | day             |               |                   |                  |                |          |                | lb/d           | lay    |        |                |
| Hauling  | 0.0000 | 0.0000 | 0.0000 | 0.0000 | 0.0000           | 0.0000          | 0.0000        | 0.0000            | 0.0000           | 0.0000         |          | 0.0000         | 0.0000         | 0.0000 | 0.0000 | 0.0000         |
| Vendor   | 0.1003 | 3.8485 | 1.4257 | 0.0180 | 0.6402           | 0.0204          | 0.6606        | 0.1843            | 0.0196           | 0.2039         |          | 1,941.111<br>2 | 1,941.111<br>2 | 0.0725 | 0.2822 | 2,027.021<br>2 |
| Worker   | 0.7575 | 0.5015 | 7.1364 | 0.0215 | 2.6826           | 0.0145          | 2.6972        | 0.7115            | 0.0134           | 0.7248         |          | 2,218.964<br>0 | 2,218.964<br>0 | 0.0530 | 0.0535 | 2,236.222<br>1 |
| Total    | 0.8579 | 4.3499 | 8.5620 | 0.0395 | 3.3228           | 0.0350          | 3.3578        | 0.8958            | 0.0329           | 0.9287         |          | 4,160.075<br>2 | 4,160.075<br>2 | 0.1254 | 0.3357 | 4,263.243<br>3 |

CalEEMod Version: CalEEMod.2020.4.0 Page 30 of 37 Date: 1/21/2023 7:46 AM

# Ontario International Airport South Airport Cargo Center Project - Phase 1 - South Coast Air Basin, Winter

### EMFAC Off-Model Adjustment Factors for Gasoline Light Duty Vehicle to Account for the SAFE Vehicle Rule Applied

# 3.7 MHE Installation - 2024

### **Mitigated Construction On-Site**

|          | ROG    | NOx    | СО     | SO2    | Fugitive<br>PM10 | Exhaust<br>PM10 | PM10<br>Total | Fugitive<br>PM2.5 | Exhaust<br>PM2.5 | PM2.5<br>Total | Bio- CO2 | NBio- CO2      | Total CO2      | CH4    | N2O | CO2e           |
|----------|--------|--------|--------|--------|------------------|-----------------|---------------|-------------------|------------------|----------------|----------|----------------|----------------|--------|-----|----------------|
| Category |        |        |        |        | lb/d             | day             |               |                   |                  |                |          |                | lb/d           | day    |     |                |
| Off-Road | 0.1843 | 1.9732 | 9.4068 | 0.0140 |                  | 0.0203          | 0.0203        |                   | 0.0203           | 0.0203         | 0.0000   | 1,322.350<br>8 | 1,322.350<br>8 | 0.4083 |     | 1,332.559<br>3 |
| Total    | 0.1843 | 1.9732 | 9.4068 | 0.0140 |                  | 0.0203          | 0.0203        |                   | 0.0203           | 0.0203         | 0.0000   | 1,322.350<br>8 | 1,322.350<br>8 | 0.4083 |     | 1,332.559<br>3 |

|          | ROG    | NOx    | СО     | SO2    | Fugitive<br>PM10 | Exhaust<br>PM10 | PM10<br>Total | Fugitive<br>PM2.5 | Exhaust<br>PM2.5 | PM2.5<br>Total | Bio- CO2 | NBio- CO2      | Total CO2      | CH4    | N2O    | CO2e           |  |
|----------|--------|--------|--------|--------|------------------|-----------------|---------------|-------------------|------------------|----------------|----------|----------------|----------------|--------|--------|----------------|--|
| Category | lb/day |        |        |        |                  |                 |               |                   |                  |                | lb/day   |                |                |        |        |                |  |
| Hauling  | 0.0000 | 0.0000 | 0.0000 | 0.0000 | 0.0000           | 0.0000          | 0.0000        | 0.0000            | 0.0000           | 0.0000         |          | 0.0000         | 0.0000         | 0.0000 | 0.0000 | 0.0000         |  |
| Vendor   | 0.1003 | 3.8485 | 1.4257 | 0.0180 | 0.6402           | 0.0204          | 0.6606        | 0.1843            | 0.0196           | 0.2039         |          | 1,941.111<br>2 | 1,941.111<br>2 | 0.0725 | 0.2822 | 2,027.021<br>2 |  |
| Worker   | 0.7575 | 0.5015 | 7.1364 | 0.0215 | 2.6826           | 0.0145          | 2.6972        | 0.7115            | 0.0134           | 0.7248         |          | 2,218.964<br>0 | 2,218.964<br>0 | 0.0530 | 0.0535 | 2,236.222<br>1 |  |
| Total    | 0.8579 | 4.3499 | 8.5620 | 0.0395 | 3.3228           | 0.0350          | 3.3578        | 0.8958            | 0.0329           | 0.9287         |          | 4,160.075<br>2 | 4,160.075<br>2 | 0.1254 | 0.3357 | 4,263.243<br>3 |  |

CalEEMod Version: CalEEMod.2020.4.0 Page 31 of 37 Date: 1/21/2023 7:46 AM

### Ontario International Airport South Airport Cargo Center Project - Phase 1 - South Coast Air Basin, Winter

### EMFAC Off-Model Adjustment Factors for Gasoline Light Duty Vehicle to Account for the SAFE Vehicle Rule Applied

# **4.1 Mitigation Measures Mobile**

|             | ROG    | NOx    | СО     | SO2    | Fugitive<br>PM10 | Exhaust<br>PM10 | PM10<br>Total | Fugitive<br>PM2.5 | Exhaust<br>PM2.5 | PM2.5<br>Total | Bio- CO2 | NBio- CO2 | Total CO2 | CH4    | N2O    | CO2e   |
|-------------|--------|--------|--------|--------|------------------|-----------------|---------------|-------------------|------------------|----------------|----------|-----------|-----------|--------|--------|--------|
| Category    | lb/day |        |        |        |                  |                 |               |                   |                  |                |          |           | lb/c      | lay    |        |        |
| Mitigated   | 0.0000 | 0.0000 | 0.0000 | 0.0000 | 0.0000           | 0.0000          | 0.0000        | 0.0000            | 0.0000           | 0.0000         |          | 0.0000    | 0.0000    | 0.0000 | 0.0000 | 0.0000 |
| Unmitigated | 0.0000 | 0.0000 | 0.0000 | 0.0000 | 0.0000           | 0.0000          | 0.0000        | 0.0000            | 0.0000           | 0.0000         |          | 0.0000    | 0.0000    | 0.0000 | 0.0000 | 0.0000 |

# **4.2 Trip Summary Information**

|                                  | Ave     | rage Daily Trip Ra | ate    | Unmitigated | Mitigated  |
|----------------------------------|---------|--------------------|--------|-------------|------------|
| Land Use                         | Weekday | Saturday           | Sunday | Annual VMT  | Annual VMT |
| Enclosed Parking with Elevator   | 0.00    | 0.00               | 0.00   |             |            |
| General Office Building          | 0.00    | 0.00               | 0.00   |             |            |
| General Office Building          | 0.00    | 0.00               | 0.00   |             |            |
| Other Non-Asphalt Surfaces       | 0.00    | 0.00               | 0.00   |             |            |
| Parking Lot                      | 0.00    | 0.00               | 0.00   |             |            |
| Parking Lot                      | 0.00    | 0.00               | 0.00   |             |            |
| Unrefrigerated Warehouse-No Rail | 0.00    | 0.00               | 0.00   |             |            |
| Unrefrigerated Warehouse-No Rail | 0.00    | 0.00               | 0.00   |             |            |
| Total                            | 0.00    | 0.00               | 0.00   |             |            |

# 4.3 Trip Type Information

|                                |            | Miles      |             |            | Trip %     |             | Trip Purpose % |          |         |  |  |
|--------------------------------|------------|------------|-------------|------------|------------|-------------|----------------|----------|---------|--|--|
| Land Use                       | H-W or C-W | H-S or C-C | H-O or C-NW | H-W or C-W | H-S or C-C | H-O or C-NW | Primary        | Diverted | Pass-by |  |  |
| Enclosed Parking with Elevator | 16.60      | 8.40       | 6.90        | 0.00       | 0.00       | 0.00        | 0              | 0        | 0       |  |  |

CalEEMod Version: CalEEMod.2020.4.0 Page 32 of 37 Date: 1/21/2023 7:46 AM

### Ontario International Airport South Airport Cargo Center Project - Phase 1 - South Coast Air Basin, Winter

### EMFAC Off-Model Adjustment Factors for Gasoline Light Duty Vehicle to Account for the SAFE Vehicle Rule Applied

|                             |            | Miles      |             |            | Trip %     |             | Trip Purpose % |          |         |  |  |
|-----------------------------|------------|------------|-------------|------------|------------|-------------|----------------|----------|---------|--|--|
| Land Use                    | H-W or C-W | H-S or C-C | H-O or C-NW | H-W or C-W | H-S or C-C | H-O or C-NW | Primary        | Diverted | Pass-by |  |  |
| General Office Building     | 16.60      | 8.40       | 6.90        | 33.00      | 48.00      | 19.00       | 77             | 19       | 4       |  |  |
| General Office Building     | 16.60      | 8.40       | 6.90        | 33.00      | 48.00      | 19.00       | 77             | 19       | 4       |  |  |
| Other Non-Asphalt Surfaces  | 16.60      | 8.40       | 6.90        | 0.00       | 0.00       | 0.00        | 0              | 0        | 0       |  |  |
| Parking Lot                 | 16.60      | 8.40       | 6.90        | 0.00       | 0.00       | 0.00        | 0              | 0        | 0       |  |  |
| Parking Lot                 | 16.60      | 8.40       | 6.90        | 0.00       | 0.00       | 0.00        | 0              | 0        | 0       |  |  |
| Unrefrigerated Warehouse-No | 16.60      | 8.40       | 6.90        | 59.00      | 0.00       | 41.00       | 92             | 5        | 3       |  |  |
| Unrefrigerated Warehouse-No | 16.60      | 8.40       | 6.90        | 59.00      | 0.00       | 41.00       | 92             | 5        | 3       |  |  |

### 4.4 Fleet Mix

| Land Use                            | LDA      | LDT1     | LDT2     | MDV      | LHD1     | LHD2     | MHD      | HHD      | OBUS     | UBUS     | MCY      | SBUS     | МН       |
|-------------------------------------|----------|----------|----------|----------|----------|----------|----------|----------|----------|----------|----------|----------|----------|
| Enclosed Parking with Elevator      | 0.542639 | 0.062168 | 0.185423 | 0.128137 | 0.023809 | 0.006526 | 0.012163 | 0.008660 | 0.000816 | 0.000502 | 0.024766 | 0.000746 | 0.003644 |
| General Office Building             | 0.542639 | 0.062168 | 0.185423 | 0.128137 | 0.023809 | 0.006526 | 0.012163 | 0.008660 | 0.000816 | 0.000502 | 0.024766 | 0.000746 | 0.003644 |
| Other Non-Asphalt Surfaces          | 0.542639 | 0.062168 | 0.185423 | 0.128137 | 0.023809 | 0.006526 | 0.012163 | 0.008660 | 0.000816 | 0.000502 | 0.024766 | 0.000746 | 0.003644 |
| Parking Lot                         | 0.542639 | 0.062168 | 0.185423 | 0.128137 | 0.023809 | 0.006526 | 0.012163 | 0.008660 | 0.000816 | 0.000502 | 0.024766 | 0.000746 | 0.003644 |
| Unrefrigerated Warehouse-No<br>Rail | 0.542639 | 0.062168 | 0.185423 | 0.128137 | 0.023809 | 0.006526 | 0.012163 | 0.008660 | 0.000816 | 0.000502 | 0.024766 | 0.000746 | 0.003644 |

# 5.0 Energy Detail

Historical Energy Use: N

# **5.1 Mitigation Measures Energy**

CalEEMod Version: CalEEMod.2020.4.0 Page 33 of 37 Date: 1/21/2023 7:46 AM

#### Ontario International Airport South Airport Cargo Center Project - Phase 1 - South Coast Air Basin, Winter

#### EMFAC Off-Model Adjustment Factors for Gasoline Light Duty Vehicle to Account for the SAFE Vehicle Rule Applied

|                           | ROG    | NOx    | СО     | SO2    | Fugitive<br>PM10 | Exhaust<br>PM10 | PM10<br>Total | Fugitive<br>PM2.5 | Exhaust<br>PM2.5 | PM2.5<br>Total | Bio- CO2 | NBio- CO2 | Total CO2 | CH4    | N2O    | CO2e   |
|---------------------------|--------|--------|--------|--------|------------------|-----------------|---------------|-------------------|------------------|----------------|----------|-----------|-----------|--------|--------|--------|
| Category                  |        |        |        |        | lb/d             | day             |               |                   |                  |                |          |           | lb/c      | lay    |        |        |
| NaturalGas<br>Mitigated   | 0.0000 | 0.0000 | 0.0000 | 0.0000 |                  | 0.0000          | 0.0000        |                   | 0.0000           | 0.0000         |          | 0.0000    | 0.0000    | 0.0000 | 0.0000 | 0.0000 |
| NaturalGas<br>Unmitigated |        | 0.0000 | 0.0000 | 0.0000 |                  | 0.0000          | 0.0000        |                   | 0.0000           | 0.0000         |          | 0.0000    | 0.0000    | 0.0000 | 0.0000 | 0.0000 |

# **5.2 Energy by Land Use - NaturalGas**

#### **Unmitigated**

|  | NaturalGa<br>s Use | ROG    | NOx    | CO     | SO2    | Fugitive<br>PM10 | Exhaust<br>PM10 | PM10<br>Total | Fugitive<br>PM2.5 | Exhaust<br>PM2.5 | PM2.5<br>Total | Bio- CO2 | NBio- CO2 | Total CO2 | CH4    | N2O    | CO2e   |
|--|--------------------|--------|--------|--------|--------|------------------|-----------------|---------------|-------------------|------------------|----------------|----------|-----------|-----------|--------|--------|--------|
| Land Use                               | kBTU/yr            |        |        |        |        | lb/d             | day             |               |                   |                  |                |          |           | lb/d      | lay    |        |        |
| Enclosed Parking with Elevator         | 0                  | 0.0000 | 0.0000 | 0.0000 | 0.0000 |                  | 0.0000          | 0.0000        |                   | 0.0000           | 0.0000         |          | 0.0000    | 0.0000    | 0.0000 | 0.0000 | 0.0000 |
| General Office<br>Building             | 0                  | 0.0000 | 0.0000 | 0.0000 | 0.0000 |                  | 0.0000          | 0.0000        |                   | 0.0000           | 0.0000         |          | 0.0000    | 0.0000    | 0.0000 | 0.0000 | 0.0000 |
| Other Non-<br>Asphalt Surfaces         | 0                  | 0.0000 | 0.0000 | 0.0000 | 0.0000 |                  | 0.0000          | 0.0000        |                   | 0.0000           | 0.0000         |          | 0.0000    | 0.0000    | 0.0000 | 0.0000 | 0.0000 |
| Parking Lot                            | 0                  | 0.0000 | 0.0000 | 0.0000 | 0.0000 |                  | 0.0000          | 0.0000        |                   | 0.0000           | 0.0000         | •        | 0.0000    | 0.0000    | 0.0000 | 0.0000 | 0.0000 |
| Unrefrigerated<br>Warehouse-No<br>Rail | 0                  | 0.0000 | 0.0000 | 0.0000 | 0.0000 |                  | 0.0000          | 0.0000        |                   | 0.0000           | 0.0000         | *        | 0.0000    | 0.0000    | 0.0000 | 0.0000 | 0.0000 |
| Total                                  |                    | 0.0000 | 0.0000 | 0.0000 | 0.0000 |                  | 0.0000          | 0.0000        |                   | 0.0000           | 0.0000         |          | 0.0000    | 0.0000    | 0.0000 | 0.0000 | 0.0000 |

CalEEMod Version: CalEEMod.2020.4.0 Page 34 of 37 Date: 1/21/2023 7:46 AM

Ontario International Airport South Airport Cargo Center Project - Phase 1 - South Coast Air Basin, Winter

#### EMFAC Off-Model Adjustment Factors for Gasoline Light Duty Vehicle to Account for the SAFE Vehicle Rule Applied

# **5.2 Energy by Land Use - NaturalGas**

#### **Mitigated**

|  | NaturalGa<br>s Use | ROG    | NOx    | CO     | SO2    | Fugitive<br>PM10 | Exhaust<br>PM10 | PM10<br>Total | Fugitive<br>PM2.5   | Exhaust<br>PM2.5 | PM2.5<br>Total | Bio- CO2                              | NBio- CO2 | Total CO2 | CH4    | N2O    | CO2e   |
|--|--------------------|--------|--------|--------|--------|------------------|-----------------|---------------|---------------------|------------------|----------------|---------------------------------------|-----------|-----------|--------|--------|--------|
| Land Use                               | kBTU/yr            |        |        |        |        | lb/d             | day             |               |                     |                  |                |                                       |           | lb/c      | lay    |        |        |
| Enclosed Parking with Elevator         | 0                  | 0.0000 | 0.0000 | 0.0000 | 0.0000 |                  | 0.0000          | 0.0000        | <br>                | 0.0000           | 0.0000         |                                       | 0.0000    | 0.0000    | 0.0000 | 0.0000 | 0.0000 |
| General Office<br>Building             | 0                  | 0.0000 | 0.0000 | 0.0000 | 0.0000 |                  | 0.0000          | 0.0000        |                     | 0.0000           | 0.0000         |                                       | 0.0000    | 0.0000    | 0.0000 | 0.0000 | 0.0000 |
| Other Non-<br>Asphalt Surfaces         | 0                  | 0.0000 | 0.0000 | 0.0000 | 0.0000 |                  | 0.0000          | 0.0000        | <br> <br> <br> <br> | 0.0000           | 0.0000         |                                       | 0.0000    | 0.0000    | 0.0000 | 0.0000 | 0.0000 |
| Parking Lot                            | 0                  | 0.0000 | 0.0000 | 0.0000 | 0.0000 |                  | 0.0000          | 0.0000        | <br>                | 0.0000           | 0.0000         | • • • • • • • • • • • • • • • • • • • | 0.0000    | 0.0000    | 0.0000 | 0.0000 | 0.0000 |
| Unrefrigerated<br>Warehouse-No<br>Rail | 0                  | 0.0000 | 0.0000 | 0.0000 | 0.0000 |                  | 0.0000          | 0.0000        | <br> <br>           | 0.0000           | 0.0000         |                                       | 0.0000    | 0.0000    | 0.0000 | 0.0000 | 0.0000 |
| Total                                  |                    | 0.0000 | 0.0000 | 0.0000 | 0.0000 |                  | 0.0000          | 0.0000        |                     | 0.0000           | 0.0000         |                                       | 0.0000    | 0.0000    | 0.0000 | 0.0000 | 0.0000 |

#### 6.0 Area Detail

#### **6.1 Mitigation Measures Area**

CalEEMod Version: CalEEMod.2020.4.0 Page 35 of 37 Date: 1/21/2023 7:46 AM

#### Ontario International Airport South Airport Cargo Center Project - Phase 1 - South Coast Air Basin, Winter

#### EMFAC Off-Model Adjustment Factors for Gasoline Light Duty Vehicle to Account for the SAFE Vehicle Rule Applied

|             | ROG     | NOx             | СО     | SO2             | Fugitive<br>PM10 | Exhaust<br>PM10 | PM10<br>Total   | Fugitive<br>PM2.5 | Exhaust<br>PM2.5 | PM2.5<br>Total  | Bio- CO2 | NBio- CO2 | Total CO2 | CH4             | N2O | CO2e   |
|-------------|---------|-----------------|--------|-----------------|------------------|-----------------|-----------------|-------------------|------------------|-----------------|----------|-----------|-----------|-----------------|-----|--------|
| Category    |         |                 |        |                 | lb/d             | day             |                 |                   |                  |                 |          |           | lb/d      | day             |     |        |
| Mitigated   | 15.5546 | 3.3800e-<br>003 | 0.3731 | 3.0000e-<br>005 |                  | 1.3300e-<br>003 | 1.3300e-<br>003 |                   | 1.3300e-<br>003  | 1.3300e-<br>003 |          | 0.8018    | 0.8018    | 2.0900e-<br>003 |     | 0.8539 |
| Unmitigated | 15.5546 | 3.3800e-<br>003 | 0.3731 | 3.0000e-<br>005 |                  | 1.3300e-<br>003 | 1.3300e-<br>003 |                   | 1.3300e-<br>003  | 1.3300e-<br>003 |          | 0.8018    | 0.8018    | 2.0900e-<br>003 |     | 0.8539 |

# 6.2 Area by SubCategory

#### **Unmitigated**

|                          | ROG     | NOx             | CO     | SO2             | Fugitive<br>PM10 | Exhaust<br>PM10 | PM10<br>Total   | Fugitive<br>PM2.5 | Exhaust<br>PM2.5 | PM2.5<br>Total  | Bio- CO2 | NBio- CO2 | Total CO2 | CH4             | N2O | CO2e   |
|--------------------------|---------|-----------------|--------|-----------------|------------------|-----------------|-----------------|-------------------|------------------|-----------------|----------|-----------|-----------|-----------------|-----|--------|
| SubCategory              |         |                 |        |                 | lb/d             | day             |                 |                   |                  |                 |          |           | lb/d      | day             |     |        |
| Architectural<br>Coating | 1.8957  |                 |        |                 |                  | 0.0000          | 0.0000          |                   | 0.0000           | 0.0000          |          |           | 0.0000    |                 |     | 0.0000 |
| Consumer<br>Products     | 13.6245 |                 |        |                 |                  | 0.0000          | 0.0000          |                   | 0.0000           | 0.0000          |          |           | 0.0000    |                 |     | 0.0000 |
| Landscaping              | 0.0344  | 3.3800e-<br>003 | 0.3731 | 3.0000e-<br>005 |                  | 1.3300e-<br>003 | 1.3300e-<br>003 |                   | 1.3300e-<br>003  | 1.3300e-<br>003 |          | 0.8018    | 0.8018    | 2.0900e-<br>003 |     | 0.8539 |
| Total                    | 15.5546 | 3.3800e-<br>003 | 0.3731 | 3.0000e-<br>005 |                  | 1.3300e-<br>003 | 1.3300e-<br>003 |                   | 1.3300e-<br>003  | 1.3300e-<br>003 |          | 0.8018    | 0.8018    | 2.0900e-<br>003 |     | 0.8539 |

CalEEMod Version: CalEEMod.2020.4.0 Page 36 of 37 Date: 1/21/2023 7:46 AM

Ontario International Airport South Airport Cargo Center Project - Phase 1 - South Coast Air Basin, Winter

#### EMFAC Off-Model Adjustment Factors for Gasoline Light Duty Vehicle to Account for the SAFE Vehicle Rule Applied

# 6.2 Area by SubCategory

#### **Mitigated**

|                          | ROG     | NOx             | CO     | SO2             | Fugitive<br>PM10 | Exhaust<br>PM10 | PM10<br>Total   | Fugitive<br>PM2.5 | Exhaust<br>PM2.5 | PM2.5<br>Total  | Bio- CO2 | NBio- CO2 | Total CO2 | CH4             | N2O | CO2e   |
|--------------------------|---------|-----------------|--------|-----------------|------------------|-----------------|-----------------|-------------------|------------------|-----------------|----------|-----------|-----------|-----------------|-----|--------|
| SubCategory              |         |                 |        |                 | lb/d             | day             |                 |                   |                  |                 |          |           | lb/d      | day             |     |        |
| Architectural<br>Coating | 1.8957  |                 |        |                 |                  | 0.0000          | 0.0000          |                   | 0.0000           | 0.0000          |          |           | 0.0000    |                 |     | 0.0000 |
| Consumer<br>Products     | 13.6245 |                 |        |                 |                  | 0.0000          | 0.0000          | <br> <br> <br>    | 0.0000           | 0.0000          |          |           | 0.0000    |                 |     | 0.0000 |
| Landscaping              | 0.0344  | 3.3800e-<br>003 | 0.3731 | 3.0000e-<br>005 |                  | 1.3300e-<br>003 | 1.3300e-<br>003 |                   | 1.3300e-<br>003  | 1.3300e-<br>003 |          | 0.8018    | 0.8018    | 2.0900e-<br>003 |     | 0.8539 |
| Total                    | 15.5546 | 3.3800e-<br>003 | 0.3731 | 3.0000e-<br>005 |                  | 1.3300e-<br>003 | 1.3300e-<br>003 |                   | 1.3300e-<br>003  | 1.3300e-<br>003 |          | 0.8018    | 0.8018    | 2.0900e-<br>003 |     | 0.8539 |

# 7.0 Water Detail

# 7.1 Mitigation Measures Water

CalEEMod Version: CalEEMod.2020.4.0 Page 37 of 37 Date: 1/21/2023 7:46 AM

Ontario International Airport South Airport Cargo Center Project - Phase 1 - South Coast Air Basin, Winter

#### EMFAC Off-Model Adjustment Factors for Gasoline Light Duty Vehicle to Account for the SAFE Vehicle Rule Applied

#### 8.0 Waste Detail

#### **8.1 Mitigation Measures Waste**

# 9.0 Operational Offroad

| Equipment Type | Number | Hours/Day | Days/Year | Horse Power | Load Factor | Fuel Type |
|----------------|--------|-----------|-----------|-------------|-------------|-----------|

#### **10.0 Stationary Equipment**

#### **Fire Pumps and Emergency Generators**

| Equipment Type | Number | Hours/Day | Hours/Year | Horse Power | Load Factor | Fuel Type |
|----------------|--------|-----------|------------|-------------|-------------|-----------|
|----------------|--------|-----------|------------|-------------|-------------|-----------|

#### **Boilers**

| Equipment Type | Number | Heat Input/Day | Heat Input/Year | Boiler Rating | Fuel Type |
|----------------|--------|----------------|-----------------|---------------|-----------|

#### **User Defined Equipment**

| Equipment Type | Number |
|----------------|--------|
|----------------|--------|

# 11.0 Vegetation

#### EMFAC Off-Model Adjustment Factors for Gasoline Light Duty Vehicle to Account for the SAFE Vehicle Rule Applied

# Ontario International Airport South Airport Cargo Center Project - Phase 2 South Coast Air Basin, Annual

#### 1.0 Project Characteristics

#### 1.1 Land Usage

| Land Uses                        | Size     | Metric   | Lot Acreage | Floor Surface Area | Population |
|----------------------------------|----------|----------|-------------|--------------------|------------|
| Unrefrigerated Warehouse-No Rail | 246.82   | 1000sqft | 2.40        | 246,825.00         | 0          |
| Unrefrigerated Warehouse-No Rail | 27.00    | 1000sqft | 0.60        | 27,000.00          | 0          |
| Other Non-Asphalt Surfaces       | 1,045.44 | 1000sqft | 24.00       | 1,045,440.00       | 0          |
| Parking Lot                      | 28.00    | Space    | 2.00        | 87,800.00          | 0          |

#### 1.2 Other Project Characteristics

| Urbanization | Urban | Wind Speed (m/s) | 2.2 | Precipitation Freq (Days) | 31   |
|--------------|-------|------------------|-----|---------------------------|------|
| Climate Zone | 10    |                  |     | Operational Year          | 2030 |
|              |       |                  |     |                           |      |

Utility Company Southern California Edison

 CO2 Intensity (Ib/MWhr)
 390.98
 CH4 Intensity (Ib/MWhr)
 0.033
 N20 Intensity (Ib/MWhr)
 0.004 (Ib/MWhr)

#### 1.3 User Entered Comments & Non-Default Data

Project Characteristics -

Land Use - Project Description

Construction Phase - Project Applicant, May 25, 2022

Off-road Equipment - Project proponent, December 15, 2021

Trips and VMT - Project Description

#### EMFAC Off-Model Adjustment Factors for Gasoline Light Duty Vehicle to Account for the SAFE Vehicle Rule Applied

Demolition - CHA, November 22, 2021, Updated November 10, 2022

**Grading - Project Description** 

Vehicle Trips - Motor vehicle emissions estimated externally

Energy Use - Calculations due to electrical usage are performed outside of the model and project would not use natural gas.

Construction Off-road Equipment Mitigation - Basic and Enhanced Emission Reduction Measures

**Energy Mitigation -**

| Table Name              | Column Name                  | Default Value | New Value    |
|-------------------------|------------------------------|---------------|--------------|
| tblAreaCoating          | Area_Parking                 | 67994         | 53268        |
| tblConstDustMitigation  | WaterUnpavedRoadVehicleSpeed | 0             | 15           |
| tblConstEquipMitigation | NumberOfEquipmentMitigated   | 0.00          | 8.00         |
| tblConstEquipMitigation | NumberOfEquipmentMitigated   | 0.00          | 2.00         |
| tblConstEquipMitigation | NumberOfEquipmentMitigated   | 0.00          | 6.00         |
| tblConstEquipMitigation | NumberOfEquipmentMitigated   | 0.00          | 3.00         |
| tblConstEquipMitigation | NumberOfEquipmentMitigated   | 0.00          | 1.00         |
| tblConstEquipMitigation | NumberOfEquipmentMitigated   | 0.00          | 1.00         |
| tblConstEquipMitigation | NumberOfEquipmentMitigated   | 0.00          | 3.00         |
| tblConstEquipMitigation | NumberOfEquipmentMitigated   | 0.00          | 4.00         |
| tblConstEquipMitigation | NumberOfEquipmentMitigated   | 0.00          | 2.00         |
| tblConstEquipMitigation | NumberOfEquipmentMitigated   | 0.00          | 2.00         |
| tblConstEquipMitigation | NumberOfEquipmentMitigated   | 0.00          | 2.00         |
| tblConstEquipMitigation | NumberOfEquipmentMitigated   | 0.00          | 2.00         |
| tblConstEquipMitigation | NumberOfEquipmentMitigated   | 0.00          | 1.00         |
| tblConstEquipMitigation | NumberOfEquipmentMitigated   | 0.00          | 4.00         |
| tblConstEquipMitigation | NumberOfEquipmentMitigated   | 0.00          | 4.00         |
| tblConstEquipMitigation | NumberOfEquipmentMitigated   | 0.00          | 2.00         |
| tblConstEquipMitigation | NumberOfEquipmentMitigated   | 0.00          | 6.00         |
| tblConstEquipMitigation | NumberOfEquipmentMitigated   | 0.00          | 3.00         |
| tblConstEquipMitigation | Tier                         | No Change     | Tier 4 Final |

#### EMFAC Off-Model Adjustment Factors for Gasoline Light Duty Vehicle to Account for the SAFE Vehicle Rule Applied

| tblConstEquipMitigation | Tier          | No Change | Tier 4 Final |
|-------------------------|---------------|-----------|--------------|
| tblConstEquipMitigation | Tier          | No Change | Tier 4 Final |
| tblConstEquipMitigation | Tier          | No Change | Tier 4 Final |
| tblConstEquipMitigation | Tier          | No Change | Tier 4 Final |
| tblConstEquipMitigation | Tier          | No Change | Tier 4 Final |
| tblConstEquipMitigation | Tier          | No Change | Tier 4 Final |
| tblConstEquipMitigation | Tier          | No Change | Tier 4 Final |
| tblConstEquipMitigation | Tier          | No Change | Tier 4 Final |
| tblConstEquipMitigation | Tier          | No Change | Tier 4 Final |
| tblConstEquipMitigation | Tier          | No Change | Tier 4 Final |
| tblConstEquipMitigation | Tier          | No Change | Tier 4 Final |
| tblConstEquipMitigation | Tier          | No Change | Tier 4 Final |
| tblConstEquipMitigation | Tier          | No Change | Tier 4 Final |
| tblConstEquipMitigation | Tier          | No Change | Tier 4 Final |
| tblConstEquipMitigation | Tier          | No Change | Tier 4 Final |
| tblConstEquipMitigation | Tier          | No Change | Tier 4 Final |
| tblConstEquipMitigation | Tier          | No Change | Tier 4 Final |
| tblConstEquipMitigation | Tier          | No Change | Tier 4 Final |
| tblConstructionPhase    | NumDays       | 30.00     | 87.00        |
| tblConstructionPhase    | NumDays       | 20.00     | 122.00       |
| tblConstructionPhase    | NumDays       | 440.00    | 264.00       |
| tblConstructionPhase    | NumDays       | 35.00     | 155.00       |
| tblConstructionPhase    | NumDays       | 440.00    | 208.00       |
| tblEnergyUse            | LightingElect | 0.35      | 0.00         |
| tblEnergyUse            | LightingElect | 1.17      | 0.00         |
| tblEnergyUse            | NT24E         | 0.82      | 0.00         |
| tblEnergyUse            | NT24NG        | 0.03      | 0.00         |
| tblEnergyUse            | T24E          | 0.33      | 0.00         |
| tblEnergyUse            | T24NG         | 1.98      | 0.00         |

#### EMFAC Off-Model Adjustment Factors for Gasoline Light Duty Vehicle to Account for the SAFE Vehicle Rule Applied

| tblGrading          | •                          | ,          |            |
|---------------------|----------------------------|------------|------------|
| tordanig            | AcresOfGrading             | 122.00     | 35.00      |
| tblGrading          | MaterialImported           | 0.00       | 50,000.00  |
| tblLandUse          | LandUseSquareFeet          | 246,820.00 | 246,825.00 |
| tblLandUse          | LandUseSquareFeet          | 11,200.00  | 87,800.00  |
| tblLandUse          | LotAcreage                 | 5.67       | 2.40       |
| tblLandUse          | LotAcreage                 | 0.62       | 0.60       |
| tblLandUse          | LotAcreage                 | 0.25       | 2.00       |
| tblOffRoadEquipment | HorsePower                 | 158.00     | 450.00     |
| tblOffRoadEquipment | HorsePower                 | 89.00      | 50.00      |
| tblOffRoadEquipment | HorsePower                 | 130.00     | 350.00     |
| tblOffRoadEquipment | HorsePower                 | 80.00      | 120.00     |
| tblOffRoadEquipment | HorsePower                 | 247.00     | 250.00     |
| tblOffRoadEquipment | HorsePower                 | 97.00      | 120.00     |
| tblOffRoadEquipment | HorsePower                 | 97.00      | 120.00     |
| tblOffRoadEquipment | HorsePower                 | 46.00      | 10.00      |
| tblOffRoadEquipment | HorsePower                 | 63.00      | 75.00      |
| tblOffRoadEquipment | HorsePower                 | 63.00      | 75.00      |
| tblOffRoadEquipment | HorsePower                 | 158.00     | 425.00     |
| tblOffRoadEquipment | HorsePower                 | 187.00     | 200.00     |
| tblOffRoadEquipment | HorsePower                 | 402.00     | 300.00     |
| tblOffRoadEquipment | HorsePower                 | 172.00     | 425.00     |
| tblOffRoadEquipment | HorsePower                 | 172.00     | 385.00     |
| tblOffRoadEquipment | HorsePower                 | 8.00       | 250.00     |
| tblOffRoadEquipment | HorsePower                 | 84.00      | 200.00     |
| tblOffRoadEquipment | HorsePower                 | 80.00      | 120.00     |
| tblOffRoadEquipment | HorsePower                 | 65.00      | 225.00     |
| tblOffRoadEquipment | OffRoadEquipmentUnitAmount | 1.00       | 0.00       |
| tblOffRoadEquipment | OffRoadEquipmentUnitAmount | 1.00       | 2.00       |
| tblOffRoadEquipment | OffRoadEquipmentUnitAmount | 1.00       | 0.00       |

#### EMFAC Off-Model Adjustment Factors for Gasoline Light Duty Vehicle to Account for the SAFE Vehicle Rule Applied

| tblOffRoadEquipment | OffRoadEquipmentUnitAmount | 3.00   | 0.00   |
|---------------------|----------------------------|--------|--------|
| tblOffRoadEquipment | OffRoadEquipmentUnitAmount | 1.00   | 0.00   |
| tblOffRoadEquipment | OffRoadEquipmentUnitAmount | 3.00   | 2.00   |
| tblOffRoadEquipment | OffRoadEquipmentUnitAmount | 3.00   | 2.00   |
| tblOffRoadEquipment | OffRoadEquipmentUnitAmount | 3.00   | 1.00   |
| tblOffRoadEquipment | OffRoadEquipmentUnitAmount | 4.00   | 0.00   |
| tblOffRoadEquipment | OffRoadEquipmentUnitAmount | 1.00   | 2.00   |
| tblOffRoadEquipment | UsageHours                 | 7.00   | 8.00   |
| tblOffRoadEquipment | UsageHours                 | 7.00   | 8.00   |
| tblTripsAndVMT      | VendorTripNumber           | 231.00 | 100.00 |
| tblTripsAndVMT      | VendorTripNumber           | 231.00 | 100.00 |
| tblTripsAndVMT      | WorkerTripNumber           | 25.00  | 20.00  |
| tblTripsAndVMT      | WorkerTripNumber           | 591.00 | 240.00 |
| tblTripsAndVMT      | WorkerTripNumber           | 591.00 | 240.00 |
| tblVehicleTrips     | ST_TR                      | 1.74   | 0.00   |
| tblVehicleTrips     | SU_TR                      | 1.74   | 0.00   |
| tblVehicleTrips     | WD_TR                      | 1.74   | 0.00   |

# 2.0 Emissions Summary

#### EMFAC Off-Model Adjustment Factors for Gasoline Light Duty Vehicle to Account for the SAFE Vehicle Rule Applied

#### 2.1 Overall Construction

#### **Unmitigated Construction**

|         | ROG     | NOx    | CO     | SO2             | Fugitive<br>PM10 | Exhaust<br>PM10 | PM10<br>Total | Fugitive<br>PM2.5 | Exhaust<br>PM2.5 | PM2.5<br>Total | Bio- CO2 | NBio- CO2      | Total CO2      | CH4    | N2O             | CO2e           |
|---------|---------|--------|--------|-----------------|------------------|-----------------|---------------|-------------------|------------------|----------------|----------|----------------|----------------|--------|-----------------|----------------|
| Year    | tons/yr |        |        |                 |                  |                 |               |                   |                  |                |          | MT             | /yr            |        |                 |                |
| 2025    | 0.1746  | 1.5899 | 1.4513 | 5.2000e-<br>003 | 0.2145           | 0.0611          | 0.2756        | 0.0353            | 0.0562           | 0.0916         | 0.0000   | 463.4785       | 463.4785       | 0.1352 | 7.9800e-<br>003 | 469.2356       |
| 2026    | 0.0578  | 0.5347 | 0.4571 | 1.8100e-<br>003 | 0.1726           | 0.0194          | 0.1920        | 0.0727            | 0.0179           | 0.0905         | 0.0000   | 163.0222       | 163.0222       | 0.0434 | 5.2100e-<br>003 | 165.6580       |
| 2027    | 0.4166  | 3.7918 | 4.0185 | 0.0132          | 0.8837           | 0.1303          | 1.0140        | 0.4088            | 0.1209           | 0.5297         | 0.0000   | 1,195.191<br>8 | 1,195.191<br>8 | 0.2575 | 0.0379          | 1,212.908<br>7 |
| 2028    | 0.4943  | 4.2444 | 5.7732 | 0.0162          | 0.6104           | 0.1345          | 0.7449        | 0.1648            | 0.1255           | 0.2902         | 0.0000   | 1,480.133<br>3 | 1,480.133<br>3 | 0.2365 | 0.0511          | 1,501.276<br>8 |
| Maximum | 0.4943  | 4.2444 | 5.7732 | 0.0162          | 0.8837           | 0.1345          | 1.0140        | 0.4088            | 0.1255           | 0.5297         | 0.0000   | 1,480.133<br>3 | 1,480.133<br>3 | 0.2575 | 0.0511          | 1,501.276<br>8 |

#### EMFAC Off-Model Adjustment Factors for Gasoline Light Duty Vehicle to Account for the SAFE Vehicle Rule Applied

#### 2.1 Overall Construction

#### **Mitigated Construction**

|         | ROG     | NOx    | СО     | SO2             | Fugitive<br>PM10 | Exhaust<br>PM10 | PM10<br>Total | Fugitive<br>PM2.5 | Exhaust<br>PM2.5 | PM2.5<br>Total | Bio- CO2 | NBio- CO2      | Total CO2      | CH4    | N2O             | CO2e           |
|---------|---------|--------|--------|-----------------|------------------|-----------------|---------------|-------------------|------------------|----------------|----------|----------------|----------------|--------|-----------------|----------------|
| Year    | tons/yr |        |        |                 |                  |                 |               |                   |                  |                |          |                | MT             | /yr    |                 |                |
| 2025    | 0.0609  | 0.3624 | 2.2813 | 5.2000e-<br>003 | 0.0981           | 8.4100e-<br>003 | 0.1065        | 0.0177            | 8.3700e-<br>003  | 0.0261         | 0.0000   | 463.4780       | 463.4780       | 0.1352 | 7.9800e-<br>003 | 469.2351       |
| 2026    | 0.0201  | 0.1532 | 0.7244 | 1.8100e-<br>003 | 0.0763           | 2.9100e-<br>003 | 0.0792        | 0.0308            | 2.8800e-<br>003  | 0.0337         | 0.0000   | 163.0221       | 163.0221       | 0.0434 | 5.2100e-<br>003 | 165.6579       |
| 2027    | 0.1644  | 1.1069 | 5.5849 | 0.0132          | 0.4922           | 0.0196          | 0.5118        | 0.1994            | 0.0194           | 0.2187         | 0.0000   | 1,195.190<br>8 | 1,195.190<br>8 | 0.2575 | 0.0379          | 1,212.907<br>7 |
| 2028    | 0.2382  | 1.4442 | 6.8609 | 0.0162          | 0.6104           | 0.0206          | 0.6310        | 0.1648            | 0.0203           | 0.1851         | 0.0000   | 1,480.132<br>3 | 1,480.132<br>3 | 0.2365 | 0.0511          | 1,501.275<br>8 |
| Maximum | 0.2382  | 1.4442 | 6.8609 | 0.0162          | 0.6104           | 0.0206          | 0.6310        | 0.1994            | 0.0203           | 0.2187         | 0.0000   | 1,480.132<br>3 | 1,480.132<br>3 | 0.2575 | 0.0511          | 1,501.275<br>8 |

|                      | ROG   | NOx   | СО     | SO2  | Fugitive<br>PM10 | Exhaust<br>PM10 | PM10<br>Total | Fugitive<br>PM2.5 | Exhaust<br>PM2.5 | PM2.5<br>Total | Bio- CO2 | NBio-CO2 | Total CO2 | CH4  | N20  | CO2e |
|----------------------|-------|-------|--------|------|------------------|-----------------|---------------|-------------------|------------------|----------------|----------|----------|-----------|------|------|------|
| Percent<br>Reduction | 57.70 | 69.82 | -32.06 | 0.00 | 32.11            | 85.08           | 40.33         | 39.46             | 84.11            | 53.74          | 0.00     | 0.00     | 0.00      | 0.00 | 0.00 | 0.00 |

| Quarter | Start Date | End Date   | Maximum Unmitigated ROG + NOX (tons/quarter) | Maximum Mitigated ROG + NOX (tons/quarter) |
|---------|------------|------------|--|--|
| 1       | 9-14-2027  | 12-13-2027 | 1.3567                                       | 0.3813                                     |
| 2       | 12-14-2027 | 3-13-2028  | 1.7908                                       | 0.4990                                     |
| 3       | 3-14-2028  | 6-13-2028  | 1.9382                                       | 0.6347                                     |
| 4       | 6-14-2028  | 9-13-2028  | 0.9757                                       | 0.4098                                     |
| 5       | 9-14-2028  | 9-30-2028  | 0.0701                                       | 0.0407                                     |
|         |            | Highest    | 1.9382                                       | 0.6347                                     |

#### EMFAC Off-Model Adjustment Factors for Gasoline Light Duty Vehicle to Account for the SAFE Vehicle Rule Applied

#### 2.2 Overall Operational

#### **Unmitigated Operational**

|          | ROG            | NOx             | СО     | SO2    | Fugitive<br>PM10 | Exhaust<br>PM10 | PM10<br>Total   | Fugitive<br>PM2.5 | Exhaust<br>PM2.5 | PM2.5<br>Total  | Bio- CO2 | NBio- CO2 | Total CO2 | CH4             | N2O    | CO2e     |
|----------|----------------|-----------------|--------|--------|------------------|-----------------|-----------------|-------------------|------------------|-----------------|----------|-----------|-----------|-----------------|--------|----------|
| Category |                | tons/yr         |        |        |                  |                 |                 |                   |                  |                 |          |           | МТ        | /yr             |        |          |
| Area     | 1.2036         | 1.5000e-<br>004 | 0.0171 | 0.0000 |                  | 6.0000e-<br>005 | 6.0000e-<br>005 |                   | 6.0000e-<br>005  | 6.0000e-<br>005 | 0.0000   | 0.0334    | 0.0334    | 9.0000e-<br>005 | 0.0000 | 0.0356   |
| Energy   | 0.0000         | 0.0000          | 0.0000 | 0.0000 |                  | 0.0000          | 0.0000          |                   | 0.0000           | 0.0000          | 0.0000   | 0.0000    | 0.0000    | 0.0000          | 0.0000 | 0.0000   |
| Mobile   | 0.0000         | 0.0000          | 0.0000 | 0.0000 | 0.0000           | 0.0000          | 0.0000          | 0.0000            | 0.0000           | 0.0000          | 0.0000   | 0.0000    | 0.0000    | 0.0000          | 0.0000 | 0.0000   |
| Waste    | <br>  <br>     |                 |        |        |                  | 0.0000          | 0.0000          |                   | 0.0000           | 0.0000          | 52.2478  | 0.0000    | 52.2478   | 3.0878          | 0.0000 | 129.4418 |
| Water    | ii<br>ii<br>ii |                 |        |        |                  | 0.0000          | 0.0000          |                   | 0.0000           | 0.0000          | 20.0888  | 146.2216  | 166.3104  | 2.0757          | 0.0502 | 233.1659 |
| Total    | 1.2036         | 1.5000e-<br>004 | 0.0171 | 0.0000 | 0.0000           | 6.0000e-<br>005 | 6.0000e-<br>005 | 0.0000            | 6.0000e-<br>005  | 6.0000e-<br>005 | 72.3366  | 146.2550  | 218.5917  | 5.1635          | 0.0502 | 362.6433 |

CalEEMod Version: CalEEMod.2020.4.0 Page 9 of 42 Date: 1/21/2023 8:01 AM

#### Ontario International Airport South Airport Cargo Center Project - Phase 2 - South Coast Air Basin, Annual

#### EMFAC Off-Model Adjustment Factors for Gasoline Light Duty Vehicle to Account for the SAFE Vehicle Rule Applied

#### 2.2 Overall Operational

#### **Mitigated Operational**

|          | ROG              | NOx             | CO     | SO2    | Fugitive<br>PM10 | Exhaust<br>PM10 | PM10<br>Total   | Fugitive<br>PM2.5 | Exhaust<br>PM2.5 | PM2.5<br>Total  | Bio- CO2 | NBio- CO2 | Total CO2 | CH4             | N2O    | CO2e     |
|----------|------------------|-----------------|--------|--------|------------------|-----------------|-----------------|-------------------|------------------|-----------------|----------|-----------|-----------|-----------------|--------|----------|
| Category |                  | tons/yr         |        |        |                  |                 |                 |                   |                  |                 |          |           | MT        | /yr             |        |          |
| Area     | 1.2036           | 1.5000e-<br>004 | 0.0171 | 0.0000 |                  | 6.0000e-<br>005 | 6.0000e-<br>005 |                   | 6.0000e-<br>005  | 6.0000e-<br>005 | 0.0000   | 0.0334    | 0.0334    | 9.0000e-<br>005 | 0.0000 | 0.0356   |
| Energy   | 0.0000           | 0.0000          | 0.0000 | 0.0000 |                  | 0.0000          | 0.0000          |                   | 0.0000           | 0.0000          | 0.0000   | 0.0000    | 0.0000    | 0.0000          | 0.0000 | 0.0000   |
| Mobile   | 0.0000           | 0.0000          | 0.0000 | 0.0000 | 0.0000           | 0.0000          | 0.0000          | 0.0000            | 0.0000           | 0.0000          | 0.0000   | 0.0000    | 0.0000    | 0.0000          | 0.0000 | 0.0000   |
| Waste    | <br>             |                 |        |        |                  | 0.0000          | 0.0000          |                   | 0.0000           | 0.0000          | 52.2478  | 0.0000    | 52.2478   | 3.0878          | 0.0000 | 129.4418 |
| Water    | -<br>-<br>-<br>- |                 |        |        |                  | 0.0000          | 0.0000          |                   | 0.0000           | 0.0000          | 20.0888  | 146.2216  | 166.3104  | 2.0757          | 0.0502 | 233.1659 |
| Total    | 1.2036           | 1.5000e-<br>004 | 0.0171 | 0.0000 | 0.0000           | 6.0000e-<br>005 | 6.0000e-<br>005 | 0.0000            | 6.0000e-<br>005  | 6.0000e-<br>005 | 72.3366  | 146.2550  | 218.5917  | 5.1635          | 0.0502 | 362.6433 |

|                      | ROG  | NOx  | СО   | SO2  | Fugitive<br>PM10 | Exhaust<br>PM10 | PM10<br>Total | Fugitive<br>PM2.5 | Exhaust<br>PM2.5 | PM2.5<br>Total | Bio- CO2 | NBio-CO2 | Total CO2 | CH4  | N20  | CO2e |
|----------------------|------|------|------|------|------------------|-----------------|---------------|-------------------|------------------|----------------|----------|----------|-----------|------|------|------|
| Percent<br>Reduction | 0.00 | 0.00 | 0.00 | 0.00 | 0.00             | 0.00            | 0.00          | 0.00              | 0.00             | 0.00           | 0.00     | 0.00     | 0.00      | 0.00 | 0.00 | 0.00 |

# 3.0 Construction Detail

#### **Construction Phase**

| Phase<br>Number | Phase Name            | Phase Type            | Start Date | End Date  | Num Days<br>Week | Num Days | Phase Description |
|-----------------|-----------------------|-----------------------|------------|-----------|------------------|----------|-------------------|
| 1               | Demolition            | Demolition            | 9/14/2025  | 1/13/2026 | 5                | 87       |                   |
| 2               | Site Preparation      | Site Preparation      | 12/6/2026  | 5/25/2027 | 5                | 122      |                   |
| 3               | Building Construction | Building Construction | 8/8/2027   | 8/10/2028 | 5                | 264      |                   |

#### EMFAC Off-Model Adjustment Factors for Gasoline Light Duty Vehicle to Account for the SAFE Vehicle Rule Applied

| 4 | Apron Paving     | Paving | 10/25/2027 | 5/26/2028 | 5 | 155 |  |
|---|------------------|--------|------------|-----------|---|-----|--|
| 5 | MHE Installation |        | 2/20/2028  | 12/6/2028 | 5 | 208 |  |

Acres of Grading (Site Preparation Phase): 35

Acres of Grading (Grading Phase): 0

Acres of Paving: 26

Residential Indoor: 0; Residential Outdoor: 0; Non-Residential Indoor: 0; Non-Residential Outdoor: 0; Striped Parking Area: 0 (Architectural Coating – sqft)

#### OffRoad Equipment

| Phase Name            | Offroad Equipment Type            | Amount | Usage Hours | Horse Power | Load Factor |
|-----------------------|-----------------------------------|--------|-------------|-------------|-------------|
| Demolition            | Concrete/Industrial Saws          | 0      | 8.00        | 81          | 0.73        |
| Demolition            | Excavators                        | 3      | 8.00        | 450         | 0.38        |
| Demolition            | Other Construction Equipment      | 3      | 8.00        | 425         | 0.42        |
| Demolition            | Other Material Handling Equipment | 1      | 8.00        | 168         | 0.40        |
| Demolition            | Other Material Handling Equipment | 1      | 8.00        | 168         | 0.40        |
| Demolition            | Rubber Tired Dozers               | 2      | 8.00        | 247         | 0.40        |
| Site Preparation      | Excavators                        | 3      | 8.00        | 425         | 0.38        |
| Site Preparation      | Off-Highway Trucks                | 3      | 8.00        | 300         | 0.38        |
| Site Preparation      | Plate Compactors                  | 2      | 8.00        | 250         | 0.43        |
| Site Preparation      | Rollers                           | 2      | 8.00        | 120         | 0.38        |
| Site Preparation      | Rubber Tired Dozers               | 2      | 8.00        | 250         | 0.40        |
| Site Preparation      | Skid Steer Loaders                | 2      | 8.00        | 225         | 0.37        |
| Site Preparation      | Tractors/Loaders/Backhoes         | 0      | 8.00        | 97          | 0.37        |
| Building Construction | Aerial Lifts                      | 5      | 8.00        | 75          | 0.31        |
| Building Construction | Cranes                            | 2      | 7.00        | 231         | 0.29        |
| Building Construction | Forklifts                         | 0      | 8.00        | 89          | 0.20        |
| Building Construction | Generator Sets                    | 1      | 8.00        | 84          | 0.74        |
| Building Construction | Pumps                             | 1      | 8.00        | 200         | 0.74        |

CalEEMod Version: CalEEMod.2020.4.0 Page 11 of 42 Date: 1/21/2023 8:01 AM

#### Ontario International Airport South Airport Cargo Center Project - Phase 2 - South Coast Air Basin, Annual

#### EMFAC Off-Model Adjustment Factors for Gasoline Light Duty Vehicle to Account for the SAFE Vehicle Rule Applied

| Building Construction | Tractors/Loaders/Backhoes    | 3 | 7.00 | 97  | 0.37 |
|-----------------------|------------------------------|---|------|-----|------|
| Building Construction | Tractors/Loaders/Backhoes    | 2 | 8.00 | 120 | 0.37 |
| Building Construction | Welders                      | 1 | 8.00 | 46  | 0.45 |
| Apron Paving          | Graders                      | 1 | 8.00 | 200 | 0.41 |
| Apron Paving          | Other Construction Equipment | 1 | 8.00 | 385 | 0.42 |
| Apron Paving          | Pavers                       | 2 | 8.00 | 350 | 0.42 |
| Apron Paving          | Paving Equipment             | 2 | 8.00 | 132 | 0.36 |
| Apron Paving          | Rollers                      | 2 | 8.00 | 120 | 0.38 |
| MHE Installation      | Aerial Lifts                 | 3 | 8.00 | 75  | 0.31 |
| MHE Installation      | Cranes                       | 0 | 7.00 | 231 | 0.29 |
| MHE Installation      | Forklifts                    | 3 | 8.00 | 50  | 0.20 |
| MHE Installation      | Generator Sets               | 0 | 8.00 | 84  | 0.74 |
| MHE Installation      | Tractors/Loaders/Backhoes    | 1 | 8.00 | 120 | 0.37 |
| MHE Installation      | Welders                      | 2 | 8.00 | 10  | 0.45 |

#### **Trips and VMT**

| Phase Name            | Offroad Equipment<br>Count | Worker Trip<br>Number | Vendor Trip<br>Number | Hauling Trip<br>Number | Worker Trip<br>Length | Vendor Trip<br>Length | Hauling Trip<br>Length | Worker Vehicle<br>Class | Vendor<br>Vehicle Class | Hauling<br>Vehicle Class |
|-----------------------|----------------------------|-----------------------|-----------------------|------------------------|-----------------------|-----------------------|------------------------|-------------------------|-------------------------|--------------------------|
| Demolition            | 10                         | 20.00                 | 0.00                  | 1,966.00               | 14.70                 | 6.90                  | 20.00                  | LD_Mix                  | HDT_Mix                 | HHDT                     |
| Site Preparation      | 14                         | 35.00                 | 0.00                  | 6,250.00               | 14.70                 | 6.90                  | 20.00                  | LD_Mix                  | HDT_Mix                 | HHDT                     |
| Building Construction | 15                         | 240.00                | 100.00                | 0.00                   | 14.70                 | 6.90                  | 20.00                  | LD_Mix                  | HDT_Mix                 | HHDT                     |
| Apron Paving          | 8                          | 20.00                 | 0.00                  | 0.00                   | 14.70                 | 6.90                  | 20.00                  | LD_Mix                  | HDT_Mix                 | HHDT                     |
| MHE Installation      | 9                          | 240.00                | 100.00                | 0.00                   | 14.70                 | 6.90                  | 20.00                  | LD_Mix                  | HDT_Mix                 | HHDT                     |

# **3.1 Mitigation Measures Construction**

Use Cleaner Engines for Construction Equipment

Water Exposed Area

Reduce Vehicle Speed on Unpaved Roads

CalEEMod Version: CalEEMod.2020.4.0 Page 12 of 42 Date: 1/21/2023 8:01 AM

#### Ontario International Airport South Airport Cargo Center Project - Phase 2 - South Coast Air Basin, Annual

#### EMFAC Off-Model Adjustment Factors for Gasoline Light Duty Vehicle to Account for the SAFE Vehicle Rule Applied

# 3.2 **Demolition - 2025**

#### **Unmitigated Construction On-Site**

|               | ROG    | NOx    | CO     | SO2             | Fugitive<br>PM10 | Exhaust<br>PM10 | PM10<br>Total | Fugitive<br>PM2.5 | Exhaust<br>PM2.5 | PM2.5<br>Total | Bio- CO2 | NBio- CO2 | Total CO2 | CH4    | N2O    | CO2e     |
|---------------|--------|--------|--------|-----------------|------------------|-----------------|---------------|-------------------|------------------|----------------|----------|-----------|-----------|--------|--------|----------|
| Category      |        |        |        |                 | ton              | s/yr            |               |                   |                  |                |          |           | MT        | /yr    |        |          |
| Fugitive Dust |        |        |        |                 | 0.1908           | 0.0000          | 0.1908        | 0.0289            | 0.0000           | 0.0289         | 0.0000   | 0.0000    | 0.0000    | 0.0000 | 0.0000 | 0.0000   |
| Off-Road      | 0.1707 | 1.4744 | 1.3977 | 4.6400e-<br>003 |                  | 0.0603          | 0.0603        | <br>              | 0.0555           | 0.0555         | 0.0000   | 407.8202  | 407.8202  | 0.1319 | 0.0000 | 411.1176 |
| Total         | 0.1707 | 1.4744 | 1.3977 | 4.6400e-<br>003 | 0.1908           | 0.0603          | 0.2510        | 0.0289            | 0.0555           | 0.0843         | 0.0000   | 407.8202  | 407.8202  | 0.1319 | 0.0000 | 411.1176 |

|          | ROG             | NOx             | СО     | SO2             | Fugitive<br>PM10 | Exhaust<br>PM10 | PM10<br>Total   | Fugitive<br>PM2.5 | Exhaust<br>PM2.5 | PM2.5<br>Total  | Bio- CO2 | NBio- CO2 | Total CO2 | CH4             | N2O             | CO2e    |
|----------|-----------------|-----------------|--------|-----------------|------------------|-----------------|-----------------|-------------------|------------------|-----------------|----------|-----------|-----------|-----------------|-----------------|---------|
| Category |                 |                 |        |                 | ton              | s/yr            |                 |                   |                  |                 |          |           | МТ        | /yr             |                 |         |
| Hauling  | 1.7800e-<br>003 | 0.1140          | 0.0314 | 4.9000e-<br>004 | 0.0152           | 7.7000e-<br>004 | 0.0159          | 4.1600e-<br>003   | 7.3000e-<br>004  | 4.9000e-<br>003 | 0.0000   | 49.1858   | 49.1858   | 3.1400e-<br>003 | 7.8300e-<br>003 | 51.5973 |
| Vendor   | 0.0000          | 0.0000          | 0.0000 | 0.0000          | 0.0000           | 0.0000          | 0.0000          | 0.0000            | 0.0000           | 0.0000          | 0.0000   | 0.0000    | 0.0000    | 0.0000          | 0.0000          | 0.0000  |
| Worker   | 2.1200e-<br>003 | 1.5000e-<br>003 | 0.0222 | 7.0000e-<br>005 | 8.5600e-<br>003  | 5.0000e-<br>005 | 8.6000e-<br>003 | 2.2700e-<br>003   | 4.0000e-<br>005  | 2.3100e-<br>003 | 0.0000   | 6.4726    | 6.4726    | 1.4000e-<br>004 | 1.5000e-<br>004 | 6.5207  |
| Total    | 3.9000e-<br>003 | 0.1155          | 0.0536 | 5.6000e-<br>004 | 0.0237           | 8.2000e-<br>004 | 0.0245          | 6.4300e-<br>003   | 7.7000e-<br>004  | 7.2100e-<br>003 | 0.0000   | 55.6584   | 55.6584   | 3.2800e-<br>003 | 7.9800e-<br>003 | 58.1180 |

CalEEMod Version: CalEEMod.2020.4.0 Page 13 of 42 Date: 1/21/2023 8:01 AM

#### Ontario International Airport South Airport Cargo Center Project - Phase 2 - South Coast Air Basin, Annual

#### EMFAC Off-Model Adjustment Factors for Gasoline Light Duty Vehicle to Account for the SAFE Vehicle Rule Applied

3.2 Demolition - 2025

<u>Mitigated Construction On-Site</u>

|               | ROG    | NOx    | CO     | SO2             | Fugitive<br>PM10 | Exhaust<br>PM10 | PM10<br>Total   | Fugitive<br>PM2.5 | Exhaust<br>PM2.5 | PM2.5<br>Total  | Bio- CO2 | NBio- CO2 | Total CO2 | CH4    | N2O    | CO2e     |
|---------------|--------|--------|--------|-----------------|------------------|-----------------|-----------------|-------------------|------------------|-----------------|----------|-----------|-----------|--------|--------|----------|
| Category      |        |        |        |                 | ton              | s/yr            |                 |                   |                  |                 |          |           | MT        | /yr    |        |          |
| Fugitive Dust |        |        |        |                 | 0.0744           | 0.0000          | 0.0744          | 0.0113            | 0.0000           | 0.0113          | 0.0000   | 0.0000    | 0.0000    | 0.0000 | 0.0000 | 0.0000   |
| Off-Road      | 0.0570 | 0.2469 | 2.2277 | 4.6400e-<br>003 |                  | 7.6000e-<br>003 | 7.6000e-<br>003 |                   | 7.6000e-<br>003  | 7.6000e-<br>003 | 0.0000   | 407.8197  | 407.8197  | 0.1319 | 0.0000 | 411.1171 |
| Total         | 0.0570 | 0.2469 | 2.2277 | 4.6400e-<br>003 | 0.0744           | 7.6000e-<br>003 | 0.0820          | 0.0113            | 7.6000e-<br>003  | 0.0189          | 0.0000   | 407.8197  | 407.8197  | 0.1319 | 0.0000 | 411.1171 |

|          | ROG  | NOx             | CO     | SO2             | Fugitive<br>PM10 | Exhaust<br>PM10 | PM10<br>Total   | Fugitive<br>PM2.5 | Exhaust<br>PM2.5 | PM2.5<br>Total  | Bio- CO2 | NBio- CO2 | Total CO2 | CH4             | N2O             | CO2e    |
|----------|--|-----------------|--------|-----------------|------------------|-----------------|-----------------|-------------------|------------------|-----------------|----------|-----------|-----------|-----------------|-----------------|---------|
| Category | tons/yr MT/yr  1 7800e- 1 0 1140 1 0 0314 1 4 9000e- 1 0 0152 1 7 7000e- 1 0 0159 1 4 1600e- 1 7 3000e- 1 4 9000e- 1 0 0000 1 49 1858 1 49 1858 1 3 1400e- |                 |        |                 |                  |                 |                 |                   |                  |                 |          |           | /yr       |                 |                 |         |
| Hauling  | 1.7800e-<br>003  | 0.1140          | 0.0314 | 4.9000e-<br>004 | 0.0152           | 7.7000e-<br>004 | 0.0159          | 4.1600e-<br>003   | 7.3000e-<br>004  | 4.9000e-<br>003 | 0.0000   | 49.1858   | 49.1858   | 3.1400e-<br>003 | 7.8300e-<br>003 | 51.5973 |
| Vendor   | 0.0000   | 0.0000          | 0.0000 | 0.0000          | 0.0000           | 0.0000          | 0.0000          | 0.0000            | 0.0000           | 0.0000          | 0.0000   | 0.0000    | 0.0000    | 0.0000          | 0.0000          | 0.0000  |
| Worker   | 2.1200e-<br>003  | 1.5000e-<br>003 | 0.0222 | 7.0000e-<br>005 | 8.5600e-<br>003  | 5.0000e-<br>005 | 8.6000e-<br>003 | 2.2700e-<br>003   | 4.0000e-<br>005  | 2.3100e-<br>003 | 0.0000   | 6.4726    | 6.4726    | 1.4000e-<br>004 | 1.5000e-<br>004 | 6.5207  |
| Total    | 3.9000e-<br>003  | 0.1155          | 0.0536 | 5.6000e-<br>004 | 0.0237           | 8.2000e-<br>004 | 0.0245          | 6.4300e-<br>003   | 7.7000e-<br>004  | 7.2100e-<br>003 | 0.0000   | 55.6584   | 55.6584   | 3.2800e-<br>003 | 7.9800e-<br>003 | 58.1180 |

CalEEMod Version: CalEEMod.2020.4.0 Page 14 of 42 Date: 1/21/2023 8:01 AM

#### Ontario International Airport South Airport Cargo Center Project - Phase 2 - South Coast Air Basin, Annual

#### EMFAC Off-Model Adjustment Factors for Gasoline Light Duty Vehicle to Account for the SAFE Vehicle Rule Applied

# 3.2 Demolition - 2026

#### **Unmitigated Construction On-Site**

|               | ROG    | NOx     | CO     | SO2             | Fugitive<br>PM10 | Exhaust<br>PM10 | PM10<br>Total   | Fugitive<br>PM2.5 | Exhaust<br>PM2.5 | PM2.5<br>Total  | Bio- CO2 | NBio- CO2 | Total CO2 | CH4    | N2O    | CO2e    |
|---------------|--------|---------|--------|-----------------|------------------|-----------------|-----------------|-------------------|------------------|-----------------|----------|-----------|-----------|--------|--------|---------|
| Category      |        | tons/yr |        |                 |                  |                 |                 |                   |                  |                 |          |           | MT        | /yr    |        |         |
| Fugitive Dust |        |         |        |                 | 0.0220           | 0.0000          | 0.0220          | 3.3300e-<br>003   | 0.0000           | 3.3300e-<br>003 | 0.0000   | 0.0000    | 0.0000    | 0.0000 | 0.0000 | 0.0000  |
| Off-Road      | 0.0197 | 0.1701  | 0.1613 | 5.4000e-<br>004 |                  | 6.9600e-<br>003 | 6.9600e-<br>003 | <br>              | 6.4000e-<br>003  | 6.4000e-<br>003 | 0.0000   | 47.0562   | 47.0562   | 0.0152 | 0.0000 | 47.4367 |
| Total         | 0.0197 | 0.1701  | 0.1613 | 5.4000e-<br>004 | 0.0220           | 6.9600e-<br>003 | 0.0290          | 3.3300e-<br>003   | 6.4000e-<br>003  | 9.7300e-<br>003 | 0.0000   | 47.0562   | 47.0562   | 0.0152 | 0.0000 | 47.4367 |

|          | ROG             | NOx             | СО              | SO2             | Fugitive<br>PM10 | Exhaust<br>PM10 | PM10<br>Total   | Fugitive<br>PM2.5 | Exhaust<br>PM2.5 | PM2.5<br>Total  | Bio- CO2 | NBio- CO2 | Total CO2 | CH4             | N2O             | CO2e   |
|----------|-----------------|-----------------|-----------------|-----------------|------------------|-----------------|-----------------|-------------------|------------------|-----------------|----------|-----------|-----------|-----------------|-----------------|--------|
| Category |                 |                 |                 |                 | ton              | s/yr            |                 |                   |                  |                 |          |           | МТ        | /yr             |                 |        |
| Hauling  | 2.0000e-<br>004 | 0.0130          | 3.6500e-<br>003 | 6.0000e-<br>005 | 1.7500e-<br>003  | 9.0000e-<br>005 | 1.8400e-<br>003 | 4.8000e-<br>004   | 8.0000e-<br>005  | 5.6000e-<br>004 | 0.0000   | 5.5685    | 5.5685    | 3.6000e-<br>004 | 8.9000e-<br>004 | 5.8418 |
| Vendor   | 0.0000          | 0.0000          | 0.0000          | 0.0000          | 0.0000           | 0.0000          | 0.0000          | 0.0000            | 0.0000           | 0.0000          | 0.0000   | 0.0000    | 0.0000    | 0.0000          | 0.0000          | 0.0000 |
| Worker   | 2.3000e-<br>004 | 1.6000e-<br>004 | 2.4100e-<br>003 | 1.0000e-<br>005 | 9.9000e-<br>004  | 0.0000          | 9.9000e-<br>004 | 2.6000e-<br>004   | 0.0000           | 2.7000e-<br>004 | 0.0000   | 0.7299    | 0.7299    | 1.0000e-<br>005 | 2.0000e-<br>005 | 0.7351 |
| Total    | 4.3000e-<br>004 | 0.0132          | 6.0600e-<br>003 | 7.0000e-<br>005 | 2.7400e-<br>003  | 9.0000e-<br>005 | 2.8300e-<br>003 | 7.4000e-<br>004   | 8.0000e-<br>005  | 8.3000e-<br>004 | 0.0000   | 6.2984    | 6.2984    | 3.7000e-<br>004 | 9.1000e-<br>004 | 6.5769 |

CalEEMod Version: CalEEMod.2020.4.0 Page 15 of 42 Date: 1/21/2023 8:01 AM

#### Ontario International Airport South Airport Cargo Center Project - Phase 2 - South Coast Air Basin, Annual

#### EMFAC Off-Model Adjustment Factors for Gasoline Light Duty Vehicle to Account for the SAFE Vehicle Rule Applied

# 3.2 Demolition - 2026 <u>Mitigated Construction On-Site</u>

|               | ROG             | NOx    | CO     | SO2             | Fugitive<br>PM10 | Exhaust<br>PM10 | PM10<br>Total   | Fugitive<br>PM2.5 | Exhaust<br>PM2.5 | PM2.5<br>Total  | Bio- CO2 | NBio- CO2 | Total CO2 | CH4    | N2O    | CO2e    |
|---------------|-----------------|--------|--------|-----------------|------------------|-----------------|-----------------|-------------------|------------------|-----------------|----------|-----------|-----------|--------|--------|---------|
| Category      |                 |        |        |                 | ton              | s/yr            |                 |                   |                  |                 |          |           | MT        | /yr    |        |         |
| Fugitive Dust | i<br>i<br>i     |        |        |                 | 8.5800e-<br>003  | 0.0000          | 8.5800e-<br>003 | 1.3000e-<br>003   | 0.0000           | 1.3000e-<br>003 | 0.0000   | 0.0000    | 0.0000    | 0.0000 | 0.0000 | 0.0000  |
| Off-Road      | 6.5700e-<br>003 | 0.0285 | 0.2570 | 5.4000e-<br>004 |                  | 8.8000e-<br>004 | 8.8000e-<br>004 | <br>              | 8.8000e-<br>004  | 8.8000e-<br>004 | 0.0000   | 47.0561   | 47.0561   | 0.0152 | 0.0000 | 47.4366 |
| Total         | 6.5700e-<br>003 | 0.0285 | 0.2570 | 5.4000e-<br>004 | 8.5800e-<br>003  | 8.8000e-<br>004 | 9.4600e-<br>003 | 1.3000e-<br>003   | 8.8000e-<br>004  | 2.1800e-<br>003 | 0.0000   | 47.0561   | 47.0561   | 0.0152 | 0.0000 | 47.4366 |

|          | ROG             | NOx             | СО              | SO2             | Fugitive<br>PM10 | Exhaust<br>PM10 | PM10<br>Total   | Fugitive<br>PM2.5 | Exhaust<br>PM2.5 | PM2.5<br>Total  | Bio- CO2 | NBio- CO2 | Total CO2 | CH4             | N2O             | CO2e   |
|----------|-----------------|-----------------|-----------------|-----------------|------------------|-----------------|-----------------|-------------------|------------------|-----------------|----------|-----------|-----------|-----------------|-----------------|--------|
| Category |                 |                 |                 |                 |                  |                 |                 |                   |                  |                 |          |           |           |                 |                 |        |
| Hauling  | 2.0000e-<br>004 | 0.0130          | 3.6500e-<br>003 | 6.0000e-<br>005 | 1.7500e-<br>003  | 9.0000e-<br>005 | 1.8400e-<br>003 | 4.8000e-<br>004   | 8.0000e-<br>005  | 5.6000e-<br>004 | 0.0000   | 5.5685    | 5.5685    | 3.6000e-<br>004 | 8.9000e-<br>004 | 5.8418 |
| Vendor   | 0.0000          | 0.0000          | 0.0000          | 0.0000          | 0.0000           | 0.0000          | 0.0000          | 0.0000            | 0.0000           | 0.0000          | 0.0000   | 0.0000    | 0.0000    | 0.0000          | 0.0000          | 0.0000 |
| Worker   | 2.3000e-<br>004 | 1.6000e-<br>004 | 2.4100e-<br>003 | 1.0000e-<br>005 | 9.9000e-<br>004  | 0.0000          | 9.9000e-<br>004 | 2.6000e-<br>004   | 0.0000           | 2.7000e-<br>004 | 0.0000   | 0.7299    | 0.7299    | 1.0000e-<br>005 | 2.0000e-<br>005 | 0.7351 |
| Total    | 4.3000e-<br>004 | 0.0132          | 6.0600e-<br>003 | 7.0000e-<br>005 | 2.7400e-<br>003  | 9.0000e-<br>005 | 2.8300e-<br>003 | 7.4000e-<br>004   | 8.0000e-<br>005  | 8.3000e-<br>004 | 0.0000   | 6.2984    | 6.2984    | 3.7000e-<br>004 | 9.1000e-<br>004 | 6.5769 |

CalEEMod Version: CalEEMod.2020.4.0 Page 16 of 42 Date: 1/21/2023 8:01 AM

#### Ontario International Airport South Airport Cargo Center Project - Phase 2 - South Coast Air Basin, Annual

#### EMFAC Off-Model Adjustment Factors for Gasoline Light Duty Vehicle to Account for the SAFE Vehicle Rule Applied

# 3.3 Site Preparation - 2026

#### **Unmitigated Construction On-Site**

|               | ROG    | NOx    | CO     | SO2             | Fugitive<br>PM10 | Exhaust<br>PM10 | PM10<br>Total | Fugitive<br>PM2.5 | Exhaust<br>PM2.5 | PM2.5<br>Total | Bio- CO2 | NBio- CO2 | Total CO2 | CH4    | N2O    | CO2e    |
|---------------|--------|--------|--------|-----------------|------------------|-----------------|---------------|-------------------|------------------|----------------|----------|-----------|-----------|--------|--------|---------|
| Category      |        |        |        |                 | ton              | s/yr            |               |                   |                  |                |          |           | MT        | /yr    |        |         |
| Fugitive Dust |        |        |        |                 | 0.1358           | 0.0000          | 0.1358        | 0.0653            | 0.0000           | 0.0653         | 0.0000   | 0.0000    | 0.0000    | 0.0000 | 0.0000 | 0.0000  |
| Off-Road      | 0.0359 | 0.2886 | 0.2633 | 9.1000e-<br>004 |                  | 0.0119          | 0.0119        |                   | 0.0110           | 0.0110         | 0.0000   | 80.3207   | 80.3207   | 0.0260 | 0.0000 | 80.9702 |
| Total         | 0.0359 | 0.2886 | 0.2633 | 9.1000e-<br>004 | 0.1358           | 0.0119          | 0.1477        | 0.0653            | 0.0110           | 0.0763         | 0.0000   | 80.3207   | 80.3207   | 0.0260 | 0.0000 | 80.9702 |

|          | ROG             | NOx             | СО              | SO2             | Fugitive<br>PM10 | Exhaust<br>PM10 | PM10<br>Total   | Fugitive<br>PM2.5 | Exhaust<br>PM2.5 | PM2.5<br>Total  | Bio- CO2 | NBio- CO2 | Total CO2 | CH4             | N2O             | CO2e    |
|----------|-----------------|-----------------|-----------------|-----------------|------------------|-----------------|-----------------|-------------------|------------------|-----------------|----------|-----------|-----------|-----------------|-----------------|---------|
| Category |                 |                 |                 |                 | ton              | s/yr            |                 |                   |                  |                 |          |           | MT        | /yr             |                 |         |
| Hauling  | 9.7000e-<br>004 | 0.0623          | 0.0175          | 2.6000e-<br>004 | 8.3700e-<br>003  | 4.2000e-<br>004 | 8.7900e-<br>003 | 2.3000e-<br>003   | 4.0000e-<br>004  | 2.7000e-<br>003 | 0.0000   | 26.6505   | 26.6505   | 1.7400e-<br>003 | 4.2400e-<br>003 | 27.9585 |
| Vendor   | 0.0000          | 0.0000          | 0.0000          | 0.0000          | 0.0000           | 0.0000          | 0.0000          | 0.0000            | 0.0000           | 0.0000          | 0.0000   | 0.0000    | 0.0000    | 0.0000          | 0.0000          | 0.0000  |
| Worker   | 8.5000e-<br>004 | 5.8000e-<br>004 | 8.9100e-<br>003 | 3.0000e-<br>005 | 3.6500e-<br>003  | 2.0000e-<br>005 | 3.6700e-<br>003 | 9.7000e-<br>004   | 2.0000e-<br>005  | 9.9000e-<br>004 | 0.0000   | 2.6965    | 2.6965    | 5.0000e-<br>005 | 6.0000e-<br>005 | 2.7158  |
| Total    | 1.8200e-<br>003 | 0.0629          | 0.0264          | 2.9000e-<br>004 | 0.0120           | 4.4000e-<br>004 | 0.0125          | 3.2700e-<br>003   | 4.2000e-<br>004  | 3.6900e-<br>003 | 0.0000   | 29.3470   | 29.3470   | 1.7900e-<br>003 | 4.3000e-<br>003 | 30.6743 |

CalEEMod Version: CalEEMod.2020.4.0 Page 17 of 42 Date: 1/21/2023 8:01 AM

#### Ontario International Airport South Airport Cargo Center Project - Phase 2 - South Coast Air Basin, Annual

#### EMFAC Off-Model Adjustment Factors for Gasoline Light Duty Vehicle to Account for the SAFE Vehicle Rule Applied

# 3.3 Site Preparation - 2026

#### **Mitigated Construction On-Site**

|               | ROG    | NOx    | CO     | SO2             | Fugitive<br>PM10 | Exhaust<br>PM10 | PM10<br>Total   | Fugitive<br>PM2.5 | Exhaust<br>PM2.5 | PM2.5<br>Total  | Bio- CO2 | NBio- CO2 | Total CO2 | CH4    | N2O    | CO2e    |
|---------------|--------|--------|--------|-----------------|------------------|-----------------|-----------------|-------------------|------------------|-----------------|----------|-----------|-----------|--------|--------|---------|
| Category      |        |        |        |                 | ton              | s/yr            |                 |                   |                  |                 |          |           | MT        | /yr    |        |         |
| Fugitive Dust |        |        |        |                 | 0.0530           | 0.0000          | 0.0530          | 0.0255            | 0.0000           | 0.0255          | 0.0000   | 0.0000    | 0.0000    | 0.0000 | 0.0000 | 0.0000  |
| Off-Road      | 0.0112 | 0.0487 | 0.4349 | 9.1000e-<br>004 |                  | 1.5000e-<br>003 | 1.5000e-<br>003 |                   | 1.5000e-<br>003  | 1.5000e-<br>003 | 0.0000   | 80.3206   | 80.3206   | 0.0260 | 0.0000 | 80.9701 |
| Total         | 0.0112 | 0.0487 | 0.4349 | 9.1000e-<br>004 | 0.0530           | 1.5000e-<br>003 | 0.0545          | 0.0255            | 1.5000e-<br>003  | 0.0270          | 0.0000   | 80.3206   | 80.3206   | 0.0260 | 0.0000 | 80.9701 |

|          | ROG             | NOx             | СО              | SO2             | Fugitive<br>PM10 | Exhaust<br>PM10 | PM10<br>Total   | Fugitive<br>PM2.5 | Exhaust<br>PM2.5 | PM2.5<br>Total  | Bio- CO2 | NBio- CO2 | Total CO2 | CH4             | N2O             | CO2e    |
|----------|-----------------|-----------------|-----------------|-----------------|------------------|-----------------|-----------------|-------------------|------------------|-----------------|----------|-----------|-----------|-----------------|-----------------|---------|
| Category |                 |                 |                 |                 | ton              | s/yr            |                 |                   |                  |                 |          |           | МТ        | /уг             |                 |         |
| Hauling  | 9.7000e-<br>004 | 0.0623          | 0.0175          | 2.6000e-<br>004 | 8.3700e-<br>003  | 4.2000e-<br>004 | 8.7900e-<br>003 | 2.3000e-<br>003   | 4.0000e-<br>004  | 2.7000e-<br>003 | 0.0000   | 26.6505   | 26.6505   | 1.7400e-<br>003 | 4.2400e-<br>003 | 27.9585 |
| Vendor   | 0.0000          | 0.0000          | 0.0000          | 0.0000          | 0.0000           | 0.0000          | 0.0000          | 0.0000            | 0.0000           | 0.0000          | 0.0000   | 0.0000    | 0.0000    | 0.0000          | 0.0000          | 0.0000  |
| Worker   | 8.5000e-<br>004 | 5.8000e-<br>004 | 8.9100e-<br>003 | 3.0000e-<br>005 | 3.6500e-<br>003  | 2.0000e-<br>005 | 3.6700e-<br>003 | 9.7000e-<br>004   | 2.0000e-<br>005  | 9.9000e-<br>004 | 0.0000   | 2.6965    | 2.6965    | 5.0000e-<br>005 | 6.0000e-<br>005 | 2.7158  |
| Total    | 1.8200e-<br>003 | 0.0629          | 0.0264          | 2.9000e-<br>004 | 0.0120           | 4.4000e-<br>004 | 0.0125          | 3.2700e-<br>003   | 4.2000e-<br>004  | 3.6900e-<br>003 | 0.0000   | 29.3470   | 29.3470   | 1.7900e-<br>003 | 4.3000e-<br>003 | 30.6743 |

CalEEMod Version: CalEEMod.2020.4.0 Page 18 of 42 Date: 1/21/2023 8:01 AM

#### Ontario International Airport South Airport Cargo Center Project - Phase 2 - South Coast Air Basin, Annual

#### EMFAC Off-Model Adjustment Factors for Gasoline Light Duty Vehicle to Account for the SAFE Vehicle Rule Applied

# 3.3 Site Preparation - 2027

#### **Unmitigated Construction On-Site**

|               | ROG    | NOx    | CO     | SO2             | Fugitive<br>PM10 | Exhaust<br>PM10 | PM10<br>Total | Fugitive<br>PM2.5   | Exhaust<br>PM2.5 | PM2.5<br>Total | Bio- CO2 | NBio- CO2 | Total CO2 | CH4    | N2O    | CO2e     |
|---------------|--------|--------|--------|-----------------|------------------|-----------------|---------------|---------------------|------------------|----------------|----------|-----------|-----------|--------|--------|----------|
| Category      |        |        |        |                 | ton              | s/yr            |               |                     |                  |                |          |           | MT        | /yr    |        |          |
| Fugitive Dust |        |        |        |                 | 0.6417           | 0.0000          | 0.6417        | 0.3434              | 0.0000           | 0.3434         | 0.0000   | 0.0000    | 0.0000    | 0.0000 | 0.0000 | 0.0000   |
| Off-Road      | 0.1945 | 1.5644 | 1.4275 | 4.9600e-<br>003 |                  | 0.0646          | 0.0646        | <br> <br> <br> <br> | 0.0594           | 0.0594         | 0.0000   | 435.4228  | 435.4228  | 0.1408 | 0.0000 | 438.9434 |
| Total         | 0.1945 | 1.5644 | 1.4275 | 4.9600e-<br>003 | 0.6417           | 0.0646          | 0.7062        | 0.3434              | 0.0594           | 0.4028         | 0.0000   | 435.4228  | 435.4228  | 0.1408 | 0.0000 | 438.9434 |

|          | ROG             | NOx             | СО     | SO2             | Fugitive<br>PM10 | Exhaust<br>PM10 | PM10<br>Total | Fugitive<br>PM2.5 | Exhaust<br>PM2.5 | PM2.5<br>Total  | Bio- CO2 | NBio- CO2 | Total CO2 | CH4             | N2O             | CO2e     |
|----------|-----------------|-----------------|--------|-----------------|------------------|-----------------|---------------|-------------------|------------------|-----------------|----------|-----------|-----------|-----------------|-----------------|----------|
| Category |                 |                 |        |                 | ton              | s/yr            |               |                   |                  |                 |          |           | MT        | /yr             |                 |          |
| Hauling  | 5.2000e-<br>003 | 0.3339          | 0.0955 | 1.4100e-<br>003 | 0.0454           | 2.2700e-<br>003 | 0.0477        | 0.0125            | 2.1800e-<br>003  | 0.0146          | 0.0000   | 141.5873  | 141.5873  | 9.4400e-<br>003 | 0.0226          | 148.5432 |
| Vendor   | 0.0000          | 0.0000          | 0.0000 | 0.0000          | 0.0000           | 0.0000          | 0.0000        | 0.0000            | 0.0000           | 0.0000          | 0.0000   | 0.0000    | 0.0000    | 0.0000          | 0.0000          | 0.0000   |
| Worker   | 4.3700e-<br>003 | 2.8800e-<br>003 | 0.0457 | 1.5000e-<br>004 | 0.0198           | 9.0000e-<br>005 | 0.0199        | 5.2500e-<br>003   | 9.0000e-<br>005  | 5.3400e-<br>003 | 0.0000   | 14.3170   | 14.3170   | 2.7000e-<br>004 | 3.1000e-<br>004 | 14.4161  |
| Total    | 9.5700e-<br>003 | 0.3368          | 0.1413 | 1.5600e-<br>003 | 0.0652           | 2.3600e-<br>003 | 0.0675        | 0.0177            | 2.2700e-<br>003  | 0.0200          | 0.0000   | 155.9043  | 155.9043  | 9.7100e-<br>003 | 0.0229          | 162.9593 |

CalEEMod Version: CalEEMod.2020.4.0 Page 19 of 42 Date: 1/21/2023 8:01 AM

#### Ontario International Airport South Airport Cargo Center Project - Phase 2 - South Coast Air Basin, Annual

#### EMFAC Off-Model Adjustment Factors for Gasoline Light Duty Vehicle to Account for the SAFE Vehicle Rule Applied

# 3.3 Site Preparation - 2027

#### **Mitigated Construction On-Site**

|               | ROG    | NOx    | CO     | SO2             | Fugitive<br>PM10 | Exhaust<br>PM10 | PM10<br>Total   | Fugitive<br>PM2.5 | Exhaust<br>PM2.5 | PM2.5<br>Total  | Bio- CO2 | NBio- CO2 | Total CO2 | CH4    | N2O    | CO2e     |
|---------------|--------|--------|--------|-----------------|------------------|-----------------|-----------------|-------------------|------------------|-----------------|----------|-----------|-----------|--------|--------|----------|
| Category      |        |        |        |                 | ton              | s/yr            |                 |                   |                  |                 |          |           | MT        | /yr    |        |          |
| Fugitive Dust |        |        |        |                 | 0.2503           | 0.0000          | 0.2503          | 0.1339            | 0.0000           | 0.1339          | 0.0000   | 0.0000    | 0.0000    | 0.0000 | 0.0000 | 0.0000   |
| Off-Road      | 0.0609 | 0.2640 | 2.3577 | 4.9600e-<br>003 |                  | 8.1200e-<br>003 | 8.1200e-<br>003 |                   | 8.1200e-<br>003  | 8.1200e-<br>003 | 0.0000   | 435.4223  | 435.4223  | 0.1408 | 0.0000 | 438.9429 |
| Total         | 0.0609 | 0.2640 | 2.3577 | 4.9600e-<br>003 | 0.2503           | 8.1200e-<br>003 | 0.2584          | 0.1339            | 8.1200e-<br>003  | 0.1420          | 0.0000   | 435.4223  | 435.4223  | 0.1408 | 0.0000 | 438.9429 |

|          | ROG             | NOx             | СО     | SO2             | Fugitive<br>PM10 | Exhaust<br>PM10 | PM10<br>Total | Fugitive<br>PM2.5 | Exhaust<br>PM2.5 | PM2.5<br>Total  | Bio- CO2 | NBio- CO2 | Total CO2 | CH4             | N2O             | CO2e     |
|----------|-----------------|-----------------|--------|-----------------|------------------|-----------------|---------------|-------------------|------------------|-----------------|----------|-----------|-----------|-----------------|-----------------|----------|
| Category |                 |                 |        |                 | ton              | s/yr            |               |                   |                  |                 |          |           | MT        | /yr             |                 |          |
| Hauling  | 5.2000e-<br>003 | 0.3339          | 0.0955 | 1.4100e-<br>003 | 0.0454           | 2.2700e-<br>003 | 0.0477        | 0.0125            | 2.1800e-<br>003  | 0.0146          | 0.0000   | 141.5873  | 141.5873  | 9.4400e-<br>003 | 0.0226          | 148.5432 |
| Vendor   | 0.0000          | 0.0000          | 0.0000 | 0.0000          | 0.0000           | 0.0000          | 0.0000        | 0.0000            | 0.0000           | 0.0000          | 0.0000   | 0.0000    | 0.0000    | 0.0000          | 0.0000          | 0.0000   |
| Worker   | 4.3700e-<br>003 | 2.8800e-<br>003 | 0.0457 | 1.5000e-<br>004 | 0.0198           | 9.0000e-<br>005 | 0.0199        | 5.2500e-<br>003   | 9.0000e-<br>005  | 5.3400e-<br>003 | 0.0000   | 14.3170   | 14.3170   | 2.7000e-<br>004 | 3.1000e-<br>004 | 14.4161  |
| Total    | 9.5700e-<br>003 | 0.3368          | 0.1413 | 1.5600e-<br>003 | 0.0652           | 2.3600e-<br>003 | 0.0675        | 0.0177            | 2.2700e-<br>003  | 0.0200          | 0.0000   | 155.9043  | 155.9043  | 9.7100e-<br>003 | 0.0229          | 162.9593 |

CalEEMod Version: CalEEMod.2020.4.0 Page 20 of 42 Date: 1/21/2023 8:01 AM

#### Ontario International Airport South Airport Cargo Center Project - Phase 2 - South Coast Air Basin, Annual

#### EMFAC Off-Model Adjustment Factors for Gasoline Light Duty Vehicle to Account for the SAFE Vehicle Rule Applied

# 3.4 Building Construction - 2027 <u>Unmitigated Construction On-Site</u>

|          | ROG    | NOx    | CO     | SO2             | Fugitive<br>PM10 | Exhaust<br>PM10 | PM10<br>Total | Fugitive<br>PM2.5 | Exhaust<br>PM2.5 | PM2.5<br>Total | Bio- CO2 | NBio- CO2 | Total CO2 | CH4    | N2O    | CO2e     |
|----------|--------|--------|--------|-----------------|------------------|-----------------|---------------|-------------------|------------------|----------------|----------|-----------|-----------|--------|--------|----------|
| Category |        |        |        |                 | ton              | s/yr            |               |                   |                  |                |          |           | МТ        | /yr    |        |          |
| Off-Road | 0.1221 | 1.1496 | 1.5155 | 3.1900e-<br>003 |                  | 0.0408          | 0.0408        |                   | 0.0384           | 0.0384         | 0.0000   | 276.2425  | 276.2425  | 0.0575 | 0.0000 | 277.6794 |
| Total    | 0.1221 | 1.1496 | 1.5155 | 3.1900e-<br>003 |                  | 0.0408          | 0.0408        |                   | 0.0384           | 0.0384         | 0.0000   | 276.2425  | 276.2425  | 0.0575 | 0.0000 | 277.6794 |

|          | ROG             | NOx    | СО     | SO2             | Fugitive<br>PM10 | Exhaust<br>PM10 | PM10<br>Total | Fugitive<br>PM2.5 | Exhaust<br>PM2.5 | PM2.5<br>Total | Bio- CO2 | NBio- CO2 | Total CO2 | CH4             | N2O             | CO2e     |
|----------|-----------------|--------|--------|-----------------|------------------|-----------------|---------------|-------------------|------------------|----------------|----------|-----------|-----------|-----------------|-----------------|----------|
| Category |                 |        |        |                 | ton              | s/yr            |               |                   |                  |                |          |           | МТ        | /yr             |                 |          |
| Hauling  | 0.0000          | 0.0000 | 0.0000 | 0.0000          | 0.0000           | 0.0000          | 0.0000        | 0.0000            | 0.0000           | 0.0000         | 0.0000   | 0.0000    | 0.0000    | 0.0000          | 0.0000          | 0.0000   |
| Vendor   | 5.0400e-<br>003 | 0.1987 | 0.0710 | 8.9000e-<br>004 | 0.0331           | 1.0700e-<br>003 | 0.0342        | 9.5500e-<br>003   | 1.0200e-<br>003  | 0.0106         | 0.0000   | 87.2743   | 87.2743   | 3.4700e-<br>003 | 0.0127          | 91.1562  |
| Worker   | 0.0306          | 0.0201 | 0.3197 | 1.0400e-<br>003 | 0.1382           | 6.5000e-<br>004 | 0.1389        | 0.0367            | 6.0000e-<br>004  | 0.0373         | 0.0000   | 100.0800  | 100.0800  | 1.9000e-<br>003 | 2.1700e-<br>003 | 100.7730 |
| Total    | 0.0356          | 0.2188 | 0.3907 | 1.9300e-<br>003 | 0.1713           | 1.7200e-<br>003 | 0.1731        | 0.0463            | 1.6200e-<br>003  | 0.0479         | 0.0000   | 187.3543  | 187.3543  | 5.3700e-<br>003 | 0.0149          | 191.9291 |

CalEEMod Version: CalEEMod.2020.4.0 Page 21 of 42 Date: 1/21/2023 8:01 AM

#### Ontario International Airport South Airport Cargo Center Project - Phase 2 - South Coast Air Basin, Annual

#### EMFAC Off-Model Adjustment Factors for Gasoline Light Duty Vehicle to Account for the SAFE Vehicle Rule Applied

# 3.4 Building Construction - 2027

#### **Mitigated Construction On-Site**

|          | ROG    | NOx    | CO     | SO2             | Fugitive<br>PM10 | Exhaust<br>PM10 | PM10<br>Total   | Fugitive<br>PM2.5 | Exhaust<br>PM2.5 | PM2.5<br>Total  | Bio- CO2 | NBio- CO2 | Total CO2 | CH4    | N2O    | CO2e     |
|----------|--------|--------|--------|-----------------|------------------|-----------------|-----------------|-------------------|------------------|-----------------|----------|-----------|-----------|--------|--------|----------|
| Category |        |        |        |                 | ton              | s/yr            |                 |                   |                  |                 |          |           | MT        | /yr    |        |          |
| Off-Road | 0.0371 | 0.2036 | 1.8571 | 3.1900e-<br>003 |                  | 4.8000e-<br>003 | 4.8000e-<br>003 |                   | 4.8000e-<br>003  | 4.8000e-<br>003 | 0.0000   | 276.2422  | 276.2422  | 0.0575 | 0.0000 | 277.6791 |
| Total    | 0.0371 | 0.2036 | 1.8571 | 3.1900e-<br>003 |                  | 4.8000e-<br>003 | 4.8000e-<br>003 |                   | 4.8000e-<br>003  | 4.8000e-<br>003 | 0.0000   | 276.2422  | 276.2422  | 0.0575 | 0.0000 | 277.6791 |

|          | ROG             | NOx    | СО     | SO2             | Fugitive<br>PM10 | Exhaust<br>PM10 | PM10<br>Total | Fugitive<br>PM2.5 | Exhaust<br>PM2.5 | PM2.5<br>Total | Bio- CO2 | NBio- CO2 | Total CO2 | CH4             | N2O             | CO2e     |
|----------|-----------------|--------|--------|-----------------|------------------|-----------------|---------------|-------------------|------------------|----------------|----------|-----------|-----------|-----------------|-----------------|----------|
| Category |                 |        |        |                 | ton              | s/yr            |               |                   |                  |                |          |           | МТ        | /yr             |                 |          |
| Hauling  | 0.0000          | 0.0000 | 0.0000 | 0.0000          | 0.0000           | 0.0000          | 0.0000        | 0.0000            | 0.0000           | 0.0000         | 0.0000   | 0.0000    | 0.0000    | 0.0000          | 0.0000          | 0.0000   |
| Vendor   | 5.0400e-<br>003 | 0.1987 | 0.0710 | 8.9000e-<br>004 | 0.0331           | 1.0700e-<br>003 | 0.0342        | 9.5500e-<br>003   | 1.0200e-<br>003  | 0.0106         | 0.0000   | 87.2743   | 87.2743   | 3.4700e-<br>003 | 0.0127          | 91.1562  |
| Worker   | 0.0306          | 0.0201 | 0.3197 | 1.0400e-<br>003 | 0.1382           | 6.5000e-<br>004 | 0.1389        | 0.0367            | 6.0000e-<br>004  | 0.0373         | 0.0000   | 100.0800  | 100.0800  | 1.9000e-<br>003 | 2.1700e-<br>003 | 100.7730 |
| Total    | 0.0356          | 0.2188 | 0.3907 | 1.9300e-<br>003 | 0.1713           | 1.7200e-<br>003 | 0.1731        | 0.0463            | 1.6200e-<br>003  | 0.0479         | 0.0000   | 187.3543  | 187.3543  | 5.3700e-<br>003 | 0.0149          | 191.9291 |

CalEEMod Version: CalEEMod.2020.4.0 Page 22 of 42 Date: 1/21/2023 8:01 AM

#### Ontario International Airport South Airport Cargo Center Project - Phase 2 - South Coast Air Basin, Annual

#### EMFAC Off-Model Adjustment Factors for Gasoline Light Duty Vehicle to Account for the SAFE Vehicle Rule Applied

# 3.4 Building Construction - 2028

**Unmitigated Construction On-Site** 

|          | ROG    | NOx    | CO     | SO2             | Fugitive<br>PM10 | Exhaust<br>PM10 | PM10<br>Total | Fugitive<br>PM2.5 | Exhaust<br>PM2.5 | PM2.5<br>Total | Bio- CO2 | NBio- CO2 | Total CO2 | CH4    | N2O    | CO2e     |
|----------|--------|--------|--------|-----------------|------------------|-----------------|---------------|-------------------|------------------|----------------|----------|-----------|-----------|--------|--------|----------|
| Category |        |        |        |                 | ton              | s/yr            |               |                   |                  |                |          |           | MT        | /yr    |        |          |
| Off-Road | 0.1848 | 1.7408 | 2.2948 | 4.8300e-<br>003 |                  | 0.0617          | 0.0617        | <br>              | 0.0581           | 0.0581         | 0.0000   | 418.3101  | 418.3101  | 0.0870 | 0.0000 | 420.4860 |
| Total    | 0.1848 | 1.7408 | 2.2948 | 4.8300e-<br>003 |                  | 0.0617          | 0.0617        |                   | 0.0581           | 0.0581         | 0.0000   | 418.3101  | 418.3101  | 0.0870 | 0.0000 | 420.4860 |

|          | ROG             | NOx    | СО     | SO2             | Fugitive<br>PM10 | Exhaust<br>PM10 | PM10<br>Total | Fugitive<br>PM2.5 | Exhaust<br>PM2.5 | PM2.5<br>Total | Bio- CO2 | NBio- CO2 | Total CO2 | CH4             | N2O             | CO2e     |
|----------|-----------------|--------|--------|-----------------|------------------|-----------------|---------------|-------------------|------------------|----------------|----------|-----------|-----------|-----------------|-----------------|----------|
| Category |                 |        |        |                 | ton              | s/yr            |               |                   |                  |                |          |           | МТ        | /уг             |                 |          |
| Hauling  | 0.0000          | 0.0000 | 0.0000 | 0.0000          | 0.0000           | 0.0000          | 0.0000        | 0.0000            | 0.0000           | 0.0000         | 0.0000   | 0.0000    | 0.0000    | 0.0000          | 0.0000          | 0.0000   |
| Vendor   | 7.5000e-<br>003 | 0.2989 | 0.1067 | 1.3200e-<br>003 | 0.0501           | 1.6100e-<br>003 | 0.0517        | 0.0145            | 1.5400e-<br>003  | 0.0160         | 0.0000   | 129.6297  | 129.6297  | 5.2600e-<br>003 | 0.0189          | 135.4033 |
| Worker   | 0.0438          | 0.0281 | 0.4616 | 1.5400e-<br>003 | 0.2093           | 9.2000e-<br>004 | 0.2103        | 0.0556            | 8.4000e-<br>004  | 0.0564         | 0.0000   | 148.7803  | 148.7803  | 2.6400e-<br>003 | 3.1300e-<br>003 | 149.7805 |
| Total    | 0.0513          | 0.3270 | 0.5683 | 2.8600e-<br>003 | 0.2595           | 2.5300e-<br>003 | 0.2620        | 0.0701            | 2.3800e-<br>003  | 0.0725         | 0.0000   | 278.4099  | 278.4099  | 7.9000e-<br>003 | 0.0221          | 285.1838 |

CalEEMod Version: CalEEMod.2020.4.0 Page 23 of 42 Date: 1/21/2023 8:01 AM

#### Ontario International Airport South Airport Cargo Center Project - Phase 2 - South Coast Air Basin, Annual

#### EMFAC Off-Model Adjustment Factors for Gasoline Light Duty Vehicle to Account for the SAFE Vehicle Rule Applied

# 3.4 Building Construction - 2028

#### **Mitigated Construction On-Site**

|          | ROG    | NOx    | CO     | SO2             | Fugitive<br>PM10 | Exhaust<br>PM10 | PM10<br>Total   | Fugitive<br>PM2.5 | Exhaust<br>PM2.5 | PM2.5<br>Total  | Bio- CO2 | NBio- CO2 | Total CO2 | CH4    | N2O    | CO2e     |
|----------|--------|--------|--------|-----------------|------------------|-----------------|-----------------|-------------------|------------------|-----------------|----------|-----------|-----------|--------|--------|----------|
| Category |        |        |        |                 | ton              | s/yr            |                 |                   |                  |                 |          |           | MT        | /yr    |        |          |
| Off-Road | 0.0562 | 0.3083 | 2.8122 | 4.8300e-<br>003 |                  | 7.2600e-<br>003 | 7.2600e-<br>003 |                   | 7.2600e-<br>003  | 7.2600e-<br>003 | 0.0000   | 418.3096  | 418.3096  | 0.0870 | 0.0000 | 420.4855 |
| Total    | 0.0562 | 0.3083 | 2.8122 | 4.8300e-<br>003 |                  | 7.2600e-<br>003 | 7.2600e-<br>003 |                   | 7.2600e-<br>003  | 7.2600e-<br>003 | 0.0000   | 418.3096  | 418.3096  | 0.0870 | 0.0000 | 420.4855 |

|          | ROG             | NOx    | СО     | SO2             | Fugitive<br>PM10 | Exhaust<br>PM10 | PM10<br>Total | Fugitive<br>PM2.5 | Exhaust<br>PM2.5 | PM2.5<br>Total | Bio- CO2 | NBio- CO2 | Total CO2 | CH4             | N2O             | CO2e     |
|----------|-----------------|--------|--------|-----------------|------------------|-----------------|---------------|-------------------|------------------|----------------|----------|-----------|-----------|-----------------|-----------------|----------|
| Category |                 |        |        |                 | ton              | s/yr            |               |                   |                  |                |          |           | MT        | /yr             |                 |          |
| Hauling  | 0.0000          | 0.0000 | 0.0000 | 0.0000          | 0.0000           | 0.0000          | 0.0000        | 0.0000            | 0.0000           | 0.0000         | 0.0000   | 0.0000    | 0.0000    | 0.0000          | 0.0000          | 0.0000   |
| Vendor   | 7.5000e-<br>003 | 0.2989 | 0.1067 | 1.3200e-<br>003 | 0.0501           | 1.6100e-<br>003 | 0.0517        | 0.0145            | 1.5400e-<br>003  | 0.0160         | 0.0000   | 129.6297  | 129.6297  | 5.2600e-<br>003 | 0.0189          | 135.4033 |
| Worker   | 0.0438          | 0.0281 | 0.4616 | 1.5400e-<br>003 | 0.2093           | 9.2000e-<br>004 | 0.2103        | 0.0556            | 8.4000e-<br>004  | 0.0564         | 0.0000   | 148.7803  | 148.7803  | 2.6400e-<br>003 | 3.1300e-<br>003 | 149.7805 |
| Total    | 0.0513          | 0.3270 | 0.5683 | 2.8600e-<br>003 | 0.2595           | 2.5300e-<br>003 | 0.2620        | 0.0701            | 2.3800e-<br>003  | 0.0725         | 0.0000   | 278.4099  | 278.4099  | 7.9000e-<br>003 | 0.0221          | 285.1838 |

CalEEMod Version: CalEEMod.2020.4.0 Page 24 of 42 Date: 1/21/2023 8:01 AM

#### Ontario International Airport South Airport Cargo Center Project - Phase 2 - South Coast Air Basin, Annual

#### EMFAC Off-Model Adjustment Factors for Gasoline Light Duty Vehicle to Account for the SAFE Vehicle Rule Applied

# 3.5 Apron Paving - 2027

# **Unmitigated Construction On-Site**

|          | ROG             | NOx    | CO     | SO2             | Fugitive<br>PM10 | Exhaust<br>PM10 | PM10<br>Total | Fugitive<br>PM2.5 | Exhaust<br>PM2.5 | PM2.5<br>Total | Bio- CO2 | NBio- CO2 | Total CO2 | CH4    | N2O    | CO2e     |
|----------|-----------------|--------|--------|-----------------|------------------|-----------------|---------------|-------------------|------------------|----------------|----------|-----------|-----------|--------|--------|----------|
| Category |                 |        |        |                 | ton              | s/yr            |               |                   |                  |                |          |           | MT        | /yr    |        |          |
| Off-Road | 0.0528          | 0.5215 | 0.5309 | 1.5500e-<br>003 |                  | 0.0208          | 0.0208        |                   | 0.0192           | 0.0192         | 0.0000   | 136.2964  | 136.2964  | 0.0441 | 0.0000 | 137.3985 |
| Paving   | 8.5000e-<br>004 |        |        |                 |                  | 0.0000          | 0.0000        |                   | 0.0000           | 0.0000         | 0.0000   | 0.0000    | 0.0000    | 0.0000 | 0.0000 | 0.0000   |
| Total    | 0.0537          | 0.5215 | 0.5309 | 1.5500e-<br>003 |                  | 0.0208          | 0.0208        |                   | 0.0192           | 0.0192         | 0.0000   | 136.2964  | 136.2964  | 0.0441 | 0.0000 | 137.3985 |

|          | ROG             | NOx             | СО     | SO2             | Fugitive<br>PM10 | Exhaust<br>PM10 | PM10<br>Total   | Fugitive<br>PM2.5 | Exhaust<br>PM2.5 | PM2.5<br>Total  | Bio- CO2 | NBio- CO2 | Total CO2 | CH4             | N2O             | CO2e   |
|----------|-----------------|-----------------|--------|-----------------|------------------|-----------------|-----------------|-------------------|------------------|-----------------|----------|-----------|-----------|-----------------|-----------------|--------|
| Category |                 |                 |        |                 | ton              | s/yr            |                 |                   |                  |                 |          |           | МТ        | /yr             |                 |        |
| Hauling  | 0.0000          | 0.0000          | 0.0000 | 0.0000          | 0.0000           | 0.0000          | 0.0000          | 0.0000            | 0.0000           | 0.0000          | 0.0000   | 0.0000    | 0.0000    | 0.0000          | 0.0000          | 0.0000 |
| Vendor   | 0.0000          | 0.0000          | 0.0000 | 0.0000          | 0.0000           | 0.0000          | 0.0000          | 0.0000            | 0.0000           | 0.0000          | 0.0000   | 0.0000    | 0.0000    | 0.0000          | 0.0000          | 0.0000 |
| Worker   | 1.2100e-<br>003 | 8.0000e-<br>004 | 0.0127 | 4.0000e-<br>005 | 5.4900e-<br>003  | 3.0000e-<br>005 | 5.5100e-<br>003 | 1.4600e-<br>003   | 2.0000e-<br>005  | 1.4800e-<br>003 | 0.0000   | 3.9714    | 3.9714    | 8.0000e-<br>005 | 9.0000e-<br>005 | 3.9989 |
| Total    | 1.2100e-<br>003 | 8.0000e-<br>004 | 0.0127 | 4.0000e-<br>005 | 5.4900e-<br>003  | 3.0000e-<br>005 | 5.5100e-<br>003 | 1.4600e-<br>003   | 2.0000e-<br>005  | 1.4800e-<br>003 | 0.0000   | 3.9714    | 3.9714    | 8.0000e-<br>005 | 9.0000e-<br>005 | 3.9989 |

CalEEMod Version: CalEEMod.2020.4.0 Page 25 of 42 Date: 1/21/2023 8:01 AM

#### Ontario International Airport South Airport Cargo Center Project - Phase 2 - South Coast Air Basin, Annual

#### EMFAC Off-Model Adjustment Factors for Gasoline Light Duty Vehicle to Account for the SAFE Vehicle Rule Applied

# 3.5 Apron Paving - 2027 <u>Mitigated Construction On-Site</u>

|          | ROG             | NOx    | CO     | SO2             | Fugitive<br>PM10 | Exhaust<br>PM10 | PM10<br>Total   | Fugitive<br>PM2.5 | Exhaust<br>PM2.5 | PM2.5<br>Total  | Bio- CO2 | NBio- CO2 | Total CO2 | CH4    | N2O    | CO2e     |
|----------|-----------------|--------|--------|-----------------|------------------|-----------------|-----------------|-------------------|------------------|-----------------|----------|-----------|-----------|--------|--------|----------|
| Category |                 |        |        |                 | ton              | s/yr            |                 |                   |                  |                 |          |           | MT        | /yr    |        |          |
| Off-Road | 0.0192          | 0.0830 | 0.8254 | 1.5500e-<br>003 |                  | 2.5500e-<br>003 | 2.5500e-<br>003 |                   | 2.5500e-<br>003  | 2.5500e-<br>003 | 0.0000   | 136.2963  | 136.2963  | 0.0441 | 0.0000 | 137.3983 |
| Paving   | 8.5000e-<br>004 |        |        |                 |                  | 0.0000          | 0.0000          |                   | 0.0000           | 0.0000          | 0.0000   | 0.0000    | 0.0000    | 0.0000 | 0.0000 | 0.0000   |
| Total    | 0.0200          | 0.0830 | 0.8254 | 1.5500e-<br>003 |                  | 2.5500e-<br>003 | 2.5500e-<br>003 |                   | 2.5500e-<br>003  | 2.5500e-<br>003 | 0.0000   | 136.2963  | 136.2963  | 0.0441 | 0.0000 | 137.3983 |

|          | ROG             | NOx             | СО     | SO2             | Fugitive<br>PM10 | Exhaust<br>PM10 | PM10<br>Total   | Fugitive<br>PM2.5 | Exhaust<br>PM2.5 | PM2.5<br>Total  | Bio- CO2 | NBio- CO2 | Total CO2 | CH4             | N2O             | CO2e   |
|----------|-----------------|-----------------|--------|-----------------|------------------|-----------------|-----------------|-------------------|------------------|-----------------|----------|-----------|-----------|-----------------|-----------------|--------|
| Category |                 |                 |        |                 | ton              | s/yr            |                 |                   |                  |                 |          |           | МТ        | /yr             |                 |        |
| Hauling  | 0.0000          | 0.0000          | 0.0000 | 0.0000          | 0.0000           | 0.0000          | 0.0000          | 0.0000            | 0.0000           | 0.0000          | 0.0000   | 0.0000    | 0.0000    | 0.0000          | 0.0000          | 0.0000 |
| Vendor   | 0.0000          | 0.0000          | 0.0000 | 0.0000          | 0.0000           | 0.0000          | 0.0000          | 0.0000            | 0.0000           | 0.0000          | 0.0000   | 0.0000    | 0.0000    | 0.0000          | 0.0000          | 0.0000 |
| Worker   | 1.2100e-<br>003 | 8.0000e-<br>004 | 0.0127 | 4.0000e-<br>005 | 5.4900e-<br>003  | 3.0000e-<br>005 | 5.5100e-<br>003 | 1.4600e-<br>003   | 2.0000e-<br>005  | 1.4800e-<br>003 | 0.0000   | 3.9714    | 3.9714    | 8.0000e-<br>005 | 9.0000e-<br>005 | 3.9989 |
| Total    | 1.2100e-<br>003 | 8.0000e-<br>004 | 0.0127 | 4.0000e-<br>005 | 5.4900e-<br>003  | 3.0000e-<br>005 | 5.5100e-<br>003 | 1.4600e-<br>003   | 2.0000e-<br>005  | 1.4800e-<br>003 | 0.0000   | 3.9714    | 3.9714    | 8.0000e-<br>005 | 9.0000e-<br>005 | 3.9989 |

CalEEMod Version: CalEEMod.2020.4.0 Page 26 of 42 Date: 1/21/2023 8:01 AM

#### Ontario International Airport South Airport Cargo Center Project - Phase 2 - South Coast Air Basin, Annual

#### EMFAC Off-Model Adjustment Factors for Gasoline Light Duty Vehicle to Account for the SAFE Vehicle Rule Applied

# 3.5 Apron Paving - 2028

#### **Unmitigated Construction On-Site**

|          | ROG             | NOx    | CO     | SO2                 | Fugitive<br>PM10 | Exhaust<br>PM10 | PM10<br>Total | Fugitive<br>PM2.5 | Exhaust<br>PM2.5 | PM2.5<br>Total | Bio- CO2 | NBio- CO2 | Total CO2 | CH4    | N2O    | CO2e     |
|----------|-----------------|--------|--------|---------------------|------------------|-----------------|---------------|-------------------|------------------|----------------|----------|-----------|-----------|--------|--------|----------|
| Category |                 |        |        |                     | ton              | s/yr            |               |                   |                  |                |          |           | МТ        | /yr    |        |          |
| Off-Road | 0.1109          | 1.0952 | 1.1149 | 3.2600e-<br>003     |                  | 0.0438          | 0.0438        |                   | 0.0403           | 0.0403         | 0.0000   | 286.2225  | 286.2225  | 0.0926 | 0.0000 | 288.5368 |
| Paving   | 1.7700e-<br>003 |        |        | <br> <br> <br> <br> |                  | 0.0000          | 0.0000        |                   | 0.0000           | 0.0000         | 0.0000   | 0.0000    | 0.0000    | 0.0000 | 0.0000 | 0.0000   |
| Total    | 0.1127          | 1.0952 | 1.1149 | 3.2600e-<br>003     |                  | 0.0438          | 0.0438        |                   | 0.0403           | 0.0403         | 0.0000   | 286.2225  | 286.2225  | 0.0926 | 0.0000 | 288.5368 |

|          | ROG             | NOx             | СО     | SO2             | Fugitive<br>PM10 | Exhaust<br>PM10 | PM10<br>Total | Fugitive<br>PM2.5 | Exhaust<br>PM2.5 | PM2.5<br>Total  | Bio- CO2 | NBio- CO2 | Total CO2 | CH4             | N2O             | CO2e   |
|----------|-----------------|-----------------|--------|-----------------|------------------|-----------------|---------------|-------------------|------------------|-----------------|----------|-----------|-----------|-----------------|-----------------|--------|
| Category |                 |                 |        |                 | ton              | s/yr            |               |                   |                  |                 |          |           | MT        | /yr             |                 |        |
| Hauling  | 0.0000          | 0.0000          | 0.0000 | 0.0000          | 0.0000           | 0.0000          | 0.0000        | 0.0000            | 0.0000           | 0.0000          | 0.0000   | 0.0000    | 0.0000    | 0.0000          | 0.0000          | 0.0000 |
| Vendor   | 0.0000          | 0.0000          | 0.0000 | 0.0000          | 0.0000           | 0.0000          | 0.0000        | 0.0000            | 0.0000           | 0.0000          | 0.0000   | 0.0000    | 0.0000    | 0.0000          | 0.0000          | 0.0000 |
| Worker   | 2.4100e-<br>003 | 1.5500e-<br>003 | 0.0254 | 8.0000e-<br>005 | 0.0115           | 5.0000e-<br>005 | 0.0116        | 3.0600e-<br>003   | 5.0000e-<br>005  | 3.1100e-<br>003 | 0.0000   | 8.1876    | 8.1876    | 1.5000e-<br>004 | 1.7000e-<br>004 | 8.2426 |
| Total    | 2.4100e-<br>003 | 1.5500e-<br>003 | 0.0254 | 8.0000e-<br>005 | 0.0115           | 5.0000e-<br>005 | 0.0116        | 3.0600e-<br>003   | 5.0000e-<br>005  | 3.1100e-<br>003 | 0.0000   | 8.1876    | 8.1876    | 1.5000e-<br>004 | 1.7000e-<br>004 | 8.2426 |

CalEEMod Version: CalEEMod.2020.4.0 Page 27 of 42 Date: 1/21/2023 8:01 AM

#### Ontario International Airport South Airport Cargo Center Project - Phase 2 - South Coast Air Basin, Annual

#### EMFAC Off-Model Adjustment Factors for Gasoline Light Duty Vehicle to Account for the SAFE Vehicle Rule Applied

# 3.5 Apron Paving - 2028 <u>Mitigated Construction On-Site</u>

|          | ROG             | NOx    | CO     | SO2             | Fugitive<br>PM10 | Exhaust<br>PM10 | PM10<br>Total   | Fugitive<br>PM2.5 | Exhaust<br>PM2.5 | PM2.5<br>Total  | Bio- CO2 | NBio- CO2 | Total CO2 | CH4    | N2O    | CO2e     |
|----------|-----------------|--------|--------|-----------------|------------------|-----------------|-----------------|-------------------|------------------|-----------------|----------|-----------|-----------|--------|--------|----------|
| Category |                 |        |        |                 | ton              | s/yr            |                 |                   |                  |                 |          |           | МТ        | /yr    |        |          |
| Off-Road | 0.0402          | 0.1743 | 1.7334 | 3.2600e-<br>003 |                  | 5.3600e-<br>003 | 5.3600e-<br>003 | <br>              | 5.3600e-<br>003  | 5.3600e-<br>003 | 0.0000   | 286.2222  | 286.2222  | 0.0926 | 0.0000 | 288.5364 |
| Paving   | 1.7700e-<br>003 |        |        |                 |                  | 0.0000          | 0.0000          |                   | 0.0000           | 0.0000          | 0.0000   | 0.0000    | 0.0000    | 0.0000 | 0.0000 | 0.0000   |
| Total    | 0.0420          | 0.1743 | 1.7334 | 3.2600e-<br>003 |                  | 5.3600e-<br>003 | 5.3600e-<br>003 |                   | 5.3600e-<br>003  | 5.3600e-<br>003 | 0.0000   | 286.2222  | 286.2222  | 0.0926 | 0.0000 | 288.5364 |

|          | ROG             | NOx             | CO     | SO2             | Fugitive<br>PM10 | Exhaust<br>PM10 | PM10<br>Total | Fugitive<br>PM2.5 | Exhaust<br>PM2.5 | PM2.5<br>Total  | Bio- CO2 | NBio- CO2 | Total CO2 | CH4             | N2O             | CO2e   |
|----------|-----------------|-----------------|--------|-----------------|------------------|-----------------|---------------|-------------------|------------------|-----------------|----------|-----------|-----------|-----------------|-----------------|--------|
| Category |                 |                 |        |                 | ton              | s/yr            |               |                   |                  |                 |          |           | MT        | /уг             |                 |        |
| Hauling  | 0.0000          | 0.0000          | 0.0000 | 0.0000          | 0.0000           | 0.0000          | 0.0000        | 0.0000            | 0.0000           | 0.0000          | 0.0000   | 0.0000    | 0.0000    | 0.0000          | 0.0000          | 0.0000 |
| Vendor   | 0.0000          | 0.0000          | 0.0000 | 0.0000          | 0.0000           | 0.0000          | 0.0000        | 0.0000            | 0.0000           | 0.0000          | 0.0000   | 0.0000    | 0.0000    | 0.0000          | 0.0000          | 0.0000 |
| Worker   | 2.4100e-<br>003 | 1.5500e-<br>003 | 0.0254 | 8.0000e-<br>005 | 0.0115           | 5.0000e-<br>005 | 0.0116        | 3.0600e-<br>003   | 5.0000e-<br>005  | 3.1100e-<br>003 | 0.0000   | 8.1876    | 8.1876    | 1.5000e-<br>004 | 1.7000e-<br>004 | 8.2426 |
| Total    | 2.4100e-<br>003 | 1.5500e-<br>003 | 0.0254 | 8.0000e-<br>005 | 0.0115           | 5.0000e-<br>005 | 0.0116        | 3.0600e-<br>003   | 5.0000e-<br>005  | 3.1100e-<br>003 | 0.0000   | 8.1876    | 8.1876    | 1.5000e-<br>004 | 1.7000e-<br>004 | 8.2426 |

CalEEMod Version: CalEEMod.2020.4.0 Page 28 of 42 Date: 1/21/2023 8:01 AM

#### Ontario International Airport South Airport Cargo Center Project - Phase 2 - South Coast Air Basin, Annual

#### EMFAC Off-Model Adjustment Factors for Gasoline Light Duty Vehicle to Account for the SAFE Vehicle Rule Applied

# 3.6 MHE Installation - 2028 <u>Unmitigated Construction On-Site</u>

|          | ROG    | NOx    | CO     | SO2             | Fugitive<br>PM10 | Exhaust<br>PM10 | PM10<br>Total | Fugitive<br>PM2.5 | Exhaust<br>PM2.5 | PM2.5<br>Total | Bio- CO2 | NBio- CO2 | Total CO2 | CH4    | N2O    | CO2e     |
|----------|--------|--------|--------|-----------------|------------------|-----------------|---------------|-------------------|------------------|----------------|----------|-----------|-----------|--------|--------|----------|
| Category |        |        |        |                 | ton              | s/yr            |               |                   |                  |                |          |           | MT        | /yr    |        |          |
| Off-Road | 0.0759 | 0.6521 | 1.0265 | 1.4600e-<br>003 |                  | 0.0231          | 0.0231        | <br>              | 0.0215           | 0.0215         | 0.0000   | 124.7939  | 124.7939  | 0.0385 | 0.0000 | 125.7569 |
| Total    | 0.0759 | 0.6521 | 1.0265 | 1.4600e-<br>003 |                  | 0.0231          | 0.0231        |                   | 0.0215           | 0.0215         | 0.0000   | 124.7939  | 124.7939  | 0.0385 | 0.0000 | 125.7569 |

|          | ROG             | NOx    | СО     | SO2             | Fugitive<br>PM10 | Exhaust<br>PM10 | PM10<br>Total | Fugitive<br>PM2.5 | Exhaust<br>PM2.5 | PM2.5<br>Total | Bio- CO2 | NBio- CO2 | Total CO2 | CH4             | N2O             | CO2e     |
|----------|-----------------|--------|--------|-----------------|------------------|-----------------|---------------|-------------------|------------------|----------------|----------|-----------|-----------|-----------------|-----------------|----------|
| Category |                 |        |        |                 | ton              | s/yr            |               |                   |                  |                |          |           | МТ        | /yr             |                 |          |
| Hauling  | 0.0000          | 0.0000 | 0.0000 | 0.0000          | 0.0000           | 0.0000          | 0.0000        | 0.0000            | 0.0000           | 0.0000         | 0.0000   | 0.0000    | 0.0000    | 0.0000          | 0.0000          | 0.0000   |
| Vendor   | 9.8200e-<br>003 | 0.3911 | 0.1396 | 1.7200e-<br>003 | 0.0656           | 2.1100e-<br>003 | 0.0677        | 0.0189            | 2.0200e-<br>003  | 0.0209         | 0.0000   | 169.5784  | 169.5784  | 6.8800e-<br>003 | 0.0248          | 177.1314 |
| Worker   | 0.0573          | 0.0368 | 0.6038 | 2.0100e-<br>003 | 0.2738           | 1.2000e-<br>003 | 0.2750        | 0.0727            | 1.1000e-<br>003  | 0.0738         | 0.0000   | 194.6308  | 194.6308  | 3.4600e-<br>003 | 4.1000e-<br>003 | 195.9393 |
| Total    | 0.0671          | 0.4278 | 0.7434 | 3.7300e-<br>003 | 0.3394           | 3.3100e-<br>003 | 0.3427        | 0.0917            | 3.1200e-<br>003  | 0.0948         | 0.0000   | 364.2092  | 364.2092  | 0.0103          | 0.0289          | 373.0707 |

CalEEMod Version: CalEEMod.2020.4.0 Page 29 of 42 Date: 1/21/2023 8:01 AM

#### Ontario International Airport South Airport Cargo Center Project - Phase 2 - South Coast Air Basin, Annual

#### EMFAC Off-Model Adjustment Factors for Gasoline Light Duty Vehicle to Account for the SAFE Vehicle Rule Applied

# 3.6 MHE Installation - 2028

#### **Mitigated Construction On-Site**

|          | ROG    | NOx    | CO     | SO2             | Fugitive<br>PM10 | Exhaust<br>PM10 | PM10<br>Total   | Fugitive<br>PM2.5 | Exhaust<br>PM2.5 | PM2.5<br>Total  | Bio- CO2 | NBio- CO2 | Total CO2 | CH4    | N2O    | CO2e     |
|----------|--------|--------|--------|-----------------|------------------|-----------------|-----------------|-------------------|------------------|-----------------|----------|-----------|-----------|--------|--------|----------|
| Category |        |        |        |                 | ton              | s/yr            |                 |                   |                  |                 |          |           | MT        | /yr    |        |          |
| Off-Road | 0.0192 | 0.2052 | 0.9783 | 1.4600e-<br>003 |                  | 2.1200e-<br>003 | 2.1200e-<br>003 |                   | 2.1200e-<br>003  | 2.1200e-<br>003 | 0.0000   | 124.7937  | 124.7937  | 0.0385 | 0.0000 | 125.7568 |
| Total    | 0.0192 | 0.2052 | 0.9783 | 1.4600e-<br>003 |                  | 2.1200e-<br>003 | 2.1200e-<br>003 |                   | 2.1200e-<br>003  | 2.1200e-<br>003 | 0.0000   | 124.7937  | 124.7937  | 0.0385 | 0.0000 | 125.7568 |

|          | ROG             | NOx    | СО     | SO2             | Fugitive<br>PM10 | Exhaust<br>PM10 | PM10<br>Total | Fugitive<br>PM2.5 | Exhaust<br>PM2.5 | PM2.5<br>Total | Bio- CO2 | NBio- CO2 | Total CO2 | CH4             | N2O             | CO2e     |
|----------|-----------------|--------|--------|-----------------|------------------|-----------------|---------------|-------------------|------------------|----------------|----------|-----------|-----------|-----------------|-----------------|----------|
| Category |                 |        |        |                 | ton              | s/yr            |               |                   |                  |                |          |           | МТ        | /yr             |                 |          |
| Hauling  | 0.0000          | 0.0000 | 0.0000 | 0.0000          | 0.0000           | 0.0000          | 0.0000        | 0.0000            | 0.0000           | 0.0000         | 0.0000   | 0.0000    | 0.0000    | 0.0000          | 0.0000          | 0.0000   |
| Vendor   | 9.8200e-<br>003 | 0.3911 | 0.1396 | 1.7200e-<br>003 | 0.0656           | 2.1100e-<br>003 | 0.0677        | 0.0189            | 2.0200e-<br>003  | 0.0209         | 0.0000   | 169.5784  | 169.5784  | 6.8800e-<br>003 | 0.0248          | 177.1314 |
| Worker   | 0.0573          | 0.0368 | 0.6038 | 2.0100e-<br>003 | 0.2738           | 1.2000e-<br>003 | 0.2750        | 0.0727            | 1.1000e-<br>003  | 0.0738         | 0.0000   | 194.6308  | 194.6308  | 3.4600e-<br>003 | 4.1000e-<br>003 | 195.9393 |
| Total    | 0.0671          | 0.4278 | 0.7434 | 3.7300e-<br>003 | 0.3394           | 3.3100e-<br>003 | 0.3427        | 0.0917            | 3.1200e-<br>003  | 0.0948         | 0.0000   | 364.2092  | 364.2092  | 0.0103          | 0.0289          | 373.0707 |

CalEEMod Version: CalEEMod.2020.4.0 Page 30 of 42 Date: 1/21/2023 8:01 AM

# Ontario International Airport South Airport Cargo Center Project - Phase 2 - South Coast Air Basin, Annual

#### EMFAC Off-Model Adjustment Factors for Gasoline Light Duty Vehicle to Account for the SAFE Vehicle Rule Applied

# **4.1 Mitigation Measures Mobile**

|             | ROG    | NOx    | СО     | SO2    | Fugitive<br>PM10 | Exhaust<br>PM10 | PM10<br>Total | Fugitive<br>PM2.5 | Exhaust<br>PM2.5 | PM2.5<br>Total | Bio- CO2 | NBio- CO2 | Total CO2 | CH4    | N2O    | CO2e   |
|-------------|--------|--------|--------|--------|------------------|-----------------|---------------|-------------------|------------------|----------------|----------|-----------|-----------|--------|--------|--------|
| Category    |        |        |        |        | ton              | s/yr            |               |                   |                  |                |          |           | MT        | /yr    |        |        |
| Mitigated   | 0.0000 | 0.0000 | 0.0000 | 0.0000 | 0.0000           | 0.0000          | 0.0000        | 0.0000            | 0.0000           | 0.0000         | 0.0000   | 0.0000    | 0.0000    | 0.0000 | 0.0000 | 0.0000 |
| Unmitigated | 0.0000 | 0.0000 | 0.0000 | 0.0000 | 0.0000           | 0.0000          | 0.0000        | 0.0000            | 0.0000           | 0.0000         | 0.0000   | 0.0000    | 0.0000    | 0.0000 | 0.0000 | 0.0000 |

# **4.2 Trip Summary Information**

|                                  | Ave     | age Daily Trip Ra | ate    | Unmitigated | Mitigated  |
|----------------------------------|---------|-------------------|--------|-------------|------------|
| Land Use                         | Weekday | Saturday          | Sunday | Annual VMT  | Annual VMT |
| Other Non-Asphalt Surfaces       | 0.00    | 0.00              | 0.00   |             |            |
| Parking Lot                      | 0.00    | 0.00              | 0.00   |             |            |
| Unrefrigerated Warehouse-No Rail | 0.00    | 0.00              | 0.00   |             |            |
| Unrefrigerated Warehouse-No Rail | 0.00    | 0.00              | 0.00   |             |            |
| Total                            | 0.00    | 0.00              | 0.00   |             |            |

# 4.3 Trip Type Information

|                             |            | Miles      |             |            | Trip %     |             |         | Trip Purpos | e %     |
|-----------------------------|------------|------------|-------------|------------|------------|-------------|---------|-------------|---------|
| Land Use                    | H-W or C-W | H-S or C-C | H-O or C-NW | H-W or C-W | H-S or C-C | H-O or C-NW | Primary | Diverted    | Pass-by |
| Other Non-Asphalt Surfaces  | 16.60      | 8.40       | 6.90        | 0.00       | 0.00       | 0.00        | 0       | 0           | 0       |
| Parking Lot                 | 16.60      | 8.40       | 6.90        | 0.00       | 0.00       | 0.00        | 0       | 0           | 0       |
| Unrefrigerated Warehouse-No | 16.60      | 8.40       | 6.90        | 59.00      | 0.00       | 41.00       | 92      | 5           | 3       |
| Unrefrigerated Warehouse-No | 16.60      | 8.40       | 6.90        | 59.00      | 0.00       | 41.00       | 92      | 5           | 3       |

#### EMFAC Off-Model Adjustment Factors for Gasoline Light Duty Vehicle to Account for the SAFE Vehicle Rule Applied

#### 4.4 Fleet Mix

| Land Use                            | LDA      | LDT1     | LDT2     | MDV      | LHD1     | LHD2     | MHD      | HHD      | OBUS     | UBUS     | MCY      | SBUS     | MH       |
|-------------------------------------|----------|----------|----------|----------|----------|----------|----------|----------|----------|----------|----------|----------|----------|
| Other Non-Asphalt Surfaces          | 0.538188 | 0.064794 | 0.188198 | 0.125732 | 0.023928 | 0.006891 | 0.012829 | 0.008420 | 0.000820 | 0.000476 | 0.025563 | 0.000761 | 0.003401 |
| Parking Lot                         | 0.538188 | 0.064794 | 0.188198 | 0.125732 | 0.023928 | 0.006891 | 0.012829 | 0.008420 | 0.000820 | 0.000476 | 0.025563 | 0.000761 | 0.003401 |
| Unrefrigerated Warehouse-No<br>Rail | 0.538188 | 0.064794 | 0.188198 | 0.125732 | 0.023928 | 0.006891 | 0.012829 | 0.008420 | 0.000820 | 0.000476 | 0.025563 | 0.000761 | 0.003401 |

# 5.0 Energy Detail

Historical Energy Use: N

# **5.1 Mitigation Measures Energy**

|                            | ROG    | NOx    | СО     | SO2    | Fugitive<br>PM10 | Exhaust<br>PM10 | PM10<br>Total | Fugitive<br>PM2.5 | Exhaust<br>PM2.5 | PM2.5<br>Total | Bio- CO2 | NBio- CO2 | Total CO2 | CH4    | N2O    | CO2e   |
|----------------------------|--------|--------|--------|--------|------------------|-----------------|---------------|-------------------|------------------|----------------|----------|-----------|-----------|--------|--------|--------|
| Category                   |        |        |        |        | ton              | s/yr            |               |                   |                  |                |          |           | MT        | /yr    |        |        |
| Electricity<br>Mitigated   |        |        |        |        |                  | 0.0000          | 0.0000        |                   | 0.0000           | 0.0000         | 0.0000   | 0.0000    | 0.0000    | 0.0000 | 0.0000 | 0.0000 |
| Electricity<br>Unmitigated |        |        |        |        |                  | 0.0000          | 0.0000        |                   | 0.0000           | 0.0000         | 0.0000   | 0.0000    | 0.0000    | 0.0000 | 0.0000 | 0.0000 |
| NaturalGas<br>Mitigated    | 0.0000 | 0.0000 | 0.0000 | 0.0000 |                  | 0.0000          | 0.0000        |                   | 0.0000           | 0.0000         | 0.0000   | 0.0000    | 0.0000    | 0.0000 | 0.0000 | 0.0000 |
| NaturalGas<br>Unmitigated  | 0.0000 | 0.0000 | 0.0000 | 0.0000 |                  | 0.0000          | 0.0000        |                   | 0.0000           | 0.0000         | 0.0000   | 0.0000    | 0.0000    | 0.0000 | 0.0000 | 0.0000 |

#### EMFAC Off-Model Adjustment Factors for Gasoline Light Duty Vehicle to Account for the SAFE Vehicle Rule Applied

## **5.2 Energy by Land Use - NaturalGas**

#### **Unmitigated**

|  | NaturalGa<br>s Use | ROG    | NOx    | со     | SO2    | Fugitive<br>PM10 | Exhaust<br>PM10 | PM10<br>Total | Fugitive<br>PM2.5 | Exhaust<br>PM2.5 | PM2.5<br>Total | Bio- CO2 | NBio- CO2 | Total CO2 | CH4    | N2O    | CO2e   |
|--|--------------------|--------|--------|--------|--------|------------------|-----------------|---------------|-------------------|------------------|----------------|----------|-----------|-----------|--------|--------|--------|
| Land Use                               | kBTU/yr            |        |        |        |        | ton              | s/yr            |               |                   |                  |                |          |           | MT        | /yr    |        |        |
| Other Non-<br>Asphalt Surfaces         | 0                  | 0.0000 | 0.0000 | 0.0000 | 0.0000 |                  | 0.0000          | 0.0000        | <br>              | 0.0000           | 0.0000         | 0.0000   | 0.0000    | 0.0000    | 0.0000 | 0.0000 | 0.0000 |
| Parking Lot                            | 0                  | 0.0000 | 0.0000 | 0.0000 | 0.0000 |                  | 0.0000          | 0.0000        |                   | 0.0000           | 0.0000         | 0.0000   | 0.0000    | 0.0000    | 0.0000 | 0.0000 | 0.0000 |
| Unrefrigerated<br>Warehouse-No<br>Rail | 0                  | 0.0000 | 0.0000 | 0.0000 | 0.0000 |                  | 0.0000          | 0.0000        |                   | 0.0000           | 0.0000         | 0.0000   | 0.0000    | 0.0000    | 0.0000 | 0.0000 | 0.0000 |
| Total                                  |                    | 0.0000 | 0.0000 | 0.0000 | 0.0000 |                  | 0.0000          | 0.0000        |                   | 0.0000           | 0.0000         | 0.0000   | 0.0000    | 0.0000    | 0.0000 | 0.0000 | 0.0000 |

#### EMFAC Off-Model Adjustment Factors for Gasoline Light Duty Vehicle to Account for the SAFE Vehicle Rule Applied

## **5.2 Energy by Land Use - NaturalGas**

#### **Mitigated**

|  | NaturalGa<br>s Use | ROG    | NOx    | СО     | SO2    | Fugitive<br>PM10 | Exhaust<br>PM10 | PM10<br>Total | Fugitive<br>PM2.5 | Exhaust<br>PM2.5 | PM2.5<br>Total | Bio- CO2 | NBio- CO2 | Total CO2 | CH4    | N2O    | CO2e   |
|--|--------------------|--------|--------|--------|--------|------------------|-----------------|---------------|-------------------|------------------|----------------|----------|-----------|-----------|--------|--------|--------|
| Land Use                               | kBTU/yr            |        |        |        |        | ton              | s/yr            |               |                   |                  |                |          |           | MT        | /yr    |        |        |
| Other Non-<br>Asphalt Surfaces         | 0                  | 0.0000 | 0.0000 | 0.0000 | 0.0000 |                  | 0.0000          | 0.0000        | <br>              | 0.0000           | 0.0000         | 0.0000   | 0.0000    | 0.0000    | 0.0000 | 0.0000 | 0.0000 |
| Parking Lot                            | 0                  | 0.0000 | 0.0000 | 0.0000 | 0.0000 |                  | 0.0000          | 0.0000        |                   | 0.0000           | 0.0000         | 0.0000   | 0.0000    | 0.0000    | 0.0000 | 0.0000 | 0.0000 |
| Unrefrigerated<br>Warehouse-No<br>Rail | 0                  | 0.0000 | 0.0000 | 0.0000 | 0.0000 |                  | 0.0000          | 0.0000        |                   | 0.0000           | 0.0000         | 0.0000   | 0.0000    | 0.0000    | 0.0000 | 0.0000 | 0.0000 |
| Total                                  |                    | 0.0000 | 0.0000 | 0.0000 | 0.0000 |                  | 0.0000          | 0.0000        |                   | 0.0000           | 0.0000         | 0.0000   | 0.0000    | 0.0000    | 0.0000 | 0.0000 | 0.0000 |

#### EMFAC Off-Model Adjustment Factors for Gasoline Light Duty Vehicle to Account for the SAFE Vehicle Rule Applied

## 5.3 Energy by Land Use - Electricity <u>Unmitigated</u>

|  | Electricity<br>Use | Total CO2 | CH4    | N2O    | CO2e   |
|--|--------------------|-----------|--------|--------|--------|
| Land Use                               | kWh/yr             |           | MT     | -/yr   |        |
| Other Non-<br>Asphalt Surfaces         | 0                  | 0.0000    | 0.0000 | 0.0000 | 0.0000 |
| Parking Lot                            | 0                  | 0.0000    | 0.0000 | 0.0000 | 0.0000 |
| Unrefrigerated<br>Warehouse-No<br>Rail | 0                  | 0.0000    | 0.0000 | 0.0000 | 0.0000 |
| Total                                  |                    | 0.0000    | 0.0000 | 0.0000 | 0.0000 |

CalEEMod Version: CalEEMod.2020.4.0 Page 35 of 42 Date: 1/21/2023 8:01 AM

Ontario International Airport South Airport Cargo Center Project - Phase 2 - South Coast Air Basin, Annual

#### EMFAC Off-Model Adjustment Factors for Gasoline Light Duty Vehicle to Account for the SAFE Vehicle Rule Applied

## **5.3 Energy by Land Use - Electricity**

#### **Mitigated**

|  | Electricity<br>Use | Total CO2 | CH4    | N2O    | CO2e   |
|--|--------------------|-----------|--------|--------|--------|
| Land Use                               | kWh/yr             |           | MT     | -/yr   |        |
| Other Non-<br>Asphalt Surfaces         | 0                  | 0.0000    | 0.0000 | 0.0000 | 0.0000 |
| Parking Lot                            | 0                  | 0.0000    | 0.0000 | 0.0000 | 0.0000 |
| Unrefrigerated<br>Warehouse-No<br>Rail | 0                  | 0.0000    | 0.0000 | 0.0000 | 0.0000 |
| Total                                  |                    | 0.0000    | 0.0000 | 0.0000 | 0.0000 |

#### 6.0 Area Detail

**6.1 Mitigation Measures Area** 

CalEEMod Version: CalEEMod.2020.4.0 Page 36 of 42 Date: 1/21/2023 8:01 AM

#### Ontario International Airport South Airport Cargo Center Project - Phase 2 - South Coast Air Basin, Annual

#### EMFAC Off-Model Adjustment Factors for Gasoline Light Duty Vehicle to Account for the SAFE Vehicle Rule Applied

|             | ROG    | NOx             | СО     | SO2    | Fugitive<br>PM10 | Exhaust<br>PM10 | PM10<br>Total   | Fugitive<br>PM2.5 | Exhaust<br>PM2.5 | PM2.5<br>Total  | Bio- CO2 | NBio- CO2 | Total CO2 | CH4             | N2O    | CO2e   |
|-------------|--------|-----------------|--------|--------|------------------|-----------------|-----------------|-------------------|------------------|-----------------|----------|-----------|-----------|-----------------|--------|--------|
| Category    |        |                 |        |        | ton              | s/yr            |                 |                   |                  |                 |          |           | MT        | -/yr            |        |        |
| Mitigated   | 1.2036 | 1.5000e-<br>004 | 0.0171 | 0.0000 |                  | 6.0000e-<br>005 | 6.0000e-<br>005 |                   | 6.0000e-<br>005  | 6.0000e-<br>005 | 0.0000   | 0.0334    | 0.0334    | 9.0000e-<br>005 | 0.0000 | 0.0356 |
| Unmitigated | 1.2036 | 1.5000e-<br>004 | 0.0171 | 0.0000 |                  | 6.0000e-<br>005 | 6.0000e-<br>005 |                   | 6.0000e-<br>005  | 6.0000e-<br>005 | 0.0000   | 0.0334    | 0.0334    | 9.0000e-<br>005 | 0.0000 | 0.0356 |

## 6.2 Area by SubCategory

#### **Unmitigated**

|                          | ROG             | NOx             | СО     | SO2    | Fugitive<br>PM10 | Exhaust<br>PM10 | PM10<br>Total   | Fugitive<br>PM2.5 | Exhaust<br>PM2.5 | PM2.5<br>Total  | Bio- CO2 | NBio- CO2 | Total CO2 | CH4             | N2O    | CO2e   |
|--------------------------|-----------------|-----------------|--------|--------|------------------|-----------------|-----------------|-------------------|------------------|-----------------|----------|-----------|-----------|-----------------|--------|--------|
| SubCategory              |                 |                 |        |        | ton              | s/yr            |                 |                   |                  |                 |          |           | MT        | /yr             |        |        |
| Architectural<br>Coating | 0.1393          |                 |        |        |                  | 0.0000          | 0.0000          |                   | 0.0000           | 0.0000          | 0.0000   | 0.0000    | 0.0000    | 0.0000          | 0.0000 | 0.0000 |
| Consumer<br>Products     | 1.0627          |                 |        |        |                  | 0.0000          | 0.0000          |                   | 0.0000           | 0.0000          | 0.0000   | 0.0000    | 0.0000    | 0.0000          | 0.0000 | 0.0000 |
| Landscaping              | 1.5700e-<br>003 | 1.5000e-<br>004 | 0.0171 | 0.0000 |                  | 6.0000e-<br>005 | 6.0000e-<br>005 |                   | 6.0000e-<br>005  | 6.0000e-<br>005 | 0.0000   | 0.0334    | 0.0334    | 9.0000e-<br>005 | 0.0000 | 0.0356 |
| Total                    | 1.2036          | 1.5000e-<br>004 | 0.0171 | 0.0000 |                  | 6.0000e-<br>005 | 6.0000e-<br>005 |                   | 6.0000e-<br>005  | 6.0000e-<br>005 | 0.0000   | 0.0334    | 0.0334    | 9.0000e-<br>005 | 0.0000 | 0.0356 |

CalEEMod Version: CalEEMod.2020.4.0 Page 37 of 42 Date: 1/21/2023 8:01 AM

Ontario International Airport South Airport Cargo Center Project - Phase 2 - South Coast Air Basin, Annual

#### EMFAC Off-Model Adjustment Factors for Gasoline Light Duty Vehicle to Account for the SAFE Vehicle Rule Applied

## 6.2 Area by SubCategory

#### **Mitigated**

|                          | ROG             | NOx             | CO     | SO2    | Fugitive<br>PM10 | Exhaust<br>PM10 | PM10<br>Total   | Fugitive<br>PM2.5 | Exhaust<br>PM2.5 | PM2.5<br>Total  | Bio- CO2 | NBio- CO2 | Total CO2 | CH4             | N2O    | CO2e   |
|--------------------------|-----------------|-----------------|--------|--------|------------------|-----------------|-----------------|-------------------|------------------|-----------------|----------|-----------|-----------|-----------------|--------|--------|
| SubCategory              |                 |                 |        |        | ton              | s/yr            |                 |                   |                  |                 |          |           | MT        | /yr             |        |        |
| Architectural<br>Coating | 0.1393          |                 |        |        |                  | 0.0000          | 0.0000          |                   | 0.0000           | 0.0000          | 0.0000   | 0.0000    | 0.0000    | 0.0000          | 0.0000 | 0.0000 |
| Consumer<br>Products     | 1.0627          |                 |        |        |                  | 0.0000          | 0.0000          |                   | 0.0000           | 0.0000          | 0.0000   | 0.0000    | 0.0000    | 0.0000          | 0.0000 | 0.0000 |
| Landscaping              | 1.5700e-<br>003 | 1.5000e-<br>004 | 0.0171 | 0.0000 |                  | 6.0000e-<br>005 | 6.0000e-<br>005 |                   | 6.0000e-<br>005  | 6.0000e-<br>005 | 0.0000   | 0.0334    | 0.0334    | 9.0000e-<br>005 | 0.0000 | 0.0356 |
| Total                    | 1.2036          | 1.5000e-<br>004 | 0.0171 | 0.0000 |                  | 6.0000e-<br>005 | 6.0000e-<br>005 |                   | 6.0000e-<br>005  | 6.0000e-<br>005 | 0.0000   | 0.0334    | 0.0334    | 9.0000e-<br>005 | 0.0000 | 0.0356 |

## 7.0 Water Detail

## 7.1 Mitigation Measures Water

#### EMFAC Off-Model Adjustment Factors for Gasoline Light Duty Vehicle to Account for the SAFE Vehicle Rule Applied

|                                       | Total CO2 | CH4    | N2O    | CO2e     |
|---------------------------------------|-----------|--------|--------|----------|
| Category                              |           | МТ     | -/yr   |          |
| Mitigated                             | 166.3104  | 2.0757 | 0.0502 | 233.1659 |
| • • • • • • • • • • • • • • • • • • • | 166.3104  | 2.0757 | 0.0502 | 233.1659 |

## 7.2 Water by Land Use <u>Unmitigated</u>

|  | Indoor/Out<br>door Use | Total CO2 | CH4    | N2O    | CO2e     |
|--|------------------------|-----------|--------|--------|----------|
| Land Use                               | Mgal                   |           | MT     | /yr    |          |
| Other Non-<br>Asphalt Surfaces         | 0/0                    | 0.0000    | 0.0000 | 0.0000 | 0.0000   |
| Parking Lot                            | 0/0                    | 0.0000    | 0.0000 | 0.0000 | 0.0000   |
| Unrefrigerated<br>Warehouse-No<br>Rail | 63.3209 /<br>0         | 166.3104  | 2.0757 | 0.0502 | 233.1659 |
| Total                                  |                        | 166.3104  | 2.0757 | 0.0502 | 233.1659 |

CalEEMod Version: CalEEMod.2020.4.0 Page 39 of 42 Date: 1/21/2023 8:01 AM

Ontario International Airport South Airport Cargo Center Project - Phase 2 - South Coast Air Basin, Annual

#### EMFAC Off-Model Adjustment Factors for Gasoline Light Duty Vehicle to Account for the SAFE Vehicle Rule Applied

#### 7.2 Water by Land Use

#### **Mitigated**

|  | Indoor/Out<br>door Use | Total CO2 | CH4    | N2O    | CO2e     |
|--|------------------------|-----------|--------|--------|----------|
| Land Use                               | Mgal                   |           | MT     | /yr    |          |
| Other Non-<br>Asphalt Surfaces         | 0/0                    | 0.0000    | 0.0000 | 0.0000 | 0.0000   |
| Parking Lot                            | 0/0                    | 0.0000    | 0.0000 | 0.0000 | 0.0000   |
| Unrefrigerated<br>Warehouse-No<br>Rail | 63.3209 /<br>0         | 166.3104  | 2.0757 | 0.0502 | 233.1659 |
| Total                                  |                        | 166.3104  | 2.0757 | 0.0502 | 233.1659 |

#### 8.0 Waste Detail

## 8.1 Mitigation Measures Waste

#### EMFAC Off-Model Adjustment Factors for Gasoline Light Duty Vehicle to Account for the SAFE Vehicle Rule Applied

#### Category/Year

|           | Total CO2 | CH4    | N2O    | CO2e     |
|-----------|-----------|--------|--------|----------|
|           |           | МТ     | -/yr   |          |
| Mitigated | 52.2478   | 3.0878 | 0.0000 | 129.4418 |
| Ommigated | 52.2478   | 3.0878 | 0.0000 | 129.4418 |

## 8.2 Waste by Land Use <u>Unmitigated</u>

|  | Waste<br>Disposed | Total CO2 | CH4    | N2O    | CO2e     |
|--|-------------------|-----------|--------|--------|----------|
| Land Use                               | tons              |           | МТ     | -/yr   |          |
| Other Non-<br>Asphalt Surfaces         |                   | 0.0000    | 0.0000 | 0.0000 | 0.0000   |
| Parking Lot                            | 0                 | 0.0000    | 0.0000 | 0.0000 | 0.0000   |
| Unrefrigerated<br>Warehouse-No<br>Rail | 257.39            | 52.2478   | 3.0878 | 0.0000 | 129.4418 |
| Total                                  |                   | 52.2478   | 3.0878 | 0.0000 | 129.4418 |

Date: 1/21/2023 8:01 AM

#### EMFAC Off-Model Adjustment Factors for Gasoline Light Duty Vehicle to Account for the SAFE Vehicle Rule Applied

#### 8.2 Waste by Land Use

#### **Mitigated**

|  | Waste<br>Disposed | Total CO2 | CH4    | N2O    | CO2e     |
|--|-------------------|-----------|--------|--------|----------|
| Land Use                               | tons              |           | MT     | -/yr   |          |
| Other Non-<br>Asphalt Surfaces         | 0                 | 0.0000    | 0.0000 | 0.0000 | 0.0000   |
| Parking Lot                            | 0                 | 0.0000    | 0.0000 | 0.0000 | 0.0000   |
| Unrefrigerated<br>Warehouse-No<br>Rail | 257.39            | 52.2478   | 3.0878 | 0.0000 | 129.4418 |
| Total                                  |                   | 52.2478   | 3.0878 | 0.0000 | 129.4418 |

## 9.0 Operational Offroad

| Equipment Type | Number | Hours/Day | Days/Year | Horse Power | Load Factor | Fuel Type |
|----------------|--------|-----------|-----------|-------------|-------------|-----------|
|                |        |           |           |             |             |           |

## **10.0 Stationary Equipment**

#### **Fire Pumps and Emergency Generators**

| Equipment Type Nun | nber Hours/Day | Hours/Year | Horse Power | Load Factor | Fuel Type |
|--------------------|----------------|------------|-------------|-------------|-----------|
|--------------------|----------------|------------|-------------|-------------|-----------|

#### **Boilers**

|  | Equipment Type | Number | Heat Input/Day | Heat Input/Year | Boiler Rating | Fuel Type |
|--|----------------|--------|----------------|-----------------|---------------|-----------|
|--|----------------|--------|----------------|-----------------|---------------|-----------|

## **User Defined Equipment**

|  | Equipment Type | Number |
|--|----------------|--------|
|--|----------------|--------|

CalEEMod Version: CalEEMod.2020.4.0 Page 42 of 42 Date: 1/21/2023 8:01 AM

Ontario International Airport South Airport Cargo Center Project - Phase 2 - South Coast Air Basin, Annual

EMFAC Off-Model Adjustment Factors for Gasoline Light Duty Vehicle to Account for the SAFE Vehicle Rule Applied

## 11.0 Vegetation

#### EMFAC Off-Model Adjustment Factors for Gasoline Light Duty Vehicle to Account for the SAFE Vehicle Rule Applied

# Ontario International Airport South Airport Cargo Center Project - Phase 2 South Coast Air Basin, Summer

#### 1.0 Project Characteristics

#### 1.1 Land Usage

| Land Uses                        | Size     | Metric   | Lot Acreage | Floor Surface Area | Population |
|----------------------------------|----------|----------|-------------|--------------------|------------|
| Unrefrigerated Warehouse-No Rail | 246.82   | 1000sqft | 2.40        | 246,825.00         | 0          |
| Unrefrigerated Warehouse-No Rail | 27.00    | 1000sqft | 0.60        | 27,000.00          | 0          |
| Other Non-Asphalt Surfaces       | 1,045.44 | 1000sqft | 24.00       | 1,045,440.00       | 0          |
| Parking Lot                      | 28.00    | Space    | 2.00        | 87,800.00          | 0          |

#### 1.2 Other Project Characteristics

| Urbanization | Urban | Wind Speed (m/s) | 2.2 | Precipitation Freq (Days) | 31   |
|--------------|-------|------------------|-----|---------------------------|------|
| Climate Zone | 10    |                  |     | Operational Year          | 2030 |

Utility Company Southern California Edison

 CO2 Intensity
 390.98
 CH4 Intensity
 0.033
 N2O Intensity
 0.004

 (lb/MWhr)
 (lb/MWhr)
 (lb/MWhr)
 (lb/MWhr)

#### 1.3 User Entered Comments & Non-Default Data

Project Characteristics -

Land Use - Project Description

Construction Phase - Project Applicant, May 25, 2022

Off-road Equipment - Project proponent, December 15, 2021

Trips and VMT - Project Description

#### EMFAC Off-Model Adjustment Factors for Gasoline Light Duty Vehicle to Account for the SAFE Vehicle Rule Applied

Demolition - CHA, November 22, 2021, Updated November 10, 2022

**Grading - Project Description** 

Vehicle Trips - Motor vehicle emissions estimated externally

Energy Use - Calculations due to electrical usage are performed outside of the model and project would not use natural gas.

Construction Off-road Equipment Mitigation - Basic and Enhanced Emission Reduction Measures

**Energy Mitigation -**

| Table Name              | Column Name                  | Default Value | New Value    |  |  |
|-------------------------|------------------------------|---------------|--------------|--|--|
| tblAreaCoating          | Area_Parking                 | 67994         | 53268        |  |  |
| tblConstDustMitigation  | WaterUnpavedRoadVehicleSpeed | 0             | 15           |  |  |
| tblConstEquipMitigation | NumberOfEquipmentMitigated   | 0.00          | 8.00         |  |  |
| tblConstEquipMitigation | NumberOfEquipmentMitigated   | 0.00          | 2.00         |  |  |
| tblConstEquipMitigation | NumberOfEquipmentMitigated   | 0.00          | 6.00         |  |  |
| tblConstEquipMitigation | NumberOfEquipmentMitigated   | 0.00          | 3.00         |  |  |
| tblConstEquipMitigation | NumberOfEquipmentMitigated   | 0.00          | 1.00         |  |  |
| tblConstEquipMitigation | NumberOfEquipmentMitigated   | 0.00          | 1.00         |  |  |
| tblConstEquipMitigation | NumberOfEquipmentMitigated   | 0.00          | 3.00         |  |  |
| tblConstEquipMitigation | NumberOfEquipmentMitigated   | 0.00          | 4.00         |  |  |
| tblConstEquipMitigation | NumberOfEquipmentMitigated   | 0.00          | 2.00         |  |  |
| tblConstEquipMitigation | NumberOfEquipmentMitigated   | 0.00          | 2.00         |  |  |
| tblConstEquipMitigation | NumberOfEquipmentMitigated   | 0.00          | 2.00         |  |  |
| tblConstEquipMitigation | NumberOfEquipmentMitigated   | 0.00          | 2.00         |  |  |
| tblConstEquipMitigation | NumberOfEquipmentMitigated   | 0.00          | 1.00         |  |  |
| tblConstEquipMitigation | NumberOfEquipmentMitigated   | 0.00          | 4.00         |  |  |
| tblConstEquipMitigation | NumberOfEquipmentMitigated   | 0.00          | 4.00         |  |  |
| tblConstEquipMitigation | NumberOfEquipmentMitigated   | 0.00          | 2.00         |  |  |
| tblConstEquipMitigation | NumberOfEquipmentMitigated   | 0.00          | 6.00         |  |  |
| tblConstEquipMitigation | NumberOfEquipmentMitigated   | 0.00          | 3.00         |  |  |
| tblConstEquipMitigation | Tier                         | No Change     | Tier 4 Final |  |  |

#### EMFAC Off-Model Adjustment Factors for Gasoline Light Duty Vehicle to Account for the SAFE Vehicle Rule Applied

| tblConstEquipMitigation | Tier          | No Change | Tier 4 Final |
|-------------------------|---------------|-----------|--------------|
| tblConstEquipMitigation | Tier          | No Change | Tier 4 Final |
| tblConstEquipMitigation | Tier          | No Change | Tier 4 Final |
| tblConstEquipMitigation | Tier          | No Change | Tier 4 Final |
| tblConstEquipMitigation | Tier          | No Change | Tier 4 Final |
| tblConstEquipMitigation | Tier          | No Change | Tier 4 Final |
| tblConstEquipMitigation | Tier          | No Change | Tier 4 Final |
| tblConstEquipMitigation | Tier          | No Change | Tier 4 Final |
| tblConstEquipMitigation | Tier          | No Change | Tier 4 Final |
| tblConstEquipMitigation | Tier          | No Change | Tier 4 Final |
| tblConstEquipMitigation | Tier          | No Change | Tier 4 Final |
| tblConstEquipMitigation | Tier          | No Change | Tier 4 Final |
| tblConstEquipMitigation | Tier          | No Change | Tier 4 Final |
| tblConstEquipMitigation | Tier          | No Change | Tier 4 Final |
| tblConstEquipMitigation | Tier          | No Change | Tier 4 Final |
| tblConstEquipMitigation | Tier          | No Change | Tier 4 Final |
| tblConstEquipMitigation | Tier          | No Change | Tier 4 Final |
| tblConstEquipMitigation | Tier          | No Change | Tier 4 Final |
| tblConstructionPhase    | NumDays       | 30.00     | 87.00        |
| tblConstructionPhase    | NumDays       | 20.00     | 122.00       |
| tblConstructionPhase    | NumDays       | 440.00    | 264.00       |
| tblConstructionPhase    | NumDays       | 35.00     | 155.00       |
| tblConstructionPhase    | NumDays       | 440.00    | 208.00       |
| tblEnergyUse            | LightingElect | 0.35      | 0.00         |
| tblEnergyUse            | LightingElect | 1.17      | 0.00         |
| tblEnergyUse            | NT24E         | 0.82      | 0.00         |
| tblEnergyUse            | NT24NG        | 0.03      | 0.00         |
| tblEnergyUse            | T24E          | 0.33      | 0.00         |
| tblEnergyUse            | T24NG         | 1.98      | 0.00         |

#### EMFAC Off-Model Adjustment Factors for Gasoline Light Duty Vehicle to Account for the SAFE Vehicle Rule Applied

| tblGrading          | AcresOfGrading             | 122.00     | 35.00      |
|---------------------|----------------------------|------------|------------|
| tblGrading          | MaterialImported           | 0.00       | 50,000.00  |
| tblLandUse          | LandUseSquareFeet          | 246,820.00 | 246,825.00 |
| tblLandUse          | LandUseSquareFeet          | 11,200.00  | 87,800.00  |
| tblLandUse          | LotAcreage                 | 5.67       | 2.40       |
| tblLandUse          | LotAcreage                 | 0.62       | 0.60       |
| tblLandUse          | LotAcreage                 | 0.25       | 2.00       |
| tblOffRoadEquipment | HorsePower                 | 158.00     | 450.00     |
| tblOffRoadEquipment | HorsePower                 | 89.00      | 50.00      |
| tblOffRoadEquipment | HorsePower                 | 130.00     | 350.00     |
| tblOffRoadEquipment | HorsePower                 | 80.00      | 120.00     |
| tblOffRoadEquipment | HorsePower                 | 247.00     | 250.00     |
| tblOffRoadEquipment | HorsePower                 | 97.00      | 120.00     |
| tblOffRoadEquipment | HorsePower                 | 97.00      | 120.00     |
| tblOffRoadEquipment | HorsePower                 | 46.00      | 10.00      |
| tblOffRoadEquipment | HorsePower                 | 63.00      | 75.00      |
| tblOffRoadEquipment | HorsePower                 | 63.00      | 75.00      |
| tblOffRoadEquipment | HorsePower                 | 158.00     | 425.00     |
| tblOffRoadEquipment | HorsePower                 | 187.00     | 200.00     |
| tblOffRoadEquipment | HorsePower                 | 402.00     | 300.00     |
| tblOffRoadEquipment | HorsePower                 | 172.00     | 425.00     |
| tblOffRoadEquipment | HorsePower                 | 172.00     | 385.00     |
| tblOffRoadEquipment | HorsePower                 | 8.00       | 250.00     |
| tblOffRoadEquipment | HorsePower                 | 84.00      | 200.00     |
| tblOffRoadEquipment | HorsePower                 | 80.00      | 120.00     |
| tblOffRoadEquipment | HorsePower                 | 65.00      | 225.00     |
| tblOffRoadEquipment | OffRoadEquipmentUnitAmount | 1.00       | 0.00       |
| tblOffRoadEquipment | OffRoadEquipmentUnitAmount | 1.00       | 2.00       |
| tblOffRoadEquipment | OffRoadEquipmentUnitAmount | 1.00       | 0.00       |
|                     |                            |            |            |

#### EMFAC Off-Model Adjustment Factors for Gasoline Light Duty Vehicle to Account for the SAFE Vehicle Rule Applied

| tblOffRoadEquipment         OffRoadEquipmentUnitAmount         3.00         0.00           tblOffRoadEquipment         OffRoadEquipmentUnitAmount         1.00         0.00           tblOffRoadEquipment         OffRoadEquipmentUnitAmount         3.00         2.00           tblOffRoadEquipment         OffRoadEquipmentUnitAmount         3.00         2.00           tblOffRoadEquipment         OffRoadEquipmentUnitAmount         3.00         1.00           tblOffRoadEquipment         OffRoadEquipmentUnitAmount         4.00         0.00           tblOffRoadEquipment         OffRoadEquipmentUnitAmount         1.00         2.00           tblOffRoadEquipment         UsageHours         7.00         8.00           tblOffRoadEquipment         UsageHours         7.00         8.00 |                     |                            |        |        |
|--|---------------------|----------------------------|--------|--------|
| tblOffRoadEquipment         OffRoadEquipmentUnitAmount         3.00         2.00           tblOffRoadEquipment         OffRoadEquipmentUnitAmount         3.00         2.00           tblOffRoadEquipment         OffRoadEquipmentUnitAmount         3.00         1.00           tblOffRoadEquipment         OffRoadEquipmentUnitAmount         4.00         0.00           tblOffRoadEquipment         OffRoadEquipmentUnitAmount         1.00         2.00           tblOffRoadEquipment         UsageHours         7.00         8.00           tblOffRoadEquipment         UsageHours         7.00         8.00           tblTripsAndVMT         VendorTripNumber         231.00         100.00           tblTripsAndVMT         VendorTripNumber         231.00         100.00           tblTripsAndVMT         WorkerTripNumber         25.00         20.00           tblTripsAndVMT         WorkerTripNumber         591.00         240.00           tblVehicleTrips         ST_TR         1.74         0.00           tblVehicleTrips         SU_TR         1.74         0.00   | tblOffRoadEquipment | OffRoadEquipmentUnitAmount | 3.00   | 0.00   |
| tblOffRoadEquipment         OffRoadEquipmentUnitAmount         3.00         2.00           tblOffRoadEquipment         OffRoadEquipmentUnitAmount         3.00         1.00           tblOffRoadEquipment         OffRoadEquipmentUnitAmount         4.00         0.00           tblOffRoadEquipment         OffRoadEquipmentUnitAmount         1.00         2.00           tblOffRoadEquipment         UsageHours         7.00         8.00           tblOffRoadEquipment         UsageHours         7.00         8.00           tblTripsAndVMT         VendorTripNumber         231.00         100.00           tblTripsAndVMT         VendorTripNumber         231.00         100.00           tblTripsAndVMT         WorkerTripNumber         25.00         20.00           tblTripsAndVMT         WorkerTripNumber         591.00         240.00           tblTripsAndVMT         WorkerTripNumber         591.00         240.00           tblVehicleTrips         ST_TR         1.74         0.00           tblVehicleTrips         SU_TR         1.74         0.00  | tblOffRoadEquipment | OffRoadEquipmentUnitAmount | 1.00   | 0.00   |
| tblOffRoadEquipment         OffRoadEquipmentUnitAmount         3.00         1.00           tblOffRoadEquipment         OffRoadEquipmentUnitAmount         4.00         0.00           tblOffRoadEquipment         OffRoadEquipmentUnitAmount         1.00         2.00           tblOffRoadEquipment         UsageHours         7.00         8.00           tblOffRoadEquipment         UsageHours         7.00         8.00           tblTripsAndVMT         VendorTripNumber         231.00         100.00           tblTripsAndVMT         VendorTripNumber         231.00         100.00           tblTripsAndVMT         WorkerTripNumber         25.00         20.00           tblTripsAndVMT         WorkerTripNumber         591.00         240.00           tblTripsAndVMT         WorkerTripNumber         591.00         240.00           tblVehicleTrips         ST_TR         1.74         0.00           tblVehicleTrips         SU_TR         1.74         0.00   | tblOffRoadEquipment | OffRoadEquipmentUnitAmount | 3.00   | 2.00   |
| tblOffRoadEquipment         OffRoadEquipmentUnitAmount         4.00         0.00           tblOffRoadEquipment         OffRoadEquipmentUnitAmount         1.00         2.00           tblOffRoadEquipment         UsageHours         7.00         8.00           tblOffRoadEquipment         UsageHours         7.00         8.00           tblTripsAndVMT         VendorTripNumber         231.00         100.00           tblTripsAndVMT         VendorTripNumber         231.00         100.00           tblTripsAndVMT         WorkerTripNumber         25.00         20.00           tblTripsAndVMT         WorkerTripNumber         591.00         240.00           tblTripsAndVMT         WorkerTripNumber         591.00         240.00           tblVehicleTrips         ST_TR         1.74         0.00           tblVehicleTrips         SU_TR         1.74         0.00  | tblOffRoadEquipment | OffRoadEquipmentUnitAmount | 3.00   | 2.00   |
| tblOffRoadEquipment         OffRoadEquipmentUnitAmount         1.00         2.00           tblOffRoadEquipment         UsageHours         7.00         8.00           tblOffRoadEquipment         UsageHours         7.00         8.00           tblTripsAndVMT         VendorTripNumber         231.00         100.00           tblTripsAndVMT         VendorTripNumber         231.00         100.00           tblTripsAndVMT         WorkerTripNumber         25.00         20.00           tblTripsAndVMT         WorkerTripNumber         591.00         240.00           tblTripsAndVMT         WorkerTripNumber         591.00         240.00           tblVehicleTrips         ST_TR         1.74         0.00           tblVehicleTrips         SU_TR         1.74         0.00   | tblOffRoadEquipment | OffRoadEquipmentUnitAmount | 3.00   | 1.00   |
| tblOffRoadEquipment         UsageHours         7.00         8.00           tblOffRoadEquipment         UsageHours         7.00         8.00           tblTripsAndVMT         VendorTripNumber         231.00         100.00           tblTripsAndVMT         VendorTripNumber         231.00         100.00           tblTripsAndVMT         WorkerTripNumber         25.00         20.00           tblTripsAndVMT         WorkerTripNumber         591.00         240.00           tblTripsAndVMT         WorkerTripNumber         591.00         240.00           tblVehicleTrips         ST_TR         1.74         0.00           tblVehicleTrips         SU_TR         1.74         0.00  | tblOffRoadEquipment | OffRoadEquipmentUnitAmount | 4.00   | 0.00   |
| tblOffRoadEquipment         UsageHours         7.00         8.00           tblTripsAndVMT         VendorTripNumber         231.00         100.00           tblTripsAndVMT         VendorTripNumber         231.00         100.00           tblTripsAndVMT         WorkerTripNumber         25.00         20.00           tblTripsAndVMT         WorkerTripNumber         591.00         240.00           tblTripsAndVMT         WorkerTripNumber         591.00         240.00           tblVehicleTrips         ST_TR         1.74         0.00           tblVehicleTrips         SU_TR         1.74         0.00   | tblOffRoadEquipment | OffRoadEquipmentUnitAmount | 1.00   | 2.00   |
| tblTripsAndVMT         VendorTripNumber         231.00         100.00           tblTripsAndVMT         VendorTripNumber         231.00         100.00           tblTripsAndVMT         WorkerTripNumber         25.00         20.00           tblTripsAndVMT         WorkerTripNumber         591.00         240.00           tblTripsAndVMT         WorkerTripNumber         591.00         240.00           tblVehicleTrips         ST_TR         1.74         0.00           tblVehicleTrips         SU_TR         1.74         0.00  | tblOffRoadEquipment | UsageHours                 | 7.00   | 8.00   |
| tblTripsAndVMT         VendorTripNumber         231.00         100.00           tblTripsAndVMT         WorkerTripNumber         25.00         20.00           tblTripsAndVMT         WorkerTripNumber         591.00         240.00           tblTripsAndVMT         WorkerTripNumber         591.00         240.00           tblVehicleTrips         ST_TR         1.74         0.00           tblVehicleTrips         SU_TR         1.74         0.00  | tblOffRoadEquipment | UsageHours                 | 7.00   | 8.00   |
| tblTripsAndVMT         WorkerTripNumber         25.00         20.00           tblTripsAndVMT         WorkerTripNumber         591.00         240.00           tblTripsAndVMT         WorkerTripNumber         591.00         240.00           tblVehicleTrips         ST_TR         1.74         0.00           tblVehicleTrips         SU_TR         1.74         0.00  | tblTripsAndVMT      | VendorTripNumber           | 231.00 | 100.00 |
| tblTripsAndVMT         WorkerTripNumber         591.00         240.00           tblTripsAndVMT         WorkerTripNumber         591.00         240.00           tblVehicleTrips         ST_TR         1.74         0.00           tblVehicleTrips         SU_TR         1.74         0.00  | tblTripsAndVMT      | VendorTripNumber           | 231.00 | 100.00 |
| tblTripsAndVMT         WorkerTripNumber         591.00         240.00           tblVehicleTrips         ST_TR         1.74         0.00           tblVehicleTrips         SU_TR         1.74         0.00  | tblTripsAndVMT      | WorkerTripNumber           | 25.00  | 20.00  |
| tblVehicleTrips         ST_TR         1.74         0.00           tblVehicleTrips         SU_TR         1.74         0.00  | tblTripsAndVMT      | WorkerTripNumber           | 591.00 | 240.00 |
| tblVehicleTrips SU_TR 1.74 0.00  | tblTripsAndVMT      | WorkerTripNumber           | 591.00 | 240.00 |
| L  | tblVehicleTrips     | ST_TR                      | 1.74   | 0.00   |
| tblVehicleTrips WD_TR 1.74 0.00  | tblVehicleTrips     | SU_TR                      | 1.74   | 0.00   |
|  | tblVehicleTrips     | WD_TR                      | 1.74   | 0.00   |

## 2.0 Emissions Summary

#### EMFAC Off-Model Adjustment Factors for Gasoline Light Duty Vehicle to Account for the SAFE Vehicle Rule Applied

## 2.1 Overall Construction (Maximum Daily Emission)

#### **Unmitigated Construction**

|         | ROG    | NOx     | СО      | SO2    | Fugitive<br>PM10 | Exhaust<br>PM10 | PM10<br>Total | Fugitive<br>PM2.5 | Exhaust<br>PM2.5 | PM2.5<br>Total | Bio- CO2 | NBio- CO2       | Total CO2       | CH4    | N2O    | CO2e            |
|---------|--------|---------|---------|--------|------------------|-----------------|---------------|-------------------|------------------|----------------|----------|-----------------|-----------------|--------|--------|-----------------|
| Year    |        |         |         |        | lb/d             | day             |               |                   |                  |                |          |                 | lb/d            | day    |        |                 |
| 2025    | 4.4793 | 40.6132 | 37.2475 | 0.1335 | 5.5098           | 1.5666          | 7.0764        | 0.9082            | 1.4420           | 2.3501         | 0.0000   | 13,107.40<br>53 | 13,107.40<br>53 | 3.8208 | 0.2251 | 13,270.00<br>25 |
| 2026    | 4.4755 | 40.5803 | 37.2194 | 0.1332 | 13.6817          | 1.5664          | 14.9820       | 7.0096            | 1.4418           | 8.2075         | 0.0000   | 13,076.90<br>75 | 13,076.90<br>75 | 3.8208 | 0.4986 | 13,238.21<br>96 |
| 2027    | 5.2094 | 46.7339 | 58.4790 | 0.1623 | 13.6817          | 1.6439          | 14.9816       | 7.0096            | 1.5301           | 8.2071         | 0.0000   | 16,017.69<br>46 | 16,017.69<br>46 | 3.2656 | 0.4886 | 16,192.52<br>63 |
| 2028    | 6.5582 | 56.8511 | 75.5301 | 0.2121 | 6.8692           | 1.8969          | 8.7661        | 1.8508            | 1.7659           | 3.6167         | 0.0000   | 21,211.89<br>82 | 21,211.89<br>82 | 3.7796 | 0.6083 | 21,487.66<br>74 |
| Maximum | 6.5582 | 56.8511 | 75.5301 | 0.2121 | 13.6817          | 1.8969          | 14.9820       | 7.0096            | 1.7659           | 8.2075         | 0.0000   | 21,211.89<br>82 | 21,211.89<br>82 | 3.8208 | 0.6083 | 21,487.66<br>74 |

#### EMFAC Off-Model Adjustment Factors for Gasoline Light Duty Vehicle to Account for the SAFE Vehicle Rule Applied

#### 2.1 Overall Construction (Maximum Daily Emission)

#### **Mitigated Construction**

|         | ROG    | NOx     | СО      | SO2    | Fugitive<br>PM10 | Exhaust<br>PM10 | PM10<br>Total | Fugitive<br>PM2.5 | Exhaust<br>PM2.5 | PM2.5<br>Total | Bio- CO2 | NBio- CO2       | Total CO2       | CH4    | N2O    | CO2e            |
|---------|--------|---------|---------|--------|------------------|-----------------|---------------|-------------------|------------------|----------------|----------|-----------------|-----------------|--------|--------|-----------------|
| Year    |        |         |         |        | lb/d             | day             |               |                   |                  |                |          |                 | lb/d            | day    |        |                 |
| 2025    | 1.5631 | 9.1383  | 58.5293 | 0.1335 | 2.5262           | 0.2156          | 2.7418        | 0.4564            | 0.2147           | 0.6710         | 0.0000   | 13,107.40<br>53 | 13,107.40<br>53 | 3.8208 | 0.2251 | 13,270.00<br>25 |
| 2026    | 1.5593 | 11.4003 | 58.5013 | 0.1332 | 6.1209           | 0.2155          | 6.3249        | 2.9468            | 0.2145           | 3.1487         | 0.0000   | 13,076.90<br>75 | 13,076.90<br>75 | 3.8208 | 0.4986 | 13,238.21<br>96 |
| 2027    | 2.2446 | 11.3272 | 76.7680 | 0.1623 | 6.1209           | 0.2272          | 6.3245        | 2.9468            | 0.2253           | 3.1484         | 0.0000   | 16,017.69<br>46 | 16,017.69<br>46 | 3.2656 | 0.4886 | 16,192.52<br>63 |
| 2028    | 3.0477 | 16.9952 | 93.3559 | 0.2121 | 6.8692           | 0.2784          | 7.1476        | 1.8508            | 0.2747           | 2.1255         | 0.0000   | 21,211.89<br>82 | 21,211.89<br>82 | 3.7796 | 0.6083 | 21,487.66<br>74 |
| Maximum | 3.0477 | 16.9952 | 93.3559 | 0.2121 | 6.8692           | 0.2784          | 7.1476        | 2.9468            | 0.2747           | 3.1487         | 0.0000   | 21,211.89<br>82 | 21,211.89<br>82 | 3.8208 | 0.6083 | 21,487.66<br>74 |

|                      | ROG   | NOx   | СО     | SO2  | Fugitive<br>PM10 | Exhaust<br>PM10 | PM10<br>Total | Fugitive<br>PM2.5 | Exhaust<br>PM2.5 | PM2.5<br>Total | Bio- CO2 | NBio-CO2 | Total CO2 | CH4  | N20  | CO2e |
|----------------------|-------|-------|--------|------|------------------|-----------------|---------------|-------------------|------------------|----------------|----------|----------|-----------|------|------|------|
| Percent<br>Reduction | 59.39 | 73.56 | -37.74 | 0.00 | 45.56            | 85.97           | 50.80         | 51.12             | 84.97            | 59.37          | 0.00     | 0.00     | 0.00      | 0.00 | 0.00 | 0.00 |

CalEEMod Version: CalEEMod.2020.4.0 Page 8 of 36 Date: 1/21/2023 8:01 AM

#### Ontario International Airport South Airport Cargo Center Project - Phase 2 - South Coast Air Basin, Summer

#### EMFAC Off-Model Adjustment Factors for Gasoline Light Duty Vehicle to Account for the SAFE Vehicle Rule Applied

## 2.2 Overall Operational

#### **Unmitigated Operational**

|          | ROG    | NOx             | СО     | SO2             | Fugitive<br>PM10 | Exhaust<br>PM10 | PM10<br>Total   | Fugitive<br>PM2.5 | Exhaust<br>PM2.5 | PM2.5<br>Total  | Bio- CO2 | NBio- CO2 | Total CO2 | CH4             | N2O    | CO2e   |
|----------|--------|-----------------|--------|-----------------|------------------|-----------------|-----------------|-------------------|------------------|-----------------|----------|-----------|-----------|-----------------|--------|--------|
| Category |        |                 |        |                 | lb/d             | day             |                 |                   |                  |                 |          |           | lb/c      | day             |        |        |
| Area     | 6.5987 | 1.2300e-<br>003 | 0.1369 | 1.0000e-<br>005 |                  | 4.8000e-<br>004 | 4.8000e-<br>004 |                   | 4.8000e-<br>004  | 4.8000e-<br>004 |          | 0.2949    | 0.2949    | 7.6000e-<br>004 |        | 0.3139 |
| Energy   | 0.0000 | 0.0000          | 0.0000 | 0.0000          |                  | 0.0000          | 0.0000          |                   | 0.0000           | 0.0000          |          | 0.0000    | 0.0000    | 0.0000          | 0.0000 | 0.0000 |
| Mobile   | 0.0000 | 0.0000          | 0.0000 | 0.0000          | 0.0000           | 0.0000          | 0.0000          | 0.0000            | 0.0000           | 0.0000          |          | 0.0000    | 0.0000    | 0.0000          | 0.0000 | 0.0000 |
| Total    | 6.5987 | 1.2300e-<br>003 | 0.1369 | 1.0000e-<br>005 | 0.0000           | 4.8000e-<br>004 | 4.8000e-<br>004 | 0.0000            | 4.8000e-<br>004  | 4.8000e-<br>004 |          | 0.2949    | 0.2949    | 7.6000e-<br>004 | 0.0000 | 0.3139 |

#### **Mitigated Operational**

|          | ROG    | NOx             | CO     | SO2             | Fugitive<br>PM10 | Exhaust<br>PM10 | PM10<br>Total   | Fugitive<br>PM2.5 | Exhaust<br>PM2.5 | PM2.5<br>Total  | Bio- CO2 | NBio- CO2 | Total CO2 | CH4             | N2O    | CO2e   |
|----------|--------|-----------------|--------|-----------------|------------------|-----------------|-----------------|-------------------|------------------|-----------------|----------|-----------|-----------|-----------------|--------|--------|
| Category |        |                 |        |                 | lb/e             | day             |                 |                   |                  |                 |          |           | lb/c      | lay             |        |        |
| Area     | 6.5987 | 1.2300e-<br>003 | 0.1369 | 1.0000e-<br>005 |                  | 4.8000e-<br>004 | 4.8000e-<br>004 |                   | 4.8000e-<br>004  | 4.8000e-<br>004 |          | 0.2949    | 0.2949    | 7.6000e-<br>004 |        | 0.3139 |
| Energy   | 0.0000 | 0.0000          | 0.0000 | 0.0000          |                  | 0.0000          | 0.0000          |                   | 0.0000           | 0.0000          |          | 0.0000    | 0.0000    | 0.0000          | 0.0000 | 0.0000 |
| Mobile   | 0.0000 | 0.0000          | 0.0000 | 0.0000          | 0.0000           | 0.0000          | 0.0000          | 0.0000            | 0.0000           | 0.0000          |          | 0.0000    | 0.0000    | 0.0000          | 0.0000 | 0.0000 |
| Total    | 6.5987 | 1.2300e-<br>003 | 0.1369 | 1.0000e-<br>005 | 0.0000           | 4.8000e-<br>004 | 4.8000e-<br>004 | 0.0000            | 4.8000e-<br>004  | 4.8000e-<br>004 |          | 0.2949    | 0.2949    | 7.6000e-<br>004 | 0.0000 | 0.3139 |

#### EMFAC Off-Model Adjustment Factors for Gasoline Light Duty Vehicle to Account for the SAFE Vehicle Rule Applied

|                      | ROG  | NOx  | СО   | SO2  | Fugitive<br>PM10 | Exhaust<br>PM10 | PM10<br>Total | Fugitive<br>PM2.5 | Exhaust<br>PM2.5 | PM2.5<br>Total | Bio- CO2 | NBio-CO2 | Total CO2 | CH4  | N20  | CO2e |
|----------------------|------|------|------|------|------------------|-----------------|---------------|-------------------|------------------|----------------|----------|----------|-----------|------|------|------|
| Percent<br>Reduction | 0.00 | 0.00 | 0.00 | 0.00 | 0.00             | 0.00            | 0.00          | 0.00              | 0.00             | 0.00           | 0.00     | 0.00     | 0.00      | 0.00 | 0.00 | 0.00 |

## 3.0 Construction Detail

#### **Construction Phase**

| Phase<br>Number | Phase Name            | Phase Type            | Start Date | End Date  | Num Days<br>Week | Num Days | Phase Description |
|-----------------|-----------------------|-----------------------|------------|-----------|------------------|----------|-------------------|
| 1               | Demolition            | Demolition            | 9/14/2025  | 1/13/2026 | 5                | 87       |                   |
| 2               | Site Preparation      | Site Preparation      | 12/6/2026  | 5/25/2027 | 5                | 122      |                   |
| 3               | Building Construction | Building Construction | 8/8/2027   | 8/10/2028 | 5                | 264      |                   |
| 4               | Apron Paving          | Paving                | 10/25/2027 | 5/26/2028 | 5                | 155      |                   |
| 5               | MHE Installation      | Building Construction | 2/20/2028  | 12/6/2028 | 5                | 208      |                   |

Acres of Grading (Site Preparation Phase): 35

Acres of Grading (Grading Phase): 0

Acres of Paving: 26

Residential Indoor: 0; Residential Outdoor: 0; Non-Residential Indoor: 0; Non-Residential Outdoor: 0; Striped Parking Area: 0 (Architectural Coating – sqft)

#### **OffRoad Equipment**

| Phase Name | Offroad Equipment Type            | Amount | Usage Hours | Horse Power | Load Factor |
|------------|-----------------------------------|--------|-------------|-------------|-------------|
| Demolition | Concrete/Industrial Saws          | 0      | 8.00        | 81          | 0.73        |
| Demolition | Excavators                        | 3      | 8.00        | 450         | 0.38        |
| Demolition | Other Construction Equipment      | 3      | 8.00        | 425         | 0.42        |
| Demolition | Other Material Handling Equipment | 1      | 8.00        | 168         | 0.40        |
| Demolition | Other Material Handling Equipment | 1      | 8.00        | 168         | 0.40        |
| Demolition | Rubber Tired Dozers               | 2      | 8.00        | 247         | 0.40        |

#### EMFAC Off-Model Adjustment Factors for Gasoline Light Duty Vehicle to Account for the SAFE Vehicle Rule Applied

| Site Preparation      | Excavators                   | 3 | 8.00 | 425 | 0.38  |
|-----------------------|------------------------------|---|------|-----|-------|
|                       |                              |   |      |     | ,<br> |
| Site Preparation      | Off-Highway Trucks           | 3 |      | 300 |       |
| Site Preparation      | Plate Compactors             | 2 | 8.00 | 250 | 0.43  |
| Site Preparation      | Rollers                      | 2 | 8.00 | 120 | 0.38  |
| Site Preparation      | Rubber Tired Dozers          | 2 | 8.00 | 250 | 0.40  |
| Site Preparation      | Skid Steer Loaders           | 2 | 8.00 | 225 | 0.37  |
| Site Preparation      | Tractors/Loaders/Backhoes    | 0 | 8.00 | 97  | 0.37  |
| Building Construction | Aerial Lifts                 | 5 | 8.00 | 75  | 0.31  |
| Building Construction | Cranes                       | 2 | 7.00 | 231 | 0.29  |
| Building Construction | Forklifts                    | 0 | 8.00 | 89  | 0.20  |
| Building Construction | Generator Sets               | 1 | 8.00 | 84  | 0.74  |
| Building Construction | Pumps                        | 1 | 8.00 | 200 | 0.74  |
| Building Construction | Tractors/Loaders/Backhoes    | 3 | 7.00 | 97  | 0.37  |
| Building Construction | Tractors/Loaders/Backhoes    | 2 | 8.00 | 120 | 0.37  |
| Building Construction | Welders                      | 1 | 8.00 | 46  | 0.45  |
| Apron Paving          | Graders                      | 1 | 8.00 | 200 | 0.41  |
| Apron Paving          | Other Construction Equipment | 1 | 8.00 | 385 | 0.42  |
| Apron Paving          | Pavers                       | 2 | 8.00 | 350 | 0.42  |
| Apron Paving          | Paving Equipment             | 2 | 8.00 | 132 | 0.36  |
| Apron Paving          | Rollers                      | 2 | 8.00 | 120 | 0.38  |
| MHE Installation      | Aerial Lifts                 | 3 | 8.00 | 75  | 0.31  |
| MHE Installation      | Cranes                       | 0 | 7.00 | 231 | 0.29  |
| MHE Installation      | Forklifts                    | 3 | 8.00 | 50  | 0.20  |
| MHE Installation      | Generator Sets               | 0 | 8.00 | 84  | 0.74  |
| MHE Installation      | Tractors/Loaders/Backhoes    | 1 | 8.00 | 120 | 0.37  |
| MHE Installation      | Welders                      | 2 | 8.00 | 10  | 0.45  |
|                       |                              |   |      |     |       |

CalEEMod Version: CalEEMod.2020.4.0 Page 11 of 36 Date: 1/21/2023 8:01 AM

Ontario International Airport South Airport Cargo Center Project - Phase 2 - South Coast Air Basin, Summer

#### EMFAC Off-Model Adjustment Factors for Gasoline Light Duty Vehicle to Account for the SAFE Vehicle Rule Applied

| Phase Name            | Offroad Equipment<br>Count | Worker Trip<br>Number | Vendor Trip<br>Number | Hauling Trip<br>Number | Worker Trip<br>Length | Vendor Trip<br>Length | Hauling Trip<br>Length | Worker Vehicle<br>Class | Vendor<br>Vehicle Class | Hauling<br>Vehicle Class |
|-----------------------|----------------------------|-----------------------|-----------------------|------------------------|-----------------------|-----------------------|------------------------|-------------------------|-------------------------|--------------------------|
| Demolition            | 10                         | 20.00                 | 0.00                  | 1,966.00               | 14.70                 | 6.90                  | 20.00                  | LD_Mix                  | HDT_Mix                 | HHDT                     |
| Site Preparation      | 14                         | 35.00                 | 0.00                  | 6,250.00               | 14.70                 | 6.90                  | 20.00                  | LD_Mix                  | HDT_Mix                 | HHDT                     |
| Building Construction | 15                         | 240.00                | 100.00                | 0.00                   | 14.70                 | 6.90                  | 20.00                  | LD_Mix                  | HDT_Mix                 | HHDT                     |
| Apron Paving          | 8                          | 20.00                 | 0.00                  | 0.00                   | 14.70                 | 6.90                  | 20.00                  | LD_Mix                  | HDT_Mix                 | HHDT                     |
| MHE Installation      | 9                          | 240.00                | 100.00                | 0.00                   | 14.70                 | 6.90                  | 20.00                  | LD_Mix                  | HDT_Mix                 | HHDT                     |

#### **3.1 Mitigation Measures Construction**

Use Cleaner Engines for Construction Equipment

Water Exposed Area

Reduce Vehicle Speed on Unpaved Roads

#### 3.2 **Demolition - 2025**

|               | ROG    | NOx     | СО      | SO2    | Fugitive<br>PM10 | Exhaust<br>PM10 | PM10<br>Total | Fugitive<br>PM2.5 | Exhaust<br>PM2.5 | PM2.5<br>Total | Bio- CO2 | NBio- CO2       | Total CO2       | CH4    | N2O | CO2e            |
|---------------|--------|---------|---------|--------|------------------|-----------------|---------------|-------------------|------------------|----------------|----------|-----------------|-----------------|--------|-----|-----------------|
| Category      |        |         |         |        | lb/d             | day             |               |                   |                  |                |          |                 | lb/d            | lay    |     |                 |
| Fugitive Dust |        |         |         |        | 4.8912           | 0.0000          | 4.8912        | 0.7406            | 0.0000           | 0.7406         |          |                 | 0.0000          |        |     | 0.0000          |
| Off-Road      | 4.3771 | 37.8053 | 35.8391 | 0.1191 |                  | 1.5458          | 1.5458        |                   | 1.4221           | 1.4221         |          | 11,526.78<br>94 | 11,526.78<br>94 | 3.7280 |     | 11,619.98<br>93 |
| Total         | 4.3771 | 37.8053 | 35.8391 | 0.1191 | 4.8912           | 1.5458          | 6.4369        | 0.7406            | 1.4221           | 2.1627         |          | 11,526.78<br>94 | 11,526.78<br>94 | 3.7280 |     | 11,619.98<br>93 |

CalEEMod Version: CalEEMod.2020.4.0 Page 12 of 36 Date: 1/21/2023 8:01 AM

#### Ontario International Airport South Airport Cargo Center Project - Phase 2 - South Coast Air Basin, Summer

#### EMFAC Off-Model Adjustment Factors for Gasoline Light Duty Vehicle to Account for the SAFE Vehicle Rule Applied

3.2 Demolition - 2025
<u>Unmitigated Construction Off-Site</u>

|          | ROG    | NOx    | СО     | SO2             | Fugitive<br>PM10 | Exhaust<br>PM10 | PM10<br>Total | Fugitive<br>PM2.5 | Exhaust<br>PM2.5 | PM2.5<br>Total | Bio- CO2 | NBio- CO2      | Total CO2      | CH4             | N2O             | CO2e           |
|----------|--------|--------|--------|-----------------|------------------|-----------------|---------------|-------------------|------------------|----------------|----------|----------------|----------------|-----------------|-----------------|----------------|
| Category |        |        |        |                 | lb/d             | day             |               |                   |                  |                |          |                | lb/d           | day             |                 |                |
| Hauling  | 0.0468 | 2.7736 | 0.7997 | 0.0126          | 0.3951           | 0.0197          | 0.4148        | 0.1083            | 0.0188           | 0.1271         |          | 1,389.591<br>9 | 1,389.591<br>9 | 0.0888          | 0.2212          | 1,457.722<br>4 |
| Vendor   | 0.0000 | 0.0000 | 0.0000 | 0.0000          | 0.0000           | 0.0000          | 0.0000        | 0.0000            | 0.0000           | 0.0000         |          | 0.0000         | 0.0000         | 0.0000          | 0.0000          | 0.0000         |
| Worker   | 0.0554 | 0.0343 | 0.6087 | 1.8300e-<br>003 | 0.2236           | 1.1600e-<br>003 | 0.2247        | 0.0593            | 1.0600e-<br>003  | 0.0604         |          | 191.0240       | 191.0240       | 3.9200e-<br>003 | 3.9200e-<br>003 | 192.2908       |
| Total    | 0.1022 | 2.8079 | 1.4084 | 0.0144          | 0.6187           | 0.0208          | 0.6395        | 0.1676            | 0.0199           | 0.1874         |          | 1,580.615<br>9 | 1,580.615<br>9 | 0.0928          | 0.2251          | 1,650.013<br>2 |

|               | ROG    | NOx    | СО      | SO2    | Fugitive<br>PM10 | Exhaust<br>PM10 | PM10<br>Total | Fugitive<br>PM2.5 | Exhaust<br>PM2.5 | PM2.5<br>Total | Bio- CO2 | NBio- CO2       | Total CO2       | CH4    | N2O  | CO2e            |
|---------------|--------|--------|---------|--------|------------------|-----------------|---------------|-------------------|------------------|----------------|----------|-----------------|-----------------|--------|------|-----------------|
| Category      |        |        |         |        | lb/d             | day             |               |                   |                  |                |          |                 | lb/d            | day    |      |                 |
| Fugitive Dust |        |        |         |        | 1.9076           | 0.0000          | 1.9076        | 0.2888            | 0.0000           | 0.2888         |          |                 | 0.0000          |        | <br> | 0.0000          |
| Off-Road      | 1.4609 | 6.3304 | 57.1209 | 0.1191 | <br>             | 0.1948          | 0.1948        |                   | 0.1948           | 0.1948         | 0.0000   | 11,526.78<br>94 | 11,526.78<br>94 | 3.7280 | <br> | 11,619.98<br>93 |
| Total         | 1.4609 | 6.3304 | 57.1209 | 0.1191 | 1.9076           | 0.1948          | 2.1023        | 0.2888            | 0.1948           | 0.4836         | 0.0000   | 11,526.78<br>94 | 11,526.78<br>94 | 3.7280 |      | 11,619.98<br>93 |

CalEEMod Version: CalEEMod.2020.4.0 Page 13 of 36 Date: 1/21/2023 8:01 AM

#### Ontario International Airport South Airport Cargo Center Project - Phase 2 - South Coast Air Basin, Summer

#### EMFAC Off-Model Adjustment Factors for Gasoline Light Duty Vehicle to Account for the SAFE Vehicle Rule Applied

3.2 Demolition - 2025

<u>Mitigated Construction Off-Site</u>

|          | ROG    | NOx    | CO     | SO2             | Fugitive<br>PM10 | Exhaust<br>PM10 | PM10<br>Total | Fugitive<br>PM2.5 | Exhaust<br>PM2.5 | PM2.5<br>Total | Bio- CO2 | NBio- CO2      | Total CO2      | CH4             | N2O             | CO2e           |
|----------|--------|--------|--------|-----------------|------------------|-----------------|---------------|-------------------|------------------|----------------|----------|----------------|----------------|-----------------|-----------------|----------------|
| Category |        |        |        |                 | lb/d             | day             |               |                   |                  |                |          |                | lb/d           | day             |                 |                |
| Hauling  | 0.0468 | 2.7736 | 0.7997 | 0.0126          | 0.3951           | 0.0197          | 0.4148        | 0.1083            | 0.0188           | 0.1271         |          | 1,389.591<br>9 | 1,389.591<br>9 | 0.0888          | 0.2212          | 1,457.722<br>4 |
| Vendor   | 0.0000 | 0.0000 | 0.0000 | 0.0000          | 0.0000           | 0.0000          | 0.0000        | 0.0000            | 0.0000           | 0.0000         |          | 0.0000         | 0.0000         | 0.0000          | 0.0000          | 0.0000         |
| Worker   | 0.0554 | 0.0343 | 0.6087 | 1.8300e-<br>003 | 0.2236           | 1.1600e-<br>003 | 0.2247        | 0.0593            | 1.0600e-<br>003  | 0.0604         |          | 191.0240       | 191.0240       | 3.9200e-<br>003 | 3.9200e-<br>003 | 192.2908       |
| Total    | 0.1022 | 2.8079 | 1.4084 | 0.0144          | 0.6187           | 0.0208          | 0.6395        | 0.1676            | 0.0199           | 0.1874         |          | 1,580.615<br>9 | 1,580.615<br>9 | 0.0928          | 0.2251          | 1,650.013<br>2 |

## 3.2 **Demolition - 2026**

|               | ROG    | NOx     | CO      | SO2    | Fugitive<br>PM10 | Exhaust<br>PM10 | PM10<br>Total | Fugitive<br>PM2.5 | Exhaust<br>PM2.5 | PM2.5<br>Total | Bio- CO2 | NBio- CO2       | Total CO2       | CH4    | N2O  | CO2e            |
|---------------|--------|---------|---------|--------|------------------|-----------------|---------------|-------------------|------------------|----------------|----------|-----------------|-----------------|--------|------|-----------------|
| Category      |        |         |         |        | lb/d             | day             |               |                   |                  |                |          |                 | lb/c            | day    |      |                 |
| Fugitive Dust |        |         |         |        | 4.8912           | 0.0000          | 4.8912        | 0.7406            | 0.0000           | 0.7406         |          |                 | 0.0000          |        | <br> | 0.0000          |
| Off-Road      | 4.3771 | 37.8053 | 35.8391 | 0.1191 |                  | 1.5458          | 1.5458        |                   | 1.4221           | 1.4221         |          | 11,526.78<br>94 | 11,526.78<br>94 | 3.7280 | <br> | 11,619.98<br>93 |
| Total         | 4.3771 | 37.8053 | 35.8391 | 0.1191 | 4.8912           | 1.5458          | 6.4369        | 0.7406            | 1.4221           | 2.1627         |          | 11,526.78<br>94 | 11,526.78<br>94 | 3.7280 |      | 11,619.98<br>93 |

CalEEMod Version: CalEEMod.2020.4.0 Page 14 of 36 Date: 1/21/2023 8:01 AM

#### Ontario International Airport South Airport Cargo Center Project - Phase 2 - South Coast Air Basin, Summer

#### EMFAC Off-Model Adjustment Factors for Gasoline Light Duty Vehicle to Account for the SAFE Vehicle Rule Applied

# 3.2 Demolition - 2026 <u>Unmitigated Construction Off-Site</u>

|          | ROG    | NOx    | CO     | SO2             | Fugitive<br>PM10 | Exhaust<br>PM10 | PM10<br>Total | Fugitive<br>PM2.5 | Exhaust<br>PM2.5 | PM2.5<br>Total | Bio- CO2 | NBio- CO2      | Total CO2      | CH4             | N2O             | CO2e           |
|----------|--------|--------|--------|-----------------|------------------|-----------------|---------------|-------------------|------------------|----------------|----------|----------------|----------------|-----------------|-----------------|----------------|
| Category |        |        |        |                 | lb/d             | day             |               |                   |                  |                |          |                | lb/d           | day             |                 |                |
| Hauling  | 0.0463 | 2.7439 | 0.8078 | 0.0123          | 0.3951           | 0.0196          | 0.4147        | 0.1083            | 0.0187           | 0.1270         |          | 1,363.439<br>1 | 1,363.439<br>1 | 0.0892          | 0.2171          | 1,430.359<br>7 |
| Vendor   | 0.0000 | 0.0000 | 0.0000 | 0.0000          | 0.0000           | 0.0000          | 0.0000        | 0.0000            | 0.0000           | 0.0000         |          | 0.0000         | 0.0000         | 0.0000          | 0.0000          | 0.0000         |
| Worker   | 0.0521 | 0.0312 | 0.5726 | 1.7800e-<br>003 | 0.2236           | 1.1000e-<br>003 | 0.2247        | 0.0593            | 1.0100e-<br>003  | 0.0603         |          | 186.6790       | 186.6790       | 3.5600e-<br>003 | 3.7000e-<br>003 | 187.8706       |
| Total    | 0.0985 | 2.7750 | 1.3804 | 0.0141          | 0.6187           | 0.0207          | 0.6393        | 0.1676            | 0.0197           | 0.1873         |          | 1,550.118<br>1 | 1,550.118<br>1 | 0.0928          | 0.2208          | 1,618.230<br>3 |

|               | ROG    | NOx    | CO      | SO2    | Fugitive<br>PM10 | Exhaust<br>PM10 | PM10<br>Total | Fugitive<br>PM2.5 | Exhaust<br>PM2.5 | PM2.5<br>Total | Bio- CO2 | NBio- CO2       | Total CO2       | CH4    | N2O  | CO2e            |
|---------------|--------|--------|---------|--------|------------------|-----------------|---------------|-------------------|------------------|----------------|----------|-----------------|-----------------|--------|------|-----------------|
| Category      |        |        |         |        | lb/d             | day             |               |                   |                  |                |          |                 | lb/d            | day    |      |                 |
| Fugitive Dust |        |        |         |        | 1.9076           | 0.0000          | 1.9076        | 0.2888            | 0.0000           | 0.2888         |          |                 | 0.0000          |        | <br> | 0.0000          |
| Off-Road      | 1.4609 | 6.3304 | 57.1209 | 0.1191 |                  | 0.1948          | 0.1948        | <br>              | 0.1948           | 0.1948         | 0.0000   | 11,526.78<br>94 | 11,526.78<br>94 | 3.7280 | <br> | 11,619.98<br>93 |
| Total         | 1.4609 | 6.3304 | 57.1209 | 0.1191 | 1.9076           | 0.1948          | 2.1023        | 0.2888            | 0.1948           | 0.4836         | 0.0000   | 11,526.78<br>94 | 11,526.78<br>94 | 3.7280 |      | 11,619.98<br>93 |

CalEEMod Version: CalEEMod.2020.4.0 Page 15 of 36 Date: 1/21/2023 8:01 AM

#### Ontario International Airport South Airport Cargo Center Project - Phase 2 - South Coast Air Basin, Summer

#### EMFAC Off-Model Adjustment Factors for Gasoline Light Duty Vehicle to Account for the SAFE Vehicle Rule Applied

3.2 Demolition - 2026

<u>Mitigated Construction Off-Site</u>

|          | ROG    | NOx    | СО     | SO2             | Fugitive<br>PM10 | Exhaust<br>PM10 | PM10<br>Total | Fugitive<br>PM2.5 | Exhaust<br>PM2.5 | PM2.5<br>Total | Bio- CO2 | NBio- CO2      | Total CO2      | CH4             | N2O             | CO2e           |
|----------|--------|--------|--------|-----------------|------------------|-----------------|---------------|-------------------|------------------|----------------|----------|----------------|----------------|-----------------|-----------------|----------------|
| Category |        |        |        |                 | lb/d             | day             |               |                   |                  |                |          |                | lb/d           | day             |                 |                |
| Hauling  | 0.0463 | 2.7439 | 0.8078 | 0.0123          | 0.3951           | 0.0196          | 0.4147        | 0.1083            | 0.0187           | 0.1270         |          | 1,363.439<br>1 | 1,363.439<br>1 | 0.0892          | 0.2171          | 1,430.359<br>7 |
| Vendor   | 0.0000 | 0.0000 | 0.0000 | 0.0000          | 0.0000           | 0.0000          | 0.0000        | 0.0000            | 0.0000           | 0.0000         |          | 0.0000         | 0.0000         | 0.0000          | 0.0000          | 0.0000         |
| Worker   | 0.0521 | 0.0312 | 0.5726 | 1.7800e-<br>003 | 0.2236           | 1.1000e-<br>003 | 0.2247        | 0.0593            | 1.0100e-<br>003  | 0.0603         |          | 186.6790       | 186.6790       | 3.5600e-<br>003 | 3.7000e-<br>003 | 187.8706       |
| Total    | 0.0985 | 2.7750 | 1.3804 | 0.0141          | 0.6187           | 0.0207          | 0.6393        | 0.1676            | 0.0197           | 0.1873         |          | 1,550.118<br>1 | 1,550.118<br>1 | 0.0928          | 0.2208          | 1,618.230<br>3 |

#### 3.3 Site Preparation - 2026

|               | ROG    | NOx     | CO      | SO2    | Fugitive<br>PM10 | Exhaust<br>PM10 | PM10<br>Total | Fugitive<br>PM2.5 | Exhaust<br>PM2.5 | PM2.5<br>Total | Bio- CO2 | NBio- CO2      | Total CO2      | CH4    | N2O  | CO2e           |
|---------------|--------|---------|---------|--------|------------------|-----------------|---------------|-------------------|------------------|----------------|----------|----------------|----------------|--------|------|----------------|
| Category      |        |         |         |        | lb/d             | day             |               |                   |                  |                |          |                | lb/d           | lay    |      |                |
| Fugitive Dust |        |         |         |        | 12.3948          | 0.0000          | 12.3948       | 6.6603            | 0.0000           | 6.6603         |          |                | 0.0000         |        | <br> | 0.0000         |
| Off-Road      | 3.7759 | 30.3763 | 27.7186 | 0.0963 |                  | 1.2540          | 1.2540        |                   | 1.1537           | 1.1537         |          | 9,319.834<br>8 | 9,319.834<br>8 | 3.0142 |      | 9,395.190<br>4 |
| Total         | 3.7759 | 30.3763 | 27.7186 | 0.0963 | 12.3948          | 1.2540          | 13.6488       | 6.6603            | 1.1537           | 7.8140         |          | 9,319.834<br>8 | 9,319.834<br>8 | 3.0142 |      | 9,395.190<br>4 |

CalEEMod Version: CalEEMod.2020.4.0 Page 16 of 36 Date: 1/21/2023 8:01 AM

#### Ontario International Airport South Airport Cargo Center Project - Phase 2 - South Coast Air Basin, Summer

#### EMFAC Off-Model Adjustment Factors for Gasoline Light Duty Vehicle to Account for the SAFE Vehicle Rule Applied

## 3.3 Site Preparation - 2026

#### **Unmitigated Construction Off-Site**

|          | ROG    | NOx    | CO     | SO2             | Fugitive<br>PM10 | Exhaust<br>PM10 | PM10<br>Total | Fugitive<br>PM2.5 | Exhaust<br>PM2.5 | PM2.5<br>Total | Bio- CO2 | NBio- CO2      | Total CO2      | CH4             | N2O             | CO2e           |
|----------|--------|--------|--------|-----------------|------------------|-----------------|---------------|-------------------|------------------|----------------|----------|----------------|----------------|-----------------|-----------------|----------------|
| Category |        |        |        |                 | lb/d             | day             |               |                   |                  |                |          |                | lb/d           | day             |                 |                |
| Hauling  | 0.1050 | 6.2204 | 1.8312 | 0.0279          | 0.8957           | 0.0444          | 0.9401        | 0.2455            | 0.0425           | 0.2880         |          | 3,090.947<br>8 | 3,090.947<br>8 | 0.2022          | 0.4921          | 3,242.658<br>2 |
| Vendor   | 0.0000 | 0.0000 | 0.0000 | 0.0000          | 0.0000           | 0.0000          | 0.0000        | 0.0000            | 0.0000           | 0.0000         |          | 0.0000         | 0.0000         | 0.0000          | 0.0000          | 0.0000         |
| Worker   | 0.0912 | 0.0545 | 1.0020 | 3.1100e-<br>003 | 0.3912           | 1.9200e-<br>003 | 0.3931        | 0.1038            | 1.7700e-<br>003  | 0.1055         |          | 326.6883       | 326.6883       | 6.2300e-<br>003 | 6.4800e-<br>003 | 328.7736       |
| Total    | 0.1962 | 6.2749 | 2.8333 | 0.0310          | 1.2870           | 0.0463          | 1.3333        | 0.3493            | 0.0442           | 0.3935         |          | 3,417.636<br>1 | 3,417.636<br>1 | 0.2085          | 0.4986          | 3,571.431<br>8 |

|               | ROG         | NOx    | CO      | SO2    | Fugitive<br>PM10 | Exhaust<br>PM10 | PM10<br>Total | Fugitive<br>PM2.5 | Exhaust<br>PM2.5 | PM2.5<br>Total | Bio- CO2 | NBio- CO2      | Total CO2      | CH4    | N2O | CO2e           |
|---------------|-------------|--------|---------|--------|------------------|-----------------|---------------|-------------------|------------------|----------------|----------|----------------|----------------|--------|-----|----------------|
| Category      |             |        |         |        | lb/d             | day             |               |                   |                  |                |          |                | lb/d           | day    |     |                |
| Fugitive Dust | :<br>:<br>: |        |         |        | 4.8340           | 0.0000          | 4.8340        | 2.5975            | 0.0000           | 2.5975         | i<br>i   | <br>           | 0.0000         |        |     | 0.0000         |
| Off-Road      | 1.1828      | 5.1253 | 45.7810 | 0.0963 |                  | 0.1577          | 0.1577        |                   | 0.1577           | 0.1577         | 0.0000   | 9,319.834<br>8 | 9,319.834<br>8 | 3.0142 |     | 9,395.190<br>3 |
| Total         | 1.1828      | 5.1253 | 45.7810 | 0.0963 | 4.8340           | 0.1577          | 4.9917        | 2.5975            | 0.1577           | 2.7552         | 0.0000   | 9,319.834<br>8 | 9,319.834<br>8 | 3.0142 |     | 9,395.190<br>3 |

CalEEMod Version: CalEEMod.2020.4.0 Page 17 of 36 Date: 1/21/2023 8:01 AM

#### Ontario International Airport South Airport Cargo Center Project - Phase 2 - South Coast Air Basin, Summer

#### EMFAC Off-Model Adjustment Factors for Gasoline Light Duty Vehicle to Account for the SAFE Vehicle Rule Applied

## 3.3 Site Preparation - 2026

**Mitigated Construction Off-Site** 

|          | ROG    | NOx    | CO     | SO2             | Fugitive<br>PM10 | Exhaust<br>PM10 | PM10<br>Total | Fugitive<br>PM2.5 | Exhaust<br>PM2.5 | PM2.5<br>Total | Bio- CO2 | NBio- CO2      | Total CO2      | CH4             | N2O             | CO2e           |
|----------|--------|--------|--------|-----------------|------------------|-----------------|---------------|-------------------|------------------|----------------|----------|----------------|----------------|-----------------|-----------------|----------------|
| Category |        |        |        |                 | lb/d             | day             |               |                   |                  |                |          |                | lb/d           | lay             |                 |                |
| Hauling  | 0.1050 | 6.2204 | 1.8312 | 0.0279          | 0.8957           | 0.0444          | 0.9401        | 0.2455            | 0.0425           | 0.2880         |          | 3,090.947<br>8 | 3,090.947<br>8 | 0.2022          | 0.4921          | 3,242.658<br>2 |
| Vendor   | 0.0000 | 0.0000 | 0.0000 | 0.0000          | 0.0000           | 0.0000          | 0.0000        | 0.0000            | 0.0000           | 0.0000         |          | 0.0000         | 0.0000         | 0.0000          | 0.0000          | 0.0000         |
| Worker   | 0.0912 | 0.0545 | 1.0020 | 3.1100e-<br>003 | 0.3912           | 1.9200e-<br>003 | 0.3931        | 0.1038            | 1.7700e-<br>003  | 0.1055         |          | 326.6883       | 326.6883       | 6.2300e-<br>003 | 6.4800e-<br>003 | 328.7736       |
| Total    | 0.1962 | 6.2749 | 2.8333 | 0.0310          | 1.2870           | 0.0463          | 1.3333        | 0.3493            | 0.0442           | 0.3935         |          | 3,417.636<br>1 | 3,417.636<br>1 | 0.2085          | 0.4986          | 3,571.431<br>8 |

#### 3.3 Site Preparation - 2027

|               | ROG                | NOx     | СО      | SO2    | Fugitive<br>PM10 | Exhaust<br>PM10 | PM10<br>Total | Fugitive<br>PM2.5 | Exhaust<br>PM2.5 | PM2.5<br>Total | Bio- CO2 | NBio- CO2      | Total CO2      | CH4    | N2O | CO2e           |
|---------------|--------------------|---------|---------|--------|------------------|-----------------|---------------|-------------------|------------------|----------------|----------|----------------|----------------|--------|-----|----------------|
| Category      |                    |         |         |        | lb/d             | day             |               |                   |                  |                |          |                | lb/c           | lay    |     |                |
| Fugitive Dust | i<br> <br> -<br> - |         |         |        | 12.3948          | 0.0000          | 12.3948       | 6.6603            | 0.0000           | 6.6603         |          |                | 0.0000         |        |     | 0.0000         |
| Off-Road      | 3.7759             | 30.3763 | 27.7186 | 0.0963 |                  | 1.2540          | 1.2540        |                   | 1.1537           | 1.1537         |          | 9,319.834<br>8 | 9,319.834<br>8 | 3.0142 |     | 9,395.190<br>4 |
| Total         | 3.7759             | 30.3763 | 27.7186 | 0.0963 | 12.3948          | 1.2540          | 13.6488       | 6.6603            | 1.1537           | 7.8140         |          | 9,319.834<br>8 | 9,319.834<br>8 | 3.0142 |     | 9,395.190<br>4 |

CalEEMod Version: CalEEMod.2020.4.0 Page 18 of 36 Date: 1/21/2023 8:01 AM

#### Ontario International Airport South Airport Cargo Center Project - Phase 2 - South Coast Air Basin, Summer

#### EMFAC Off-Model Adjustment Factors for Gasoline Light Duty Vehicle to Account for the SAFE Vehicle Rule Applied

## 3.3 Site Preparation - 2027

#### **Unmitigated Construction Off-Site**

|          | ROG    | NOx    | CO     | SO2             | Fugitive<br>PM10 | Exhaust<br>PM10 | PM10<br>Total | Fugitive<br>PM2.5 | Exhaust<br>PM2.5 | PM2.5<br>Total | Bio- CO2 | NBio- CO2      | Total CO2      | CH4             | N2O             | CO2e           |
|----------|--------|--------|--------|-----------------|------------------|-----------------|---------------|-------------------|------------------|----------------|----------|----------------|----------------|-----------------|-----------------|----------------|
| Category |        |        |        |                 | lb/d             | day             |               |                   |                  |                |          |                | lb/d           | lay             |                 |                |
| Hauling  | 0.1039 | 6.1519 | 1.8456 | 0.0273          | 0.8957           | 0.0441          | 0.9399        | 0.2455            | 0.0422           | 0.2877         |          | 3,029.178<br>4 | 3,029.178<br>4 | 0.2022          | 0.4824          | 3,177.997<br>2 |
| Vendor   | 0.0000 | 0.0000 | 0.0000 | 0.0000          | 0.0000           | 0.0000          | 0.0000        | 0.0000            | 0.0000           | 0.0000         |          | 0.0000         | 0.0000         | 0.0000          | 0.0000          | 0.0000         |
| Worker   | 0.0861 | 0.0499 | 0.9485 | 3.0200e-<br>003 | 0.3912           | 1.8000e-<br>003 | 0.3930        | 0.1038            | 1.6600e-<br>003  | 0.1054         |          | 319.9636       | 319.9636       | 5.6900e-<br>003 | 6.1500e-<br>003 | 321.9386       |
| Total    | 0.1900 | 6.2018 | 2.7941 | 0.0303          | 1.2870           | 0.0459          | 1.3329        | 0.3492            | 0.0439           | 0.3931         |          | 3,349.142<br>1 | 3,349.142<br>1 | 0.2079          | 0.4886          | 3,499.935<br>9 |

|               | ROG    | NOx    | CO      | SO2    | Fugitive<br>PM10 | Exhaust<br>PM10 | PM10<br>Total | Fugitive<br>PM2.5 | Exhaust<br>PM2.5 | PM2.5<br>Total | Bio- CO2 | NBio- CO2      | Total CO2      | CH4    | N2O  | CO2e           |
|---------------|--------|--------|---------|--------|------------------|-----------------|---------------|-------------------|------------------|----------------|----------|----------------|----------------|--------|------|----------------|
| Category      |        |        |         |        | lb/d             | day             |               |                   |                  |                |          |                | lb/c           | day    |      |                |
| Fugitive Dust |        |        |         |        | 4.8340           | 0.0000          | 4.8340        | 2.5975            | 0.0000           | 2.5975         |          |                | 0.0000         |        | <br> | 0.0000         |
| Off-Road      | 1.1828 | 5.1253 | 45.7810 | 0.0963 |                  | 0.1577          | 0.1577        | <br>              | 0.1577           | 0.1577         | 0.0000   | 9,319.834<br>8 | 9,319.834<br>8 | 3.0142 | <br> | 9,395.190<br>3 |
| Total         | 1.1828 | 5.1253 | 45.7810 | 0.0963 | 4.8340           | 0.1577          | 4.9917        | 2.5975            | 0.1577           | 2.7552         | 0.0000   | 9,319.834<br>8 | 9,319.834<br>8 | 3.0142 |      | 9,395.190<br>3 |

CalEEMod Version: CalEEMod.2020.4.0 Page 19 of 36 Date: 1/21/2023 8:01 AM

#### Ontario International Airport South Airport Cargo Center Project - Phase 2 - South Coast Air Basin, Summer

#### EMFAC Off-Model Adjustment Factors for Gasoline Light Duty Vehicle to Account for the SAFE Vehicle Rule Applied

## 3.3 Site Preparation - 2027

#### **Mitigated Construction Off-Site**

|          | ROG    | NOx    | CO     | SO2             | Fugitive<br>PM10 | Exhaust<br>PM10 | PM10<br>Total | Fugitive<br>PM2.5 | Exhaust<br>PM2.5 | PM2.5<br>Total | Bio- CO2 | NBio- CO2      | Total CO2      | CH4             | N2O             | CO2e           |
|----------|--------|--------|--------|-----------------|------------------|-----------------|---------------|-------------------|------------------|----------------|----------|----------------|----------------|-----------------|-----------------|----------------|
| Category |        |        |        |                 | lb/d             | day             |               |                   |                  |                |          |                | lb/d           | lay             |                 |                |
| Hauling  | 0.1039 | 6.1519 | 1.8456 | 0.0273          | 0.8957           | 0.0441          | 0.9399        | 0.2455            | 0.0422           | 0.2877         |          | 3,029.178<br>4 | 3,029.178<br>4 | 0.2022          | 0.4824          | 3,177.997<br>2 |
| Vendor   | 0.0000 | 0.0000 | 0.0000 | 0.0000          | 0.0000           | 0.0000          | 0.0000        | 0.0000            | 0.0000           | 0.0000         |          | 0.0000         | 0.0000         | 0.0000          | 0.0000          | 0.0000         |
| Worker   | 0.0861 | 0.0499 | 0.9485 | 3.0200e-<br>003 | 0.3912           | 1.8000e-<br>003 | 0.3930        | 0.1038            | 1.6600e-<br>003  | 0.1054         |          | 319.9636       | 319.9636       | 5.6900e-<br>003 | 6.1500e-<br>003 | 321.9386       |
| Total    | 0.1900 | 6.2018 | 2.7941 | 0.0303          | 1.2870           | 0.0459          | 1.3329        | 0.3492            | 0.0439           | 0.3931         |          | 3,349.142<br>1 | 3,349.142<br>1 | 0.2079          | 0.4886          | 3,499.935<br>9 |

## 3.4 Building Construction - 2027

|          | ROG    | NOx     | CO      | SO2    | Fugitive<br>PM10 | Exhaust<br>PM10 | PM10<br>Total | Fugitive<br>PM2.5 | Exhaust<br>PM2.5 | PM2.5<br>Total | Bio- CO2 | NBio- CO2      | Total CO2      | CH4    | N2O  | CO2e           |
|----------|--------|---------|---------|--------|------------------|-----------------|---------------|-------------------|------------------|----------------|----------|----------------|----------------|--------|------|----------------|
| Category |        |         |         |        | lb/d             | day             |               |                   |                  |                |          |                | lb/c           | lay    |      |                |
| Off-Road | 2.3250 | 21.8963 | 28.8657 | 0.0608 |                  | 0.7765          | 0.7765        | <br>              | 0.7313           | 0.7313         |          | 5,800.100<br>4 | 5,800.100<br>4 | 1.2068 | <br> | 5,830.269<br>9 |
| Total    | 2.3250 | 21.8963 | 28.8657 | 0.0608 |                  | 0.7765          | 0.7765        |                   | 0.7313           | 0.7313         |          | 5,800.100<br>4 | 5,800.100<br>4 | 1.2068 |      | 5,830.269<br>9 |

CalEEMod Version: CalEEMod.2020.4.0 Page 20 of 36 Date: 1/21/2023 8:01 AM

Ontario International Airport South Airport Cargo Center Project - Phase 2 - South Coast Air Basin, Summer

#### EMFAC Off-Model Adjustment Factors for Gasoline Light Duty Vehicle to Account for the SAFE Vehicle Rule Applied

## 3.4 Building Construction - 2027 <u>Unmitigated Construction Off-Site</u>

|          | ROG    | NOx    | CO     | SO2    | Fugitive<br>PM10 | Exhaust<br>PM10 | PM10<br>Total | Fugitive<br>PM2.5 | Exhaust<br>PM2.5 | PM2.5<br>Total | Bio- CO2 | NBio- CO2      | Total CO2      | CH4    | N2O    | CO2e           |
|----------|--------|--------|--------|--------|------------------|-----------------|---------------|-------------------|------------------|----------------|----------|----------------|----------------|--------|--------|----------------|
| Category |        |        |        |        | lb/d             | day             |               |                   |                  |                |          |                | lb/d           | lay    |        |                |
| Hauling  | 0.0000 | 0.0000 | 0.0000 | 0.0000 | 0.0000           | 0.0000          | 0.0000        | 0.0000            | 0.0000           | 0.0000         |          | 0.0000         | 0.0000         | 0.0000 | 0.0000 | 0.0000         |
| Vendor   | 0.0982 | 3.6066 | 1.3318 | 0.0169 | 0.6402           | 0.0203          | 0.6605        | 0.1843            | 0.0194           | 0.2038         |          | 1,831.077<br>4 | 1,831.077<br>4 | 0.0729 | 0.2670 | 1,912.477<br>1 |
| Worker   | 0.5904 | 0.3422 | 6.5039 | 0.0207 | 2.6826           | 0.0124          | 2.6950        | 0.7115            | 0.0114           | 0.7228         |          | 2,194.036<br>4 | 2,194.036<br>4 | 0.0390 | 0.0422 | 2,207.579<br>3 |
| Total    | 0.6886 | 3.9487 | 7.8357 | 0.0376 | 3.3228           | 0.0327          | 3.3555        | 0.8958            | 0.0308           | 0.9266         |          | 4,025.113<br>7 | 4,025.113<br>7 | 0.1120 | 0.3092 | 4,120.056<br>4 |

|          | ROG    | NOx    | CO      | SO2    | Fugitive<br>PM10 | Exhaust<br>PM10 | PM10<br>Total | Fugitive<br>PM2.5 | Exhaust<br>PM2.5 | PM2.5<br>Total | Bio- CO2 | NBio- CO2      | Total CO2      | CH4    | N2O | CO2e           |
|----------|--------|--------|---------|--------|------------------|-----------------|---------------|-------------------|------------------|----------------|----------|----------------|----------------|--------|-----|----------------|
| Category |        |        |         |        | lb/d             | day             |               |                   |                  |                |          |                | lb/c           | lay    |     |                |
| Off-Road | 0.7070 | 3.8776 | 35.3734 | 0.0608 |                  | 0.0913          | 0.0913        |                   | 0.0913           | 0.0913         | 0.0000   | 5,800.100<br>4 | 5,800.100<br>4 | 1.2068 |     | 5,830.269<br>9 |
| Total    | 0.7070 | 3.8776 | 35.3734 | 0.0608 |                  | 0.0913          | 0.0913        |                   | 0.0913           | 0.0913         | 0.0000   | 5,800.100<br>4 | 5,800.100<br>4 | 1.2068 |     | 5,830.269<br>9 |

CalEEMod Version: CalEEMod.2020.4.0 Page 21 of 36 Date: 1/21/2023 8:01 AM

Ontario International Airport South Airport Cargo Center Project - Phase 2 - South Coast Air Basin, Summer

#### EMFAC Off-Model Adjustment Factors for Gasoline Light Duty Vehicle to Account for the SAFE Vehicle Rule Applied

## 3.4 Building Construction - 2027

**Mitigated Construction Off-Site** 

|          | ROG    | NOx    | СО     | SO2    | Fugitive<br>PM10 | Exhaust<br>PM10 | PM10<br>Total | Fugitive<br>PM2.5 | Exhaust<br>PM2.5 | PM2.5<br>Total | Bio- CO2 | NBio- CO2      | Total CO2      | CH4    | N2O    | CO2e           |
|----------|--------|--------|--------|--------|------------------|-----------------|---------------|-------------------|------------------|----------------|----------|----------------|----------------|--------|--------|----------------|
| Category |        |        |        |        | lb/d             | day             |               |                   |                  |                |          |                | lb/d           | day    |        |                |
| Hauling  | 0.0000 | 0.0000 | 0.0000 | 0.0000 | 0.0000           | 0.0000          | 0.0000        | 0.0000            | 0.0000           | 0.0000         |          | 0.0000         | 0.0000         | 0.0000 | 0.0000 | 0.0000         |
| Vendor   | 0.0982 | 3.6066 | 1.3318 | 0.0169 | 0.6402           | 0.0203          | 0.6605        | 0.1843            | 0.0194           | 0.2038         |          | 1,831.077<br>4 | 1,831.077<br>4 | 0.0729 | 0.2670 | 1,912.477<br>1 |
| Worker   | 0.5904 | 0.3422 | 6.5039 | 0.0207 | 2.6826           | 0.0124          | 2.6950        | 0.7115            | 0.0114           | 0.7228         |          | 2,194.036<br>4 | 2,194.036<br>4 | 0.0390 | 0.0422 | 2,207.579<br>3 |
| Total    | 0.6886 | 3.9487 | 7.8357 | 0.0376 | 3.3228           | 0.0327          | 3.3555        | 0.8958            | 0.0308           | 0.9266         |          | 4,025.113<br>7 | 4,025.113<br>7 | 0.1120 | 0.3092 | 4,120.056<br>4 |

## 3.4 Building Construction - 2028

|          | ROG    | NOx     | CO      | SO2    | Fugitive<br>PM10 | Exhaust<br>PM10 | PM10<br>Total | Fugitive<br>PM2.5 | Exhaust<br>PM2.5 | PM2.5<br>Total | Bio- CO2 | NBio- CO2      | Total CO2      | CH4    | N2O | CO2e           |
|----------|--------|---------|---------|--------|------------------|-----------------|---------------|-------------------|------------------|----------------|----------|----------------|----------------|--------|-----|----------------|
| Category |        |         |         |        | lb/d             | day             |               |                   |                  |                |          |                | lb/c           | lay    |     |                |
| Off-Road | 2.3250 | 21.8963 | 28.8657 | 0.0608 |                  | 0.7765          | 0.7765        |                   | 0.7313           | 0.7313         |          | 5,800.100<br>4 | 5,800.100<br>4 | 1.2068 |     | 5,830.269<br>9 |
| Total    | 2.3250 | 21.8963 | 28.8657 | 0.0608 |                  | 0.7765          | 0.7765        |                   | 0.7313           | 0.7313         |          | 5,800.100<br>4 | 5,800.100<br>4 | 1.2068 |     | 5,830.269<br>9 |

CalEEMod Version: CalEEMod.2020.4.0 Page 22 of 36 Date: 1/21/2023 8:01 AM

Ontario International Airport South Airport Cargo Center Project - Phase 2 - South Coast Air Basin, Summer

#### EMFAC Off-Model Adjustment Factors for Gasoline Light Duty Vehicle to Account for the SAFE Vehicle Rule Applied

## 3.4 Building Construction - 2028 <u>Unmitigated Construction Off-Site</u>

|          | ROG    | NOx    | СО     | SO2    | Fugitive<br>PM10 | Exhaust<br>PM10 | PM10<br>Total | Fugitive<br>PM2.5 | Exhaust<br>PM2.5 | PM2.5<br>Total | Bio- CO2 | NBio- CO2      | Total CO2      | CH4    | N2O    | CO2e           |
|----------|--------|--------|--------|--------|------------------|-----------------|---------------|-------------------|------------------|----------------|----------|----------------|----------------|--------|--------|----------------|
| Category |        |        |        |        | lb/d             | day             |               |                   |                  |                |          |                | lb/c           | lay    |        |                |
| Hauling  | 0.0000 | 0.0000 | 0.0000 | 0.0000 | 0.0000           | 0.0000          | 0.0000        | 0.0000            | 0.0000           | 0.0000         |          | 0.0000         | 0.0000         | 0.0000 | 0.0000 | 0.0000         |
| Vendor   | 0.0966 | 3.5836 | 1.3226 | 0.0166 | 0.6402           | 0.0202          | 0.6605        | 0.1843            | 0.0194           | 0.2037         |          | 1,796.028<br>4 | 1,796.028<br>4 | 0.0731 | 0.2622 | 1,875.980<br>7 |
| Worker   | 0.5584 | 0.3156 | 6.1985 | 0.0202 | 2.6826           | 0.0115          | 2.6942        | 0.7115            | 0.0106           | 0.7221         |          | 2,153.946<br>4 | 2,153.946<br>4 | 0.0359 | 0.0403 | 2,166.856<br>8 |
| Total    | 0.6550 | 3.8992 | 7.5211 | 0.0368 | 3.3228           | 0.0318          | 3.3546        | 0.8958            | 0.0300           | 0.9258         |          | 3,949.974<br>8 | 3,949.974<br>8 | 0.1090 | 0.3025 | 4,042.837<br>5 |

|          | ROG    | NOx    | СО      | SO2    | Fugitive<br>PM10 | Exhaust<br>PM10 | PM10<br>Total | Fugitive<br>PM2.5 | Exhaust<br>PM2.5 | PM2.5<br>Total | Bio- CO2 | NBio- CO2      | Total CO2      | CH4    | N2O | CO2e           |
|----------|--------|--------|---------|--------|------------------|-----------------|---------------|-------------------|------------------|----------------|----------|----------------|----------------|--------|-----|----------------|
| Category |        |        |         |        | lb/d             | day             |               |                   |                  |                |          |                | lb/c           | lay    |     |                |
| Off-Road | 0.7070 | 3.8776 | 35.3734 | 0.0608 |                  | 0.0913          | 0.0913        |                   | 0.0913           | 0.0913         | 0.0000   | 5,800.100<br>4 | 5,800.100<br>4 | 1.2068 |     | 5,830.269<br>9 |
| Total    | 0.7070 | 3.8776 | 35.3734 | 0.0608 |                  | 0.0913          | 0.0913        |                   | 0.0913           | 0.0913         | 0.0000   | 5,800.100<br>4 | 5,800.100<br>4 | 1.2068 |     | 5,830.269<br>9 |

CalEEMod Version: CalEEMod.2020.4.0 Page 23 of 36 Date: 1/21/2023 8:01 AM

#### Ontario International Airport South Airport Cargo Center Project - Phase 2 - South Coast Air Basin, Summer

#### EMFAC Off-Model Adjustment Factors for Gasoline Light Duty Vehicle to Account for the SAFE Vehicle Rule Applied

## 3.4 Building Construction - 2028

#### **Mitigated Construction Off-Site**

|          | ROG    | NOx    | CO     | SO2    | Fugitive<br>PM10 | Exhaust<br>PM10 | PM10<br>Total | Fugitive<br>PM2.5 | Exhaust<br>PM2.5 | PM2.5<br>Total | Bio- CO2 | NBio- CO2      | Total CO2      | CH4    | N2O    | CO2e           |
|----------|--------|--------|--------|--------|------------------|-----------------|---------------|-------------------|------------------|----------------|----------|----------------|----------------|--------|--------|----------------|
| Category |        |        |        |        | lb/d             | day             |               |                   |                  |                |          |                | lb/d           | day    |        |                |
| Hauling  | 0.0000 | 0.0000 | 0.0000 | 0.0000 | 0.0000           | 0.0000          | 0.0000        | 0.0000            | 0.0000           | 0.0000         |          | 0.0000         | 0.0000         | 0.0000 | 0.0000 | 0.0000         |
| Vendor   | 0.0966 | 3.5836 | 1.3226 | 0.0166 | 0.6402           | 0.0202          | 0.6605        | 0.1843            | 0.0194           | 0.2037         |          | 1,796.028<br>4 | 1,796.028<br>4 | 0.0731 | 0.2622 | 1,875.980<br>7 |
| Worker   | 0.5584 | 0.3156 | 6.1985 | 0.0202 | 2.6826           | 0.0115          | 2.6942        | 0.7115            | 0.0106           | 0.7221         |          | 2,153.946<br>4 | 2,153.946<br>4 | 0.0359 | 0.0403 | 2,166.856<br>8 |
| Total    | 0.6550 | 3.8992 | 7.5211 | 0.0368 | 3.3228           | 0.0318          | 3.3546        | 0.8958            | 0.0300           | 0.9258         |          | 3,949.974<br>8 | 3,949.974<br>8 | 0.1090 | 0.3025 | 4,042.837<br>5 |

#### 3.5 Apron Paving - 2027

|          | ROG    | NOx     | СО      | SO2    | Fugitive<br>PM10    | Exhaust<br>PM10 | PM10<br>Total | Fugitive<br>PM2.5 | Exhaust<br>PM2.5 | PM2.5<br>Total | Bio- CO2 | NBio- CO2      | Total CO2      | CH4    | N2O | CO2e           |
|----------|--------|---------|---------|--------|---------------------|-----------------|---------------|-------------------|------------------|----------------|----------|----------------|----------------|--------|-----|----------------|
| Category |        |         |         |        | lb/d                | day             |               |                   |                  |                |          |                | lb/d           | lay    |     |                |
| Off-Road | 2.1128 | 20.8603 | 21.2357 | 0.0621 |                     | 0.8337          | 0.8337        |                   | 0.7670           | 0.7670         |          | 6,009.644<br>1 | 6,009.644<br>1 | 1.9436 |     | 6,058.235<br>1 |
| Paving   | 0.0338 |         |         |        | <br> <br> <br> <br> | 0.0000          | 0.0000        |                   | 0.0000           | 0.0000         |          |                | 0.0000         |        |     | 0.0000         |
| Total    | 2.1466 | 20.8603 | 21.2357 | 0.0621 |                     | 0.8337          | 0.8337        |                   | 0.7670           | 0.7670         |          | 6,009.644<br>1 | 6,009.644      | 1.9436 |     | 6,058.235<br>1 |

CalEEMod Version: CalEEMod.2020.4.0 Page 24 of 36 Date: 1/21/2023 8:01 AM

#### Ontario International Airport South Airport Cargo Center Project - Phase 2 - South Coast Air Basin, Summer

#### EMFAC Off-Model Adjustment Factors for Gasoline Light Duty Vehicle to Account for the SAFE Vehicle Rule Applied

# 3.5 Apron Paving - 2027

# <u>Unmitigated Construction Off-Site</u>

|          | ROG    | NOx    | CO     | SO2             | Fugitive<br>PM10 | Exhaust<br>PM10 | PM10<br>Total | Fugitive<br>PM2.5 | Exhaust<br>PM2.5 | PM2.5<br>Total | Bio- CO2 | NBio- CO2 | Total CO2 | CH4             | N2O             | CO2e     |
|----------|--------|--------|--------|-----------------|------------------|-----------------|---------------|-------------------|------------------|----------------|----------|-----------|-----------|-----------------|-----------------|----------|
| Category |        |        |        |                 | lb/d             | day             |               |                   |                  |                |          |           | lb/d      | day             |                 |          |
| Hauling  | 0.0000 | 0.0000 | 0.0000 | 0.0000          | 0.0000           | 0.0000          | 0.0000        | 0.0000            | 0.0000           | 0.0000         |          | 0.0000    | 0.0000    | 0.0000          | 0.0000          | 0.0000   |
| Vendor   | 0.0000 | 0.0000 | 0.0000 | 0.0000          | 0.0000           | 0.0000          | 0.0000        | 0.0000            | 0.0000           | 0.0000         |          | 0.0000    | 0.0000    | 0.0000          | 0.0000          | 0.0000   |
| Worker   | 0.0492 | 0.0285 | 0.5420 | 1.7300e-<br>003 | 0.2236           | 1.0300e-<br>003 | 0.2246        | 0.0593            | 9.5000e-<br>004  | 0.0602         |          | 182.8364  | 182.8364  | 3.2500e-<br>003 | 3.5100e-<br>003 | 183.9649 |
| Total    | 0.0492 | 0.0285 | 0.5420 | 1.7300e-<br>003 | 0.2236           | 1.0300e-<br>003 | 0.2246        | 0.0593            | 9.5000e-<br>004  | 0.0602         |          | 182.8364  | 182.8364  | 3.2500e-<br>003 | 3.5100e-<br>003 | 183.9649 |

|          | ROG    | NOx    | СО         | SO2    | Fugitive<br>PM10 | Exhaust<br>PM10 | PM10<br>Total | Fugitive<br>PM2.5 | Exhaust<br>PM2.5 | PM2.5<br>Total | Bio- CO2 | NBio- CO2      | Total CO2      | CH4    | N2O | CO2e           |
|----------|--------|--------|------------|--------|------------------|-----------------|---------------|-------------------|------------------|----------------|----------|----------------|----------------|--------|-----|----------------|
| Category |        |        |            |        | lb/d             | day             |               |                   |                  |                |          |                | lb/d           | day    |     |                |
| Off-Road | 0.7661 | 3.3197 | 33.0169    | 0.0621 |                  | 0.1021          | 0.1021        |                   | 0.1021           | 0.1021         | 0.0000   | 6,009.644<br>1 | 6,009.644<br>1 | 1.9436 |     | 6,058.235<br>1 |
| Paving   | 0.0338 |        | ]<br> <br> |        | <br>             | 0.0000          | 0.0000        |                   | 0.0000           | 0.0000         |          |                | 0.0000         |        |     | 0.0000         |
| Total    | 0.7999 | 3.3197 | 33.0169    | 0.0621 |                  | 0.1021          | 0.1021        |                   | 0.1021           | 0.1021         | 0.0000   | 6,009.644<br>1 | 6,009.644      | 1.9436 |     | 6,058.235<br>1 |

CalEEMod Version: CalEEMod.2020.4.0 Page 25 of 36 Date: 1/21/2023 8:01 AM

#### Ontario International Airport South Airport Cargo Center Project - Phase 2 - South Coast Air Basin, Summer

#### EMFAC Off-Model Adjustment Factors for Gasoline Light Duty Vehicle to Account for the SAFE Vehicle Rule Applied

# 3.5 Apron Paving - 2027 <u>Mitigated Construction Off-Site</u>

|          | ROG    | NOx    | CO     | SO2             | Fugitive<br>PM10 | Exhaust<br>PM10 | PM10<br>Total | Fugitive<br>PM2.5 | Exhaust<br>PM2.5 | PM2.5<br>Total | Bio- CO2 | NBio- CO2 | Total CO2 | CH4             | N2O             | CO2e     |  |
|----------|--------|--------|--------|-----------------|------------------|-----------------|---------------|-------------------|------------------|----------------|----------|-----------|-----------|-----------------|-----------------|----------|--|
| Category | lb/day |        |        |                 |                  |                 |               |                   |                  |                | lb/day   |           |           |                 |                 |          |  |
| Hauling  | 0.0000 | 0.0000 | 0.0000 | 0.0000          | 0.0000           | 0.0000          | 0.0000        | 0.0000            | 0.0000           | 0.0000         |          | 0.0000    | 0.0000    | 0.0000          | 0.0000          | 0.0000   |  |
| Vendor   | 0.0000 | 0.0000 | 0.0000 | 0.0000          | 0.0000           | 0.0000          | 0.0000        | 0.0000            | 0.0000           | 0.0000         |          | 0.0000    | 0.0000    | 0.0000          | 0.0000          | 0.0000   |  |
| Worker   | 0.0492 | 0.0285 | 0.5420 | 1.7300e-<br>003 | 0.2236           | 1.0300e-<br>003 | 0.2246        | 0.0593            | 9.5000e-<br>004  | 0.0602         |          | 182.8364  | 182.8364  | 3.2500e-<br>003 | 3.5100e-<br>003 | 183.9649 |  |
| Total    | 0.0492 | 0.0285 | 0.5420 | 1.7300e-<br>003 | 0.2236           | 1.0300e-<br>003 | 0.2246        | 0.0593            | 9.5000e-<br>004  | 0.0602         |          | 182.8364  | 182.8364  | 3.2500e-<br>003 | 3.5100e-<br>003 | 183.9649 |  |

## **3.5 Apron Paving - 2028**

|          | ROG    | NOx     | СО      | SO2    | Fugitive<br>PM10 | Exhaust<br>PM10 | PM10<br>Total | Fugitive<br>PM2.5 | Exhaust<br>PM2.5 | PM2.5<br>Total | Bio- CO2 | NBio- CO2      | Total CO2      | CH4    | N2O | CO2e           |
|----------|--------|---------|---------|--------|------------------|-----------------|---------------|-------------------|------------------|----------------|----------|----------------|----------------|--------|-----|----------------|
| Category | lb/day |         |         |        |                  |                 |               |                   |                  | lb/day         |          |                |                |        |     |                |
| Off-Road | 2.1128 | 20.8603 | 21.2357 | 0.0621 |                  | 0.8337          | 0.8337        |                   | 0.7670           | 0.7670         |          | 6,009.644<br>1 | 6,009.644<br>1 | 1.9436 |     | 6,058.235<br>1 |
| Paving   | 0.0338 |         |         |        |                  | 0.0000          | 0.0000        |                   | 0.0000           | 0.0000         |          |                | 0.0000         |        |     | 0.0000         |
| Total    | 2.1466 | 20.8603 | 21.2357 | 0.0621 |                  | 0.8337          | 0.8337        |                   | 0.7670           | 0.7670         |          | 6,009.644<br>1 | 6,009.644<br>1 | 1.9436 |     | 6,058.235<br>1 |

CalEEMod Version: CalEEMod.2020.4.0 Page 26 of 36 Date: 1/21/2023 8:01 AM

#### Ontario International Airport South Airport Cargo Center Project - Phase 2 - South Coast Air Basin, Summer

#### EMFAC Off-Model Adjustment Factors for Gasoline Light Duty Vehicle to Account for the SAFE Vehicle Rule Applied

# 3.5 Apron Paving - 2028

## **Unmitigated Construction Off-Site**

|          | ROG    | NOx    | CO     | SO2             | Fugitive<br>PM10 | Exhaust<br>PM10 | PM10<br>Total | Fugitive<br>PM2.5 | Exhaust<br>PM2.5 | PM2.5<br>Total | Bio- CO2 | NBio- CO2 | Total CO2 | CH4             | N2O             | CO2e     |
|----------|--------|--------|--------|-----------------|------------------|-----------------|---------------|-------------------|------------------|----------------|----------|-----------|-----------|-----------------|-----------------|----------|
| Category |        |        |        |                 | lb/d             | day             |               |                   |                  |                |          |           | lb/c      | lay             |                 |          |
| Hauling  | 0.0000 | 0.0000 | 0.0000 | 0.0000          | 0.0000           | 0.0000          | 0.0000        | 0.0000            | 0.0000           | 0.0000         |          | 0.0000    | 0.0000    | 0.0000          | 0.0000          | 0.0000   |
| Vendor   | 0.0000 | 0.0000 | 0.0000 | 0.0000          | 0.0000           | 0.0000          | 0.0000        | 0.0000            | 0.0000           | 0.0000         |          | 0.0000    | 0.0000    | 0.0000          | 0.0000          | 0.0000   |
| Worker   | 0.0465 | 0.0263 | 0.5165 | 1.6800e-<br>003 | 0.2236           | 9.6000e-<br>004 | 0.2245        | 0.0593            | 8.9000e-<br>004  | 0.0602         |          | 179.4955  | 179.4955  | 2.9900e-<br>003 | 3.3600e-<br>003 | 180.5714 |
| Total    | 0.0465 | 0.0263 | 0.5165 | 1.6800e-<br>003 | 0.2236           | 9.6000e-<br>004 | 0.2245        | 0.0593            | 8.9000e-<br>004  | 0.0602         |          | 179.4955  | 179.4955  | 2.9900e-<br>003 | 3.3600e-<br>003 | 180.5714 |

|          | ROG    | NOx    | CO      | SO2    | Fugitive<br>PM10 | Exhaust<br>PM10 | PM10<br>Total | Fugitive<br>PM2.5 | Exhaust<br>PM2.5 | PM2.5<br>Total | Bio- CO2 | NBio- CO2      | Total CO2      | CH4    | N2O | CO2e           |
|----------|--------|--------|---------|--------|------------------|-----------------|---------------|-------------------|------------------|----------------|----------|----------------|----------------|--------|-----|----------------|
| Category |        |        |         |        | lb/d             | day             |               |                   |                  |                |          |                | lb/c           | lay    |     |                |
| Off-Road | 0.7661 | 3.3197 | 33.0169 | 0.0621 |                  | 0.1021          | 0.1021        | <br>              | 0.1021           | 0.1021         | 0.0000   | 6,009.644<br>1 | 6,009.644<br>1 | 1.9436 |     | 6,058.235<br>1 |
| Paving   | 0.0338 |        |         |        |                  | 0.0000          | 0.0000        | <br>              | 0.0000           | 0.0000         |          |                | 0.0000         |        |     | 0.0000         |
| Total    | 0.7999 | 3.3197 | 33.0169 | 0.0621 |                  | 0.1021          | 0.1021        |                   | 0.1021           | 0.1021         | 0.0000   | 6,009.644<br>1 | 6,009.644<br>1 | 1.9436 |     | 6,058.235<br>1 |

CalEEMod Version: CalEEMod.2020.4.0 Page 27 of 36 Date: 1/21/2023 8:01 AM

#### Ontario International Airport South Airport Cargo Center Project - Phase 2 - South Coast Air Basin, Summer

#### EMFAC Off-Model Adjustment Factors for Gasoline Light Duty Vehicle to Account for the SAFE Vehicle Rule Applied

# 3.5 Apron Paving - 2028 <u>Mitigated Construction Off-Site</u>

|          | ROG    | NOx    | CO     | SO2             | Fugitive<br>PM10 | Exhaust<br>PM10 | PM10<br>Total | Fugitive<br>PM2.5 | Exhaust<br>PM2.5 | PM2.5<br>Total | Bio- CO2 | NBio- CO2 | Total CO2 | CH4             | N2O             | CO2e     |
|----------|--------|--------|--------|-----------------|------------------|-----------------|---------------|-------------------|------------------|----------------|----------|-----------|-----------|-----------------|-----------------|----------|
| Category |        |        |        |                 | lb/d             | day             |               |                   |                  |                |          |           | lb/d      | lay             |                 |          |
| Hauling  | 0.0000 | 0.0000 | 0.0000 | 0.0000          | 0.0000           | 0.0000          | 0.0000        | 0.0000            | 0.0000           | 0.0000         |          | 0.0000    | 0.0000    | 0.0000          | 0.0000          | 0.0000   |
| Vendor   | 0.0000 | 0.0000 | 0.0000 | 0.0000          | 0.0000           | 0.0000          | 0.0000        | 0.0000            | 0.0000           | 0.0000         |          | 0.0000    | 0.0000    | 0.0000          | 0.0000          | 0.0000   |
| Worker   | 0.0465 | 0.0263 | 0.5165 | 1.6800e-<br>003 | 0.2236           | 9.6000e-<br>004 | 0.2245        | 0.0593            | 8.9000e-<br>004  | 0.0602         |          | 179.4955  | 179.4955  | 2.9900e-<br>003 | 3.3600e-<br>003 | 180.5714 |
| Total    | 0.0465 | 0.0263 | 0.5165 | 1.6800e-<br>003 | 0.2236           | 9.6000e-<br>004 | 0.2245        | 0.0593            | 8.9000e-<br>004  | 0.0602         |          | 179.4955  | 179.4955  | 2.9900e-<br>003 | 3.3600e-<br>003 | 180.5714 |

# 3.6 MHE Installation - 2028 <u>Unmitigated Construction On-Site</u>

|          | ROG    | NOx    | CO     | SO2    | Fugitive<br>PM10 | Exhaust<br>PM10 | PM10<br>Total | Fugitive<br>PM2.5 | Exhaust<br>PM2.5 | PM2.5<br>Total | Bio- CO2 | NBio- CO2      | Total CO2      | CH4    | N2O | CO2e           |
|----------|--------|--------|--------|--------|------------------|-----------------|---------------|-------------------|------------------|----------------|----------|----------------|----------------|--------|-----|----------------|
| Category |        |        |        |        | lb/d             | day             |               |                   |                  |                |          |                | lb/c           | lay    |     |                |
| Off-Road | 0.7301 | 6.2697 | 9.8700 | 0.0140 |                  | 0.2221          | 0.2221        |                   | 0.2067           | 0.2067         |          | 1,322.708<br>6 | 1,322.708<br>6 | 0.4083 |     | 1,332.916<br>0 |
| Total    | 0.7301 | 6.2697 | 9.8700 | 0.0140 |                  | 0.2221          | 0.2221        |                   | 0.2067           | 0.2067         |          | 1,322.708<br>6 | 1,322.708<br>6 | 0.4083 |     | 1,332.916<br>0 |

CalEEMod Version: CalEEMod.2020.4.0 Page 28 of 36 Date: 1/21/2023 8:01 AM

Ontario International Airport South Airport Cargo Center Project - Phase 2 - South Coast Air Basin, Summer

#### EMFAC Off-Model Adjustment Factors for Gasoline Light Duty Vehicle to Account for the SAFE Vehicle Rule Applied

# 3.6 MHE Installation - 2028 <u>Unmitigated Construction Off-Site</u>

|          | ROG    | NOx    | СО     | SO2    | Fugitive<br>PM10 | Exhaust<br>PM10 | PM10<br>Total | Fugitive<br>PM2.5 | Exhaust<br>PM2.5 | PM2.5<br>Total | Bio- CO2 | NBio- CO2      | Total CO2      | CH4    | N2O    | CO2e           |
|----------|--------|--------|--------|--------|------------------|-----------------|---------------|-------------------|------------------|----------------|----------|----------------|----------------|--------|--------|----------------|
| Category |        |        |        |        | lb/d             | day             |               |                   |                  |                |          |                | lb/c           | lay    |        |                |
| Hauling  | 0.0000 | 0.0000 | 0.0000 | 0.0000 | 0.0000           | 0.0000          | 0.0000        | 0.0000            | 0.0000           | 0.0000         |          | 0.0000         | 0.0000         | 0.0000 | 0.0000 | 0.0000         |
| Vendor   | 0.0966 | 3.5836 | 1.3226 | 0.0166 | 0.6402           | 0.0202          | 0.6605        | 0.1843            | 0.0194           | 0.2037         |          | 1,796.028<br>4 | 1,796.028<br>4 | 0.0731 | 0.2622 | 1,875.980<br>7 |
| Worker   | 0.5584 | 0.3156 | 6.1985 | 0.0202 | 2.6826           | 0.0115          | 2.6942        | 0.7115            | 0.0106           | 0.7221         |          | 2,153.946<br>4 | 2,153.946<br>4 | 0.0359 | 0.0403 | 2,166.856<br>8 |
| Total    | 0.6550 | 3.8992 | 7.5211 | 0.0368 | 3.3228           | 0.0318          | 3.3546        | 0.8958            | 0.0300           | 0.9258         |          | 3,949.974<br>8 | 3,949.974<br>8 | 0.1090 | 0.3025 | 4,042.837<br>5 |

|          | ROG    | NOx    | CO     | SO2    | Fugitive<br>PM10 | Exhaust<br>PM10 | PM10<br>Total | Fugitive<br>PM2.5 | Exhaust<br>PM2.5 | PM2.5<br>Total | Bio- CO2 | NBio- CO2      | Total CO2      | CH4    | N2O | CO2e           |
|----------|--------|--------|--------|--------|------------------|-----------------|---------------|-------------------|------------------|----------------|----------|----------------|----------------|--------|-----|----------------|
| Category |        |        |        |        | lb/d             | day             |               |                   |                  |                |          |                | lb/c           | lay    |     |                |
| Off-Road | 0.1843 | 1.9732 | 9.4068 | 0.0140 | <br>             | 0.0203          | 0.0203        |                   | 0.0203           | 0.0203         | 0.0000   | 1,322.708<br>6 | 1,322.708<br>6 | 0.4083 |     | 1,332.916<br>0 |
| Total    | 0.1843 | 1.9732 | 9.4068 | 0.0140 |                  | 0.0203          | 0.0203        |                   | 0.0203           | 0.0203         | 0.0000   | 1,322.708<br>6 | 1,322.708<br>6 | 0.4083 |     | 1,332.916<br>0 |

CalEEMod Version: CalEEMod.2020.4.0 Page 29 of 36 Date: 1/21/2023 8:01 AM

Ontario International Airport South Airport Cargo Center Project - Phase 2 - South Coast Air Basin, Summer

#### EMFAC Off-Model Adjustment Factors for Gasoline Light Duty Vehicle to Account for the SAFE Vehicle Rule Applied

3.6 MHE Installation - 2028 Mitigated Construction Off-Site

|          | ROG    | NOx    | СО     | SO2    | Fugitive<br>PM10 | Exhaust<br>PM10 | PM10<br>Total | Fugitive<br>PM2.5 | Exhaust<br>PM2.5 | PM2.5<br>Total | Bio- CO2 | NBio- CO2      | Total CO2      | CH4    | N2O    | CO2e           |
|----------|--------|--------|--------|--------|------------------|-----------------|---------------|-------------------|------------------|----------------|----------|----------------|----------------|--------|--------|----------------|
| Category |        |        |        |        | lb/d             | day             |               |                   |                  |                |          |                | lb/d           | lay    |        |                |
| Hauling  | 0.0000 | 0.0000 | 0.0000 | 0.0000 | 0.0000           | 0.0000          | 0.0000        | 0.0000            | 0.0000           | 0.0000         |          | 0.0000         | 0.0000         | 0.0000 | 0.0000 | 0.0000         |
| Vendor   | 0.0966 | 3.5836 | 1.3226 | 0.0166 | 0.6402           | 0.0202          | 0.6605        | 0.1843            | 0.0194           | 0.2037         |          | 1,796.028<br>4 | 1,796.028<br>4 | 0.0731 | 0.2622 | 1,875.980<br>7 |
| Worker   | 0.5584 | 0.3156 | 6.1985 | 0.0202 | 2.6826           | 0.0115          | 2.6942        | 0.7115            | 0.0106           | 0.7221         |          | 2,153.946<br>4 | 2,153.946<br>4 | 0.0359 | 0.0403 | 2,166.856<br>8 |
| Total    | 0.6550 | 3.8992 | 7.5211 | 0.0368 | 3.3228           | 0.0318          | 3.3546        | 0.8958            | 0.0300           | 0.9258         |          | 3,949.974<br>8 | 3,949.974<br>8 | 0.1090 | 0.3025 | 4,042.837<br>5 |

## 4.0 Operational Detail - Mobile

## **4.1 Mitigation Measures Mobile**

CalEEMod Version: CalEEMod.2020.4.0 Page 30 of 36 Date: 1/21/2023 8:01 AM

#### Ontario International Airport South Airport Cargo Center Project - Phase 2 - South Coast Air Basin, Summer

#### EMFAC Off-Model Adjustment Factors for Gasoline Light Duty Vehicle to Account for the SAFE Vehicle Rule Applied

|             | ROG    | NOx    | СО     | SO2    | Fugitive<br>PM10 | Exhaust<br>PM10 | PM10<br>Total | Fugitive<br>PM2.5 | Exhaust<br>PM2.5 | PM2.5<br>Total | Bio- CO2 | NBio- CO2 | Total CO2 | CH4    | N2O    | CO2e   |
|-------------|--------|--------|--------|--------|------------------|-----------------|---------------|-------------------|------------------|----------------|----------|-----------|-----------|--------|--------|--------|
| Category    |        |        |        |        | lb/d             | day             |               |                   |                  |                |          |           | lb/c      | lay    |        |        |
| Mitigated   | 0.0000 | 0.0000 | 0.0000 | 0.0000 | 0.0000           | 0.0000          | 0.0000        | 0.0000            | 0.0000           | 0.0000         |          | 0.0000    | 0.0000    | 0.0000 | 0.0000 | 0.0000 |
| Unmitigated | 0.0000 | 0.0000 | 0.0000 | 0.0000 | 0.0000           | 0.0000          | 0.0000        | 0.0000            | 0.0000           | 0.0000         |          | 0.0000    | 0.0000    | 0.0000 | 0.0000 | 0.0000 |

#### **4.2 Trip Summary Information**

|                                  | Ave     | rage Daily Trip Ra | ate    | Unmitigated | Mitigated  |
|----------------------------------|---------|--------------------|--------|-------------|------------|
| Land Use                         | Weekday | Saturday           | Sunday | Annual VMT  | Annual VMT |
| Other Non-Asphalt Surfaces       | 0.00    | 0.00               | 0.00   |             |            |
| Parking Lot                      | 0.00    | 0.00               | 0.00   |             |            |
| Unrefrigerated Warehouse-No Rail | 0.00    | 0.00               | 0.00   |             |            |
| Unrefrigerated Warehouse-No Rail | 0.00    | 0.00               | 0.00   |             |            |
| Total                            | 0.00    | 0.00               | 0.00   |             |            |

#### 4.3 Trip Type Information

|                             |            | Miles      |             |            | Trip %     |             |         | Trip Purpos | e %     |
|-----------------------------|------------|------------|-------------|------------|------------|-------------|---------|-------------|---------|
| Land Use                    | H-W or C-W | H-S or C-C | H-O or C-NW | H-W or C-W | H-S or C-C | H-O or C-NW | Primary | Diverted    | Pass-by |
| Other Non-Asphalt Surfaces  | 16.60      | 8.40       | 6.90        | 0.00       | 0.00       | 0.00        | 0       | 0           | 0       |
| Parking Lot                 | 16.60      | 8.40       | 6.90        | 0.00       | 0.00       | 0.00        | 0       | 0           | 0       |
| Unrefrigerated Warehouse-No | 16.60      | 8.40       | 6.90        | 59.00      | 0.00       | 41.00       | 92      | 5           | 3       |
| Unrefrigerated Warehouse-No |            | 8.40       | 6.90        | 59.00      | 0.00       | 41.00       | 92      | 5           | 3       |

#### 4.4 Fleet Mix

#### EMFAC Off-Model Adjustment Factors for Gasoline Light Duty Vehicle to Account for the SAFE Vehicle Rule Applied

| Land Use                            | LDA      | LDT1     | LDT2     | MDV      | LHD1     | LHD2     | MHD      | HHD      | OBUS     | UBUS     | MCY      | SBUS     | MH       |
|-------------------------------------|----------|----------|----------|----------|----------|----------|----------|----------|----------|----------|----------|----------|----------|
| Other Non-Asphalt Surfaces          | 0.538188 | 0.064794 | 0.188198 | 0.125732 | 0.023928 | 0.006891 | 0.012829 | 0.008420 | 0.000820 | 0.000476 | 0.025563 | 0.000761 | 0.003401 |
| Parking Lot                         | 0.538188 | 0.064794 | 0.188198 | 0.125732 | 0.023928 | 0.006891 | 0.012829 | 0.008420 | 0.000820 | 0.000476 | 0.025563 | 0.000761 | 0.003401 |
| Unrefrigerated Warehouse-No<br>Rail | 0.538188 | 0.064794 | 0.188198 | 0.125732 | 0.023928 | 0.006891 | 0.012829 | 0.008420 | 0.000820 | 0.000476 | 0.025563 | 0.000761 | 0.003401 |

## 5.0 Energy Detail

Historical Energy Use: N

#### **5.1 Mitigation Measures Energy**

|                           | ROG    | NOx    | CO     | SO2    | Fugitive<br>PM10 | Exhaust<br>PM10 | PM10<br>Total | Fugitive<br>PM2.5 | Exhaust<br>PM2.5 | PM2.5<br>Total | Bio- CO2 | NBio- CO2 | Total CO2 | CH4    | N2O    | CO2e   |
|---------------------------|--------|--------|--------|--------|------------------|-----------------|---------------|-------------------|------------------|----------------|----------|-----------|-----------|--------|--------|--------|
| Category                  |        |        |        |        | lb/d             | day             |               |                   |                  |                |          |           | lb/c      | lay    |        |        |
| NaturalGas<br>Mitigated   | 0.0000 | 0.0000 | 0.0000 | 0.0000 |                  | 0.0000          | 0.0000        |                   | 0.0000           | 0.0000         |          | 0.0000    | 0.0000    | 0.0000 | 0.0000 | 0.0000 |
| NaturalGas<br>Unmitigated | 0.0000 | 0.0000 | 0.0000 | 0.0000 |                  | 0.0000          | 0.0000        |                   | 0.0000           | 0.0000         |          | 0.0000    | 0.0000    | 0.0000 | 0.0000 | 0.0000 |

#### EMFAC Off-Model Adjustment Factors for Gasoline Light Duty Vehicle to Account for the SAFE Vehicle Rule Applied

## **5.2 Energy by Land Use - NaturalGas**

#### **Unmitigated**

|  | NaturalGa<br>s Use | ROG    | NOx    | СО     | SO2    | Fugitive<br>PM10 | Exhaust<br>PM10 | PM10<br>Total | Fugitive<br>PM2.5 | Exhaust<br>PM2.5 | PM2.5<br>Total | Bio- CO2 | NBio- CO2 | Total CO2 | CH4    | N2O    | CO2e   |
|--|--------------------|--------|--------|--------|--------|------------------|-----------------|---------------|-------------------|------------------|----------------|----------|-----------|-----------|--------|--------|--------|
| Land Use                               | kBTU/yr            |        |        |        |        | lb/d             | day             |               |                   |                  |                |          |           | lb/c      | lay    |        |        |
| Other Non-<br>Asphalt Surfaces         | 0                  | 0.0000 | 0.0000 | 0.0000 | 0.0000 |                  | 0.0000          | 0.0000        | <br>              | 0.0000           | 0.0000         |          | 0.0000    | 0.0000    | 0.0000 | 0.0000 | 0.0000 |
| Parking Lot                            | 0                  | 0.0000 | 0.0000 | 0.0000 | 0.0000 |                  | 0.0000          | 0.0000        |                   | 0.0000           | 0.0000         |          | 0.0000    | 0.0000    | 0.0000 | 0.0000 | 0.0000 |
| Unrefrigerated<br>Warehouse-No<br>Rail | 0                  | 0.0000 | 0.0000 | 0.0000 | 0.0000 |                  | 0.0000          | 0.0000        |                   | 0.0000           | 0.0000         |          | 0.0000    | 0.0000    | 0.0000 | 0.0000 | 0.0000 |
| Total                                  |                    | 0.0000 | 0.0000 | 0.0000 | 0.0000 |                  | 0.0000          | 0.0000        |                   | 0.0000           | 0.0000         |          | 0.0000    | 0.0000    | 0.0000 | 0.0000 | 0.0000 |

CalEEMod Version: CalEEMod.2020.4.0 Page 33 of 36 Date: 1/21/2023 8:01 AM

Ontario International Airport South Airport Cargo Center Project - Phase 2 - South Coast Air Basin, Summer

#### EMFAC Off-Model Adjustment Factors for Gasoline Light Duty Vehicle to Account for the SAFE Vehicle Rule Applied

## **5.2 Energy by Land Use - NaturalGas**

#### **Mitigated**

|  | NaturalGa<br>s Use | ROG    | NOx    | CO     | SO2    | Fugitive<br>PM10 | Exhaust<br>PM10 | PM10<br>Total | Fugitive<br>PM2.5 | Exhaust<br>PM2.5 | PM2.5<br>Total | Bio- CO2 | NBio- CO2 | Total CO2 | CH4    | N2O    | CO2e   |
|--|--------------------|--------|--------|--------|--------|------------------|-----------------|---------------|-------------------|------------------|----------------|----------|-----------|-----------|--------|--------|--------|
| Land Use                               | kBTU/yr            |        |        |        |        | lb/d             | day             |               |                   |                  |                |          |           | lb/d      | lay    |        |        |
| Other Non-<br>Asphalt Surfaces         | 0                  | 0.0000 | 0.0000 | 0.0000 | 0.0000 |                  | 0.0000          | 0.0000        |                   | 0.0000           | 0.0000         |          | 0.0000    | 0.0000    | 0.0000 | 0.0000 | 0.0000 |
| Parking Lot                            | 0                  | 0.0000 | 0.0000 | 0.0000 | 0.0000 |                  | 0.0000          | 0.0000        |                   | 0.0000           | 0.0000         |          | 0.0000    | 0.0000    | 0.0000 | 0.0000 | 0.0000 |
| Unrefrigerated<br>Warehouse-No<br>Rail | 0                  | 0.0000 | 0.0000 | 0.0000 | 0.0000 |                  | 0.0000          | 0.0000        |                   | 0.0000           | 0.0000         |          | 0.0000    | 0.0000    | 0.0000 | 0.0000 | 0.0000 |
| Total                                  |                    | 0.0000 | 0.0000 | 0.0000 | 0.0000 |                  | 0.0000          | 0.0000        |                   | 0.0000           | 0.0000         |          | 0.0000    | 0.0000    | 0.0000 | 0.0000 | 0.0000 |

#### 6.0 Area Detail

**6.1 Mitigation Measures Area** 

CalEEMod Version: CalEEMod.2020.4.0 Page 34 of 36 Date: 1/21/2023 8:01 AM

#### Ontario International Airport South Airport Cargo Center Project - Phase 2 - South Coast Air Basin, Summer

#### EMFAC Off-Model Adjustment Factors for Gasoline Light Duty Vehicle to Account for the SAFE Vehicle Rule Applied

|             | ROG    | NOx             | СО     | SO2             | Fugitive<br>PM10 | Exhaust<br>PM10 | PM10<br>Total   | Fugitive<br>PM2.5 | Exhaust<br>PM2.5 | PM2.5<br>Total  | Bio- CO2 | NBio- CO2 | Total CO2 | CH4             | N2O | CO2e   |
|-------------|--------|-----------------|--------|-----------------|------------------|-----------------|-----------------|-------------------|------------------|-----------------|----------|-----------|-----------|-----------------|-----|--------|
| Category    |        |                 |        |                 | lb/d             | day             |                 |                   |                  |                 |          |           | lb/d      | lay             |     |        |
| Mitigated   | 6.5987 | 1.2300e-<br>003 | 0.1369 | 1.0000e-<br>005 |                  | 4.8000e-<br>004 | 4.8000e-<br>004 |                   | 4.8000e-<br>004  | 4.8000e-<br>004 |          | 0.2949    | 0.2949    | 7.6000e-<br>004 |     | 0.3139 |
| Unmitigated | 6.5987 | 1.2300e-<br>003 | 0.1369 | 1.0000e-<br>005 |                  | 4.8000e-<br>004 | 4.8000e-<br>004 |                   | 4.8000e-<br>004  | 4.8000e-<br>004 |          | 0.2949    | 0.2949    | 7.6000e-<br>004 |     | 0.3139 |

## 6.2 Area by SubCategory

#### **Unmitigated**

|                          | ROG    | NOx             | CO     | SO2             | Fugitive<br>PM10 | Exhaust<br>PM10 | PM10<br>Total   | Fugitive<br>PM2.5 | Exhaust<br>PM2.5 | PM2.5<br>Total  | Bio- CO2 | NBio- CO2 | Total CO2 | CH4             | N2O | CO2e   |
|--------------------------|--------|-----------------|--------|-----------------|------------------|-----------------|-----------------|-------------------|------------------|-----------------|----------|-----------|-----------|-----------------|-----|--------|
| SubCategory              |        |                 |        |                 | lb/d             | day             |                 |                   |                  |                 |          |           | lb/d      | day             |     |        |
| Architectural<br>Coating | 0.7631 |                 |        |                 |                  | 0.0000          | 0.0000          |                   | 0.0000           | 0.0000          |          |           | 0.0000    |                 |     | 0.0000 |
| Consumer<br>Products     | 5.8231 |                 |        |                 |                  | 0.0000          | 0.0000          |                   | 0.0000           | 0.0000          |          |           | 0.0000    |                 |     | 0.0000 |
| Landscaping              | 0.0125 | 1.2300e-<br>003 | 0.1369 | 1.0000e-<br>005 |                  | 4.8000e-<br>004 | 4.8000e-<br>004 |                   | 4.8000e-<br>004  | 4.8000e-<br>004 |          | 0.2949    | 0.2949    | 7.6000e-<br>004 |     | 0.3139 |
| Total                    | 6.5987 | 1.2300e-<br>003 | 0.1369 | 1.0000e-<br>005 |                  | 4.8000e-<br>004 | 4.8000e-<br>004 |                   | 4.8000e-<br>004  | 4.8000e-<br>004 |          | 0.2949    | 0.2949    | 7.6000e-<br>004 |     | 0.3139 |

CalEEMod Version: CalEEMod.2020.4.0 Page 35 of 36 Date: 1/21/2023 8:01 AM

Ontario International Airport South Airport Cargo Center Project - Phase 2 - South Coast Air Basin, Summer

#### EMFAC Off-Model Adjustment Factors for Gasoline Light Duty Vehicle to Account for the SAFE Vehicle Rule Applied

## 6.2 Area by SubCategory

#### **Mitigated**

|                          | ROG    | NOx             | CO     | SO2             | Fugitive<br>PM10 | Exhaust<br>PM10 | PM10<br>Total   | Fugitive<br>PM2.5 | Exhaust<br>PM2.5 | PM2.5<br>Total  | Bio- CO2 | NBio- CO2 | Total CO2 | CH4             | N2O | CO2e   |
|--------------------------|--------|-----------------|--------|-----------------|------------------|-----------------|-----------------|-------------------|------------------|-----------------|----------|-----------|-----------|-----------------|-----|--------|
| SubCategory              |        |                 |        |                 | lb/d             | day             |                 |                   |                  |                 |          |           | lb/d      | day             |     |        |
| Architectural<br>Coating | 0.7631 |                 |        |                 |                  | 0.0000          | 0.0000          |                   | 0.0000           | 0.0000          |          |           | 0.0000    |                 |     | 0.0000 |
| Consumer<br>Products     | 5.8231 |                 |        |                 |                  | 0.0000          | 0.0000          |                   | 0.0000           | 0.0000          |          |           | 0.0000    |                 |     | 0.0000 |
| Landscaping              | 0.0125 | 1.2300e-<br>003 | 0.1369 | 1.0000e-<br>005 |                  | 4.8000e-<br>004 | 4.8000e-<br>004 |                   | 4.8000e-<br>004  | 4.8000e-<br>004 |          | 0.2949    | 0.2949    | 7.6000e-<br>004 |     | 0.3139 |
| Total                    | 6.5987 | 1.2300e-<br>003 | 0.1369 | 1.0000e-<br>005 |                  | 4.8000e-<br>004 | 4.8000e-<br>004 |                   | 4.8000e-<br>004  | 4.8000e-<br>004 |          | 0.2949    | 0.2949    | 7.6000e-<br>004 |     | 0.3139 |

## 7.0 Water Detail

## 7.1 Mitigation Measures Water

CalEEMod Version: CalEEMod.2020.4.0 Page 36 of 36 Date: 1/21/2023 8:01 AM

Ontario International Airport South Airport Cargo Center Project - Phase 2 - South Coast Air Basin, Summer

#### EMFAC Off-Model Adjustment Factors for Gasoline Light Duty Vehicle to Account for the SAFE Vehicle Rule Applied

#### 8.0 Waste Detail

#### **8.1 Mitigation Measures Waste**

## 9.0 Operational Offroad

| Equipment Type | Number | Hours/Day | Days/Year | Horse Power | Load Factor | Fuel Type |
|----------------|--------|-----------|-----------|-------------|-------------|-----------|

#### **10.0 Stationary Equipment**

#### **Fire Pumps and Emergency Generators**

| Equipment Type | Number | Hours/Day | Hours/Year | Horse Power | Load Factor | Fuel Type |
|----------------|--------|-----------|------------|-------------|-------------|-----------|
|----------------|--------|-----------|------------|-------------|-------------|-----------|

#### **Boilers**

|                | -      |                |                 |               |           |
|----------------|--------|----------------|-----------------|---------------|-----------|
| Equipment Type | Number | Heat Input/Day | Heat Input/Year | Boiler Rating | Fuel Type |

#### **User Defined Equipment**

| Equipment Type | Number |
|----------------|--------|
|----------------|--------|

## 11.0 Vegetation

#### EMFAC Off-Model Adjustment Factors for Gasoline Light Duty Vehicle to Account for the SAFE Vehicle Rule Applied

# Ontario International Airport South Airport Cargo Center Project - Phase 2 South Coast Air Basin, Winter

#### 1.0 Project Characteristics

#### 1.1 Land Usage

| Land Uses                        | Size     | Metric   | Lot Acreage | Floor Surface Area | Population |
|----------------------------------|----------|----------|-------------|--------------------|------------|
| Unrefrigerated Warehouse-No Rail | 246.82   | 1000sqft | 2.40        | 246,825.00         | 0          |
| Unrefrigerated Warehouse-No Rail | 27.00    | 1000sqft | 0.60        | 27,000.00          | 0          |
| Other Non-Asphalt Surfaces       | 1,045.44 | 1000sqft | 24.00       | 1,045,440.00       | 0          |
| Parking Lot                      | 28.00    | Space    | 2.00        | 87,800.00          | 0          |

#### 1.2 Other Project Characteristics

| Urbanization | Urban | Wind Speed (m/s) | 2.2 | Precipitation Freq (Days) | 31   |
|--------------|-------|------------------|-----|---------------------------|------|
| Climate Zone | 10    |                  |     | Operational Year          | 2030 |
|              |       |                  |     |                           |      |

Utility Company Southern California Edison

 CO2 Intensity
 390.98
 CH4 Intensity
 0.033
 N2O Intensity
 0.004

 (lb/MWhr)
 (lb/MWhr)
 (lb/MWhr)
 (lb/MWhr)

#### 1.3 User Entered Comments & Non-Default Data

Project Characteristics -

Land Use - Project Description

Construction Phase - Project Applicant, May 25, 2022

Off-road Equipment - Project proponent, December 15, 2021

Trips and VMT - Project Description

#### EMFAC Off-Model Adjustment Factors for Gasoline Light Duty Vehicle to Account for the SAFE Vehicle Rule Applied

Demolition - CHA, November 22, 2021, Updated November 10, 2022

**Grading - Project Description** 

Vehicle Trips - Motor vehicle emissions estimated externally

Energy Use - Calculations due to electrical usage are performed outside of the model and project would not use natural gas.

Construction Off-road Equipment Mitigation - Basic and Enhanced Emission Reduction Measures

**Energy Mitigation -**

| Table Name              | Column Name                  | Default Value | New Value    |
|-------------------------|------------------------------|---------------|--------------|
| tblAreaCoating          | Area_Parking                 | 67994         | 53268        |
| tblConstDustMitigation  | WaterUnpavedRoadVehicleSpeed | 0             | 15           |
| tblConstEquipMitigation | NumberOfEquipmentMitigated   | 0.00          | 8.00         |
| tblConstEquipMitigation | NumberOfEquipmentMitigated   | 0.00          | 2.00         |
| tblConstEquipMitigation | NumberOfEquipmentMitigated   | 0.00          | 6.00         |
| tblConstEquipMitigation | NumberOfEquipmentMitigated   | 0.00          | 3.00         |
| tblConstEquipMitigation | NumberOfEquipmentMitigated   | 0.00          | 1.00         |
| tblConstEquipMitigation | NumberOfEquipmentMitigated   | 0.00          | 1.00         |
| tblConstEquipMitigation | NumberOfEquipmentMitigated   | 0.00          | 3.00         |
| tblConstEquipMitigation | NumberOfEquipmentMitigated   | 0.00          | 4.00         |
| tblConstEquipMitigation | NumberOfEquipmentMitigated   | 0.00          | 2.00         |
| tblConstEquipMitigation | NumberOfEquipmentMitigated   | 0.00          | 2.00         |
| tblConstEquipMitigation | NumberOfEquipmentMitigated   | 0.00          | 2.00         |
| tblConstEquipMitigation | NumberOfEquipmentMitigated   | 0.00          | 2.00         |
| tblConstEquipMitigation | NumberOfEquipmentMitigated   | 0.00          | 1.00         |
| tblConstEquipMitigation | NumberOfEquipmentMitigated   | 0.00          | 4.00         |
| tblConstEquipMitigation | NumberOfEquipmentMitigated   | 0.00          | 4.00         |
| tblConstEquipMitigation | NumberOfEquipmentMitigated   | 0.00          | 2.00         |
| tblConstEquipMitigation | NumberOfEquipmentMitigated   | 0.00          | 6.00         |
| tblConstEquipMitigation | NumberOfEquipmentMitigated   | 0.00          | 3.00         |
| tblConstEquipMitigation | Tier                         | No Change     | Tier 4 Final |

#### EMFAC Off-Model Adjustment Factors for Gasoline Light Duty Vehicle to Account for the SAFE Vehicle Rule Applied

| tblConstEquipMitigation | Tier          | No Change | Tier 4 Final |
|-------------------------|---------------|-----------|--------------|
| tblConstEquipMitigation | Tier          | No Change | Tier 4 Final |
| tblConstEquipMitigation | Tier          | No Change | Tier 4 Final |
| tblConstEquipMitigation | Tier          | No Change | Tier 4 Final |
| tblConstEquipMitigation | Tier          | No Change | Tier 4 Final |
| tblConstEquipMitigation | Tier          | No Change | Tier 4 Final |
| tblConstEquipMitigation | Tier          | No Change | Tier 4 Final |
| tblConstEquipMitigation | Tier          | No Change | Tier 4 Final |
| tblConstEquipMitigation | Tier          | No Change | Tier 4 Final |
| tblConstEquipMitigation | Tier          | No Change | Tier 4 Final |
| tblConstEquipMitigation | Tier          | No Change | Tier 4 Final |
| tblConstEquipMitigation | Tier          | No Change | Tier 4 Final |
| tblConstEquipMitigation | Tier          | No Change | Tier 4 Final |
| tblConstEquipMitigation | Tier          | No Change | Tier 4 Final |
| tblConstEquipMitigation | Tier          | No Change | Tier 4 Final |
| tblConstEquipMitigation | Tier          | No Change | Tier 4 Final |
| tblConstEquipMitigation | Tier          | No Change | Tier 4 Final |
| tblConstEquipMitigation | Tier          | No Change | Tier 4 Final |
| tblConstructionPhase    | NumDays       | 30.00     | 87.00        |
| tblConstructionPhase    | NumDays       | 20.00     | 122.00       |
| tblConstructionPhase    | NumDays       | 440.00    | 264.00       |
| tblConstructionPhase    | NumDays       | 35.00     | 155.00       |
| tblConstructionPhase    | NumDays       | 440.00    | 208.00       |
| tblEnergyUse            | LightingElect | 0.35      | 0.00         |
| tblEnergyUse            | LightingElect | 1.17      | 0.00         |
| tblEnergyUse            | NT24E         | 0.82      | 0.00         |
| tblEnergyUse            | NT24NG        | 0.03      | 0.00         |
| tblEnergyUse            | T24E          | 0.33      | 0.00         |
| tblEnergyUse            | T24NG         | 1.98      | 0.00         |

#### EMFAC Off-Model Adjustment Factors for Gasoline Light Duty Vehicle to Account for the SAFE Vehicle Rule Applied

| tblGrading tblGrading tblLandUse tblLandUse tblLandUse tblLandUse tblLandUse tblLandUse tblLandUse tblCandUse tblOffRoadEquipment tblOffRoadEquipment tblOffRoadEquipment tblOffRoadEquipment | AcresOfGrading  MaterialImported  LandUseSquareFeet  LandUseSquareFeet  LotAcreage  LotAcreage  LotAcreage  HorsePower  HorsePower  HorsePower | 122.00 0.00 246,820.00 11,200.00 5.67 0.62 0.25 158.00 89.00 130.00          | 35.00<br>50,000.00<br>246,825.00<br>87,800.00<br>2.40<br>0.60<br>2.00<br>450.00<br>50.00 |
|---|--|--|--|
| tblLandUse  tblLandUse  tblLandUse  tblLandUse  tblLandUse  tblOffRoadEquipment  tblOffRoadEquipment  tblOffRoadEquipment   | LandUseSquareFeet  LandUseSquareFeet  LotAcreage  LotAcreage  HorsePower  HorsePower  HorsePower  HorsePower                                   | 246,820.00<br>11,200.00<br>5.67<br>0.62<br>0.25<br>158.00<br>89.00<br>130.00 | 246,825.00<br>87,800.00<br>2.40<br>0.60<br>2.00<br>450.00<br>50.00                       |
| tblLandUse  tblLandUse  tblLandUse  tblLandUse  tblOffRoadEquipment  tblOffRoadEquipment  tblOffRoadEquipment  tblOffRoadEquipment  | LandUseSquareFeet  LotAcreage  LotAcreage  LotAcreage  HorsePower  HorsePower  HorsePower  HorsePower  | 11,200.00<br>5.67<br>0.62<br>0.25<br>158.00<br>89.00<br>130.00               | 87,800.00<br>2.40<br>0.60<br>2.00<br>450.00  |
| tblLandUse  tblLandUse  tblLandUse  tblOffRoadEquipment  tblOffRoadEquipment  tblOffRoadEquipment  tblOffRoadEquipment  | LotAcreage  LotAcreage  LotAcreage  HorsePower  HorsePower  HorsePower  HorsePower   | 5.67<br>0.62<br>0.25<br>158.00<br>89.00<br>130.00                            | 2.40<br>0.60<br>2.00<br>450.00<br>50.00  |
| tblLandUse tblLandUse tblOffRoadEquipment tblOffRoadEquipment tblOffRoadEquipment tblOffRoadEquipment   | LotAcreage  LotAcreage  HorsePower  HorsePower  HorsePower  HorsePower   | 0.62<br>0.25<br>158.00<br>89.00<br>130.00                                    | 0.60<br>2.00<br>450.00<br>50.00  |
| tblLandUse  tblOffRoadEquipment  tblOffRoadEquipment  tblOffRoadEquipment  tblOffRoadEquipment  | LotAcreage  HorsePower  HorsePower  HorsePower  HorsePower   | 0.25<br>158.00<br>89.00<br>130.00  | 2.00<br>450.00<br>50.00  |
| tblOffRoadEquipment tblOffRoadEquipment tblOffRoadEquipment tblOffRoadEquipment   | HorsePower HorsePower HorsePower HorsePower  | 158.00<br>89.00<br>130.00  | 450.00<br>50.00  |
| tblOffRoadEquipment tblOffRoadEquipment tblOffRoadEquipment   | HorsePower<br>HorsePower<br>HorsePower   | 89.00<br>130.00  | 50.00  |
| tblOffRoadEquipment<br>tblOffRoadEquipment  | HorsePower<br>HorsePower   | 130.00   |  |
| tblOffRoadEquipment   | HorsePower   |  | 350.00   |
|   |  | 80.00  | !  |
| thIOffBoodEquipment   | · · · · · · · · · · · · · · · · · · ·  | 00.00  | 120.00   |
| tbiOffRoadEquipment   | HorsePower   | 247.00   | 250.00   |
| tblOffRoadEquipment   | HorsePower   | 97.00  | 120.00   |
| tblOffRoadEquipment   | HorsePower   | 97.00  | 120.00   |
| tblOffRoadEquipment   | HorsePower   | 46.00  | 10.00  |
| tblOffRoadEquipment   | HorsePower   | 63.00  | 75.00  |
| tblOffRoadEquipment   | HorsePower   | 63.00  | 75.00  |
| tblOffRoadEquipment   | HorsePower   | 158.00   | 425.00   |
| tblOffRoadEquipment   | HorsePower   | 187.00   | 200.00   |
| tblOffRoadEquipment   | HorsePower   | 402.00   | 300.00   |
| tblOffRoadEquipment   | HorsePower   | 172.00   | 425.00   |
| tblOffRoadEquipment   | HorsePower   | 172.00   | 385.00   |
| tblOffRoadEquipment   | HorsePower   | 8.00   | 250.00   |
| tblOffRoadEquipment   | HorsePower   | 84.00  | 200.00   |
| tblOffRoadEquipment   | HorsePower   | 80.00  | 120.00   |
| tblOffRoadEquipment   | HorsePower   | 65.00  | 225.00   |
| tblOffRoadEquipment   | OffRoadEquipmentUnitAmount   | 1.00   | 0.00   |
| tblOffRoadEquipment   | OffRoadEquipmentUnitAmount   | 1.00   | 2.00   |
| tblOffRoadEquipment   | OffRoadEquipmentUnitAmount   | 1.00   | 0.00   |

#### EMFAC Off-Model Adjustment Factors for Gasoline Light Duty Vehicle to Account for the SAFE Vehicle Rule Applied

| tblOffRoadEquipment | OffRoadEquipmentUnitAmount | 3.00   | 0.00   |
|---------------------|----------------------------|--------|--------|
| tblOffRoadEquipment | OffRoadEquipmentUnitAmount | 1.00   | 0.00   |
| tblOffRoadEquipment | OffRoadEquipmentUnitAmount | 3.00   | 2.00   |
| tblOffRoadEquipment | OffRoadEquipmentUnitAmount | 3.00   | 2.00   |
| tblOffRoadEquipment | OffRoadEquipmentUnitAmount | 3.00   | 1.00   |
| tblOffRoadEquipment | OffRoadEquipmentUnitAmount | 4.00   | 0.00   |
| tblOffRoadEquipment | OffRoadEquipmentUnitAmount | 1.00   | 2.00   |
| tblOffRoadEquipment | UsageHours                 | 7.00   | 8.00   |
| tblOffRoadEquipment | UsageHours                 | 7.00   | 8.00   |
| tblTripsAndVMT      | VendorTripNumber           | 231.00 | 100.00 |
| tblTripsAndVMT      | VendorTripNumber           | 231.00 | 100.00 |
| tblTripsAndVMT      | WorkerTripNumber           | 25.00  | 20.00  |
| tblTripsAndVMT      | WorkerTripNumber           | 591.00 | 240.00 |
| tblTripsAndVMT      | WorkerTripNumber           | 591.00 | 240.00 |
| tblVehicleTrips     | ST_TR                      | 1.74   | 0.00   |
| tblVehicleTrips     | SU_TR                      | 1.74   | 0.00   |
| tblVehicleTrips     | WD_TR                      | 1.74   | 0.00   |

## 2.0 Emissions Summary

#### EMFAC Off-Model Adjustment Factors for Gasoline Light Duty Vehicle to Account for the SAFE Vehicle Rule Applied

#### 2.1 Overall Construction (Maximum Daily Emission)

#### **Unmitigated Construction**

|         | ROG    | NOx     | CO      | SO2    | Fugitive<br>PM10 | Exhaust<br>PM10 | PM10<br>Total | Fugitive<br>PM2.5 | Exhaust<br>PM2.5 | PM2.5<br>Total | Bio- CO2 | NBio- CO2       | Total CO2       | CH4    | N2O    | CO2e            |
|---------|--------|---------|---------|--------|------------------|-----------------|---------------|-------------------|------------------|----------------|----------|-----------------|-----------------|--------|--------|-----------------|
| Year    |        |         |         |        | lb/d             | day             |               |                   |                  |                |          |                 | lb/d            | day    |        |                 |
| 2025    | 4.4802 | 40.7416 | 37.2047 | 0.1334 | 5.5098           | 1.5666          | 7.0764        | 0.9082            | 1.4420           | 2.3501         | 0.0000   | 13,098.24<br>88 | 13,098.24<br>88 | 3.8207 | 0.2256 | 13,260.98<br>67 |
| 2026    | 4.4764 | 40.7074 | 37.1800 | 0.1331 | 13.6817          | 1.5665          | 14.9821       | 7.0096            | 1.4419           | 8.2076         | 0.0000   | 13,067.99<br>16 | 13,067.99<br>16 | 3.8207 | 0.4995 | 13,229.43<br>93 |
| 2027    | 5.2548 | 46.9406 | 57.9120 | 0.1611 | 13.6817          | 1.6440          | 14.9817       | 7.0096            | 1.5302           | 8.2072         | 0.0000   | 15,889.00<br>22 | 15,889.00<br>22 | 3.2662 | 0.4895 | 16,064.87<br>81 |
| 2028    | 6.6427 | 57.2550 | 74.5010 | 0.2099 | 6.8692           | 1.8970          | 8.7663        | 1.8508            | 1.7660           | 3.6169         | 0.0000   | 20,969.29<br>71 | 20,969.29<br>71 | 3.7806 | 0.6147 | 21,247.00<br>25 |
| Maximum | 6.6427 | 57.2550 | 74.5010 | 0.2099 | 13.6817          | 1.8970          | 14.9821       | 7.0096            | 1.7660           | 8.2076         | 0.0000   | 20,969.29<br>71 | 20,969.29<br>71 | 3.8207 | 0.6147 | 21,247.00<br>25 |

#### EMFAC Off-Model Adjustment Factors for Gasoline Light Duty Vehicle to Account for the SAFE Vehicle Rule Applied

#### 2.1 Overall Construction (Maximum Daily Emission)

#### **Mitigated Construction**

|         | ROG    | NOx     | СО      | SO2    | Fugitive<br>PM10 | Exhaust<br>PM10 | PM10<br>Total | Fugitive<br>PM2.5 | Exhaust<br>PM2.5 | PM2.5<br>Total | Bio- CO2 | NBio- CO2       | Total CO2       | CH4    | N2O    | CO2e            |
|---------|--------|---------|---------|--------|------------------|-----------------|---------------|-------------------|------------------|----------------|----------|-----------------|-----------------|--------|--------|-----------------|
| Year    |        |         |         |        | lb/d             | day             |               |                   |                  |                |          |                 | lb/d            | day    |        |                 |
| 2025    | 1.5640 | 9.2667  | 58.4865 | 0.1334 | 2.5262           | 0.2156          | 2.7419        | 0.4564            | 0.2147           | 0.6711         | 0.0000   | 13,098.24<br>88 | 13,098.24<br>88 | 3.8207 | 0.2256 | 13,260.98<br>66 |
| 2026    | 1.5602 | 11.6867 | 58.4618 | 0.1331 | 6.1209           | 0.2155          | 6.3250        | 2.9468            | 0.2146           | 3.1488         | 0.0000   | 13,067.99<br>16 | 13,067.99<br>16 | 3.8207 | 0.4995 | 13,229.43<br>93 |
| 2027    | 2.2900 | 11.6107 | 76.2011 | 0.1611 | 6.1209           | 0.2273          | 6.3246        | 2.9468            | 0.2254           | 3.1484         | 0.0000   | 15,889.00<br>21 | 15,889.00<br>21 | 3.2662 | 0.4895 | 16,064.87<br>81 |
| 2028    | 3.1322 | 17.3991 | 92.3268 | 0.2099 | 6.8692           | 0.2785          | 7.1478        | 1.8508            | 0.2748           | 2.1257         | 0.0000   | 20,969.29<br>71 | 20,969.29<br>71 | 3.7806 | 0.6147 | 21,247.00<br>25 |
| Maximum | 3.1322 | 17.3991 | 92.3268 | 0.2099 | 6.8692           | 0.2785          | 7.1478        | 2.9468            | 0.2748           | 3.1488         | 0.0000   | 20,969.29<br>71 | 20,969.29<br>71 | 3.8207 | 0.6147 | 21,247.00<br>25 |

|                      | ROG   | NOx   | СО     | SO2  | Fugitive<br>PM10 | Exhaust<br>PM10 | PM10<br>Total | Fugitive<br>PM2.5 | Exhaust<br>PM2.5 | PM2.5<br>Total | Bio- CO2 | NBio-CO2 | Total CO2 | CH4  | N20  | CO2e |
|----------------------|-------|-------|--------|------|------------------|-----------------|---------------|-------------------|------------------|----------------|----------|----------|-----------|------|------|------|
| Percent<br>Reduction | 59.02 | 73.09 | -38.05 | 0.00 | 45.56            | 85.96           | 50.79         | 51.12             | 84.96            | 59.37          | 0.00     | 0.00     | 0.00      | 0.00 | 0.00 | 0.00 |

CalEEMod Version: CalEEMod.2020.4.0 Page 8 of 36 Date: 1/21/2023 8:02 AM

#### Ontario International Airport South Airport Cargo Center Project - Phase 2 - South Coast Air Basin, Winter

#### EMFAC Off-Model Adjustment Factors for Gasoline Light Duty Vehicle to Account for the SAFE Vehicle Rule Applied

## 2.2 Overall Operational

#### **Unmitigated Operational**

|          | ROG    | NOx             | СО     | SO2             | Fugitive<br>PM10 | Exhaust<br>PM10 | PM10<br>Total   | Fugitive<br>PM2.5 | Exhaust<br>PM2.5 | PM2.5<br>Total  | Bio- CO2 | NBio- CO2 | Total CO2 | CH4             | N2O    | CO2e   |
|----------|--------|-----------------|--------|-----------------|------------------|-----------------|-----------------|-------------------|------------------|-----------------|----------|-----------|-----------|-----------------|--------|--------|
| Category |        |                 |        |                 | lb/d             | day             |                 |                   |                  |                 |          |           | lb/d      | day             |        |        |
| Area     | 6.5987 | 1.2300e-<br>003 | 0.1369 | 1.0000e-<br>005 |                  | 4.8000e-<br>004 | 4.8000e-<br>004 |                   | 4.8000e-<br>004  | 4.8000e-<br>004 |          | 0.2949    | 0.2949    | 7.6000e-<br>004 |        | 0.3139 |
| Energy   | 0.0000 | 0.0000          | 0.0000 | 0.0000          |                  | 0.0000          | 0.0000          |                   | 0.0000           | 0.0000          |          | 0.0000    | 0.0000    | 0.0000          | 0.0000 | 0.0000 |
| Mobile   | 0.0000 | 0.0000          | 0.0000 | 0.0000          | 0.0000           | 0.0000          | 0.0000          | 0.0000            | 0.0000           | 0.0000          |          | 0.0000    | 0.0000    | 0.0000          | 0.0000 | 0.0000 |
| Total    | 6.5987 | 1.2300e-<br>003 | 0.1369 | 1.0000e-<br>005 | 0.0000           | 4.8000e-<br>004 | 4.8000e-<br>004 | 0.0000            | 4.8000e-<br>004  | 4.8000e-<br>004 |          | 0.2949    | 0.2949    | 7.6000e-<br>004 | 0.0000 | 0.3139 |

#### **Mitigated Operational**

|          | ROG    | NOx             | CO     | SO2             | Fugitive<br>PM10 | Exhaust<br>PM10 | PM10<br>Total   | Fugitive<br>PM2.5 | Exhaust<br>PM2.5 | PM2.5<br>Total  | Bio- CO2 | NBio- CO2 | Total CO2 | CH4             | N2O    | CO2e   |
|----------|--------|-----------------|--------|-----------------|------------------|-----------------|-----------------|-------------------|------------------|-----------------|----------|-----------|-----------|-----------------|--------|--------|
| Category |        |                 |        |                 | lb/e             | day             |                 |                   |                  |                 |          |           | lb/c      | lay             |        |        |
| Area     | 6.5987 | 1.2300e-<br>003 | 0.1369 | 1.0000e-<br>005 |                  | 4.8000e-<br>004 | 4.8000e-<br>004 |                   | 4.8000e-<br>004  | 4.8000e-<br>004 |          | 0.2949    | 0.2949    | 7.6000e-<br>004 |        | 0.3139 |
| Energy   | 0.0000 | 0.0000          | 0.0000 | 0.0000          |                  | 0.0000          | 0.0000          |                   | 0.0000           | 0.0000          |          | 0.0000    | 0.0000    | 0.0000          | 0.0000 | 0.0000 |
| Mobile   | 0.0000 | 0.0000          | 0.0000 | 0.0000          | 0.0000           | 0.0000          | 0.0000          | 0.0000            | 0.0000           | 0.0000          |          | 0.0000    | 0.0000    | 0.0000          | 0.0000 | 0.0000 |
| Total    | 6.5987 | 1.2300e-<br>003 | 0.1369 | 1.0000e-<br>005 | 0.0000           | 4.8000e-<br>004 | 4.8000e-<br>004 | 0.0000            | 4.8000e-<br>004  | 4.8000e-<br>004 |          | 0.2949    | 0.2949    | 7.6000e-<br>004 | 0.0000 | 0.3139 |

#### EMFAC Off-Model Adjustment Factors for Gasoline Light Duty Vehicle to Account for the SAFE Vehicle Rule Applied

|                      | ROG  | NOx  | СО   | SO2  | Fugitive<br>PM10 | Exhaust<br>PM10 | PM10<br>Total | Fugitive<br>PM2.5 | Exhaust<br>PM2.5 | PM2.5<br>Total | Bio- CO2 | NBio-CO2 | Total CO2 | CH4  | N20  | CO2e |
|----------------------|------|------|------|------|------------------|-----------------|---------------|-------------------|------------------|----------------|----------|----------|-----------|------|------|------|
| Percent<br>Reduction | 0.00 | 0.00 | 0.00 | 0.00 | 0.00             | 0.00            | 0.00          | 0.00              | 0.00             | 0.00           | 0.00     | 0.00     | 0.00      | 0.00 | 0.00 | 0.00 |

## 3.0 Construction Detail

#### **Construction Phase**

| Phase<br>Number | Phase Name            | Phase Type            | Start Date | End Date  | Num Days<br>Week | Num Days | Phase Description |
|-----------------|-----------------------|-----------------------|------------|-----------|------------------|----------|-------------------|
| 1               | Demolition            | Demolition            | 9/14/2025  | 1/13/2026 | 5                | 87       |                   |
| 2               | Site Preparation      | Site Preparation      | 12/6/2026  | 5/25/2027 | 5                | 122      |                   |
| 3               | Building Construction | Building Construction | 8/8/2027   | 8/10/2028 | 5                | 264      |                   |
| 4               | Apron Paving          | Paving                | 10/25/2027 | 5/26/2028 | 5                | 155      |                   |
| 5               | MHE Installation      | Building Construction | 2/20/2028  | 12/6/2028 | 5                | 208      |                   |

Acres of Grading (Site Preparation Phase): 35

Acres of Grading (Grading Phase): 0

Acres of Paving: 26

Residential Indoor: 0; Residential Outdoor: 0; Non-Residential Indoor: 0; Non-Residential Outdoor: 0; Striped Parking Area: 0 (Architectural Coating – sqft)

#### OffRoad Equipment

| Phase Name | Offroad Equipment Type            | Amount | Usage Hours | Horse Power | Load Factor |
|------------|-----------------------------------|--------|-------------|-------------|-------------|
| Demolition | Concrete/Industrial Saws          | 0      | 8.00        | 81          | 0.73        |
| Demolition | Excavators                        | 3      | 8.00        | 450         | 0.38        |
| Demolition | Other Construction Equipment      | 3      | 8.00        | 425         | 0.42        |
| Demolition | Other Material Handling Equipment | 1      | 8.00        | 168         | 0.40        |
| Demolition | Other Material Handling Equipment | 1      | 8.00        | 168         | 0.40        |
| Demolition | Rubber Tired Dozers               | 2      | 8.00        | 247         | 0.40        |

#### EMFAC Off-Model Adjustment Factors for Gasoline Light Duty Vehicle to Account for the SAFE Vehicle Rule Applied

| Site Preparation      | Excavators                   | 3 | 8.00 | 425 | 0.38  |
|-----------------------|------------------------------|---|------|-----|-------|
|                       |                              |   |      |     | ,<br> |
| Site Preparation      | Off-Highway Trucks           | 3 |      | 300 |       |
| Site Preparation      | Plate Compactors             | 2 | 8.00 | 250 | 0.43  |
| Site Preparation      | Rollers                      | 2 | 8.00 | 120 | 0.38  |
| Site Preparation      | Rubber Tired Dozers          | 2 | 8.00 | 250 | 0.40  |
| Site Preparation      | Skid Steer Loaders           | 2 | 8.00 | 225 | 0.37  |
| Site Preparation      | Tractors/Loaders/Backhoes    | 0 | 8.00 | 97  | 0.37  |
| Building Construction | Aerial Lifts                 | 5 | 8.00 | 75  | 0.31  |
| Building Construction | Cranes                       | 2 | 7.00 | 231 | 0.29  |
| Building Construction | Forklifts                    | 0 | 8.00 | 89  | 0.20  |
| Building Construction | Generator Sets               | 1 | 8.00 | 84  | 0.74  |
| Building Construction | Pumps                        | 1 | 8.00 | 200 | 0.74  |
| Building Construction | Tractors/Loaders/Backhoes    | 3 | 7.00 | 97  | 0.37  |
| Building Construction | Tractors/Loaders/Backhoes    | 2 | 8.00 | 120 | 0.37  |
| Building Construction | Welders                      | 1 | 8.00 | 46  | 0.45  |
| Apron Paving          | Graders                      | 1 | 8.00 | 200 | 0.41  |
| Apron Paving          | Other Construction Equipment | 1 | 8.00 | 385 | 0.42  |
| Apron Paving          | Pavers                       | 2 | 8.00 | 350 | 0.42  |
| Apron Paving          | Paving Equipment             | 2 | 8.00 | 132 | 0.36  |
| Apron Paving          | Rollers                      | 2 | 8.00 | 120 | 0.38  |
| MHE Installation      | Aerial Lifts                 | 3 | 8.00 | 75  | 0.31  |
| MHE Installation      | Cranes                       | 0 | 7.00 | 231 | 0.29  |
| MHE Installation      | Forklifts                    | 3 | 8.00 | 50  | 0.20  |
| MHE Installation      | Generator Sets               | 0 | 8.00 | 84  | 0.74  |
| MHE Installation      | Tractors/Loaders/Backhoes    | 1 | 8.00 | 120 | 0.37  |
| MHE Installation      | Welders                      | 2 | 8.00 | 10  | 0.45  |
|                       |                              |   |      |     |       |

CalEEMod Version: CalEEMod.2020.4.0 Page 11 of 36 Date: 1/21/2023 8:02 AM

Ontario International Airport South Airport Cargo Center Project - Phase 2 - South Coast Air Basin, Winter

#### EMFAC Off-Model Adjustment Factors for Gasoline Light Duty Vehicle to Account for the SAFE Vehicle Rule Applied

| Phase Name            | Offroad Equipment<br>Count | Worker Trip<br>Number | Vendor Trip<br>Number | Hauling Trip<br>Number | Worker Trip<br>Length | Vendor Trip<br>Length | Hauling Trip<br>Length | Worker Vehicle<br>Class | Vendor<br>Vehicle Class | Hauling<br>Vehicle Class |
|-----------------------|----------------------------|-----------------------|-----------------------|------------------------|-----------------------|-----------------------|------------------------|-------------------------|-------------------------|--------------------------|
| Demolition            | 10                         | 20.00                 | 0.00                  | 1,966.00               | 14.70                 | 6.90                  | 20.00                  | LD_Mix                  | HDT_Mix                 | HHDT                     |
| Site Preparation      | 14                         | 35.00                 | 0.00                  | 6,250.00               | 14.70                 | 6.90                  | 20.00                  | LD_Mix                  | HDT_Mix                 | HHDT                     |
| Building Construction | 15                         | 240.00                | 100.00                | 0.00                   | 14.70                 | 6.90                  | 20.00                  | LD_Mix                  | HDT_Mix                 | HHDT                     |
| Apron Paving          | 8                          | 20.00                 | 0.00                  | 0.00                   | 14.70                 | 6.90                  | 20.00                  | LD_Mix                  | HDT_Mix                 | HHDT                     |
| MHE Installation      | 9                          | 240.00                | 100.00                | 0.00                   | 14.70                 | 6.90                  | 20.00                  | LD_Mix                  | HDT_Mix                 | HHDT                     |

#### **3.1 Mitigation Measures Construction**

Use Cleaner Engines for Construction Equipment

Water Exposed Area

Reduce Vehicle Speed on Unpaved Roads

#### 3.2 **Demolition - 2025**

|               | ROG    | NOx     | СО      | SO2    | Fugitive<br>PM10 | Exhaust<br>PM10 | PM10<br>Total | Fugitive<br>PM2.5 | Exhaust<br>PM2.5 | PM2.5<br>Total | Bio- CO2 | NBio- CO2       | Total CO2       | CH4    | N2O | CO2e            |
|---------------|--------|---------|---------|--------|------------------|-----------------|---------------|-------------------|------------------|----------------|----------|-----------------|-----------------|--------|-----|-----------------|
| Category      |        |         |         |        | lb/d             | day             |               |                   |                  |                |          |                 | lb/d            | lay    |     |                 |
| Fugitive Dust |        |         |         |        | 4.8912           | 0.0000          | 4.8912        | 0.7406            | 0.0000           | 0.7406         |          |                 | 0.0000          |        |     | 0.0000          |
| Off-Road      | 4.3771 | 37.8053 | 35.8391 | 0.1191 |                  | 1.5458          | 1.5458        |                   | 1.4221           | 1.4221         |          | 11,526.78<br>94 | 11,526.78<br>94 | 3.7280 |     | 11,619.98<br>93 |
| Total         | 4.3771 | 37.8053 | 35.8391 | 0.1191 | 4.8912           | 1.5458          | 6.4369        | 0.7406            | 1.4221           | 2.1627         |          | 11,526.78<br>94 | 11,526.78<br>94 | 3.7280 |     | 11,619.98<br>93 |

CalEEMod Version: CalEEMod.2020.4.0 Page 12 of 36 Date: 1/21/2023 8:02 AM

Ontario International Airport South Airport Cargo Center Project - Phase 2 - South Coast Air Basin, Winter

#### EMFAC Off-Model Adjustment Factors for Gasoline Light Duty Vehicle to Account for the SAFE Vehicle Rule Applied

3.2 Demolition - 2025
<u>Unmitigated Construction Off-Site</u>

|          | ROG    | NOx    | CO     | SO2             | Fugitive<br>PM10 | Exhaust<br>PM10 | PM10<br>Total | Fugitive<br>PM2.5 | Exhaust<br>PM2.5 | PM2.5<br>Total | Bio- CO2 | NBio- CO2      | Total CO2      | CH4             | N2O             | CO2e           |
|----------|--------|--------|--------|-----------------|------------------|-----------------|---------------|-------------------|------------------|----------------|----------|----------------|----------------|-----------------|-----------------|----------------|
| Category |        |        |        |                 | lb/d             | day             |               |                   |                  |                |          |                | lb/d           | day             |                 |                |
| Hauling  | 0.0438 | 2.8987 | 0.8101 | 0.0126          | 0.3951           | 0.0197          | 0.4148        | 0.1083            | 0.0188           | 0.1271         |          | 1,391.056<br>2 | 1,391.056<br>2 | 0.0887          | 0.2214          | 1,459.253<br>0 |
| Vendor   | 0.0000 | 0.0000 | 0.0000 | 0.0000          | 0.0000           | 0.0000          | 0.0000        | 0.0000            | 0.0000           | 0.0000         |          | 0.0000         | 0.0000         | 0.0000          | 0.0000          | 0.0000         |
| Worker   | 0.0593 | 0.0376 | 0.5556 | 1.7300e-<br>003 | 0.2236           | 1.1600e-<br>003 | 0.2247        | 0.0593            | 1.0600e-<br>003  | 0.0604         |          | 180.4033       | 180.4033       | 3.9900e-<br>003 | 4.1700e-<br>003 | 181.7444       |
| Total    | 0.1031 | 2.9363 | 1.3656 | 0.0143          | 0.6187           | 0.0209          | 0.6395        | 0.1676            | 0.0199           | 0.1875         |          | 1,571.459<br>4 | 1,571.459<br>4 | 0.0927          | 0.2256          | 1,640.997<br>3 |

|               | ROG    | NOx    | CO      | SO2    | Fugitive<br>PM10 | Exhaust<br>PM10 | PM10<br>Total | Fugitive<br>PM2.5 | Exhaust<br>PM2.5 | PM2.5<br>Total | Bio- CO2 | NBio- CO2       | Total CO2       | CH4    | N2O | CO2e            |
|---------------|--------|--------|---------|--------|------------------|-----------------|---------------|-------------------|------------------|----------------|----------|-----------------|-----------------|--------|-----|-----------------|
| Category      |        |        |         |        | lb/d             | day             |               |                   |                  |                |          |                 | lb/d            | lay    |     |                 |
| Fugitive Dust |        |        | <br>    |        | 1.9076           | 0.0000          | 1.9076        | 0.2888            | 0.0000           | 0.2888         |          |                 | 0.0000          |        |     | 0.0000          |
| Off-Road      | 1.4609 | 6.3304 | 57.1209 | 0.1191 | <br>             | 0.1948          | 0.1948        |                   | 0.1948           | 0.1948         | 0.0000   | 11,526.78<br>94 | 11,526.78<br>94 | 3.7280 |     | 11,619.98<br>93 |
| Total         | 1.4609 | 6.3304 | 57.1209 | 0.1191 | 1.9076           | 0.1948          | 2.1023        | 0.2888            | 0.1948           | 0.4836         | 0.0000   | 11,526.78<br>94 | 11,526.78<br>94 | 3.7280 |     | 11,619.98<br>93 |

CalEEMod Version: CalEEMod.2020.4.0 Page 13 of 36 Date: 1/21/2023 8:02 AM

Ontario International Airport South Airport Cargo Center Project - Phase 2 - South Coast Air Basin, Winter

#### EMFAC Off-Model Adjustment Factors for Gasoline Light Duty Vehicle to Account for the SAFE Vehicle Rule Applied

3.2 Demolition - 2025

<u>Mitigated Construction Off-Site</u>

|          | ROG    | NOx    | СО     | SO2             | Fugitive<br>PM10 | Exhaust<br>PM10 | PM10<br>Total | Fugitive<br>PM2.5 | Exhaust<br>PM2.5 | PM2.5<br>Total | Bio- CO2 | NBio- CO2      | Total CO2      | CH4             | N2O             | CO2e           |
|----------|--------|--------|--------|-----------------|------------------|-----------------|---------------|-------------------|------------------|----------------|----------|----------------|----------------|-----------------|-----------------|----------------|
| Category |        |        |        |                 | lb/d             | day             |               |                   |                  |                |          |                | lb/d           | day             |                 |                |
| Hauling  | 0.0438 | 2.8987 | 0.8101 | 0.0126          | 0.3951           | 0.0197          | 0.4148        | 0.1083            | 0.0188           | 0.1271         |          | 1,391.056<br>2 | 1,391.056<br>2 | 0.0887          | 0.2214          | 1,459.253<br>0 |
| Vendor   | 0.0000 | 0.0000 | 0.0000 | 0.0000          | 0.0000           | 0.0000          | 0.0000        | 0.0000            | 0.0000           | 0.0000         |          | 0.0000         | 0.0000         | 0.0000          | 0.0000          | 0.0000         |
| Worker   | 0.0593 | 0.0376 | 0.5556 | 1.7300e-<br>003 | 0.2236           | 1.1600e-<br>003 | 0.2247        | 0.0593            | 1.0600e-<br>003  | 0.0604         |          | 180.4033       | 180.4033       | 3.9900e-<br>003 | 4.1700e-<br>003 | 181.7444       |
| Total    | 0.1031 | 2.9363 | 1.3656 | 0.0143          | 0.6187           | 0.0209          | 0.6395        | 0.1676            | 0.0199           | 0.1875         |          | 1,571.459<br>4 | 1,571.459<br>4 | 0.0927          | 0.2256          | 1,640.997<br>3 |

## 3.2 Demolition - 2026

|               | ROG    | NOx     | СО      | SO2    | Fugitive<br>PM10 | Exhaust<br>PM10 | PM10<br>Total | Fugitive<br>PM2.5 | Exhaust<br>PM2.5 | PM2.5<br>Total | Bio- CO2 | NBio- CO2       | Total CO2       | CH4    | N2O | CO2e            |
|---------------|--------|---------|---------|--------|------------------|-----------------|---------------|-------------------|------------------|----------------|----------|-----------------|-----------------|--------|-----|-----------------|
| Category      |        |         |         |        | lb/d             | day             |               |                   |                  |                |          |                 | lb/d            | day    |     |                 |
| Fugitive Dust | <br>   |         |         |        | 4.8912           | 0.0000          | 4.8912        | 0.7406            | 0.0000           | 0.7406         |          |                 | 0.0000          |        |     | 0.0000          |
| Off-Road      | 4.3771 | 37.8053 | 35.8391 | 0.1191 |                  | 1.5458          | 1.5458        |                   | 1.4221           | 1.4221         |          | 11,526.78<br>94 | 11,526.78<br>94 | 3.7280 |     | 11,619.98<br>93 |
| Total         | 4.3771 | 37.8053 | 35.8391 | 0.1191 | 4.8912           | 1.5458          | 6.4369        | 0.7406            | 1.4221           | 2.1627         |          | 11,526.78<br>94 | 11,526.78<br>94 | 3.7280 |     | 11,619.98<br>93 |

CalEEMod Version: CalEEMod.2020.4.0 Page 14 of 36 Date: 1/21/2023 8:02 AM

Ontario International Airport South Airport Cargo Center Project - Phase 2 - South Coast Air Basin, Winter

#### EMFAC Off-Model Adjustment Factors for Gasoline Light Duty Vehicle to Account for the SAFE Vehicle Rule Applied

3.2 Demolition - 2026
<u>Unmitigated Construction Off-Site</u>

|          | ROG    | NOx    | CO     | SO2             | Fugitive<br>PM10 | Exhaust<br>PM10 | PM10<br>Total | Fugitive<br>PM2.5 | Exhaust<br>PM2.5 | PM2.5<br>Total | Bio- CO2 | NBio- CO2      | Total CO2      | CH4             | N2O             | CO2e           |
|----------|--------|--------|--------|-----------------|------------------|-----------------|---------------|-------------------|------------------|----------------|----------|----------------|----------------|-----------------|-----------------|----------------|
| Category |        |        |        |                 | lb/d             | day             |               |                   |                  |                |          |                | lb/d           | day             |                 |                |
| Hauling  | 0.0433 | 2.8679 | 0.8180 | 0.0123          | 0.3951           | 0.0196          | 0.4147        | 0.1083            | 0.0188           | 0.1271         |          | 1,364.891<br>7 | 1,364.891<br>7 | 0.0890          | 0.2173          | 1,431.878<br>0 |
| Vendor   | 0.0000 | 0.0000 | 0.0000 | 0.0000          | 0.0000           | 0.0000          | 0.0000        | 0.0000            | 0.0000           | 0.0000         |          | 0.0000         | 0.0000         | 0.0000          | 0.0000          | 0.0000         |
| Worker   | 0.0561 | 0.0341 | 0.5229 | 1.6800e-<br>003 | 0.2236           | 1.1000e-<br>003 | 0.2247        | 0.0593            | 1.0100e-<br>003  | 0.0603         |          | 176.3105       | 176.3105       | 3.6300e-<br>003 | 3.9300e-<br>003 | 177.5720       |
| Total    | 0.0993 | 2.9021 | 1.3409 | 0.0140          | 0.6187           | 0.0207          | 0.6394        | 0.1676            | 0.0198           | 0.1874         |          | 1,541.202<br>2 | 1,541.202<br>2 | 0.0927          | 0.2213          | 1,609.450<br>0 |

|               | ROG    | NOx    | CO      | SO2    | Fugitive<br>PM10 | Exhaust<br>PM10 | PM10<br>Total | Fugitive<br>PM2.5 | Exhaust<br>PM2.5 | PM2.5<br>Total | Bio- CO2 | NBio- CO2       | Total CO2       | CH4    | N2O  | CO2e            |
|---------------|--------|--------|---------|--------|------------------|-----------------|---------------|-------------------|------------------|----------------|----------|-----------------|-----------------|--------|------|-----------------|
| Category      |        |        |         |        | lb/d             | day             |               |                   |                  |                |          |                 | lb/d            | day    |      |                 |
| Fugitive Dust |        |        |         |        | 1.9076           | 0.0000          | 1.9076        | 0.2888            | 0.0000           | 0.2888         |          |                 | 0.0000          |        | <br> | 0.0000          |
| Off-Road      | 1.4609 | 6.3304 | 57.1209 | 0.1191 |                  | 0.1948          | 0.1948        | <br>              | 0.1948           | 0.1948         | 0.0000   | 11,526.78<br>94 | 11,526.78<br>94 | 3.7280 | <br> | 11,619.98<br>93 |
| Total         | 1.4609 | 6.3304 | 57.1209 | 0.1191 | 1.9076           | 0.1948          | 2.1023        | 0.2888            | 0.1948           | 0.4836         | 0.0000   | 11,526.78<br>94 | 11,526.78<br>94 | 3.7280 |      | 11,619.98<br>93 |

CalEEMod Version: CalEEMod.2020.4.0 Page 15 of 36 Date: 1/21/2023 8:02 AM

Ontario International Airport South Airport Cargo Center Project - Phase 2 - South Coast Air Basin, Winter

#### EMFAC Off-Model Adjustment Factors for Gasoline Light Duty Vehicle to Account for the SAFE Vehicle Rule Applied

3.2 Demolition - 2026

<u>Mitigated Construction Off-Site</u>

|          | ROG    | NOx    | СО     | SO2             | Fugitive<br>PM10 | Exhaust<br>PM10 | PM10<br>Total | Fugitive<br>PM2.5 | Exhaust<br>PM2.5 | PM2.5<br>Total | Bio- CO2 | NBio- CO2      | Total CO2      | CH4             | N2O             | CO2e           |
|----------|--------|--------|--------|-----------------|------------------|-----------------|---------------|-------------------|------------------|----------------|----------|----------------|----------------|-----------------|-----------------|----------------|
| Category |        |        |        |                 | lb/d             | day             |               |                   |                  |                |          |                | lb/d           | day             |                 |                |
| Hauling  | 0.0433 | 2.8679 | 0.8180 | 0.0123          | 0.3951           | 0.0196          | 0.4147        | 0.1083            | 0.0188           | 0.1271         |          | 1,364.891<br>7 | 1,364.891<br>7 | 0.0890          | 0.2173          | 1,431.878<br>0 |
| Vendor   | 0.0000 | 0.0000 | 0.0000 | 0.0000          | 0.0000           | 0.0000          | 0.0000        | 0.0000            | 0.0000           | 0.0000         |          | 0.0000         | 0.0000         | 0.0000          | 0.0000          | 0.0000         |
| Worker   | 0.0561 | 0.0341 | 0.5229 | 1.6800e-<br>003 | 0.2236           | 1.1000e-<br>003 | 0.2247        | 0.0593            | 1.0100e-<br>003  | 0.0603         |          | 176.3105       | 176.3105       | 3.6300e-<br>003 | 3.9300e-<br>003 | 177.5720       |
| Total    | 0.0993 | 2.9021 | 1.3409 | 0.0140          | 0.6187           | 0.0207          | 0.6394        | 0.1676            | 0.0198           | 0.1874         |          | 1,541.202<br>2 | 1,541.202<br>2 | 0.0927          | 0.2213          | 1,609.450<br>0 |

## 3.3 Site Preparation - 2026

|               | ROG    | NOx     | CO      | SO2    | Fugitive<br>PM10 | Exhaust<br>PM10 | PM10<br>Total | Fugitive<br>PM2.5 | Exhaust<br>PM2.5 | PM2.5<br>Total | Bio- CO2 | NBio- CO2      | Total CO2      | CH4    | N2O | CO2e           |
|---------------|--------|---------|---------|--------|------------------|-----------------|---------------|-------------------|------------------|----------------|----------|----------------|----------------|--------|-----|----------------|
| Category      |        |         |         |        | lb/d             | day             |               |                   |                  |                |          |                | lb/d           | lay    |     |                |
| Fugitive Dust |        |         |         |        | 12.3948          | 0.0000          | 12.3948       | 6.6603            | 0.0000           | 6.6603         |          |                | 0.0000         |        |     | 0.0000         |
| Off-Road      | 3.7759 | 30.3763 | 27.7186 | 0.0963 |                  | 1.2540          | 1.2540        |                   | 1.1537           | 1.1537         |          | 9,319.834<br>8 | 9,319.834<br>8 | 3.0142 |     | 9,395.190<br>4 |
| Total         | 3.7759 | 30.3763 | 27.7186 | 0.0963 | 12.3948          | 1.2540          | 13.6488       | 6.6603            | 1.1537           | 7.8140         |          | 9,319.834<br>8 | 9,319.834<br>8 | 3.0142 |     | 9,395.190<br>4 |

CalEEMod Version: CalEEMod.2020.4.0 Page 16 of 36 Date: 1/21/2023 8:02 AM

#### Ontario International Airport South Airport Cargo Center Project - Phase 2 - South Coast Air Basin, Winter

#### EMFAC Off-Model Adjustment Factors for Gasoline Light Duty Vehicle to Account for the SAFE Vehicle Rule Applied

## 3.3 Site Preparation - 2026

#### **Unmitigated Construction Off-Site**

|          | ROG    | NOx    | CO     | SO2             | Fugitive<br>PM10 | Exhaust<br>PM10 | PM10<br>Total | Fugitive<br>PM2.5 | Exhaust<br>PM2.5 | PM2.5<br>Total | Bio- CO2 | NBio- CO2      | Total CO2      | CH4             | N2O             | CO2e           |
|----------|--------|--------|--------|-----------------|------------------|-----------------|---------------|-------------------|------------------|----------------|----------|----------------|----------------|-----------------|-----------------|----------------|
| Category |        |        |        |                 | lb/d             | day             |               |                   |                  |                |          |                | lb/d           | lay             |                 |                |
| Hauling  | 0.0981 | 6.5016 | 1.8545 | 0.0279          | 0.8957           | 0.0445          | 0.9402        | 0.2455            | 0.0426           | 0.2881         |          | 3,094.240<br>9 | 3,094.240<br>9 | 0.2018          | 0.4927          | 3,246.100<br>4 |
| Vendor   | 0.0000 | 0.0000 | 0.0000 | 0.0000          | 0.0000           | 0.0000          | 0.0000        | 0.0000            | 0.0000           | 0.0000         |          | 0.0000         | 0.0000         | 0.0000          | 0.0000          | 0.0000         |
| Worker   | 0.0981 | 0.0597 | 0.9150 | 2.9400e-<br>003 | 0.3912           | 1.9200e-<br>003 | 0.3931        | 0.1038            | 1.7700e-<br>003  | 0.1055         |          | 308.5434       | 308.5434       | 6.3500e-<br>003 | 6.8800e-<br>003 | 310.7509       |
| Total    | 0.1962 | 6.5614 | 2.7695 | 0.0309          | 1.2870           | 0.0464          | 1.3334        | 0.3493            | 0.0443           | 0.3936         |          | 3,402.784<br>3 | 3,402.784      | 0.2082          | 0.4995          | 3,556.851<br>4 |

|               | ROG    | NOx    | СО      | SO2    | Fugitive<br>PM10 | Exhaust<br>PM10 | PM10<br>Total | Fugitive<br>PM2.5 | Exhaust<br>PM2.5 | PM2.5<br>Total | Bio- CO2 | NBio- CO2      | Total CO2      | CH4    | N2O  | CO2e           |
|---------------|--------|--------|---------|--------|------------------|-----------------|---------------|-------------------|------------------|----------------|----------|----------------|----------------|--------|------|----------------|
| Category      |        |        |         |        | lb/d             | day             |               |                   |                  |                |          |                | lb/d           | lay    |      |                |
| Fugitive Dust |        |        |         |        | 4.8340           | 0.0000          | 4.8340        | 2.5975            | 0.0000           | 2.5975         |          |                | 0.0000         |        | <br> | 0.0000         |
| Off-Road      | 1.1828 | 5.1253 | 45.7810 | 0.0963 |                  | 0.1577          | 0.1577        |                   | 0.1577           | 0.1577         | 0.0000   | 9,319.834<br>8 | 9,319.834<br>8 | 3.0142 |      | 9,395.190<br>3 |
| Total         | 1.1828 | 5.1253 | 45.7810 | 0.0963 | 4.8340           | 0.1577          | 4.9917        | 2.5975            | 0.1577           | 2.7552         | 0.0000   | 9,319.834<br>8 | 9,319.834<br>8 | 3.0142 |      | 9,395.190<br>3 |

CalEEMod Version: CalEEMod.2020.4.0 Page 17 of 36 Date: 1/21/2023 8:02 AM

#### Ontario International Airport South Airport Cargo Center Project - Phase 2 - South Coast Air Basin, Winter

#### EMFAC Off-Model Adjustment Factors for Gasoline Light Duty Vehicle to Account for the SAFE Vehicle Rule Applied

## 3.3 Site Preparation - 2026

**Mitigated Construction Off-Site** 

|          | ROG    | NOx    | CO     | SO2             | Fugitive<br>PM10 | Exhaust<br>PM10 | PM10<br>Total | Fugitive<br>PM2.5 | Exhaust<br>PM2.5 | PM2.5<br>Total | Bio- CO2 | NBio- CO2      | Total CO2      | CH4             | N2O             | CO2e           |
|----------|--------|--------|--------|-----------------|------------------|-----------------|---------------|-------------------|------------------|----------------|----------|----------------|----------------|-----------------|-----------------|----------------|
| Category |        |        |        |                 | lb/d             | day             |               |                   |                  |                |          |                | lb/d           | lay             |                 |                |
| Hauling  | 0.0981 | 6.5016 | 1.8545 | 0.0279          | 0.8957           | 0.0445          | 0.9402        | 0.2455            | 0.0426           | 0.2881         |          | 3,094.240<br>9 | 3,094.240<br>9 | 0.2018          | 0.4927          | 3,246.100<br>4 |
| Vendor   | 0.0000 | 0.0000 | 0.0000 | 0.0000          | 0.0000           | 0.0000          | 0.0000        | 0.0000            | 0.0000           | 0.0000         |          | 0.0000         | 0.0000         | 0.0000          | 0.0000          | 0.0000         |
| Worker   | 0.0981 | 0.0597 | 0.9150 | 2.9400e-<br>003 | 0.3912           | 1.9200e-<br>003 | 0.3931        | 0.1038            | 1.7700e-<br>003  | 0.1055         |          | 308.5434       | 308.5434       | 6.3500e-<br>003 | 6.8800e-<br>003 | 310.7509       |
| Total    | 0.1962 | 6.5614 | 2.7695 | 0.0309          | 1.2870           | 0.0464          | 1.3334        | 0.3493            | 0.0443           | 0.3936         |          | 3,402.784<br>3 | 3,402.784      | 0.2082          | 0.4995          | 3,556.851<br>4 |

#### 3.3 Site Preparation - 2027

|               | ROG                | NOx     | СО      | SO2    | Fugitive<br>PM10 | Exhaust<br>PM10 | PM10<br>Total | Fugitive<br>PM2.5 | Exhaust<br>PM2.5 | PM2.5<br>Total | Bio- CO2 | NBio- CO2      | Total CO2      | CH4    | N2O | CO2e           |
|---------------|--------------------|---------|---------|--------|------------------|-----------------|---------------|-------------------|------------------|----------------|----------|----------------|----------------|--------|-----|----------------|
| Category      |                    |         |         |        | lb/d             | day             |               |                   |                  |                |          |                | lb/c           | lay    |     |                |
| Fugitive Dust | i<br> <br> -<br> - |         |         |        | 12.3948          | 0.0000          | 12.3948       | 6.6603            | 0.0000           | 6.6603         |          |                | 0.0000         |        |     | 0.0000         |
| Off-Road      | 3.7759             | 30.3763 | 27.7186 | 0.0963 |                  | 1.2540          | 1.2540        |                   | 1.1537           | 1.1537         |          | 9,319.834<br>8 | 9,319.834<br>8 | 3.0142 |     | 9,395.190<br>4 |
| Total         | 3.7759             | 30.3763 | 27.7186 | 0.0963 | 12.3948          | 1.2540          | 13.6488       | 6.6603            | 1.1537           | 7.8140         |          | 9,319.834<br>8 | 9,319.834<br>8 | 3.0142 |     | 9,395.190<br>4 |

CalEEMod Version: CalEEMod.2020.4.0 Page 18 of 36 Date: 1/21/2023 8:02 AM

#### Ontario International Airport South Airport Cargo Center Project - Phase 2 - South Coast Air Basin, Winter

#### EMFAC Off-Model Adjustment Factors for Gasoline Light Duty Vehicle to Account for the SAFE Vehicle Rule Applied

## 3.3 Site Preparation - 2027

#### **Unmitigated Construction Off-Site**

|          | ROG    | NOx    | CO     | SO2             | Fugitive<br>PM10 | Exhaust<br>PM10 | PM10<br>Total | Fugitive<br>PM2.5 | Exhaust<br>PM2.5 | PM2.5<br>Total | Bio- CO2 | NBio- CO2      | Total CO2      | CH4             | N2O             | CO2e           |
|----------|--------|--------|--------|-----------------|------------------|-----------------|---------------|-------------------|------------------|----------------|----------|----------------|----------------|-----------------|-----------------|----------------|
| Category |        |        |        |                 | lb/d             | day             |               |                   |                  |                |          |                | lb/d           | day             |                 |                |
| Hauling  | 0.0970 | 6.4307 | 1.8687 | 0.0273          | 0.8957           | 0.0442          | 0.9399        | 0.2455            | 0.0423           | 0.2878         |          | 3,032.442<br>4 | 3,032.442<br>4 | 0.2018          | 0.4830          | 3,181.408<br>9 |
| Vendor   | 0.0000 | 0.0000 | 0.0000 | 0.0000          | 0.0000           | 0.0000          | 0.0000        | 0.0000            | 0.0000           | 0.0000         |          | 0.0000         | 0.0000         | 0.0000          | 0.0000          | 0.0000         |
| Worker   | 0.0928 | 0.0547 | 0.8665 | 2.8500e-<br>003 | 0.3912           | 1.8000e-<br>003 | 0.3930        | 0.1038            | 1.6600e-<br>003  | 0.1054         |          | 302.2022       | 302.2022       | 5.8100e-<br>003 | 6.5300e-<br>003 | 304.2928       |
| Total    | 0.1898 | 6.4854 | 2.7351 | 0.0302          | 1.2870           | 0.0460          | 1.3330        | 0.3492            | 0.0440           | 0.3932         |          | 3,334.644<br>6 | 3,334.644<br>6 | 0.2076          | 0.4895          | 3,485.701<br>7 |

|               | ROG    | NOx    | CO      | SO2    | Fugitive<br>PM10 | Exhaust<br>PM10 | PM10<br>Total | Fugitive<br>PM2.5 | Exhaust<br>PM2.5 | PM2.5<br>Total | Bio- CO2 | NBio- CO2      | Total CO2      | CH4    | N2O | CO2e           |
|---------------|--------|--------|---------|--------|------------------|-----------------|---------------|-------------------|------------------|----------------|----------|----------------|----------------|--------|-----|----------------|
| Category      |        |        |         |        | lb/d             | day             |               |                   |                  |                |          |                | lb/d           | day    |     |                |
| Fugitive Dust |        |        |         |        | 4.8340           | 0.0000          | 4.8340        | 2.5975            | 0.0000           | 2.5975         |          |                | 0.0000         |        |     | 0.0000         |
| Off-Road      | 1.1828 | 5.1253 | 45.7810 | 0.0963 |                  | 0.1577          | 0.1577        | <br>              | 0.1577           | 0.1577         | 0.0000   | 9,319.834<br>8 | 9,319.834<br>8 | 3.0142 |     | 9,395.190<br>3 |
| Total         | 1.1828 | 5.1253 | 45.7810 | 0.0963 | 4.8340           | 0.1577          | 4.9917        | 2.5975            | 0.1577           | 2.7552         | 0.0000   | 9,319.834<br>8 | 9,319.834<br>8 | 3.0142 |     | 9,395.190<br>3 |

CalEEMod Version: CalEEMod.2020.4.0 Page 19 of 36 Date: 1/21/2023 8:02 AM

#### Ontario International Airport South Airport Cargo Center Project - Phase 2 - South Coast Air Basin, Winter

#### EMFAC Off-Model Adjustment Factors for Gasoline Light Duty Vehicle to Account for the SAFE Vehicle Rule Applied

## 3.3 Site Preparation - 2027

#### **Mitigated Construction Off-Site**

|          | ROG    | NOx    | CO     | SO2             | Fugitive<br>PM10 | Exhaust<br>PM10 | PM10<br>Total | Fugitive<br>PM2.5 | Exhaust<br>PM2.5 | PM2.5<br>Total | Bio- CO2 | NBio- CO2      | Total CO2      | CH4             | N2O             | CO2e           |
|----------|--------|--------|--------|-----------------|------------------|-----------------|---------------|-------------------|------------------|----------------|----------|----------------|----------------|-----------------|-----------------|----------------|
| Category |        |        |        |                 | lb/d             | day             |               |                   |                  |                |          |                | lb/d           | lay             |                 |                |
| Hauling  | 0.0970 | 6.4307 | 1.8687 | 0.0273          | 0.8957           | 0.0442          | 0.9399        | 0.2455            | 0.0423           | 0.2878         |          | 3,032.442<br>4 | 3,032.442<br>4 | 0.2018          | 0.4830          | 3,181.408<br>9 |
| Vendor   | 0.0000 | 0.0000 | 0.0000 | 0.0000          | 0.0000           | 0.0000          | 0.0000        | 0.0000            | 0.0000           | 0.0000         |          | 0.0000         | 0.0000         | 0.0000          | 0.0000          | 0.0000         |
| Worker   | 0.0928 | 0.0547 | 0.8665 | 2.8500e-<br>003 | 0.3912           | 1.8000e-<br>003 | 0.3930        | 0.1038            | 1.6600e-<br>003  | 0.1054         |          | 302.2022       | 302.2022       | 5.8100e-<br>003 | 6.5300e-<br>003 | 304.2928       |
| Total    | 0.1898 | 6.4854 | 2.7351 | 0.0302          | 1.2870           | 0.0460          | 1.3330        | 0.3492            | 0.0440           | 0.3932         |          | 3,334.644<br>6 | 3,334.644<br>6 | 0.2076          | 0.4895          | 3,485.701<br>7 |

## 3.4 Building Construction - 2027

|          | ROG    | NOx     | CO      | SO2    | Fugitive<br>PM10 | Exhaust<br>PM10 | PM10<br>Total | Fugitive<br>PM2.5 | Exhaust<br>PM2.5 | PM2.5<br>Total | Bio- CO2 | NBio- CO2      | Total CO2      | CH4    | N2O | CO2e           |
|----------|--------|---------|---------|--------|------------------|-----------------|---------------|-------------------|------------------|----------------|----------|----------------|----------------|--------|-----|----------------|
| Category |        |         |         |        | lb/d             | day             |               |                   |                  |                |          |                | lb/d           | day    |     |                |
| Off-Road | 2.3250 | 21.8963 | 28.8657 | 0.0608 |                  | 0.7765          | 0.7765        | <br>              | 0.7313           | 0.7313         |          | 5,800.100<br>4 | 5,800.100<br>4 | 1.2068 |     | 5,830.269<br>9 |
| Total    | 2.3250 | 21.8963 | 28.8657 | 0.0608 |                  | 0.7765          | 0.7765        |                   | 0.7313           | 0.7313         |          | 5,800.100<br>4 | 5,800.100<br>4 | 1.2068 |     | 5,830.269<br>9 |

CalEEMod Version: CalEEMod.2020.4.0 Page 20 of 36 Date: 1/21/2023 8:02 AM

#### Ontario International Airport South Airport Cargo Center Project - Phase 2 - South Coast Air Basin, Winter

#### EMFAC Off-Model Adjustment Factors for Gasoline Light Duty Vehicle to Account for the SAFE Vehicle Rule Applied

## 3.4 Building Construction - 2027 <u>Unmitigated Construction Off-Site</u>

|          | ROG    | NOx    | СО     | SO2    | Fugitive<br>PM10 | Exhaust<br>PM10 | PM10<br>Total | Fugitive<br>PM2.5 | Exhaust<br>PM2.5 | PM2.5<br>Total | Bio- CO2 | NBio- CO2      | Total CO2      | CH4    | N2O    | CO2e           |
|----------|--------|--------|--------|--------|------------------|-----------------|---------------|-------------------|------------------|----------------|----------|----------------|----------------|--------|--------|----------------|
| Category |        |        |        |        | lb/d             | day             |               |                   |                  |                |          |                | lb/c           | lay    |        |                |
| Hauling  | 0.0000 | 0.0000 | 0.0000 | 0.0000 | 0.0000           | 0.0000          | 0.0000        | 0.0000            | 0.0000           | 0.0000         |          | 0.0000         | 0.0000         | 0.0000 | 0.0000 | 0.0000         |
| Vendor   | 0.0936 | 3.7779 | 1.3741 | 0.0169 | 0.6402           | 0.0204          | 0.6606        | 0.1843            | 0.0195           | 0.2038         |          | 1,834.327<br>0 | 1,834.327<br>0 | 0.0726 | 0.2677 | 1,915.912<br>2 |
| Worker   | 0.6365 | 0.3749 | 5.9415 | 0.0196 | 2.6826           | 0.0124          | 2.6950        | 0.7115            | 0.0114           | 0.7228         |          | 2,072.243<br>6 | 2,072.243<br>6 | 0.0398 | 0.0448 | 2,086.579<br>3 |
| Total    | 0.7301 | 4.1528 | 7.3156 | 0.0365 | 3.3228           | 0.0328          | 3.3556        | 0.8958            | 0.0309           | 0.9267         |          | 3,906.570<br>7 | 3,906.570<br>7 | 0.1125 | 0.3124 | 4,002.491<br>5 |

|          | ROG    | NOx    | CO      | SO2    | Fugitive<br>PM10 | Exhaust<br>PM10 | PM10<br>Total | Fugitive<br>PM2.5 | Exhaust<br>PM2.5 | PM2.5<br>Total | Bio- CO2 | NBio- CO2      | Total CO2      | CH4    | N2O | CO2e           |
|----------|--------|--------|---------|--------|------------------|-----------------|---------------|-------------------|------------------|----------------|----------|----------------|----------------|--------|-----|----------------|
| Category |        |        |         |        | lb/d             | day             |               |                   |                  |                |          |                | lb/d           | lay    |     |                |
| Off-Road | 0.7070 | 3.8776 | 35.3734 | 0.0608 |                  | 0.0913          | 0.0913        |                   | 0.0913           | 0.0913         | 0.0000   | 5,800.100<br>4 | 5,800.100<br>4 | 1.2068 |     | 5,830.269<br>9 |
| Total    | 0.7070 | 3.8776 | 35.3734 | 0.0608 |                  | 0.0913          | 0.0913        |                   | 0.0913           | 0.0913         | 0.0000   | 5,800.100<br>4 | 5,800.100<br>4 | 1.2068 |     | 5,830.269<br>9 |

CalEEMod Version: CalEEMod.2020.4.0 Page 21 of 36 Date: 1/21/2023 8:02 AM

#### Ontario International Airport South Airport Cargo Center Project - Phase 2 - South Coast Air Basin, Winter

#### EMFAC Off-Model Adjustment Factors for Gasoline Light Duty Vehicle to Account for the SAFE Vehicle Rule Applied

# 3.4 Building Construction - 2027

**Mitigated Construction Off-Site** 

|          | ROG    | NOx    | СО     | SO2    | Fugitive<br>PM10 | Exhaust<br>PM10 | PM10<br>Total | Fugitive<br>PM2.5 | Exhaust<br>PM2.5 | PM2.5<br>Total | Bio- CO2 | NBio- CO2      | Total CO2      | CH4    | N2O    | CO2e           |
|----------|--------|--------|--------|--------|------------------|-----------------|---------------|-------------------|------------------|----------------|----------|----------------|----------------|--------|--------|----------------|
| Category |        |        |        |        | lb/d             | day             |               |                   |                  |                |          |                | lb/d           | day    |        |                |
| Hauling  | 0.0000 | 0.0000 | 0.0000 | 0.0000 | 0.0000           | 0.0000          | 0.0000        | 0.0000            | 0.0000           | 0.0000         |          | 0.0000         | 0.0000         | 0.0000 | 0.0000 | 0.0000         |
| Vendor   | 0.0936 | 3.7779 | 1.3741 | 0.0169 | 0.6402           | 0.0204          | 0.6606        | 0.1843            | 0.0195           | 0.2038         |          | 1,834.327<br>0 | 1,834.327<br>0 | 0.0726 | 0.2677 | 1,915.912<br>2 |
| Worker   | 0.6365 | 0.3749 | 5.9415 | 0.0196 | 2.6826           | 0.0124          | 2.6950        | 0.7115            | 0.0114           | 0.7228         |          | 2,072.243<br>6 | 2,072.243<br>6 | 0.0398 | 0.0448 | 2,086.579<br>3 |
| Total    | 0.7301 | 4.1528 | 7.3156 | 0.0365 | 3.3228           | 0.0328          | 3.3556        | 0.8958            | 0.0309           | 0.9267         |          | 3,906.570<br>7 | 3,906.570<br>7 | 0.1125 | 0.3124 | 4,002.491<br>5 |

## 3.4 Building Construction - 2028

|          | ROG    | NOx     | CO      | SO2    | Fugitive<br>PM10 | Exhaust<br>PM10 | PM10<br>Total | Fugitive<br>PM2.5 | Exhaust<br>PM2.5 | PM2.5<br>Total | Bio- CO2 | NBio- CO2      | Total CO2      | CH4    | N2O | CO2e           |
|----------|--------|---------|---------|--------|------------------|-----------------|---------------|-------------------|------------------|----------------|----------|----------------|----------------|--------|-----|----------------|
| Category |        |         |         |        | lb/d             | day             |               |                   |                  |                |          |                | lb/d           | lay    |     |                |
| Off-Road | 2.3250 | 21.8963 | 28.8657 | 0.0608 |                  | 0.7765          | 0.7765        |                   | 0.7313           | 0.7313         |          | 5,800.100<br>4 | 5,800.100<br>4 | 1.2068 |     | 5,830.269<br>9 |
| Total    | 2.3250 | 21.8963 | 28.8657 | 0.0608 |                  | 0.7765          | 0.7765        |                   | 0.7313           | 0.7313         |          | 5,800.100<br>4 | 5,800.100<br>4 | 1.2068 |     | 5,830.269<br>9 |

CalEEMod Version: CalEEMod.2020.4.0 Page 22 of 36 Date: 1/21/2023 8:02 AM

#### Ontario International Airport South Airport Cargo Center Project - Phase 2 - South Coast Air Basin, Winter

#### EMFAC Off-Model Adjustment Factors for Gasoline Light Duty Vehicle to Account for the SAFE Vehicle Rule Applied

## 3.4 Building Construction - 2028 <u>Unmitigated Construction Off-Site</u>

|          | ROG    | NOx    | СО     | SO2    | Fugitive<br>PM10 | Exhaust<br>PM10 | PM10<br>Total | Fugitive<br>PM2.5 | Exhaust<br>PM2.5 | PM2.5<br>Total | Bio- CO2 | NBio- CO2      | Total CO2      | CH4    | N2O    | CO2e           |
|----------|--------|--------|--------|--------|------------------|-----------------|---------------|-------------------|------------------|----------------|----------|----------------|----------------|--------|--------|----------------|
| Category |        |        |        |        | lb/d             | day             |               |                   |                  |                |          |                | lb/c           | lay    |        |                |
| Hauling  | 0.0000 | 0.0000 | 0.0000 | 0.0000 | 0.0000           | 0.0000          | 0.0000        | 0.0000            | 0.0000           | 0.0000         |          | 0.0000         | 0.0000         | 0.0000 | 0.0000 | 0.0000         |
| Vendor   | 0.0920 | 3.7542 | 1.3644 | 0.0166 | 0.6402           | 0.0203          | 0.6605        | 0.1843            | 0.0194           | 0.2038         |          | 1,799.254<br>0 | 1,799.254<br>0 | 0.0728 | 0.2628 | 1,879.388<br>1 |
| Worker   | 0.6034 | 0.3457 | 5.6644 | 0.0191 | 2.6826           | 0.0115          | 2.6942        | 0.7115            | 0.0106           | 0.7221         |          | 2,034.401<br>3 | 2,034.401<br>3 | 0.0367 | 0.0428 | 2,048.066<br>6 |
| Total    | 0.6954 | 4.0999 | 7.0288 | 0.0357 | 3.3228           | 0.0319          | 3.3547        | 0.8958            | 0.0301           | 0.9258         |          | 3,833.655<br>3 | 3,833.655<br>3 | 0.1094 | 0.3056 | 3,927.454<br>6 |

|          | ROG    | NOx    | CO      | SO2    | Fugitive<br>PM10 | Exhaust<br>PM10 | PM10<br>Total | Fugitive<br>PM2.5 | Exhaust<br>PM2.5 | PM2.5<br>Total | Bio- CO2 | NBio- CO2      | Total CO2      | CH4    | N2O | CO2e           |
|----------|--------|--------|---------|--------|------------------|-----------------|---------------|-------------------|------------------|----------------|----------|----------------|----------------|--------|-----|----------------|
| Category |        |        |         |        | lb/d             | day             |               |                   |                  |                |          |                | lb/c           | lay    |     |                |
| Off-Road | 0.7070 | 3.8776 | 35.3734 | 0.0608 |                  | 0.0913          | 0.0913        |                   | 0.0913           | 0.0913         | 0.0000   | 5,800.100<br>4 | 5,800.100<br>4 | 1.2068 |     | 5,830.269<br>9 |
| Total    | 0.7070 | 3.8776 | 35.3734 | 0.0608 |                  | 0.0913          | 0.0913        |                   | 0.0913           | 0.0913         | 0.0000   | 5,800.100<br>4 | 5,800.100<br>4 | 1.2068 |     | 5,830.269<br>9 |

CalEEMod Version: CalEEMod.2020.4.0 Page 23 of 36 Date: 1/21/2023 8:02 AM

#### Ontario International Airport South Airport Cargo Center Project - Phase 2 - South Coast Air Basin, Winter

#### EMFAC Off-Model Adjustment Factors for Gasoline Light Duty Vehicle to Account for the SAFE Vehicle Rule Applied

## 3.4 Building Construction - 2028

#### **Mitigated Construction Off-Site**

|          | ROG    | NOx    | СО     | SO2    | Fugitive<br>PM10 | Exhaust<br>PM10 | PM10<br>Total | Fugitive<br>PM2.5 | Exhaust<br>PM2.5 | PM2.5<br>Total | Bio- CO2 | NBio- CO2      | Total CO2      | CH4    | N2O    | CO2e           |  |  |  |
|----------|--------|--------|--------|--------|------------------|-----------------|---------------|-------------------|------------------|----------------|----------|----------------|----------------|--------|--------|----------------|--|--|--|
| Category | lb/day |        |        |        |                  |                 |               |                   |                  |                |          | lb/day         |                |        |        |                |  |  |  |
| Hauling  | 0.0000 | 0.0000 | 0.0000 | 0.0000 | 0.0000           | 0.0000          | 0.0000        | 0.0000            | 0.0000           | 0.0000         |          | 0.0000         | 0.0000         | 0.0000 | 0.0000 | 0.0000         |  |  |  |
| Vendor   | 0.0920 | 3.7542 | 1.3644 | 0.0166 | 0.6402           | 0.0203          | 0.6605        | 0.1843            | 0.0194           | 0.2038         |          | 1,799.254<br>0 | 1,799.254<br>0 | 0.0728 | 0.2628 | 1,879.388<br>1 |  |  |  |
| Worker   | 0.6034 | 0.3457 | 5.6644 | 0.0191 | 2.6826           | 0.0115          | 2.6942        | 0.7115            | 0.0106           | 0.7221         |          | 2,034.401<br>3 | 2,034.401<br>3 | 0.0367 | 0.0428 | 2,048.066<br>6 |  |  |  |
| Total    | 0.6954 | 4.0999 | 7.0288 | 0.0357 | 3.3228           | 0.0319          | 3.3547        | 0.8958            | 0.0301           | 0.9258         |          | 3,833.655<br>3 | 3,833.655<br>3 | 0.1094 | 0.3056 | 3,927.454<br>6 |  |  |  |

#### 3.5 Apron Paving - 2027

|          | ROG    | NOx     | СО      | SO2    | Fugitive<br>PM10 | Exhaust<br>PM10 | PM10<br>Total | Fugitive<br>PM2.5 | Exhaust<br>PM2.5 | PM2.5<br>Total | Bio- CO2 | NBio- CO2      | Total CO2      | CH4    | N2O  | CO2e           |
|----------|--------|---------|---------|--------|------------------|-----------------|---------------|-------------------|------------------|----------------|----------|----------------|----------------|--------|------|----------------|
| Category |        |         |         |        | lb/d             | day             |               |                   |                  |                |          |                | lb/c           | day    |      |                |
| Off-Road | 2.1128 | 20.8603 | 21.2357 | 0.0621 |                  | 0.8337          | 0.8337        |                   | 0.7670           | 0.7670         |          | 6,009.644<br>1 | 6,009.644<br>1 | 1.9436 | <br> | 6,058.235<br>1 |
| Paving   | 0.0338 |         |         |        | <br>             | 0.0000          | 0.0000        |                   | 0.0000           | 0.0000         |          |                | 0.0000         |        | <br> | 0.0000         |
| Total    | 2.1466 | 20.8603 | 21.2357 | 0.0621 |                  | 0.8337          | 0.8337        |                   | 0.7670           | 0.7670         |          | 6,009.644<br>1 | 6,009.644      | 1.9436 |      | 6,058.235<br>1 |

CalEEMod Version: CalEEMod.2020.4.0 Page 24 of 36 Date: 1/21/2023 8:02 AM

#### Ontario International Airport South Airport Cargo Center Project - Phase 2 - South Coast Air Basin, Winter

#### EMFAC Off-Model Adjustment Factors for Gasoline Light Duty Vehicle to Account for the SAFE Vehicle Rule Applied

# 3.5 Apron Paving - 2027 <u>Unmitigated Construction Off-Site</u>

|          | ROG    | NOx    | CO     | SO2             | Fugitive<br>PM10 | Exhaust<br>PM10 | PM10<br>Total | Fugitive<br>PM2.5 | Exhaust<br>PM2.5 | PM2.5<br>Total | Bio- CO2 | NBio- CO2 | Total CO2 | CH4             | N2O             | CO2e     |  |  |  |
|----------|--------|--------|--------|-----------------|------------------|-----------------|---------------|-------------------|------------------|----------------|----------|-----------|-----------|-----------------|-----------------|----------|--|--|--|
| Category |        | lb/day |        |                 |                  |                 |               |                   |                  |                |          |           | lb/day    |                 |                 |          |  |  |  |
| Hauling  | 0.0000 | 0.0000 | 0.0000 | 0.0000          | 0.0000           | 0.0000          | 0.0000        | 0.0000            | 0.0000           | 0.0000         |          | 0.0000    | 0.0000    | 0.0000          | 0.0000          | 0.0000   |  |  |  |
| Vendor   | 0.0000 | 0.0000 | 0.0000 | 0.0000          | 0.0000           | 0.0000          | 0.0000        | 0.0000            | 0.0000           | 0.0000         |          | 0.0000    | 0.0000    | 0.0000          | 0.0000          | 0.0000   |  |  |  |
| Worker   | 0.0530 | 0.0312 | 0.4951 | 1.6300e-<br>003 | 0.2236           | 1.0300e-<br>003 | 0.2246        | 0.0593            | 9.5000e-<br>004  | 0.0602         |          | 172.6870  | 172.6870  | 3.3200e-<br>003 | 3.7300e-<br>003 | 173.8816 |  |  |  |
| Total    | 0.0530 | 0.0312 | 0.4951 | 1.6300e-<br>003 | 0.2236           | 1.0300e-<br>003 | 0.2246        | 0.0593            | 9.5000e-<br>004  | 0.0602         |          | 172.6870  | 172.6870  | 3.3200e-<br>003 | 3.7300e-<br>003 | 173.8816 |  |  |  |

|          | ROG    | NOx    | CO      | SO2    | Fugitive<br>PM10 | Exhaust<br>PM10 | PM10<br>Total | Fugitive<br>PM2.5 | Exhaust<br>PM2.5 | PM2.5<br>Total | Bio- CO2 | NBio- CO2      | Total CO2      | CH4    | N2O | CO2e           |
|----------|--------|--------|---------|--------|------------------|-----------------|---------------|-------------------|------------------|----------------|----------|----------------|----------------|--------|-----|----------------|
| Category |        |        |         |        | lb/d             | day             |               |                   |                  |                |          |                | lb/c           | lay    |     |                |
| Off-Road | 0.7661 | 3.3197 | 33.0169 | 0.0621 |                  | 0.1021          | 0.1021        | <br>              | 0.1021           | 0.1021         | 0.0000   | 6,009.644<br>1 | 6,009.644<br>1 | 1.9436 |     | 6,058.235<br>1 |
| Paving   | 0.0338 |        |         |        |                  | 0.0000          | 0.0000        | <br>              | 0.0000           | 0.0000         |          |                | 0.0000         |        |     | 0.0000         |
| Total    | 0.7999 | 3.3197 | 33.0169 | 0.0621 |                  | 0.1021          | 0.1021        |                   | 0.1021           | 0.1021         | 0.0000   | 6,009.644<br>1 | 6,009.644<br>1 | 1.9436 |     | 6,058.235<br>1 |

CalEEMod Version: CalEEMod.2020.4.0 Page 25 of 36 Date: 1/21/2023 8:02 AM

#### Ontario International Airport South Airport Cargo Center Project - Phase 2 - South Coast Air Basin, Winter

#### EMFAC Off-Model Adjustment Factors for Gasoline Light Duty Vehicle to Account for the SAFE Vehicle Rule Applied

# 3.5 Apron Paving - 2027 <u>Mitigated Construction Off-Site</u>

|          | ROG    | NOx    | СО     | SO2             | Fugitive<br>PM10 | Exhaust<br>PM10 | PM10<br>Total | Fugitive<br>PM2.5 | Exhaust<br>PM2.5 | PM2.5<br>Total | Bio- CO2 | NBio- CO2 | Total CO2 | CH4             | N2O             | CO2e     |  |  |  |
|----------|--------|--------|--------|-----------------|------------------|-----------------|---------------|-------------------|------------------|----------------|----------|-----------|-----------|-----------------|-----------------|----------|--|--|--|
| Category |        | lb/day |        |                 |                  |                 |               |                   |                  |                |          |           | lb/day    |                 |                 |          |  |  |  |
| Hauling  | 0.0000 | 0.0000 | 0.0000 | 0.0000          | 0.0000           | 0.0000          | 0.0000        | 0.0000            | 0.0000           | 0.0000         |          | 0.0000    | 0.0000    | 0.0000          | 0.0000          | 0.0000   |  |  |  |
| Vendor   | 0.0000 | 0.0000 | 0.0000 | 0.0000          | 0.0000           | 0.0000          | 0.0000        | 0.0000            | 0.0000           | 0.0000         |          | 0.0000    | 0.0000    | 0.0000          | 0.0000          | 0.0000   |  |  |  |
| Worker   | 0.0530 | 0.0312 | 0.4951 | 1.6300e-<br>003 | 0.2236           | 1.0300e-<br>003 | 0.2246        | 0.0593            | 9.5000e-<br>004  | 0.0602         |          | 172.6870  | 172.6870  | 3.3200e-<br>003 | 3.7300e-<br>003 | 173.8816 |  |  |  |
| Total    | 0.0530 | 0.0312 | 0.4951 | 1.6300e-<br>003 | 0.2236           | 1.0300e-<br>003 | 0.2246        | 0.0593            | 9.5000e-<br>004  | 0.0602         |          | 172.6870  | 172.6870  | 3.3200e-<br>003 | 3.7300e-<br>003 | 173.8816 |  |  |  |

## **3.5 Apron Paving - 2028**

|          | ROG    | NOx     | СО      | SO2    | Fugitive<br>PM10 | Exhaust<br>PM10 | PM10<br>Total | Fugitive<br>PM2.5 | Exhaust<br>PM2.5 | PM2.5<br>Total | Bio- CO2 | NBio- CO2      | Total CO2      | CH4    | N2O  | CO2e           |
|----------|--------|---------|---------|--------|------------------|-----------------|---------------|-------------------|------------------|----------------|----------|----------------|----------------|--------|------|----------------|
| Category |        |         |         |        | lb/d             | day             |               |                   |                  |                |          |                | lb/d           | day    |      |                |
| Off-Road | 2.1128 | 20.8603 | 21.2357 | 0.0621 |                  | 0.8337          | 0.8337        |                   | 0.7670           | 0.7670         |          | 6,009.644<br>1 | 6,009.644<br>1 | 1.9436 | <br> | 6,058.235<br>1 |
| Paving   | 0.0338 |         |         |        |                  | 0.0000          | 0.0000        |                   | 0.0000           | 0.0000         |          |                | 0.0000         |        | <br> | 0.0000         |
| Total    | 2.1466 | 20.8603 | 21.2357 | 0.0621 |                  | 0.8337          | 0.8337        |                   | 0.7670           | 0.7670         |          | 6,009.644<br>1 | 6,009.644      | 1.9436 |      | 6,058.235<br>1 |

CalEEMod Version: CalEEMod.2020.4.0 Page 26 of 36 Date: 1/21/2023 8:02 AM

#### Ontario International Airport South Airport Cargo Center Project - Phase 2 - South Coast Air Basin, Winter

#### EMFAC Off-Model Adjustment Factors for Gasoline Light Duty Vehicle to Account for the SAFE Vehicle Rule Applied

# 3.5 Apron Paving - 2028 <u>Unmitigated Construction Off-Site</u>

#### ROG CO Fugitive PM10 PM10 PM2.5 Bio- CO2 NBio- CO2 Total CO2 CH4 N2O CO2e NOx SO2 Exhaust **Fugitive** Exhaust PM10 PM2.5 PM2.5 Total Total Category lb/day lb/day 0.0000 0.0000 0.0000 0.0000 0.0000 0.0000 0.0000 0.0000 Hauling 0.0000 0.0000 0.0000 0.0000 0.0000 0.0000 0.0000 0.0000 0.0000 0.0000 0.0000 0.0000 0.0000 0.0000 0.0000 0.0000 0.0000 Vendor 0.0000 0.0000 0.0000 0.0000 0.0000 0.0503 0.0288 0.2245 0.0593 0.0602 169.5334 0.4720 1.5900e-0.2236 9.6000e-8.9000e-169.5334 170.6722 Worker 3.0600e-3.5700e-003 004 004 003 003 Total 0.0503 0.0288 0.4720 1.5900e-0.2236 9.6000e-0.2245 0.0593 8.9000e-0.0602 169.5334 169.5334 3.0600e-3.5700e-170.6722 003 004 004 003 003

#### **Mitigated Construction On-Site**

|          | ROG    | NOx    | CO                  | SO2    | Fugitive<br>PM10 | Exhaust<br>PM10 | PM10<br>Total | Fugitive<br>PM2.5 | Exhaust<br>PM2.5 | PM2.5<br>Total | Bio- CO2 | NBio- CO2      | Total CO2      | CH4    | N2O  | CO2e           |
|----------|--------|--------|---------------------|--------|------------------|-----------------|---------------|-------------------|------------------|----------------|----------|----------------|----------------|--------|------|----------------|
| Category |        |        |                     |        | lb/d             | day             |               |                   |                  |                |          |                | lb/d           | day    |      |                |
| Off-Road | 0.7661 | 3.3197 | 33.0169             | 0.0621 |                  | 0.1021          | 0.1021        | <br>              | 0.1021           | 0.1021         | 0.0000   | 6,009.644<br>1 | 6,009.644<br>1 | 1.9436 | <br> | 6,058.235<br>1 |
| Paving   | 0.0338 |        | <br> <br> <br> <br> |        |                  | 0.0000          | 0.0000        | <br>              | 0.0000           | 0.0000         |          |                | 0.0000         |        | <br> | 0.0000         |
| Total    | 0.7999 | 3.3197 | 33.0169             | 0.0621 |                  | 0.1021          | 0.1021        |                   | 0.1021           | 0.1021         | 0.0000   | 6,009.644<br>1 | 6,009.644      | 1.9436 |      | 6,058.235<br>1 |

CalEEMod Version: CalEEMod.2020.4.0 Page 27 of 36 Date: 1/21/2023 8:02 AM

#### Ontario International Airport South Airport Cargo Center Project - Phase 2 - South Coast Air Basin, Winter

#### EMFAC Off-Model Adjustment Factors for Gasoline Light Duty Vehicle to Account for the SAFE Vehicle Rule Applied

3.5 Apron Paving - 2028

<u>Mitigated Construction Off-Site</u>

|          | ROG    | NOx    | CO     | SO2             | Fugitive<br>PM10 | Exhaust<br>PM10 | PM10<br>Total | Fugitive<br>PM2.5 | Exhaust<br>PM2.5 | PM2.5<br>Total | Bio- CO2 | NBio- CO2 | Total CO2 | CH4             | N2O             | CO2e     |
|----------|--------|--------|--------|-----------------|------------------|-----------------|---------------|-------------------|------------------|----------------|----------|-----------|-----------|-----------------|-----------------|----------|
| Category |        |        |        |                 | lb/              | day             |               |                   |                  |                |          |           | lb/d      | day             |                 |          |
| Hauling  | 0.0000 | 0.0000 | 0.0000 | 0.0000          | 0.0000           | 0.0000          | 0.0000        | 0.0000            | 0.0000           | 0.0000         |          | 0.0000    | 0.0000    | 0.0000          | 0.0000          | 0.0000   |
| Vendor   | 0.0000 | 0.0000 | 0.0000 | 0.0000          | 0.0000           | 0.0000          | 0.0000        | 0.0000            | 0.0000           | 0.0000         |          | 0.0000    | 0.0000    | 0.0000          | 0.0000          | 0.0000   |
| Worker   | 0.0503 | 0.0288 | 0.4720 | 1.5900e-<br>003 | 0.2236           | 9.6000e-<br>004 | 0.2245        | 0.0593            | 8.9000e-<br>004  | 0.0602         |          | 169.5334  | 169.5334  | 3.0600e-<br>003 | 3.5700e-<br>003 | 170.6722 |
| Total    | 0.0503 | 0.0288 | 0.4720 | 1.5900e-<br>003 | 0.2236           | 9.6000e-<br>004 | 0.2245        | 0.0593            | 8.9000e-<br>004  | 0.0602         |          | 169.5334  | 169.5334  | 3.0600e-<br>003 | 3.5700e-<br>003 | 170.6722 |

# 3.6 MHE Installation - 2028 <u>Unmitigated Construction On-Site</u>

|          | ROG    | NOx    | CO     | SO2    | Fugitive<br>PM10 | Exhaust<br>PM10 | PM10<br>Total | Fugitive<br>PM2.5 | Exhaust<br>PM2.5 | PM2.5<br>Total | Bio- CO2 | NBio- CO2      | Total CO2      | CH4    | N2O | CO2e           |
|----------|--------|--------|--------|--------|------------------|-----------------|---------------|-------------------|------------------|----------------|----------|----------------|----------------|--------|-----|----------------|
| Category |        |        |        |        | lb/d             | day             |               |                   |                  |                |          |                | lb/d           | day    |     |                |
| Off-Road | 0.7301 | 6.2697 | 9.8700 | 0.0140 |                  | 0.2221          | 0.2221        |                   | 0.2067           | 0.2067         |          | 1,322.708<br>6 | 1,322.708<br>6 | 0.4083 |     | 1,332.916<br>0 |
| Total    | 0.7301 | 6.2697 | 9.8700 | 0.0140 |                  | 0.2221          | 0.2221        |                   | 0.2067           | 0.2067         |          | 1,322.708<br>6 | 1,322.708<br>6 | 0.4083 |     | 1,332.916<br>0 |

CalEEMod Version: CalEEMod.2020.4.0 Page 28 of 36 Date: 1/21/2023 8:02 AM

#### Ontario International Airport South Airport Cargo Center Project - Phase 2 - South Coast Air Basin, Winter

#### EMFAC Off-Model Adjustment Factors for Gasoline Light Duty Vehicle to Account for the SAFE Vehicle Rule Applied

# 3.6 MHE Installation - 2028 Unmitigated Construction Off-Site

|          | ROG    | NOx    | СО     | SO2    | Fugitive<br>PM10 | Exhaust<br>PM10 | PM10<br>Total | Fugitive<br>PM2.5 | Exhaust<br>PM2.5 | PM2.5<br>Total | Bio- CO2 | NBio- CO2      | Total CO2      | CH4    | N2O    | CO2e           |
|----------|--------|--------|--------|--------|------------------|-----------------|---------------|-------------------|------------------|----------------|----------|----------------|----------------|--------|--------|----------------|
| Category |        |        |        |        | lb/d             | day             |               |                   |                  |                |          |                | lb/c           | lay    |        |                |
| Hauling  | 0.0000 | 0.0000 | 0.0000 | 0.0000 | 0.0000           | 0.0000          | 0.0000        | 0.0000            | 0.0000           | 0.0000         |          | 0.0000         | 0.0000         | 0.0000 | 0.0000 | 0.0000         |
| Vendor   | 0.0920 | 3.7542 | 1.3644 | 0.0166 | 0.6402           | 0.0203          | 0.6605        | 0.1843            | 0.0194           | 0.2038         |          | 1,799.254<br>0 | 1,799.254<br>0 | 0.0728 | 0.2628 | 1,879.388<br>1 |
| Worker   | 0.6034 | 0.3457 | 5.6644 | 0.0191 | 2.6826           | 0.0115          | 2.6942        | 0.7115            | 0.0106           | 0.7221         |          | 2,034.401<br>3 | 2,034.401<br>3 | 0.0367 | 0.0428 | 2,048.066<br>6 |
| Total    | 0.6954 | 4.0999 | 7.0288 | 0.0357 | 3.3228           | 0.0319          | 3.3547        | 0.8958            | 0.0301           | 0.9258         |          | 3,833.655<br>3 | 3,833.655<br>3 | 0.1094 | 0.3056 | 3,927.454<br>6 |

#### **Mitigated Construction On-Site**

|          | ROG    | NOx    | CO     | SO2    | Fugitive<br>PM10 | Exhaust<br>PM10 | PM10<br>Total | Fugitive<br>PM2.5 | Exhaust<br>PM2.5 | PM2.5<br>Total | Bio- CO2 | NBio- CO2      | Total CO2      | CH4    | N2O | CO2e           |
|----------|--------|--------|--------|--------|------------------|-----------------|---------------|-------------------|------------------|----------------|----------|----------------|----------------|--------|-----|----------------|
| Category |        |        |        |        | lb/d             | day             |               |                   |                  |                |          |                | lb/c           | lay    |     |                |
| Off-Road | 0.1843 | 1.9732 | 9.4068 | 0.0140 | <br>             | 0.0203          | 0.0203        |                   | 0.0203           | 0.0203         | 0.0000   | 1,322.708<br>6 | 1,322.708<br>6 | 0.4083 |     | 1,332.916<br>0 |
| Total    | 0.1843 | 1.9732 | 9.4068 | 0.0140 |                  | 0.0203          | 0.0203        |                   | 0.0203           | 0.0203         | 0.0000   | 1,322.708<br>6 | 1,322.708<br>6 | 0.4083 |     | 1,332.916<br>0 |

CalEEMod Version: CalEEMod.2020.4.0 Page 29 of 36 Date: 1/21/2023 8:02 AM

Ontario International Airport South Airport Cargo Center Project - Phase 2 - South Coast Air Basin, Winter

#### EMFAC Off-Model Adjustment Factors for Gasoline Light Duty Vehicle to Account for the SAFE Vehicle Rule Applied

3.6 MHE Installation - 2028

**Mitigated Construction Off-Site** 

|          | ROG    | NOx    | CO     | SO2    | Fugitive<br>PM10 | Exhaust<br>PM10 | PM10<br>Total | Fugitive<br>PM2.5 | Exhaust<br>PM2.5 | PM2.5<br>Total | Bio- CO2 | NBio- CO2      | Total CO2      | CH4    | N2O    | CO2e           |
|----------|--------|--------|--------|--------|------------------|-----------------|---------------|-------------------|------------------|----------------|----------|----------------|----------------|--------|--------|----------------|
| Category |        |        |        |        | lb/d             | day             |               |                   |                  |                |          |                | lb/d           | day    |        |                |
| Hauling  | 0.0000 | 0.0000 | 0.0000 | 0.0000 | 0.0000           | 0.0000          | 0.0000        | 0.0000            | 0.0000           | 0.0000         |          | 0.0000         | 0.0000         | 0.0000 | 0.0000 | 0.0000         |
| Vendor   | 0.0920 | 3.7542 | 1.3644 | 0.0166 | 0.6402           | 0.0203          | 0.6605        | 0.1843            | 0.0194           | 0.2038         |          | 1,799.254<br>0 | 1,799.254<br>0 | 0.0728 | 0.2628 | 1,879.388<br>1 |
| Worker   | 0.6034 | 0.3457 | 5.6644 | 0.0191 | 2.6826           | 0.0115          | 2.6942        | 0.7115            | 0.0106           | 0.7221         |          | 2,034.401<br>3 | 2,034.401<br>3 | 0.0367 | 0.0428 | 2,048.066<br>6 |
| Total    | 0.6954 | 4.0999 | 7.0288 | 0.0357 | 3.3228           | 0.0319          | 3.3547        | 0.8958            | 0.0301           | 0.9258         |          | 3,833.655<br>3 | 3,833.655<br>3 | 0.1094 | 0.3056 | 3,927.454<br>6 |

## 4.0 Operational Detail - Mobile

# **4.1 Mitigation Measures Mobile**

CalEEMod Version: CalEEMod.2020.4.0 Page 30 of 36 Date: 1/21/2023 8:02 AM

#### Ontario International Airport South Airport Cargo Center Project - Phase 2 - South Coast Air Basin, Winter

#### EMFAC Off-Model Adjustment Factors for Gasoline Light Duty Vehicle to Account for the SAFE Vehicle Rule Applied

|             | ROG    | NOx    | СО     | SO2    | Fugitive<br>PM10 | Exhaust<br>PM10 | PM10<br>Total | Fugitive<br>PM2.5 | Exhaust<br>PM2.5 | PM2.5<br>Total | Bio- CO2 | NBio- CO2 | Total CO2 | CH4    | N2O    | CO2e   |
|-------------|--------|--------|--------|--------|------------------|-----------------|---------------|-------------------|------------------|----------------|----------|-----------|-----------|--------|--------|--------|
| Category    |        |        |        |        | lb/d             | day             |               |                   |                  |                |          |           | lb/c      | lay    |        |        |
| Mitigated   | 0.0000 | 0.0000 | 0.0000 | 0.0000 | 0.0000           | 0.0000          | 0.0000        | 0.0000            | 0.0000           | 0.0000         |          | 0.0000    | 0.0000    | 0.0000 | 0.0000 | 0.0000 |
| Unmitigated | 0.0000 | 0.0000 | 0.0000 | 0.0000 | 0.0000           | 0.0000          | 0.0000        | 0.0000            | 0.0000           | 0.0000         |          | 0.0000    | 0.0000    | 0.0000 | 0.0000 | 0.0000 |

### **4.2 Trip Summary Information**

|                                  | Ave     | rage Daily Trip Ra | ate    | Unmitigated | Mitigated  |
|----------------------------------|---------|--------------------|--------|-------------|------------|
| Land Use                         | Weekday | Saturday           | Sunday | Annual VMT  | Annual VMT |
| Other Non-Asphalt Surfaces       | 0.00    | 0.00               | 0.00   |             |            |
| Parking Lot                      | 0.00    | 0.00               | 0.00   |             |            |
| Unrefrigerated Warehouse-No Rail | 0.00    | 0.00               | 0.00   |             |            |
| Unrefrigerated Warehouse-No Rail | 0.00    | 0.00               | 0.00   |             |            |
| Total                            | 0.00    | 0.00               | 0.00   |             |            |

### 4.3 Trip Type Information

|                             |            | Miles      |             |            | Trip %     |             |         | Trip Purpos | e %     |
|-----------------------------|------------|------------|-------------|------------|------------|-------------|---------|-------------|---------|
| Land Use                    | H-W or C-W | H-S or C-C | H-O or C-NW | H-W or C-W | H-S or C-C | H-O or C-NW | Primary | Diverted    | Pass-by |
| Other Non-Asphalt Surfaces  | 16.60      | 8.40       | 6.90        | 0.00       | 0.00       | 0.00        | 0       | 0           | 0       |
| Parking Lot                 | 16.60      | 8.40       | 6.90        | 0.00       | 0.00       | 0.00        | 0       | 0           | 0       |
| Unrefrigerated Warehouse-No | 16.60      | 8.40       | 6.90        | 59.00      | 0.00       | 41.00       | 92      | 5           | 3       |
| Unrefrigerated Warehouse-No | 16.60      | 8.40       | 6.90        | 59.00      | 0.00       | 41.00       | 92      | 5           | 3       |

#### 4.4 Fleet Mix

#### Ontario International Airport South Airport Cargo Center Project - Phase 2 - South Coast Air Basin, Winter

#### EMFAC Off-Model Adjustment Factors for Gasoline Light Duty Vehicle to Account for the SAFE Vehicle Rule Applied

| Land Use                            | LDA      | LDT1     | LDT2     | MDV      | LHD1     | LHD2     | MHD      | HHD      | OBUS     | UBUS     | MCY      | SBUS     | MH       |
|-------------------------------------|----------|----------|----------|----------|----------|----------|----------|----------|----------|----------|----------|----------|----------|
| Other Non-Asphalt Surfaces          | 0.538188 | 0.064794 | 0.188198 | 0.125732 | 0.023928 | 0.006891 | 0.012829 | 0.008420 | 0.000820 | 0.000476 | 0.025563 | 0.000761 | 0.003401 |
| Parking Lot                         | 0.538188 | 0.064794 | 0.188198 | 0.125732 | 0.023928 | 0.006891 | 0.012829 | 0.008420 | 0.000820 | 0.000476 | 0.025563 | 0.000761 | 0.003401 |
| Unrefrigerated Warehouse-No<br>Rail | 0.538188 | 0.064794 | 0.188198 | 0.125732 | 0.023928 | 0.006891 | 0.012829 | 0.008420 | 0.000820 | 0.000476 | 0.025563 | 0.000761 | 0.003401 |

## 5.0 Energy Detail

Historical Energy Use: N

#### **5.1 Mitigation Measures Energy**

|                           | ROG    | NOx    | CO     | SO2    | Fugitive<br>PM10 | Exhaust<br>PM10 | PM10<br>Total | Fugitive<br>PM2.5 | Exhaust<br>PM2.5 | PM2.5<br>Total | Bio- CO2 | NBio- CO2 | Total CO2 | CH4    | N2O    | CO2e   |
|---------------------------|--------|--------|--------|--------|------------------|-----------------|---------------|-------------------|------------------|----------------|----------|-----------|-----------|--------|--------|--------|
| Category                  |        |        |        |        | lb/d             | day             |               |                   |                  |                |          |           | lb/c      | lay    |        |        |
| NaturalGas<br>Mitigated   | 0.0000 | 0.0000 | 0.0000 | 0.0000 |                  | 0.0000          | 0.0000        |                   | 0.0000           | 0.0000         |          | 0.0000    | 0.0000    | 0.0000 | 0.0000 | 0.0000 |
| NaturalGas<br>Unmitigated | 0.0000 | 0.0000 | 0.0000 | 0.0000 |                  | 0.0000          | 0.0000        |                   | 0.0000           | 0.0000         |          | 0.0000    | 0.0000    | 0.0000 | 0.0000 | 0.0000 |

#### Ontario International Airport South Airport Cargo Center Project - Phase 2 - South Coast Air Basin, Winter

#### EMFAC Off-Model Adjustment Factors for Gasoline Light Duty Vehicle to Account for the SAFE Vehicle Rule Applied

# **5.2 Energy by Land Use - NaturalGas**

#### **Unmitigated**

|  | NaturalGa<br>s Use | ROG    | NOx    | СО     | SO2    | Fugitive<br>PM10 | Exhaust<br>PM10 | PM10<br>Total | Fugitive<br>PM2.5 | Exhaust<br>PM2.5 | PM2.5<br>Total | Bio- CO2 | NBio- CO2 | Total CO2 | CH4    | N2O    | CO2e   |
|--|--------------------|--------|--------|--------|--------|------------------|-----------------|---------------|-------------------|------------------|----------------|----------|-----------|-----------|--------|--------|--------|
| Land Use                               | kBTU/yr            |        |        |        |        | lb/d             | day             |               |                   |                  |                |          |           | lb/c      | lay    |        |        |
| Other Non-<br>Asphalt Surfaces         | 0                  | 0.0000 | 0.0000 | 0.0000 | 0.0000 |                  | 0.0000          | 0.0000        | <br>              | 0.0000           | 0.0000         |          | 0.0000    | 0.0000    | 0.0000 | 0.0000 | 0.0000 |
| Parking Lot                            | 0                  | 0.0000 | 0.0000 | 0.0000 | 0.0000 |                  | 0.0000          | 0.0000        |                   | 0.0000           | 0.0000         |          | 0.0000    | 0.0000    | 0.0000 | 0.0000 | 0.0000 |
| Unrefrigerated<br>Warehouse-No<br>Rail | 0                  | 0.0000 | 0.0000 | 0.0000 | 0.0000 |                  | 0.0000          | 0.0000        |                   | 0.0000           | 0.0000         |          | 0.0000    | 0.0000    | 0.0000 | 0.0000 | 0.0000 |
| Total                                  |                    | 0.0000 | 0.0000 | 0.0000 | 0.0000 |                  | 0.0000          | 0.0000        |                   | 0.0000           | 0.0000         |          | 0.0000    | 0.0000    | 0.0000 | 0.0000 | 0.0000 |

CalEEMod Version: CalEEMod.2020.4.0 Page 33 of 36 Date: 1/21/2023 8:02 AM

Ontario International Airport South Airport Cargo Center Project - Phase 2 - South Coast Air Basin, Winter

#### EMFAC Off-Model Adjustment Factors for Gasoline Light Duty Vehicle to Account for the SAFE Vehicle Rule Applied

## **5.2 Energy by Land Use - NaturalGas**

### **Mitigated**

|  | NaturalGa<br>s Use | ROG    | NOx    | СО     | SO2    | Fugitive<br>PM10 | Exhaust<br>PM10 | PM10<br>Total | Fugitive<br>PM2.5 | Exhaust<br>PM2.5 | PM2.5<br>Total | Bio- CO2 | NBio- CO2 | Total CO2 | CH4    | N2O    | CO2e   |
|--|--------------------|--------|--------|--------|--------|------------------|-----------------|---------------|-------------------|------------------|----------------|----------|-----------|-----------|--------|--------|--------|
| Land Use                               | kBTU/yr            |        |        |        |        | lb/d             | day             |               |                   |                  |                |          |           | lb/c      | lay    |        |        |
| Other Non-<br>Asphalt Surfaces         | 0                  | 0.0000 | 0.0000 | 0.0000 | 0.0000 |                  | 0.0000          | 0.0000        |                   | 0.0000           | 0.0000         |          | 0.0000    | 0.0000    | 0.0000 | 0.0000 | 0.0000 |
| Parking Lot                            | 0                  | 0.0000 | 0.0000 | 0.0000 | 0.0000 |                  | 0.0000          | 0.0000        |                   | 0.0000           | 0.0000         |          | 0.0000    | 0.0000    | 0.0000 | 0.0000 | 0.0000 |
| Unrefrigerated<br>Warehouse-No<br>Rail | 0                  | 0.0000 | 0.0000 | 0.0000 | 0.0000 |                  | 0.0000          | 0.0000        |                   | 0.0000           | 0.0000         |          | 0.0000    | 0.0000    | 0.0000 | 0.0000 | 0.0000 |
| Total                                  |                    | 0.0000 | 0.0000 | 0.0000 | 0.0000 |                  | 0.0000          | 0.0000        |                   | 0.0000           | 0.0000         |          | 0.0000    | 0.0000    | 0.0000 | 0.0000 | 0.0000 |

#### 6.0 Area Detail

**6.1 Mitigation Measures Area** 

CalEEMod Version: CalEEMod.2020.4.0 Page 34 of 36 Date: 1/21/2023 8:02 AM

#### Ontario International Airport South Airport Cargo Center Project - Phase 2 - South Coast Air Basin, Winter

#### EMFAC Off-Model Adjustment Factors for Gasoline Light Duty Vehicle to Account for the SAFE Vehicle Rule Applied

|             | ROG    | NOx             | CO     | SO2             | Fugitive<br>PM10 | Exhaust<br>PM10 | PM10<br>Total   | Fugitive<br>PM2.5 | Exhaust<br>PM2.5 | PM2.5<br>Total  | Bio- CO2 | NBio- CO2 | Total CO2 | CH4             | N2O | CO2e   |
|-------------|--------|-----------------|--------|-----------------|------------------|-----------------|-----------------|-------------------|------------------|-----------------|----------|-----------|-----------|-----------------|-----|--------|
| Category    |        |                 |        |                 | lb/d             | day             |                 |                   |                  |                 |          |           | lb/d      | lay             |     |        |
| Mitigated   | 6.5987 | 1.2300e-<br>003 | 0.1369 | 1.0000e-<br>005 |                  | 4.8000e-<br>004 | 4.8000e-<br>004 |                   | 4.8000e-<br>004  | 4.8000e-<br>004 |          | 0.2949    | 0.2949    | 7.6000e-<br>004 |     | 0.3139 |
| Unmitigated | 6.5987 | 1.2300e-<br>003 | 0.1369 | 1.0000e-<br>005 |                  | 4.8000e-<br>004 | 4.8000e-<br>004 |                   | 4.8000e-<br>004  | 4.8000e-<br>004 |          | 0.2949    | 0.2949    | 7.6000e-<br>004 |     | 0.3139 |

# 6.2 Area by SubCategory

#### **Unmitigated**

|                          | ROG    | NOx             | СО     | SO2             | Fugitive<br>PM10 | Exhaust<br>PM10 | PM10<br>Total   | Fugitive<br>PM2.5 | Exhaust<br>PM2.5 | PM2.5<br>Total  | Bio- CO2 | NBio- CO2 | Total CO2 | CH4             | N2O | CO2e   |
|--------------------------|--------|-----------------|--------|-----------------|------------------|-----------------|-----------------|-------------------|------------------|-----------------|----------|-----------|-----------|-----------------|-----|--------|
| SubCategory              |        |                 |        |                 | lb/d             | day             |                 |                   |                  |                 |          |           | lb/d      | day             |     |        |
| Architectural<br>Coating | 0.7631 |                 |        |                 |                  | 0.0000          | 0.0000          |                   | 0.0000           | 0.0000          |          |           | 0.0000    |                 |     | 0.0000 |
| Consumer<br>Products     | 5.8231 |                 |        |                 |                  | 0.0000          | 0.0000          |                   | 0.0000           | 0.0000          |          | <br>      | 0.0000    |                 |     | 0.0000 |
| Landscaping              | 0.0125 | 1.2300e-<br>003 | 0.1369 | 1.0000e-<br>005 |                  | 4.8000e-<br>004 | 4.8000e-<br>004 |                   | 4.8000e-<br>004  | 4.8000e-<br>004 |          | 0.2949    | 0.2949    | 7.6000e-<br>004 |     | 0.3139 |
| Total                    | 6.5987 | 1.2300e-<br>003 | 0.1369 | 1.0000e-<br>005 |                  | 4.8000e-<br>004 | 4.8000e-<br>004 |                   | 4.8000e-<br>004  | 4.8000e-<br>004 |          | 0.2949    | 0.2949    | 7.6000e-<br>004 |     | 0.3139 |

CalEEMod Version: CalEEMod.2020.4.0 Page 35 of 36 Date: 1/21/2023 8:02 AM

Ontario International Airport South Airport Cargo Center Project - Phase 2 - South Coast Air Basin, Winter

#### EMFAC Off-Model Adjustment Factors for Gasoline Light Duty Vehicle to Account for the SAFE Vehicle Rule Applied

## 6.2 Area by SubCategory

#### **Mitigated**

|                          | ROG    | NOx             | СО     | SO2             | Fugitive<br>PM10 | Exhaust<br>PM10 | PM10<br>Total   | Fugitive<br>PM2.5 | Exhaust<br>PM2.5 | PM2.5<br>Total  | Bio- CO2 | NBio- CO2 | Total CO2 | CH4             | N2O | CO2e   |
|--------------------------|--------|-----------------|--------|-----------------|------------------|-----------------|-----------------|-------------------|------------------|-----------------|----------|-----------|-----------|-----------------|-----|--------|
| SubCategory              |        |                 |        |                 | lb/d             | day             |                 |                   |                  |                 |          |           | lb/d      | day             |     |        |
| Architectural<br>Coating | 0.7631 |                 |        |                 |                  | 0.0000          | 0.0000          |                   | 0.0000           | 0.0000          |          |           | 0.0000    |                 |     | 0.0000 |
| Consumer<br>Products     | 5.8231 |                 |        |                 |                  | 0.0000          | 0.0000          |                   | 0.0000           | 0.0000          |          |           | 0.0000    |                 |     | 0.0000 |
| Landscaping              | 0.0125 | 1.2300e-<br>003 | 0.1369 | 1.0000e-<br>005 |                  | 4.8000e-<br>004 | 4.8000e-<br>004 | <br>              | 4.8000e-<br>004  | 4.8000e-<br>004 |          | 0.2949    | 0.2949    | 7.6000e-<br>004 |     | 0.3139 |
| Total                    | 6.5987 | 1.2300e-<br>003 | 0.1369 | 1.0000e-<br>005 |                  | 4.8000e-<br>004 | 4.8000e-<br>004 |                   | 4.8000e-<br>004  | 4.8000e-<br>004 |          | 0.2949    | 0.2949    | 7.6000e-<br>004 |     | 0.3139 |

# 7.0 Water Detail

# 7.1 Mitigation Measures Water

CalEEMod Version: CalEEMod.2020.4.0 Page 36 of 36 Date: 1/21/2023 8:02 AM

Ontario International Airport South Airport Cargo Center Project - Phase 2 - South Coast Air Basin, Winter

#### EMFAC Off-Model Adjustment Factors for Gasoline Light Duty Vehicle to Account for the SAFE Vehicle Rule Applied

#### 8.0 Waste Detail

#### **8.1 Mitigation Measures Waste**

## 9.0 Operational Offroad

| Equipment Type | Number | Hours/Day | Days/Year | Horse Power | Load Factor | Fuel Type |
|----------------|--------|-----------|-----------|-------------|-------------|-----------|

#### **10.0 Stationary Equipment**

#### **Fire Pumps and Emergency Generators**

| Equipment Type | Number | Hours/Day | Hours/Year | Horse Power | Load Factor | Fuel Type |
|----------------|--------|-----------|------------|-------------|-------------|-----------|
|----------------|--------|-----------|------------|-------------|-------------|-----------|

#### **Boilers**

|                | -      |                |                 |               |           |
|----------------|--------|----------------|-----------------|---------------|-----------|
| Equipment Type | Number | Heat Input/Day | Heat Input/Year | Boiler Rating | Fuel Type |

#### **User Defined Equipment**

| Equipment Type | Number |
|----------------|--------|
|                |        |

# 11.0 Vegetation

# Asphalt/Concrete Recycling Plant (Phase 1) Operating Assumptions

| Hourly Process Rate (ton) | 650     | 325    | Hourly Process Rate (cubic yards) |
|---------------------------|---------|--------|-----------------------------------|
| Daily Process Rate (ton)  | 5,200   | 2,600  | Daily Process Rate (cubic yards)  |
| Annual Process Rate (ton) | 119,600 | 59,800 | Annual Process Rate (cubic yards) |

|                                  | Process               |           | Daily     | Uncontrolled<br>Emission | Controlled<br>Emission | PM10    | PM10     | PM10     | PM2.5   | PM2.5    | PM2.5    |
|----------------------------------|-----------------------|-----------|-----------|--------------------------|------------------------|---------|----------|----------|---------|----------|----------|
|                                  | Rate                  | Number of | Operation | Factor                   | Factor                 | Hourly  | Daily    | Annual   | Hourly  | Daily    | Annual   |
| Equipment                        | (ton/hr)              | Transfers | (hours)   | (lb/ton)                 | (lb/ton)               | (lb/hr) | (lb/day) | (ton/yr) | (lb/hr) | (lb/day) | (ton/yr) |
| Jaw Crusher                      | 650                   | 1         | 8         | 0.0024                   | 0.00054                | 0.35    | 2.81     | 0.03     | 0.05    | 0.42     | 0.00     |
| Cone Crusher                     | 650                   | 1         | 8         | 0.0024                   | 0.00054                | 0.35    | 2.81     | 0.03     | 0.05    | 0.42     | 0.00     |
| Primary Screening                | 650                   | 1         | 8         | 0.0087                   | 0.00074                | 0.48    | 3.85     | 0.04     | 0.07    | 0.58     | 0.01     |
| Deck Conveyor                    | 650                   | 1         | 8         | 0.0011                   | 0.000046               | 0.03    | 0.24     | 0.00     | 0.00    | 0.04     | 0.00     |
| Secondary Crusher                | 650                   | 1         | 8         | 0.0024                   | 0.00054                | 0.35    | 2.81     | 0.03     | 0.05    | 0.42     | 0.00     |
| Secondary Conveyor               | 650                   | 1         | 8         | 0.0011                   | 0.000046               | 0.03    | 0.24     | 0.00     | 0.00    | 0.04     | 0.00     |
| Secondary Screen                 | 650                   | 1         | 8         | 0.072                    | 0.0022                 | 1.43    | 11.4     | 0.13     | 0.21    | 1.72     | 0.02     |
| Total Asphalt/Concrete Recycling | <br>  Plant Emissions |           |           |                          |                        | 3.02    | 24.2     | 0.28     | 0.45    | 3.63     | 0.04     |

# Asphalt/Concrete Recycling Plant (Phase 2) Operating Assumptions

| Hourly Process Rate (ton) | 650    | 325    | Hourly Process Rate (cubic yards) |
|---------------------------|--------|--------|-----------------------------------|
| Daily Process Rate (ton)  | 5,200  | 2,600  | Daily Process Rate (cubic yards)  |
| Annual Process Rate (ton) | 41,600 | 20,800 | Annual Process Rate (cubic yards) |

|                                    | Process             |                        | Daily             | Uncontrolled<br>Emission | Controlled<br>Emission | PM10              | PM10              | PM10               | PM2.5             | PM2.5             | PM2.5              |
|------------------------------------|---------------------|------------------------|-------------------|--------------------------|------------------------|-------------------|-------------------|--------------------|-------------------|-------------------|--------------------|
| Equipment                          | Rate<br>(ton/hr)    | Number of<br>Transfers | Operation (hours) | Factor<br>(lb/ton)       | Factor<br>(lb/ton)     | Hourly<br>(lb/hr) | Daily<br>(lb/day) | Annual<br>(ton/yr) | Hourly<br>(lb/hr) | Daily<br>(lb/day) | Annual<br>(ton/yr) |
| Jaw Crusher                        | 650                 | 1                      | 8                 | 0.0024                   | 0.00054                | 0.35              | 2.81              | 0.01               | 0.05              | 0.42              | 0.00               |
| Cone Crusher                       | 650                 | 1                      | 8                 | 0.0024                   | 0.00054                | 0.35              | 2.81              | 0.01               | 0.05              | 0.42              | 0.00               |
| Primary Screening                  | 650                 | 1                      | 8                 | 0.0087                   | 0.00074                | 0.48              | 3.85              | 0.02               | 0.07              | 0.58              | 0.00               |
| Deck Conveyor                      | 650                 | 1                      | 8                 | 0.0011                   | 0.000046               | 0.03              | 0.24              | 0.00               | 0.00              | 0.04              | 0.00               |
| Secondary Crusher                  | 650                 | 1                      | 8                 | 0.0024                   | 0.00054                | 0.35              | 2.81              | 0.01               | 0.05              | 0.42              | 0.00               |
| Secondary Conveyor                 | 650                 | 1                      | 8                 | 0.0011                   | 0.000046               | 0.03              | 0.24              | 0.00               | 0.00              | 0.04              | 0.00               |
| Secondary Screen                   | 650                 | 1                      | 8                 | 0.072                    | 0.0022                 | 1.43              | 11.4              | 0.05               | 0.21              | 1.72              | 0.01               |
| Total Asphalt/Concrete Recycling P | <br>Plant Emissions | <b> </b><br>           |                   |                          |                        | 3.02              | 24.2              | 0.10               | 0.45              | 3.63              | 0.01               |

# **Attachment B**

# **Operational Emissions Inventory**

Aircraft/APU/GSE

**Motor Vehicles** 

**Trucks** 

**Generators** 

| AptLayout     | Mode                        | Formaldeh M | 1ethyl alc | Benzene IR | Acetaldehy | Naphthale | O-xylene If | Isopropylb | Ethylbenze | Styrene IRI | 1,3-butadi | Acrolein IR | Toluene IR I | Phenol (call | M & P-xyle I | Propionald | Acetone IR | 2-methylna | Benzaldeh | N-heptane IRIS (ST) |
|---------------|-----------------------------|-------------|------------|------------|------------|-----------|-------------|------------|------------|-------------|------------|-------------|--------------|--------------|--------------|------------|------------|------------|-----------|---------------------|
| 2021 Baseline | Taxi Out                    | 8.31E+00 1  | 1.21E+00   | 1.13E+00   | 2.88E+00   | 3.65E-01  | 1.12E-01    | 2.02E-03   | 1.17E-01   | 2.09E-01    | 1.14E+00   | 1.65E+00    | 4.33E-01     | 4.89E-01     | 1.90E-01     | 4.91E-01   | 2.54E-01   | 1.39E-01   | 3.17E-01  | 4.32E-02            |
| 2021 Baseline | Climb Ground                | 8.39E+00 1  | 1.23E+00   | 1.14E+00   | 2.91E+00   | 3.68E-01  | 1.13E-01    | 2.04E-03   | 1.18E-01   | 2.11E-01    | 1.15E+00   | 1.67E+00    | 4.37E-01     | 4.93E-01     | 1.92E-01     | 4.95E-01   | 2.56E-01   | 1.40E-01   | 3.20E-01  | 4.36E-02            |
| 2021 Baseline | Climb Below 1000 ft AFE     | 8.42E+00 1  | 1.23E+00   | 1.15E+00   | 2.92E+00   | 3.70E-01  | 1.14E-01    | 2.05E-03   | 1.19E-01   | 2.12E-01    | 1.15E+00   | 1.67E+00    | 4.39E-01     | 4.95E-01     | 1.93E-01     | 4.98E-01   | 2.58E-01   | 1.40E-01   | 3.22E-01  | 4.38E-02            |
| 2021 Baseline | Climb Below Mixing Height   | 8.51E+00 1  | 1.24E+00   | 1.16E+00   | 2.95E+00   | 3.74E-01  | 1.15E-01    | 2.06E-03   | 1.20E-01   | 2.14E-01    | 1.17E+00   | 1.69E+00    | 4.43E-01     | 5.00E-01     | 1.95E-01     | 5.03E-01   | 2.62E-01   | 1.42E-01   | 3.25E-01  | 4.42E-02            |
| 2021 Baseline | Descend Below Mixing Height | 3.99E+00 5  | 5.81E-01   | 5.45E-01   | 1.38E+00   | 1.75E-01  | 5.38E-02    | 9.66E-04   | 5.63E-02   | 1.00E-01    | 5.46E-01   | 7.93E-01    | 2.08E-01     | 2.34E-01     | 9.13E-02     | 2.36E-01   | 1.25E-01   | 6.63E-02   | 1.52E-01  | 2.07E-02            |
| 2021 Baseline | Descend Below 1000 ft AFE   | 3.75E+00 5  | 5.47E-01   | 5.12E-01   | 1.30E+00   | 1.65E-01  | 5.06E-02    | 9.09E-04   | 5.29E-02   | 9.42E-02    | 5.13E-01   | 7.45E-01    | 1.95E-01     | 2.20E-01     | 8.58E-02     | 2.22E-01   | 1.16E-01   | 6.24E-02   | 1.43E-01  | 1.95E-02            |
| 2021 Baseline | Descend Ground              | 3.69E+00 5  | 5.39E-01   | 5.03E-01   | 1.28E+00   | 1.62E-01  | 4.97E-02    | 8.95E-04   | 5.21E-02   | 9.26E-02    | 5.05E-01   | 7.33E-01    | 1.92E-01     | 2.17E-01     | 8.44E-02     | 2.18E-01   | 1.13E-01   | 6.15E-02   | 1.41E-01  | 1.92E-02            |
| 2021 Baseline | Taxi In                     | 3.60E+00 5  | 5.26E-01   | 4.92E-01   | 1.25E+00   | 1.58E-01  | 4.86E-02    | 8.75E-04   | 5.09E-02   | 9.04E-02    | 4.93E-01   | 7.16E-01    | 1.88E-01     | 2.12E-01     | 8.25E-02     | 2.13E-01   | 1.10E-01   | 6.01E-02   | 1.38E-01  | 1.87E-02            |
| 2021 Baseline | APU                         | 9.02E-02 1  | 1.32E-02   | 1.23E-02   | 3.13E-02   | 3.97E-03  | 1.22E-03    | 2.20E-05   | 1.28E-03   | 2.27E-03    | 1.24E-02   | 1.80E-02    | 4.71E-03     | 5.32E-03     | 2.07E-03     | 5.33E-03   | 2.71E-03   | 1.51E-03   | 3.45E-03  | 4.69E-04            |
|               |                             |             |            |            |            |           |             |            |            |             |            |             |              |              |              |            |            |            |           |                     |
|               |                             | 1.26E+01 1  | 1.83E+00   | 1.72E+00   | 4.36E+00   | 5.53E-01  | 1.70E-01    | 3.05E-03   | 1.78E-01   | 3.16E-01    | 1.73E+00   | 2.50E+00    | 6.56E-01     | 7.39E-01     | 2.88E-01     | 7.44E-01   | 3.90E-01   | 2.10E-01   | 4.80E-01  | 6.54E-02            |

| Operation Group | Mode                        | Fuel (ST) | Distance (r D | Ouration | CO (ST)  | THC (ST) | TOG (ST) | VOC (ST) | NMHC (ST) | NOx (ST) | nvPM Mas | nvPM Num | PMSO (ST) | PMFO (ST) | CO2 (ST) | H2O (ST) | SOx (ST) | PM 2.5 (ST | PM 10 (ST) |
|-----------------|-----------------------------|-----------|---------------|----------|----------|----------|----------|----------|-----------|----------|----------|----------|-----------|-----------|----------|----------|----------|------------|------------|
| 2021 Baseline   | Startup                     | C         | 0             | 00:00.0  | 0.00E+00 | 1.68E+01 | 1.95E+01 | 1.94E+01 | 1.95E+01  | 0.00E+00 | N/A      | N/A      | 0.00E+00  | 0.00E+00  | 0.00E+00 | 0.00E+00 | 0.00E+00 | 0.00E+00   | 0.00E+00   |
| 2021 Baseline   | Taxi Out                    | 10948.14  | 0             | 57:54.0  | 3.61E+02 | 5.84E+01 | 6.75E+01 | 6.71E+01 | 6.74E+01  | 4.40E+01 | 2.56E+05 | 1.32E+22 | 4.73E-01  | 3.34E-01  | 3.45E+04 | 1.35E+04 | 1.28E+01 | 1.09E+00   | 1.09E+00   |
| 2021 Baseline   | Climb Ground                | 17260.15  | 43109.59      | 28:25.7  | 3.65E+02 | 7.57E+01 | 8.75E+01 | 8.71E+01 | 8.75E+01  | 2.15E+02 | 5.94E+05 | 1.56E+22 | 7.46E-01  | 3.94E-01  | 5.45E+04 | 2.14E+04 | 2.02E+01 | 1.79E+00   | 1.79E+00   |
| 2021 Baseline   | Climb Below 1000 ft AFE     | 20103.42  | 84781.93      | 45:33.8  | 3.70E+02 | 7.60E+01 | 8.79E+01 | 8.74E+01 | 8.78E+01  | 2.92E+02 | 7.46E+05 | 1.67E+22 | 8.68E-01  | 4.23E-01  | 6.34E+04 | 2.49E+04 | 2.35E+01 | 2.11E+00   | 2.11E+00   |
| 2021 Baseline   | Climb Below Mixing Height   | 26368.26  | 217876.4      | 30:37.9  | 3.79E+02 | 7.66E+01 | 8.85E+01 | 8.80E+01 | 8.85E+01  | 4.55E+02 | 1.07E+06 | 1.92E+22 | 1.14E+00  | 4.79E-01  | 8.32E+04 | 3.26E+04 | 3.09E+01 | 2.80E+00   | 2.80E+00   |
| 2021 Baseline   | Climb Below 10000 ft AFE    | 49135.95  | 1030401       | 54:59.2  | 4.23E+02 | 7.90E+01 | 9.12E+01 | 9.07E+01 | 9.12E+01  | 1.00E+03 | 2.13E+06 | 2.71E+22 | 1.97E+00  | 1.12E+00  | 1.55E+05 | 6.08E+04 | 5.75E+01 | 5.44E+00   | 5.44E+00   |
| 2021 Baseline   | Above 10000 ft AFE          | 60.8349   | 3397.64       | 00:44.7  | 3.11E-02 | 4.73E-03 | 5.47E-03 | 5.44E-03 | 5.47E-03  | 1.54E+00 | 3.10E+03 | 2.86E+19 | 2.19E-03  | 1.83E-03  | 1.92E+02 | 7.53E+01 | 7.13E-02 | 7.43E-03   | 7.43E-03   |
| 2021 Baseline   | Descend Below 10000 ft AFE  | 18178.88  | 1321269       | 48:43.9  | 2.86E+02 | 3.79E+01 | 4.37E+01 | 4.34E+01 | 4.37E+01  | 1.34E+02 | 3.93E+05 | 1.93E+22 | 7.66E-01  | 4.10E-01  | 5.74E+04 | 2.25E+04 | 2.13E+01 | 1.61E+00   | 1.61E+00   |
| 2021 Baseline   | Descend Below Mixing Height | 13898.85  | 493580.8      | 11:06.9  | 2.00E+02 | 2.80E+01 | 3.24E+01 | 3.22E+01 | 3.24E+01  | 1.08E+02 | 3.13E+05 | 1.53E+22 | 6.00E-01  | 3.07E-01  | 4.39E+04 | 1.72E+04 | 1.63E+01 | 1.25E+00   | 1.25E+00   |
| 2021 Baseline   | Descend Below 1000 ft AFE   | 7749.431  | 147327.6      | 56:03.4  | 1.72E+02 | 2.64E+01 | 3.04E+01 | 3.03E+01 | 3.04E+01  | 4.85E+01 | 1.60E+05 | 8.12E+21 | 3.35E-01  | 1.90E-01  | 2.44E+04 | 9.59E+03 | 9.08E+00 | 7.01E-01   | 7.01E-01   |
| 2021 Baseline   | Descend Ground              | 5730.483  | 32771.55      | 06:04.6  | 1.62E+02 | 2.59E+01 | 2.99E+01 | 2.98E+01 | 2.99E+01  | 2.79E+01 | 1.33E+05 | 6.76E+21 | 2.48E-01  | 1.63E-01  | 1.81E+04 | 7.09E+03 | 6.71E+00 | 5.57E-01   | 5.57E-01   |
| 2021 Baseline   | Taxi In                     | 4747.688  | 0             | 45:18.0  | 1.56E+02 | 2.53E+01 | 2.93E+01 | 2.91E+01 | 2.92E+01  | 1.91E+01 | 1.11E+05 | 5.73E+21 | 2.05E-01  | 1.45E-01  | 1.50E+04 | 5.87E+03 | 5.56E+00 | 4.72E-01   | 4.72E-01   |
| 2021 Baseline   | Full Flight                 | 67375.67  | 2355067       | 44:27.8  | 7.09E+02 | 1.17E+02 | 1.35E+02 | 1.34E+02 | 1.35E+02  | 1.14E+03 | 2.52E+06 | 4.64E+22 | 2.74E+00  | 1.53E+00  | 2.13E+05 | 8.33E+04 | 7.89E+01 | 7.05E+00   | 7.05E+00   |
| 2021 Existing   | APU                         | 0         | 0             | 40:00.0  | 9.54E+00 | 6.34E-01 | 7.33E-01 | 7.29E-01 | 7.33E-01  | 1.13E+01 | N/A      | N/A      | 0.00E+00  | 0.00E+00  | 0.00E+00 | 0.00E+00 | 1.40E+00 | 1.27E+00   | 1.27E+00   |
|                 |                             |           |               |          |          |          |          |          |           |          |          |          |           |           |          |          |          |            |            |
|                 |                             | 4.03E+04  |               |          | 5.89E+02 | 1.05E+02 | 1.22E+02 | 1.21E+02 | 1.22E+02  | 5.74E+02 |          |          |           |           | 1.27E+05 |          | 4.86E+01 | 5.32E+00   | 5.32E+00   |

| AptLayout       | Mode                        | Formaldeh Methyl alc Benzene IR Acetaldeh Naphthale O-xylene If Isopropylb Ethylbenze Styrene IRI 1,3-butadi Acrolein IR Toluene IR Phenol (ca M & P-xyle Propionald Acetone IR 2-methyln Benzaldeh N-heptane IRI 1,3-butadi Acrolein IR Toluene IR Phenol (ca M & P-xyle Propionald Acetone IR 2-methyln Benzaldeh N-heptane IRI 1,3-butadi Acrolein IR Toluene IR Phenol (ca M & P-xyle Propionald Acetone IR 2-methyln Benzaldeh N-heptane IRI 1,3-butadi Acrolein IR Toluene IR Phenol (ca M & P-xyle Propionald Acetone IR 2-methyln Benzaldeh N-heptane IRI 1,3-butadi Acrolein IR Toluene IR Phenol (ca M & P-xyle Propionald Acetone IR 2-methyln Benzaldeh N-heptane IRI 1,3-butadi Acetone IR 1,3-butadi Acetone IR 1,3-butadi Acetone IR 2-methyln Benzaldeh N-heptane IRI 1,3-butadi Acetone | (ST) |
|-----------------|-----------------------------|---|------|
| 2025 No Project | Taxi Out                    | 9.64E+00 1.41E+00 1.32E+00 3.34E+00 4.23E-01 1.30E-01 2.34E-03 1.36E-01 2.42E-01 1.32E+00 1.92E+00 5.02E-01 5.67E-01 2.21E-01 5.70E-01 2.96E-01 1.61E-01 3.68E-01 5.01E-02  |      |
| 2025 No Project | Climb Ground                | 9.72E+00 1.42E+00 1.33E+00 3.37E+00 4.27E-01 1.31E-01 2.36E-03 1.37E-01 2.44E-01 1.33E+00 1.93E+00 5.06E-01 5.72E-01 2.23E-01 5.74E-01 2.99E-01 1.62E-01 3.71E-01 5.05E-02  |      |
| 2025 No Project | Climb Below 1000 ft AFE     | 9.76E+00 1.42E+00 1.33E+00 3.39E+00 4.29E-01 1.32E-01 2.37E-03 1.38E-01 2.45E-01 1.34E+00 1.94E+00 5.08E-01 5.74E-01 2.23E-01 5.77E-01 3.01E-01 1.63E-01 3.73E-01 5.07E-02  |      |
| 2025 No Project | Climb Below Mixing Height   | 9.85E+00 1.44E+00 1.34E+00 3.42E+00 4.32E-01 1.33E-01 2.39E-03 1.39E-01 2.47E-01 1.35E+00 1.96E+00 5.13E-01 5.78E-01 2.25E-01 5.82E-01 3.05E-01 1.64E-01 3.76E-01 5.11E-02  |      |
| 2025 No Project | Descend Below Mixing Height | t 4.18E+00 6.07E-01 5.70E-01 1.45E+00 1.83E-01 5.63E-02 1.01E-03 5.89E-02 1.05E-01 5.72E-01 8.30E-01 2.17E-01 2.45E-01 9.56E-02 2.47E-01 1.32E-01 6.93E-02 1.60E-01 2.17E-02  |      |
| 2025 No Project | Descend Below 1000 ft AFE   | 3.93E+00 5.73E-01 5.37E-01 1.36E+00 1.73E-01 5.30E-02 9.53E-04 5.55E-02 9.88E-02 5.39E-01 7.81E-01 2.05E-01 2.31E-01 9.00E-02 2.32E-01 1.23E-01 6.54E-02 1.50E-01 2.04E-02  |      |
| 2025 No Project | Descend Ground              | 3.87E+00 5.65E-01 5.29E-01 1.34E+00 1.70E-01 5.22E-02 9.39E-04 5.47E-02 9.72E-02 5.30E-01 7.69E-01 2.02E-01 2.28E-01 8.86E-02 2.29E-01 1.19E-01 6.45E-02 1.48E-01 2.01E-02  |      |
| 2025 No Project | Taxi In                     | 3.78E+00 5.52E-01 5.16E-01 1.31E+00 1.66E-01 5.10E-02 9.18E-04 5.34E-02 9.49E-02 5.18E-01 7.51E-01 1.97E-01 2.22E-01 8.66E-02 2.23E-01 1.16E-01 6.30E-02 1.44E-01 1.96E-02  |      |
| 2025 No Project | APU                         | 9.73E-02 1.43E-02 1.33E-02 3.38E-02 4.28E-03 1.31E-03 2.37E-05 1.38E-03 2.44E-03 1.33E-02 1.94E-02 5.08E-03 5.74E-03 2.23E-03 5.75E-03 2.92E-03 1.63E-03 3.72E-03 5.06E-04  |      |
|                 |                             |   |      |
|                 |                             | 1.41E+01 2.06E+00 1.92E+00 4.90E+00 6.19E-01 1.91E-01 3.42E-03 1.99E-01 3.54E-01 1.94E+00 2.81E+00 7.35E-01 8.29E-01 3.23E-01 8.35E-01 4.40E-01 2.35E-01 5.40E-01 7.33E-02  |      |

| AptLayout Mode                           | rmaldeh Methyl alc Benzene If Acetaldeh Naphthale O-xylene | e II Isopropylb Ethylbenze Styrene IRI 1,3-butadi | i Acrolein IR Toluene IR Phenol (ca M & P-xyle Propionald Acetone IR 2-methyln Benzaldeh N-heptane IRIS (S | ST) |
|--|--|---|--|-----|
| 2025 Project Taxi Out                    | 02E+01 1.49E+00 1.40E+00 3.55E+00 4.49E-01 1.38E-0         | 01  | 2.03E+00 5.33E-01 6.02E-01 2.34E-01 6.05E-01 3.14E-01 1.71E-01 3.91E-01 5.32E-02                           |     |
| 2025 Project Climb Ground                | 03E+01 1.51E+00 1.41E+00 3.58E+00 4.53E-01 1.39E-0         | 01 2.50E-03 1.46E-01 2.59E-01 1.41E+00            | 2.05E+00 5.37E-01 6.06E-01 2.36E-01 6.09E-01 3.17E-01 1.72E-01 3.94E-01 5.36E-02                           |     |
| 2025 Project Climb Below 1000 ft AFE     | 04E+01 1.51E+00 1.41E+00 3.59E+00 4.55E-01 1.40E-0         | 01 2.51E-03 1.46E-01 2.60E-01 1.42E+00            | 2.06E+00 5.39E-01 6.08E-01 2.37E-01 6.12E-01 3.19E-01 1.72E-01 3.95E-01 5.38E-02                           |     |
| 2025 Project Climb Below Mixing Height   | 04E+01 1.52E+00 1.42E+00 3.62E+00 4.58E-01 1.41E-0         | 01 2.53E-03 1.47E-01 2.62E-01 1.43E+00            | 2.07E+00 5.43E-01 6.13E-01 2.39E-01 6.17E-01 3.23E-01 1.74E-01 3.99E-01 5.42E-02                           |     |
| 2025 Project Descend Below Mixing Height | 25E+00 6.18E-01 5.80E-01 1.47E+00 1.87E-01 5.73E-0         | 02 1.03E-03 5.99E-02 1.07E-01 5.82E-01            | 8.44E-01 2.21E-01 2.49E-01 9.72E-02 2.51E-01 1.34E-01 7.05E-02 1.62E-01 2.21E-02                           |     |
| 2025 Project Descend Below 1000 ft AFE   | 01E+00 5.83E-01 5.47E-01 1.39E+00 1.76E-01 5.40E-0         | 02 9.70E-04 5.65E-02 1.01E-01 5.48E-01            | 7.95E-01 2.08E-01 2.35E-01 9.16E-02 2.37E-01 1.25E-01 6.66E-02 1.53E-01 2.08E-02                           |     |
| 2025 Project Descend Ground              | 94E+00 5.76E-01 5.38E-01 1.37E+00 1.73E-01 5.32E-0         | 02 9.57E-04 5.57E-02 9.90E-02 5.40E-01            | 7.83E-01 2.05E-01 2.32E-01 9.02E-02 2.33E-01 1.21E-01 6.57E-02 1.51E-01 2.05E-02                           |     |
| 2025 Project Taxi In                     | 85E+00 5.63E-01 5.26E-01 1.34E+00 1.69E-01 5.19E-0         | 02 9.35E-04 5.44E-02 9.67E-02 5.28E-01            | 7.66E-01 2.01E-01 2.27E-01 8.82E-02 2.28E-01 1.18E-01 6.42E-02 1.47E-01 2.00E-02                           |     |
| 2025 Project APU                         | .73E-02 1.43E-02 1.33E-02 3.38E-02 4.28E-03 1.31E-0        | 03 2.37E-05 1.38E-03 2.44E-03 1.33E-02            | 2 1.94E-02 5.08E-03 5.74E-03 2.23E-03 5.75E-03 2.92E-03 1.63E-03 3.72E-03 5.06E-04                         |     |
|  |  |   |  |     |
|  | 47E+01 2.15E+00 2.01E+00 5.12E+00 6.49E-01 2.00E-0         | 01 3.58E-03 2.08E-01 3.71E-01 2.03E+00            | 2.93E+00 7.69E-01 8.68E-01 3.38E-01 8.74E-01 4.60E-01 2.46E-01 5.65E-01 7.68E-02                           |     |

| Operation Group | Mode                        | Fuel (ST) | Distance (r 🛭 | Duration | CO (ST)  | THC (ST) | TOG (ST) | VOC (ST) | NMHC (ST) | NOx (ST) | nvPM Mas | nvPM Num | PMSO (ST) | PMFO (ST) | CO2 (ST) | H2O (ST) | SOx (ST) | PM 2.5 (ST | PM 10 (ST) |
|-----------------|-----------------------------|-----------|---------------|----------|----------|----------|----------|----------|-----------|----------|----------|----------|-----------|-----------|----------|----------|----------|------------|------------|
| 2025 Project    | Startup                     | 0         | 0             | 00:00.0  | 0.00E+00 | 1.84E+01 | 2.12E+01 | 2.11E+01 | 2.12E+01  | 0.00E+00 | N/A      | N/A      | 0.00E+00  | 0.00E+00  | 0.00E+00 | 0.00E+00 | 0.00E+00 | 0.00E+00   | 0.00E+00   |
| 2025 Project    | Taxi Out                    | 13875.25  | 0             | 40:26.0  | 4.55E+02 | 7.19E+01 | 8.31E+01 | 8.26E+01 | 8.31E+01  | 5.60E+01 | 3.04E+05 | 1.61E+22 | 5.99E-01  | 4.12E-01  | 4.38E+04 | 1.72E+04 | 1.63E+01 | 1.35E+00   | 1.35E+00   |
| 2025 Project    | Climb Ground                | 20778.69  | 47224.68      | 13:53.2  | 4.60E+02 | 9.08E+01 | 1.05E+02 | 1.04E+02 | 1.05E+02  | 2.64E+02 | 6.23E+05 | 1.84E+22 | 8.98E-01  | 4.72E-01  | 6.56E+04 | 2.57E+04 | 2.43E+01 | 2.06E+00   | 2.06E+00   |
| 2025 Project    | Climb Below 1000 ft AFE     | 23860.07  | 94410.61      | 34:41.1  | 4.66E+02 | 9.11E+01 | 1.05E+02 | 1.05E+02 | 1.05E+02  | 3.57E+02 | 7.65E+05 | 1.94E+22 | 1.03E+00  | 5.03E-01  | 7.53E+04 | 2.95E+04 | 2.79E+01 | 2.38E+00   | 2.38E+00   |
| 2025 Project    | Climb Below Mixing Height   | 30741.85  | 249053.5      | 29:12.8  | 4.76E+02 | 9.17E+01 | 1.06E+02 | 1.05E+02 | 1.06E+02  | 5.45E+02 | 1.07E+06 | 2.17E+22 | 1.33E+00  | 5.60E-01  | 9.70E+04 | 3.80E+04 | 3.60E+01 | 3.06E+00   | 3.06E+00   |
| 2025 Project    | Climb Below 10000 ft AFE    | 55176     | 1159545       | 30:23.4  | 5.29E+02 | 9.42E+01 | 1.09E+02 | 1.08E+02 | 1.09E+02  | 1.16E+03 | 2.02E+06 | 2.90E+22 | 2.22E+00  | 1.25E+00  | 1.74E+05 | 6.83E+04 | 6.46E+01 | 5.70E+00   | 5.70E+00   |
| 2025 Project    | Above 10000 ft AFE          | 57.8432   | 7444.93       | 01:52.4  | 3.09E-01 | 5.96E-03 | 6.40E-03 | 5.98E-03 | 6.10E-03  | 1.27E+00 | 2.59E+03 | 2.42E+19 | 2.08E-03  | 1.74E-03  | 1.83E+02 | 7.16E+01 | 6.78E-02 | 6.67E-03   | 6.67E-03   |
| 2025 Project    | Descend Below 10000 ft AFE  | 19437.85  | 1489715       | 45:47.1  | 3.20E+02 | 4.12E+01 | 4.76E+01 | 4.73E+01 | 4.75E+01  | 1.44E+02 | 3.73E+05 | 1.93E+22 | 8.21E-01  | 4.08E-01  | 6.13E+04 | 2.40E+04 | 2.28E+01 | 1.64E+00   | 1.64E+00   |
| 2025 Project    | Descend Below Mixing Height | 15058.4   | 547616.4      | 31:34.5  | 2.19E+02 | 2.99E+01 | 3.45E+01 | 3.43E+01 | 3.45E+01  | 1.18E+02 | 2.99E+05 | 1.54E+22 | 6.51E-01  | 3.08E-01  | 4.75E+04 | 1.86E+04 | 1.76E+01 | 1.29E+00   | 1.29E+00   |
| 2025 Project    | Descend Below 1000 ft AFE   | 8152.399  | 153194.4      | 57:13.9  | 1.89E+02 | 2.81E+01 | 3.25E+01 | 3.23E+01 | 3.25E+01  | 4.97E+01 | 1.60E+05 | 8.39E+21 | 3.52E-01  | 1.97E-01  | 2.57E+04 | 1.01E+04 | 9.55E+00 | 7.26E-01   | 7.26E-01   |
| 2025 Project    | Descend Ground              | 6272.122  | 36621.59      | 54:03.9  | 1.78E+02 | 2.77E+01 | 3.20E+01 | 3.18E+01 | 3.20E+01  | 3.09E+01 | 1.34E+05 | 7.05E+21 | 2.71E-01  | 1.71E-01  | 1.98E+04 | 7.76E+03 | 7.35E+00 | 5.90E-01   | 5.90E-01   |
| 2025 Project    | Taxi In                     | 5223.246  | 0             | 31:26.0  | 1.71E+02 | 2.71E+01 | 3.13E+01 | 3.11E+01 | 3.13E+01  | 2.11E+01 | 1.14E+05 | 6.05E+21 | 2.26E-01  | 1.55E-01  | 1.65E+04 | 6.46E+03 | 6.12E+00 | 5.07E-01   | 5.07E-01   |
| 2025 Project    | Full Flight                 | 74671.69  | 2656705       | 18:02.9  | 8.49E+02 | 1.35E+02 | 1.56E+02 | 1.55E+02 | 1.56E+02  | 1.31E+03 | 2.40E+06 | 4.83E+22 | 3.04E+00  | 1.66E+00  | 2.36E+05 | 9.24E+04 | 8.75E+01 | 7.34E+00   | 7.34E+00   |
| 2025 Project    | APU                         | 0         | 0             | 55:30.0  | 1.06E+01 | 6.84E-01 | 7.91E-01 | 7.86E-01 | 7.91E-01  | 1.30E+01 | N/A      | N/A      | 0.00E+00  | 0.00E+00  | 0.00E+00 | 0.00E+00 | 1.59E+00 | 1.42E+00   | 1.42E+00   |
|                 |                             |           |               |          |          |          |          |          |           |          |          |          |           |           |          |          |          |            |            |
|                 |                             | 4.58E+04  |               |          | 7.06E+02 | 1.22E+02 | 1.41E+02 | 1.40E+02 | 1.41E+02  | 6.76E+02 |          |          |           |           | 1.45E+05 |          | 5.52E+01 | 5.77E+00   | 5.77E+00   |

| Operation Group | Mode                        | Fuel (ST) | Distance (r D | uration | CO (ST)  | THC (ST) | TOG (ST) | VOC (ST) | NMHC (ST) | NOx (ST) | nvPM Mas | nvPM Nun | PMSO (ST) | PMFO (ST) | CO2 (ST) | H2O (ST) | SOx (ST) | PM 2.5 (ST | PM 10 (ST) |
|-----------------|-----------------------------|-----------|---------------|---------|----------|----------|----------|----------|-----------|----------|----------|----------|-----------|-----------|----------|----------|----------|------------|------------|
| 2025 No Project | Startup                     | 0         | 0             | 0.00:00 | 0.00E+00 | 1.84E+01 | 2.12E+01 | 2.11E+01 | 2.12E+01  | 0.00E+00 | N/A      | N/A      | 0.00E+00  | 0.00E+00  | 0.00E+00 | 0.00E+00 | 0.00E+00 | 0.00E+00   | 0.00E+00   |
| 2025 No Project | Taxi Out                    | 13074.14  | 0             | 49:36.0 | 4.29E+02 | 6.78E+01 | 7.83E+01 | 7.78E+01 | 7.83E+01  | 5.27E+01 | 2.86E+05 | 1.51E+22 | 5.65E-01  | 3.88E-01  | 4.12E+04 | 1.62E+04 | 1.53E+01 | 1.27E+00   | 1.27E+00   |
| 2025 No Project | Climb Ground                | 19977.57  | 47224.68      | 23:03.2 | 4.34E+02 | 8.67E+01 | 1.00E+02 | 9.96E+01 | 1.00E+02  | 2.61E+02 | 6.05E+05 | 1.74E+22 | 8.63E-01  | 4.48E-01  | 6.30E+04 | 2.47E+04 | 2.34E+01 | 1.98E+00   | 1.98E+00   |
| 2025 No Project | Climb Below 1000 ft AFE     | 23058.96  | 94410.61      | 43:51.1 | 4.39E+02 | 8.70E+01 | 1.00E+02 | 9.99E+01 | 1.00E+02  | 3.54E+02 | 7.48E+05 | 1.85E+22 | 9.96E-01  | 4.79E-01  | 7.28E+04 | 2.85E+04 | 2.70E+01 | 2.30E+00   | 2.30E+00   |
| 2025 No Project | Climb Below Mixing Height   | 29940.74  | 249053.5      | 38:22.8 | 4.50E+02 | 8.76E+01 | 1.01E+02 | 1.01E+02 | 1.01E+02  | 5.42E+02 | 1.05E+06 | 2.07E+22 | 1.29E+00  | 5.37E-01  | 9.45E+04 | 3.70E+04 | 3.51E+01 | 2.99E+00   | 2.99E+00   |
| 2025 No Project | Climb Below 10000 ft AFE    | 54374.88  | 1159545       | 39:33.4 | 5.03E+02 | 9.00E+01 | 1.04E+02 | 1.03E+02 | 1.04E+02  | 1.16E+03 | 2.00E+06 | 2.80E+22 | 2.19E+00  | 1.22E+00  | 1.72E+05 | 6.73E+04 | 6.37E+01 | 5.62E+00   | 5.62E+00   |
| 2025 No Project | Above 10000 ft AFE          | 57.8432   | 7444.93       | 01:52.4 | 3.09E-01 | 5.96E-03 | 6.40E-03 | 5.98E-03 | 6.10E-03  | 1.27E+00 | 2.59E+03 | 2.42E+19 | 2.08E-03  | 1.74E-03  | 1.83E+02 | 7.16E+01 | 6.78E-02 | 6.67E-03   | 6.67E-03   |
| 2025 No Project | Descend Below 10000 ft AFE  | 19341.72  | 1489715       | 39:41.1 | 3.17E+02 | 4.07E+01 | 4.70E+01 | 4.67E+01 | 4.69E+01  | 1.44E+02 | 3.71E+05 | 1.92E+22 | 8.17E-01  | 4.05E-01  | 6.10E+04 | 2.39E+04 | 2.27E+01 | 1.63E+00   | 1.63E+00   |
| 2025 No Project | Descend Below Mixing Height | 14962.27  | 547616.4      | 25:28.5 | 2.16E+02 | 2.94E+01 | 3.39E+01 | 3.37E+01 | 3.39E+01  | 1.17E+02 | 2.97E+05 | 1.53E+22 | 6.46E-01  | 3.05E-01  | 4.72E+04 | 1.85E+04 | 1.75E+01 | 1.28E+00   | 1.28E+00   |
| 2025 No Project | Descend Below 1000 ft AFE   | 8056.266  | 153194.4      | 51:07.9 | 1.86E+02 | 2.76E+01 | 3.19E+01 | 3.17E+01 | 3.19E+01  | 4.93E+01 | 1.58E+05 | 8.28E+21 | 3.48E-01  | 1.94E-01  | 2.54E+04 | 9.97E+03 | 9.44E+00 | 7.16E-01   | 7.16E-01   |
| 2025 No Project | Descend Ground              | 6175.989  | 36621.59      | 47:57.9 | 1.74E+02 | 2.72E+01 | 3.14E+01 | 3.13E+01 | 3.14E+01  | 3.05E+01 | 1.32E+05 | 6.93E+21 | 2.67E-01  | 1.69E-01  | 1.95E+04 | 7.64E+03 | 7.23E+00 | 5.80E-01   | 5.80E-01   |
| 2025 No Project | Taxi In                     | 5127.113  | 0             | 25:20.0 | 1.68E+02 | 2.66E+01 | 3.07E+01 | 3.05E+01 | 3.07E+01  | 2.07E+01 | 1.12E+05 | 5.94E+21 | 2.21E-01  | 1.52E-01  | 1.62E+04 | 6.34E+03 | 6.00E+00 | 4.97E-01   | 4.97E-01   |
| 2025 No Project | Full Flight                 | 73774.45  | 2656705       | 21:06.9 | 8.20E+02 | 1.31E+02 | 1.51E+02 | 1.50E+02 | 1.51E+02  | 1.31E+03 | 2.38E+06 | 4.72E+22 | 3.01E+00  | 1.63E+00  | 2.33E+05 | 9.13E+04 | 8.64E+01 | 7.26E+00   | 7.26E+00   |
| 2025 No Project | APU                         | 0         | 0             | 55:30.0 | 1.06E+01 | 6.84E-01 | 7.91E-01 | 7.86E-01 | 7.91E-01  | 1.30E+01 | N/A      | N/A      | 0.00E+00  | 0.00E+00  | 0.00E+00 | 0.00E+00 | 1.59E+00 | 1.42E+00   | 1.42E+00   |
|                 |                             |           |               |         |          |          |          |          |           |          |          |          |           |           |          |          |          |            |            |
|                 |                             | 4.49E+04  |               |         | 6.77E+02 | 1.18E+02 | 1.36E+02 | 1.35E+02 | 1.36E+02  | 6.72E+02 |          |          |           |           | 1.42E+05 |          | 5.42E+01 | 5.69E+00   | 5.69E+00   |

| AptLayout Mode                              | Formaldeh Methyl alc Benzene IF Acetaldeh Naphthale O-xylene II Isopropylb Ethylbenze Styrene IRI 1,3-butadi Acrolein IR Toluene IR Phenol (ca M & P-xyle Propionald Acetone IF 2-methyln Benzaldeh N-heptane IRIS (ST) |
|---|---|
| 2029 No Project Taxi Out                    | 1.00E+01 1.46E+00 1.37E+00 3.48E+00 4.40E-01 1.35E-01 2.43E-03 1.42E-01 2.52E-01 1.37E+00 1.99E+00 5.22E-01 5.89E-01 2.29E-01 5.92E-01 3.08E-01 1.67E-01 3.83E-01 5.21E-02  |
| 2029 No Project Climb Ground                | 1.01E+01 1.48E+00 1.38E+00 3.51E+00 4.44E-01 1.36E-01 2.45E-03 1.43E-01 2.54E-01 1.38E+00 2.01E+00 5.26E-01 5.94E-01 2.31E-01 5.97E-01 3.11E-01 1.68E-01 3.86E-01 5.25E-02  |
| 2029 No Project Climb Below 1000 ft AFE     | 1.01E+01 1.48E+00 1.39E+00 3.52E+00 4.46E-01 1.37E-01 2.46E-03 1.43E-01 2.55E-01 1.39E+00 2.02E+00 5.28E-01 5.96E-01 2.32E-01 6.00E-01 3.13E-01 1.69E-01 3.87E-01 5.27E-02  |
| 2029 No Project Climb Below Mixing Height   | 1.02E+01 1.49E+00 1.40E+00 3.55E+00 4.50E-01 1.38E-01 2.48E-03 1.45E-01 2.57E-01 1.40E+00 2.03E+00 5.33E-01 6.02E-01 2.34E-01 6.05E-01 3.17E-01 1.70E-01 3.91E-01 5.32E-02  |
| 2029 No Project Descend Below Mixing Height | 4.33E+00 6.29E-01 5.91E-01 1.50E+00 1.90E-01 5.84E-02 1.05E-03 6.11E-02 1.09E-01 5.93E-01 8.60E-01 2.25E-01 2.54E-01 9.90E-02 2.56E-01 1.37E-01 7.18E-02 1.65E-01 2.25E-02  |
| 2029 No Project Descend Below 1000 ft AFE   | 4.09E+00 5.95E-01 5.58E-01 1.42E+00 1.79E-01 5.51E-02 9.89E-04 5.76E-02 1.03E-01 5.59E-01 8.11E-01 2.13E-01 2.40E-01 9.35E-02 2.41E-01 1.27E-01 6.79E-02 1.56E-01 2.12E-02  |
| 2029 No Project Descend Ground              | 4.02E+00 5.87E-01 5.49E-01 1.40E+00 1.77E-01 5.42E-02 9.76E-04 5.68E-02 1.01E-01 5.51E-01 8.00E-01 2.10E-01 2.37E-01 9.21E-02 2.38E-01 1.24E-01 6.70E-02 1.54E-01 2.09E-02  |
| 2029 No Project Taxi In                     | 3.93E+00 5.74E-01 5.36E-01 1.36E+00 1.73E-01 5.30E-02 9.53E-04 5.55E-02 9.86E-02 5.38E-01 7.81E-01 2.05E-01 2.31E-01 8.99E-02 2.32E-01 1.21E-01 6.55E-02 1.50E-01 2.04E-02  |
| 2029 No Project APU                         | 1.04E-01 1.52E-02 1.41E-02 3.60E-02 4.55E-03 1.40E-03 2.53E-05 1.46E-03 2.60E-03 1.42E-02 2.06E-02 5.40E-03 6.11E-03 2.37E-03 6.12E-03 3.11E-03 1.73E-03 3.96E-03 5.39E-04  |
|   |   |
|   | 1.46E+01 2.13E+00 2.01E+00 5.09E+00 6.45E-01 1.98E-01 3.56E-03 2.08E-01 3.69E-01 2.01E+00 2.91E+00 7.63E-01 8.62E-01 3.35E-01 8.67E-01 4.57E-01 2.44E-01 5.60E-01 7.62E-02  |

| AptLayout    | Mode                        | Formaldeh | Methyl alc | Benzene II | Acetaldeh | Naphthale | O-xylene II | Isopropylb | Ethylbenze | Styrene IRI | 1,3-butadi | Acrolein IR | Toluene IR | Phenol (ca | M & P-xyle | Propionald | Acetone IR | 2-methyln | Benzaldeh | N-heptane IRIS (ST) |
|--------------|-----------------------------|-----------|------------|------------|-----------|-----------|-------------|------------|------------|-------------|------------|-------------|------------|------------|------------|------------|------------|-----------|-----------|---------------------|
| 2029 Project | Taxi Out                    | 1.06E+01  | 1.54E+00   | 1.44E+00   | 3.66E+00  | 4.64E-01  | 1.42E-01    | 2.56E-03   | 1.49E-01   | 2.65E-01    | 1.45E+00   | 2.10E+00    | 5.50E-01   | 6.21E-01   | 2.42E-01   | 6.24E-01   | 3.25E-01   | 1.76E-01  | 4.03E-01  | 5.49E-02            |
| 2029 Project | Climb Ground                | 1.06E+01  | 1.55E+00   | 1.45E+00   | 3.69E+00  | 4.67E-01  | 1.44E-01    | 2.58E-03   | 1.50E-01   | 2.67E-01    | 1.46E+00   | 2.12E+00    | 5.54E-01   | 6.26E-01   | 2.44E-01   | 6.29E-01   | 3.27E-01   | 1.77E-01  | 4.06E-01  | 5.53E-02            |
| 2029 Project | Climb Below 1000 ft AFE     | 1.07E+01  | 1.56E+00   | 1.46E+00   | 3.71E+00  | 4.69E-01  | 1.44E-01    | 2.59E-03   | 1.51E-01   | 2.68E-01    | 1.46E+00   | 2.12E+00    | 5.56E-01   | 6.28E-01   | 2.45E-01   | 6.31E-01   | 3.30E-01   | 1.78E-01  | 4.08E-01  | 5.55E-02            |
| 2029 Project | Climb Below Mixing Height   | 1.08E+01  | 1.57E+00   | 1.47E+00   | 3.74E+00  | 4.73E-01  | 1.45E-01    | 2.61E-03   | 1.52E-01   | 2.71E-01    | 1.48E+00   | 2.14E+00    | 5.61E-01   | 6.33E-01   | 2.47E-01   | 6.37E-01   | 3.34E-01   | 1.79E-01  | 4.12E-01  | 5.60E-02            |
| 2029 Project | Descend Below Mixing Height | 4.39E+00  | 6.38E-01   | 5.99E-01   | 1.52E+00  | 1.93E-01  | 5.92E-02    | 1.06E-03   | 6.19E-02   | 1.10E-01    | 6.01E-01   | 8.72E-01    | 2.28E-01   | 2.57E-01   | 1.00E-01   | 2.60E-01   | 1.39E-01   | 7.28E-02  | 1.68E-01  | 2.28E-02            |
| 2029 Project | Descend Below 1000 ft AFE   | 4.15E+00  | 6.04E-01   | 5.66E-01   | 1.44E+00  | 1.82E-01  | 5.59E-02    | 1.00E-03   | 5.85E-02   | 1.04E-01    | 5.68E-01   | 8.23E-01    | 2.16E-01   | 2.43E-01   | 9.49E-02   | 2.45E-01   | 1.29E-01   | 6.89E-02  | 1.58E-01  | 2.15E-02            |
| 2029 Project | Descend Ground              | 4.08E+00  | 5.96E-01   | 5.58E-01   | 1.42E+00  | 1.79E-01  | 5.51E-02    | 9.91E-04   | 5.77E-02   | 1.03E-01    | 5.59E-01   | 8.12E-01    | 2.13E-01   | 2.40E-01   | 9.35E-02   | 2.41E-01   | 1.26E-01   | 6.81E-02  | 1.56E-01  | 2.12E-02            |
| 2029 Project | Taxi In                     | 3.99E+00  | 5.82E-01   | 5.45E-01   | 1.38E+00  | 1.75E-01  | 5.38E-02    | 9.68E-04   | 5.63E-02   | 1.00E-01    | 5.46E-01   | 7.93E-01    | 2.08E-01   | 2.35E-01   | 9.13E-02   | 2.36E-01   | 1.23E-01   | 6.65E-02  | 1.52E-01  | 2.07E-02            |
| 2029 Project | APU                         | 1.04E-01  | 1.52E-02   | 1.41E-02   | 3.60E-02  | 4.55E-03  | 1.40E-03    | 2.53E-05   | 1.46E-03   | 2.60E-03    | 1.42E-02   | 2.06E-02    | 5.40E-03   | 6.11E-03   | 2.37E-03   | 6.12E-03   | 3.11E-03   | 1.73E-03  | 3.96E-03  | 5.39E-04            |
|              |                             |           |            |            |           |           |             |            |            |             |            |             |            |            |            |            |            |           |           |                     |
|              |                             | 1.53E+01  | 2.22E+00   | 2.08E+00   | 5.30E+00  | 6.71E-01  | 2.06E-01    | 3.70E-03   | 2.15E-01   | 3.84E-01    | 2.10E+00   | 3.03E+00    | 7.94E-01   | 8.96E-01   | 3.49E-01   | 9.03E-01   | 4.76E-01   | 2.54E-01  | 5.84E-01  | 7.93E-02            |

| Operation Group | Mode                        | Fuel (ST) | Distance (r D | uration | CO (ST)  | THC (ST) | TOG (ST) | VOC (ST) | NMHC (ST) | NOx (ST) | nvPM Mas | nvPM Num | PMSO (ST) | PMFO (ST) | CO2 (ST) | H2O (ST) | SOx (ST) | PM 2.5 (ST | PM 10 (ST) |
|-----------------|-----------------------------|-----------|---------------|---------|----------|----------|----------|----------|-----------|----------|----------|----------|-----------|-----------|----------|----------|----------|------------|------------|
| 2029 Project    | Startup                     | 0         | 0             | 0.00:00 | 0.00E+00 | 2.04E+01 | 2.35E+01 | 2.34E+01 | 2.35E+01  | 0.00E+00 | N/A      | N/A      | 0.00E+00  | 0.00E+00  | 0.00E+00 | 0.00E+00 | 0.00E+00 | 0.00E+00   | 0.00E+00   |
| 2029 Project    | Taxi Out                    | 15170.44  | 0             | 49:18.0 | 4.79E+02 | 7.42E+01 | 8.57E+01 | 8.53E+01 | 8.57E+01  | 6.14E+01 | 3.23E+05 | 1.76E+22 | 6.55E-01  | 4.25E-01  | 4.79E+04 | 1.88E+04 | 1.78E+01 | 1.44E+00   | 1.44E+00   |
| 2029 Project    | Climb Ground                | 22844.45  | 51629.45      | 26:18.8 | 4.85E+02 | 9.52E+01 | 1.10E+02 | 1.09E+02 | 1.10E+02  | 3.07E+02 | 6.42E+05 | 1.99E+22 | 9.87E-01  | 4.90E-01  | 7.21E+04 | 2.83E+04 | 2.68E+01 | 2.18E+00   | 2.18E+00   |
| 2029 Project    | Climb Below 1000 ft AFE     | 26157.51  | 99967.02      | 47:38.2 | 4.90E+02 | 9.55E+01 | 1.10E+02 | 1.10E+02 | 1.10E+02  | 4.12E+02 | 7.83E+05 | 2.10E+22 | 1.13E+00  | 5.22E-01  | 8.25E+04 | 3.24E+04 | 3.06E+01 | 2.51E+00   | 2.51E+00   |
| 2029 Project    | Climb Below Mixing Height   | 34000.04  | 274965.9      | 45:47.1 | 5.02E+02 | 9.61E+01 | 1.11E+02 | 1.10E+02 | 1.11E+02  | 6.41E+02 | 1.08E+06 | 2.32E+22 | 1.47E+00  | 5.85E-01  | 1.07E+05 | 4.21E+04 | 3.98E+01 | 3.24E+00   | 3.24E+00   |
| 2029 Project    | Climb Below 10000 ft AFE    | 61086.81  | 1280388       | 57:03.0 | 5.58E+02 | 9.87E+01 | 1.14E+02 | 1.13E+02 | 1.14E+02  | 1.37E+03 | 2.03E+06 | 3.08E+22 | 2.46E+00  | 1.35E+00  | 1.93E+05 | 7.56E+04 | 7.15E+01 | 6.05E+00   | 6.05E+00   |
| 2029 Project    | Above 10000 ft AFE          | 53.41844  | 7425.85       | 01:38.5 | 3.92E-01 | 6.05E-03 | 6.35E-03 | 5.81E-03 | 5.96E-03  | 1.14E+00 | 2.31E+03 | 2.35E+19 | 1.92E-03  | 1.60E-03  | 1.69E+02 | 6.61E+01 | 6.26E-02 | 6.08E-03   | 6.08E-03   |
| 2029 Project    | Descend Below 10000 ft AFE  | 21071.53  | 1645449       | 38:54.0 | 3.41E+02 | 4.30E+01 | 4.96E+01 | 4.93E+01 | 4.96E+01  | 1.57E+02 | 4.06E+05 | 2.15E+22 | 8.91E-01  | 4.01E-01  | 6.65E+04 | 2.61E+04 | 2.47E+01 | 1.74E+00   | 1.74E+00   |
| 2029 Project    | Descend Below Mixing Height | 16424.7   | 593145.7      | 12:50.7 | 2.32E+02 | 3.09E+01 | 3.56E+01 | 3.54E+01 | 3.56E+01  | 1.30E+02 | 3.25E+05 | 1.73E+22 | 7.10E-01  | 3.01E-01  | 5.18E+04 | 2.03E+04 | 1.92E+01 | 1.37E+00   | 1.37E+00   |
| 2029 Project    | Descend Below 1000 ft AFE   | 8594.889  | 143532.2      | 22:12.3 | 1.99E+02 | 2.91E+01 | 3.37E+01 | 3.35E+01 | 3.36E+01  | 5.16E+01 | 1.70E+05 | 9.16E+21 | 3.71E-01  | 1.99E-01  | 2.71E+04 | 1.06E+04 | 1.01E+01 | 7.57E-01   | 7.57E-01   |
| 2029 Project    | Descend Ground              | 6908.95   | 40898.95      | 23:46.2 | 1.88E+02 | 2.87E+01 | 3.32E+01 | 3.30E+01 | 3.32E+01  | 3.48E+01 | 1.44E+05 | 7.80E+21 | 2.98E-01  | 1.75E-01  | 2.18E+04 | 8.55E+03 | 8.09E+00 | 6.32E-01   | 6.32E-01   |
| 2029 Project    | Taxi In                     | 5730.666  | 0             | 58:36.0 | 1.81E+02 | 2.80E+01 | 3.24E+01 | 3.22E+01 | 3.24E+01  | 2.32E+01 | 1.22E+05 | 6.65E+21 | 2.48E-01  | 1.60E-01  | 1.81E+04 | 7.09E+03 | 6.71E+00 | 5.43E-01   | 5.43E-01   |
| 2029 Project    | Full Flight                 | 82211.77  | 2933263       | 37:35.6 | 8.99E+02 | 1.42E+02 | 1.64E+02 | 1.63E+02 | 1.63E+02  | 1.52E+03 | 2.44E+06 | 5.23E+22 | 3.35E+00  | 1.75E+00  | 2.59E+05 | 1.02E+05 | 9.63E+01 | 7.79E+00   | 7.79E+00   |
| 2029 Project    | APU                         | 0         | 0             | 47:00.0 | 1.12E+01 | 7.28E-01 | 8.42E-01 | 8.37E-01 | 8.42E-01  | 1.42E+01 | N/A      | N/A      | 0.00E+00  | 0.00E+00  | 0.00E+00 | 0.00E+00 | 1.73E+00 | 1.54E+00   | 1.54E+00   |
|                 |                             |           |               |         |          |          |          |          |           |          |          |          |           |           |          |          |          |            |            |
|                 |                             | 5.04E+04  |               |         | 7.45E+02 | 1.28E+02 | 1.47E+02 | 1.46E+02 | 1.47E+02  | 7.85E+02 |          |          |           |           | 1.59E+05 |          | 6.07E+01 | 6.15E+00   | 6.15E+00   |

| Operation Group | Mode                        | Fuel (ST) | Distance (r D | uration | CO (ST)  | THC (ST) | TOG (ST) | VOC (ST) | NMHC (ST) | NOx (ST) | nvPM Mas | nvPM Num | PMSO (ST) | PMFO (ST) | CO2 (ST) | H2O (ST) | SOx (ST) | PM 2.5 (ST | PM 10 (ST) |
|-----------------|-----------------------------|-----------|---------------|---------|----------|----------|----------|----------|-----------|----------|----------|----------|-----------|-----------|----------|----------|----------|------------|------------|
| 2029 No Project | Startup                     | C         | 0             | 00:00.0 | 0.00E+00 | 2.04E+01 | 2.35E+01 | 2.34E+01 | 2.35E+01  | 0.00E+00 | N/A      | N/A      | 0.00E+00  | 0.00E+00  | 0.00E+00 | 0.00E+00 | 0.00E+00 | 0.00E+00   | 0.00E+00   |
| 2029 No Project | Taxi Out                    | 14396.98  | 0             | 00:54.0 | 4.55E+02 | 7.04E+01 | 8.14E+01 | 8.09E+01 | 8.13E+01  | 5.83E+01 | 3.07E+05 | 1.67E+22 | 6.22E-01  | 4.03E-01  | 4.54E+04 | 1.78E+04 | 1.69E+01 | 1.36E+00   | 1.36E+00   |
| 2029 No Project | Climb Ground                | 22070.99  | 51629.45      | 37:54.8 | 4.60E+02 | 9.14E+01 | 1.06E+02 | 1.05E+02 | 1.06E+02  | 3.04E+02 | 6.26E+05 | 1.90E+22 | 9.53E-01  | 4.68E-01  | 6.96E+04 | 2.73E+04 | 2.59E+01 | 2.11E+00   | 2.11E+00   |
| 2029 No Project | Climb Below 1000 ft AFE     | 25384.04  | 99967.02      | 59:14.2 | 4.66E+02 | 9.17E+01 | 1.06E+02 | 1.05E+02 | 1.06E+02  | 4.09E+02 | 7.67E+05 | 2.01E+22 | 1.10E+00  | 5.00E-01  | 8.01E+04 | 3.14E+04 | 2.97E+01 | 2.44E+00   | 2.44E+00   |
| 2029 No Project | Climb Below Mixing Height   | 33226.57  | 274965.9      | 57:23.1 | 4.77E+02 | 9.23E+01 | 1.07E+02 | 1.06E+02 | 1.07E+02  | 6.38E+02 | 1.06E+06 | 2.23E+22 | 1.44E+00  | 5.63E-01  | 1.05E+05 | 4.11E+04 | 3.89E+01 | 3.17E+00   | 3.17E+00   |
| 2029 No Project | Climb Below 10000 ft AFE    | 60313.35  | 1280388       | 08:39.0 | 5.33E+02 | 9.49E+01 | 1.10E+02 | 1.09E+02 | 1.10E+02  | 1.36E+03 | 2.02E+06 | 2.99E+22 | 2.43E+00  | 1.32E+00  | 1.90E+05 | 7.46E+04 | 7.06E+01 | 5.98E+00   | 5.98E+00   |
| 2029 No Project | Above 10000 ft AFE          | 53.41844  | 7425.85       | 01:38.5 | 3.92E-01 | 6.05E-03 | 6.35E-03 | 5.81E-03 | 5.96E-03  | 1.14E+00 | 2.31E+03 | 2.35E+19 | 1.92E-03  | 1.60E-03  | 1.69E+02 | 6.61E+01 | 6.26E-02 | 6.08E-03   | 6.08E-03   |
| 2029 No Project | Descend Below 10000 ft AFE  | 20983.64  | 1645449       | 33:24.0 | 3.38E+02 | 4.26E+01 | 4.91E+01 | 4.88E+01 | 4.91E+01  | 1.57E+02 | 4.05E+05 | 2.14E+22 | 8.88E-01  | 3.99E-01  | 6.62E+04 | 2.60E+04 | 2.46E+01 | 1.73E+00   | 1.73E+00   |
| 2029 No Project | Descend Below Mixing Height | 16336.81  | 593145.7      | 07:20.7 | 2.29E+02 | 3.04E+01 | 3.51E+01 | 3.49E+01 | 3.51E+01  | 1.30E+02 | 3.24E+05 | 1.72E+22 | 7.06E-01  | 2.98E-01  | 5.15E+04 | 2.02E+04 | 1.91E+01 | 1.36E+00   | 1.36E+00   |
| 2029 No Project | Descend Below 1000 ft AFE   | 8506.996  | 143532.2      | 16:42.3 | 1.97E+02 | 2.87E+01 | 3.32E+01 | 3.30E+01 | 3.31E+01  | 5.12E+01 | 1.68E+05 | 9.06E+21 | 3.68E-01  | 1.96E-01  | 2.68E+04 | 1.05E+04 | 9.96E+00 | 7.49E-01   | 7.49E-01   |
| 2029 No Project | Descend Ground              | 6821.056  | 40898.95      | 18:16.2 | 1.85E+02 | 2.83E+01 | 3.27E+01 | 3.25E+01 | 3.27E+01  | 3.45E+01 | 1.42E+05 | 7.70E+21 | 2.95E-01  | 1.73E-01  | 2.15E+04 | 8.44E+03 | 7.99E+00 | 6.24E-01   | 6.24E-01   |
| 2029 No Project | Taxi In                     | 5642.772  | . 0           | 53:06.0 | 1.78E+02 | 2.76E+01 | 3.19E+01 | 3.17E+01 | 3.19E+01  | 2.29E+01 | 1.20E+05 | 6.55E+21 | 2.44E-01  | 1.58E-01  | 1.78E+04 | 6.98E+03 | 6.61E+00 | 5.34E-01   | 5.34E-01   |
| 2029 No Project | Full Flight                 | 81350.41  | 2933263       | 43:41.6 | 8.72E+02 | 1.38E+02 | 1.59E+02 | 1.58E+02 | 1.59E+02  | 1.52E+03 | 2.43E+06 | 5.13E+22 | 3.32E+00  | 1.72E+00  | 2.57E+05 | 1.01E+05 | 9.53E+01 | 7.71E+00   | 7.71E+00   |
| 2029 No Project | APU                         | C         | 0             | 47:00.0 | 1.12E+01 | 7.28E-01 | 8.42E-01 | 8.37E-01 | 8.42E-01  | 1.42E+01 | N/A      | N/A      | 0.00E+00  | 0.00E+00  | 0.00E+00 | 0.00E+00 | 1.73E+00 | 1.54E+00   | 1.54E+00   |
|                 |                             |           |               |         |          |          |          |          |           |          |          |          |           |           |          |          |          |            |            |

1.57E+05

5.97E+01 6.07E+00 6.07E+00

7.17E+02 1.23E+02 1.43E+02 1.42E+02 1.43E+02 7.82E+02

4.96E+04

| AptLayout    | Mode                        | Formaldeh Methyl a | lc Benzene II | Acetaldehy | Naphthale | O-xylene If | Isopropylb | Ethylbenze | Styrene IRI | 1,3-butadio | Acrolein IR | Toluene IR | Phenol (ca | M & P-xyle | Propionald | Acetone IR | 2-methylna | Benzaldeh | N-heptane IRIS (ST) |
|--------------|-----------------------------|--------------------|---------------|------------|-----------|-------------|------------|------------|-------------|-------------|-------------|------------|------------|------------|------------|------------|------------|-----------|---------------------|
| 2025 Project | Taxi Out                    | 1.76E+00 2.58E-0   | 1 2.40E-01    | 6.11E-01   | 7.74E-02  | 2.37E-02    | 4.29E-04   | 2.49E-02   | 4.42E-02    | 2.41E-01    | 3.50E-01    | 9.18E-02   | 1.04E-01   | 4.03E-02   | 1.04E-01   | 5.28E-02   | 2.95E-02   | 6.72E-02  | 9.16E-03            |
| 2025 Project | Climb Ground                | 1.78E+00 2.60E-0   | 1 2.42E-01    | 6.16E-01   | 7.80E-02  | 2.39E-02    | 4.33E-04   | 2.51E-02   | 4.46E-02    | 2.43E-01    | 3.53E-01    | 9.26E-02   | 1.05E-01   | 4.07E-02   | 1.05E-01   | 5.32E-02   | 2.97E-02   | 6.78E-02  | 9.23E-03            |
| 2025 Project | Climb Below 1000 ft AFE     | 1.78E+00 2.61E-0   | 1 2.43E-01    | 6.18E-01   | 7.83E-02  | 2.40E-02    | 4.34E-04   | 2.52E-02   | 4.47E-02    | 2.44E-01    | 3.55E-01    | 9.29E-02   | 1.05E-01   | 4.08E-02   | 1.05E-01   | 5.34E-02   | 2.98E-02   | 6.80E-02  | 9.26E-03            |
| 2025 Project | Climb Below Mixing Height   | 1.80E+00 2.64E-0   | 1 2.45E-01    | 6.24E-01   | 7.90E-02  | 2.42E-02    | 4.38E-04   | 2.54E-02   | 4.51E-02    | 2.46E-01    | 3.58E-01    | 9.37E-02   | 1.06E-01   | 4.12E-02   | 1.06E-01   | 5.39E-02   | 3.01E-02   | 6.86E-02  | 9.35E-03            |
| 2025 Project | Descend Below Mixing Height | 7.26E-01 1.06E-0   | 1 9.91E-02    | 2.52E-01   | 3.19E-02  | 9.78E-03    | 1.77E-04   | 1.03E-02   | 1.82E-02    | 9.94E-02    | 1.44E-01    | 3.78E-02   | 4.28E-02   | 1.66E-02   | 4.29E-02   | 2.17E-02   | 1.21E-02   | 2.77E-02  | 3.77E-03            |
| 2025 Project | Descend Below 1000 ft AFE   | 6.97E-01 1.02E-0   | 1 9.51E-02    | 2.42E-01   | 3.06E-02  | 9.40E-03    | 1.70E-04   | 9.85E-03   | 1.75E-02    | 9.55E-02    | 1.39E-01    | 3.63E-02   | 4.11E-02   | 1.60E-02   | 4.11E-02   | 2.09E-02   | 1.17E-02   | 2.66E-02  | 3.62E-03            |
| 2025 Project | Descend Ground              | 6.85E-01 1.00E-0   | 1 9.35E-02    | 2.38E-01   | 3.01E-02  | 9.23E-03    | 1.67E-04   | 9.68E-03   | 1.72E-02    | 9.38E-02    | 1.36E-01    | 3.57E-02   | 4.04E-02   | 1.57E-02   | 4.04E-02   | 2.05E-02   | 1.15E-02   | 2.61E-02  | 3.56E-03            |
| 2025 Project | Taxi In                     | 6.63E-01 9.72E-0   | 2 9.05E-02    | 2.30E-01   | 2.91E-02  | 8.94E-03    | 1.62E-04   | 9.37E-03   | 1.66E-02    | 9.08E-02    | 1.32E-01    | 3.46E-02   | 3.91E-02   | 1.52E-02   | 3.92E-02   | 1.99E-02   | 1.11E-02   | 2.53E-02  | 3.45E-03            |
| 2025 Project | APU                         | 2.26E-02 3.32E-0   | 3 3.09E-03    | 7.86E-03   | 9.95E-04  | 3.05E-04    | 5.52E-06   | 3.20E-04   | 5.68E-04    | 3.10E-03    | 4.50E-03    | 1.18E-03   | 1.34E-03   | 5.19E-04   | 1.34E-03   | 6.79E-04   | 3.79E-04   | 8.64E-04  | 1.18E-04            |
|              |                             |                    |               |            |           |             |            |            |             |             |             |            |            |            |            |            |            |           |                     |
|              |                             | 2.55E+00 3.73E-0   | 1 3.47E-01    | 8.84E-01   | 1.12E-01  | 3.43E-02    | 6.21E-04   | 3.60E-02   | 6.39E-02    | 3.49E-01    | 5.07E-01    | 1.33E-01   | 1.50E-01   | 5.83E-02   | 1.50E-01   | 7.63E-02   | 4.26E-02   | 9.72E-02  | 1.32E-02            |

| Operation Group Mo | ode                       | Fuel (ST) | Distance (r D | uration | CO (ST)  | THC (ST) | TOG (ST) | VOC (ST) | NMHC (ST) | NOx (ST) | nvPM Mas | nvPM Num | PMSO (ST) | PMFO (ST) | CO2 (ST) | H2O (ST) | SOx (ST) | PM 2.5 (ST | PM 10 (ST) |
|--------------------|---------------------------|-----------|---------------|---------|----------|----------|----------|----------|-----------|----------|----------|----------|-----------|-----------|----------|----------|----------|------------|------------|
| Phase 1 Local Star | artup                     | 0         | 0             | 00:00.0 | 0.00E+00 | 3.37E+00 | 3.89E+00 | 3.87E+00 | 3.89E+00  | 0.00E+00 | N/A      | N/A      | 0.00E+00  | 0.00E+00  | 0.00E+00 | 0.00E+00 | 0.00E+00 | 0.00E+00   | 0.00E+00   |
| Phase 1 Local Tax  | xi Out                    | 2804.421  | 0             | 12:10.0 | 9.93E+01 | 1.24E+01 | 1.43E+01 | 1.42E+01 | 1.43E+01  | 1.26E+01 | 3.99E+04 | 2.74E+21 | 1.21E-01  | 7.08E-02  | 8.85E+03 | 3.47E+03 | 3.28E+00 | 2.36E-01   | 2.36E-01   |
| Phase 1 Local Clin | mb Ground                 | 4327.336  | 6435.38       | 15:36.4 | 1.00E+02 | 1.58E+01 | 1.83E+01 | 1.82E+01 | 1.83E+01  | 6.09E+01 | 7.30E+04 | 3.04E+21 | 1.87E-01  | 8.18E-02  | 1.37E+04 | 5.35E+03 | 5.07E+00 | 3.49E-01   | 3.49E-01   |
| Phase 1 Local Clin | mb Below 1000 ft AFE      | 5048.32   | 12349.39      | 17:05.5 | 1.00E+02 | 1.59E+01 | 1.84E+01 | 1.83E+01 | 1.84E+01  | 8.52E+01 | 8.72E+04 | 3.19E+21 | 2.18E-01  | 8.68E-02  | 1.59E+04 | 6.24E+03 | 5.91E+00 | 4.01E-01   | 4.01E-01   |
| Phase 1 Local Clin | mb Below Mixing Height    | 6726.312  | 32856.35      | 21:29.1 | 1.01E+02 | 1.60E+01 | 1.85E+01 | 1.84E+01 | 1.85E+01  | 1.33E+02 | 1.19E+05 | 3.53E+21 | 2.91E-01  | 9.64E-02  | 2.12E+04 | 8.32E+03 | 7.88E+00 | 5.18E-01   | 5.18E-01   |
| Phase 1 Local Clin | mb Below 10000 ft AFE     | 12227.48  | 137592.6      | 36:35.8 | 1.03E+02 | 1.64E+01 | 1.89E+01 | 1.88E+01 | 1.89E+01  | 2.89E+02 | 2.02E+05 | 4.70E+21 | 4.92E-01  | 2.50E-01  | 3.86E+04 | 1.51E+04 | 1.43E+01 | 9.64E-01   | 9.64E-01   |
| Phase 1 Local Abo  | ove 10000 ft AFE          | 0         | 0             | 00:00.0 | 0.00E+00 | 0.00E+00 | 0.00E+00 | 0.00E+00 | 0.00E+00  | 0.00E+00 | N/A      | N/A      | 0.00E+00  | 0.00E+00  | 0.00E+00 | 0.00E+00 | 0.00E+00 | 0.00E+00   | 0.00E+00   |
| Phase 1 Local Des  | scend Below 10000 ft AFE  | 3909.545  | 165138.9      | 05:14.8 | 6.97E+01 | 8.03E+00 | 9.28E+00 | 9.23E+00 | 9.28E+00  | 3.13E+01 | 8.68E+04 | 4.88E+21 | 1.66E-01  | 5.46E-02  | 1.23E+04 | 4.84E+03 | 4.58E+00 | 3.16E-01   | 3.16E-01   |
| Phase 1 Local Des  | scend Below Mixing Height | 2895.569  | 54650.84      | 44:33.9 | 4.43E+01 | 5.10E+00 | 5.89E+00 | 5.86E+00 | 5.89E+00  | 2.47E+01 | 6.23E+04 | 3.54E+21 | 1.25E-01  | 3.86E-02  | 9.14E+03 | 3.58E+03 | 3.39E+00 | 2.32E-01   | 2.32E-01   |
| Phase 1 Local Des  | scend Below 1000 ft AFE   | 1596.448  | 17731.49      | 33:15.8 | 4.06E+01 | 4.90E+00 | 5.66E+00 | 5.63E+00 | 5.66E+00  | 1.01E+01 | 2.51E+04 | 1.58E+21 | 6.90E-02  | 3.09E-02  | 5.04E+03 | 1.97E+03 | 1.87E+00 | 1.27E-01   | 1.27E-01   |
| Phase 1 Local Des  | scend Ground              | 1207.963  | 4202.37       | 29:30.0 | 3.92E+01 | 4.81E+00 | 5.56E+00 | 5.53E+00 | 5.56E+00  | 5.79E+00 | 1.96E+04 | 1.27E+21 | 5.22E-02  | 2.76E-02  | 3.81E+03 | 1.49E+03 | 1.41E+00 | 1.01E-01   | 1.01E-01   |
| Phase 1 Local Tax  | xi In                     | 1055.706  | 0             | 27:10.0 | 3.74E+01 | 4.66E+00 | 5.39E+00 | 5.36E+00 | 5.39E+00  | 4.73E+00 | 1.50E+04 | 1.03E+21 | 4.56E-02  | 2.67E-02  | 3.33E+03 | 1.31E+03 | 1.24E+00 | 8.88E-02   | 8.88E-02   |
| Phase 1 Local Full | ll Flight                 | 16137.02  | 302731.4      | 41:50.6 | 1.73E+02 | 2.44E+01 | 2.82E+01 | 2.80E+01 | 2.82E+01  | 3.20E+02 | 2.88E+05 | 9.58E+21 | 6.57E-01  | 3.05E-01  | 5.09E+04 | 2.00E+04 | 1.89E+01 | 1.28E+00   | 1.28E+00   |
| Phase 1 Local APL  | U                         | 0         | 0             | 10:00.0 | 2.31E+00 | 1.59E-01 | 1.84E-01 | 1.83E-01 | 1.84E-01  | 2.81E+00 | N/A      | N/A      | 0.00E+00  | 0.00E+00  | 0.00E+00 | 0.00E+00 | 3.45E-01 | 3.78E-01   | 3.78E-01   |
|                    |                           |           |               |         |          |          |          |          |           |          |          |          |           |           |          |          |          |            |            |
|                    |                           | 9.62E+03  |               |         | 1.48E+02 | 2.13E+01 | 2.46E+01 | 2.44E+01 | 2.46E+01  | 1.61E+02 |          |          |           |           | 3.03E+04 |          | 1.16E+01 | 1.13E+00   | 1.13E+00   |

| AptLayout    | Mode                        | Formaldeh | Methyl alc | Benzene IF | Acetaldeh | Naphthale | O-xylene II | Isopropylb | Ethylbenze | Styrene IRI | 1,3-butadi | Acrolein IR | Toluene IR I | Phenol (ca | M & P-xyle | Propionald | Acetone IR | 2-methyln: | Benzaldeh | N-heptane IRIS (ST) |
|--------------|-----------------------------|-----------|------------|------------|-----------|-----------|-------------|------------|------------|-------------|------------|-------------|--------------|------------|------------|------------|------------|------------|-----------|---------------------|
| 2029 Project | Taxi Out                    | 2.73E+00  | 4.00E-01   | 3.72E-01   | 9.47E-01  | 1.20E-01  | 3.68E-02    | 6.65E-04   | 3.86E-02   | 6.85E-02    | 3.74E-01   | 5.43E-01    | 1.42E-01     | 1.61E-01   | 6.25E-02   | 1.61E-01   | 8.18E-02   | 4.56E-02   | 1.04E-01  | 1.42E-02            |
| 2029 Project | Climb Ground                | 2.75E+00  | 4.03E-01   | 3.76E-01   | 9.55E-01  | 1.21E-01  | 3.71E-02    | 6.70E-04   | 3.89E-02   | 6.91E-02    | 3.77E-01   | 5.47E-01    | 1.43E-01     | 1.62E-01   | 6.30E-02   | 1.62E-01   | 8.25E-02   | 4.60E-02   | 1.05E-01  | 1.43E-02            |
| 2029 Project | Climb Below 1000 ft AFE     | 2.76E+00  | 4.05E-01   | 3.77E-01   | 9.58E-01  | 1.21E-01  | 3.72E-02    | 6.73E-04   | 3.90E-02   | 6.93E-02    | 3.78E-01   | 5.49E-01    | 1.44E-01     | 1.63E-01   | 6.33E-02   | 1.63E-01   | 8.28E-02   | 4.62E-02   | 1.05E-01  | 1.44E-02            |
| 2029 Project | Climb Below Mixing Height   | 2.79E+00  | 4.09E-01   | 3.81E-01   | 9.67E-01  | 1.22E-01  | 3.76E-02    | 6.79E-04   | 3.94E-02   | 7.00E-02    | 3.82E-01   | 5.54E-01    | 1.45E-01     | 1.64E-01   | 6.38E-02   | 1.65E-01   | 8.35E-02   | 4.66E-02   | 1.06E-01  | 1.45E-02            |
| 2029 Project | Descend Below Mixing Height | 1.13E+00  | 1.66E-01   | 1.54E-01   | 3.92E-01  | 4.97E-02  | 1.52E-02    | 2.76E-04   | 1.60E-02   | 2.84E-02    | 1.55E-01   | 2.25E-01    | 5.90E-02     | 6.67E-02   | 2.59E-02   | 6.68E-02   | 3.39E-02   | 1.89E-02   | 4.32E-02  | 5.88E-03            |
| 2029 Project | Descend Below 1000 ft AFE   | 1.08E+00  | 1.59E-01   | 1.48E-01   | 3.76E-01  | 4.76E-02  | 1.46E-02    | 2.64E-04   | 1.53E-02   | 2.72E-02    | 1.48E-01   | 2.16E-01    | 5.65E-02     | 6.39E-02   | 2.48E-02   | 6.40E-02   | 3.25E-02   | 1.81E-02   | 4.14E-02  | 5.63E-03            |
| 2029 Project | Descend Ground              | 1.06E+00  | 1.56E-01   | 1.45E-01   | 3.69E-01  | 4.68E-02  | 1.44E-02    | 2.59E-04   | 1.50E-02   | 2.67E-02    | 1.46E-01   | 2.12E-01    | 5.55E-02     | 6.28E-02   | 2.44E-02   | 6.28E-02   | 3.19E-02   | 1.78E-02   | 4.06E-02  | 5.53E-03            |
| 2029 Project | Taxi In                     | 1.03E+00  | 1.51E-01   | 1.41E-01   | 3.58E-01  | 4.53E-02  | 1.39E-02    | 2.51E-04   | 1.46E-02   | 2.59E-02    | 1.41E-01   | 2.05E-01    | 5.37E-02     | 6.08E-02   | 2.36E-02   | 6.09E-02   | 3.09E-02   | 1.72E-02   | 3.93E-02  | 5.36E-03            |
| 2029 Project | APU                         | 3.48E-02  | 5.10E-03   | 4.75E-03   | 1.21E-02  | 1.53E-03  | 4.69E-04    | 8.47E-06   | 4.91E-04   | 8.72E-04    | 4.76E-03   | 6.91E-03    | 1.81E-03     | 2.05E-03   | 7.96E-04   | 2.05E-03   | 1.04E-03   | 5.82E-04   | 1.33E-03  | 1.81E-04            |
|              |                             |           |            |            |           |           |             |            |            |             |            |             |              |            |            |            |            |            |           |                     |
|              |                             |           |            |            |           |           |             |            |            |             |            |             |              |            |            |            |            |            |           |                     |
|              |                             | 3.95E+00  | 5.80E-01   | 5.40E-01   | 1.37E+00  | 1.73E-01  | 5.33E-02    | 9.63E-04   | 5.59E-02   | 9.93E-02    | 5.42E-01   | 7.86E-01    | 2.06E-01     | 2.33E-01   | 9.05E-02   | 2.34E-01   | 1.18E-01   | 6.61E-02   | 1.51E-01  | 2.06E-02            |

| Operation Group | Mode                        | Fuel (ST) | Distance (r D | uration | CO (ST)  | THC (ST) | TOG (ST) | VOC (ST) | NMHC (ST) | NOx (ST) | nvPM Mas | nvPM Num | PMSO (ST) | PMFO (ST) | CO2 (ST) | H2O (ST) | SOx (ST) | PM 2.5 (ST | PM 10 (ST) |
|-----------------|-----------------------------|-----------|---------------|---------|----------|----------|----------|----------|-----------|----------|----------|----------|-----------|-----------|----------|----------|----------|------------|------------|
| Phase 2 Local   | Startup                     | 0         | 0             | 0.00:00 | 0.00E+00 | 5.39E+00 | 6.24E+00 | 6.20E+00 | 6.24E+00  | 0.00E+00 | N/A      | N/A      | 0.00E+00  | 0.00E+00  | 0.00E+00 | 0.00E+00 | 0.00E+00 | 0.00E+00   | 0.00E+00   |
| Phase 2 Local   | Taxi Out                    | 4453.246  | 0             | 11:55.0 | 1.54E+02 | 1.92E+01 | 2.22E+01 | 2.20E+01 | 2.22E+01  | 1.97E+01 | 6.34E+04 | 4.23E+21 | 1.92E-01  | 1.10E-01  | 1.41E+04 | 5.51E+03 | 5.22E+00 | 3.72E-01   | 3.72E-01   |
| Phase 2 Local   | Climb Ground                | 6870.693  | 10021.83      | 15:16.0 | 1.55E+02 | 2.47E+01 | 2.86E+01 | 2.84E+01 | 2.86E+01  | 9.58E+01 | 1.16E+05 | 4.70E+21 | 2.97E-01  | 1.27E-01  | 2.17E+04 | 8.50E+03 | 8.05E+00 | 5.52E-01   | 5.52E-01   |
| Phase 2 Local   | Climb Below 1000 ft AFE     | 7896.915  | 18606.39      | 16:36.0 | 1.55E+02 | 2.48E+01 | 2.87E+01 | 2.85E+01 | 2.87E+01  | 1.30E+02 | 1.38E+05 | 4.92E+21 | 3.41E-01  | 1.35E-01  | 2.49E+04 | 9.77E+03 | 9.25E+00 | 6.29E-01   | 6.29E-01   |
| Phase 2 Local   | Climb Below Mixing Height   | 10695.01  | 51295.92      | 21:00.2 | 1.57E+02 | 2.50E+01 | 2.89E+01 | 2.87E+01 | 2.89E+01  | 2.11E+02 | 1.89E+05 | 5.44E+21 | 4.62E-01  | 1.51E-01  | 3.37E+04 | 1.32E+04 | 1.25E+01 | 8.22E-01   | 8.22E-01   |
| Phase 2 Local   | Climb Below 10000 ft AFE    | 19363.26  | 214030.8      | 35:50.6 | 1.60E+02 | 2.56E+01 | 2.96E+01 | 2.94E+01 | 2.96E+01  | 4.56E+02 | 3.20E+05 | 7.19E+21 | 7.79E-01  | 3.94E-01  | 6.11E+04 | 2.40E+04 | 2.27E+01 | 1.53E+00   | 1.53E+00   |
| Phase 2 Local   | Above 10000 ft AFE          | 0         | 0             | 0.00:00 | 0.00E+00 | 0.00E+00 | 0.00E+00 | 0.00E+00 | 0.00E+00  | 0.00E+00 | N/A      | N/A      | 0.00E+00  | 0.00E+00  | 0.00E+00 | 0.00E+00 | 0.00E+00 | 0.00E+00   | 0.00E+00   |
| Phase 2 Local   | Descend Below 10000 ft AFE  | 6322.719  | 261180.8      | 05:14.8 | 1.08E+02 | 1.24E+01 | 1.44E+01 | 1.43E+01 | 1.44E+01  | 5.04E+01 | 1.55E+05 | 8.54E+21 | 2.68E-01  | 8.66E-02  | 1.99E+04 | 7.82E+03 | 7.41E+00 | 5.26E-01   | 5.26E-01   |
| Phase 2 Local   | Descend Below Mixing Height | 4678.157  | 86621.97      | 44:33.9 | 6.90E+01 | 7.94E+00 | 9.18E+00 | 9.14E+00 | 9.18E+00  | 3.96E+01 | 1.10E+05 | 6.13E+21 | 2.02E-01  | 6.12E-02  | 1.48E+04 | 5.79E+03 | 5.48E+00 | 3.85E-01   | 3.85E-01   |
| Phase 2 Local   | Descend Below 1000 ft AFE   | 2523.878  | 27415.63      | 33:15.8 | 6.31E+01 | 7.61E+00 | 8.80E+00 | 8.76E+00 | 8.80E+00  | 1.57E+01 | 4.11E+04 | 2.52E+21 | 1.09E-01  | 4.83E-02  | 7.96E+03 | 3.12E+03 | 2.96E+00 | 2.03E-01   | 2.03E-01   |
| Phase 2 Local   | Descend Ground              | 1935.11   | 6804.08       | 29:30.0 | 6.10E+01 | 7.48E+00 | 8.64E+00 | 8.60E+00 | 8.64E+00  | 9.20E+00 | 3.23E+04 | 2.03E+21 | 8.36E-02  | 4.30E-02  | 6.11E+03 | 2.39E+03 | 2.27E+00 | 1.62E-01   | 1.62E-01   |
| Phase 2 Local   | Taxi In                     | 1682.223  | 0             | 27:10.0 | 5.82E+01 | 7.24E+00 | 8.37E+00 | 8.33E+00 | 8.37E+00  | 7.45E+00 | 2.39E+04 | 1.60E+21 | 7.27E-02  | 4.14E-02  | 5.31E+03 | 2.08E+03 | 1.97E+00 | 1.41E-01   | 1.41E-01   |
| Phase 2 Local   | Full Flight                 | 25685.98  | 475211.7      | 41:05.4 | 2.69E+02 | 3.80E+01 | 4.39E+01 | 4.37E+01 | 4.39E+01  | 5.07E+02 | 4.75E+05 | 1.57E+22 | 1.05E+00  | 4.80E-01  | 8.10E+04 | 3.18E+04 | 3.01E+01 | 2.05E+00   | 2.05E+00   |
| Phase 2 Local   | APU                         | 0         | 0             | 10:00.0 | 3.65E+00 | 2.44E-01 | 2.82E-01 | 2.81E-01 | 2.82E-01  | 4.46E+00 | N/A      | N/A      | 0.00E+00  | 0.00E+00  | 0.00E+00 | 0.00E+00 | 5.53E-01 | 6.17E-01   | 6.17E-01   |
|                 |                             |           |               |         |          |          |          |          |           |          |          |          |           |           |          |          |          |            |            |

Operational Employee Vehicle Emissions

|           |        |   |      |      |     |       |       |      | Operationa | al Employe | e venicie En                 | nissions |      |        |      |      |      |       |      |                                     |      |      |       |      |      |      |       |      |       |           |
|-----------|--------|---|------|------|-----|-------|-------|------|------------|------------|------------------------------|----------|------|--------|------|------|------|-------|------|-------------------------------------|------|------|-------|------|------|------|-------|------|-------|-----------|
|           | Daily  | Emission Factor (g/mile) Daily Emissions (pounds/day) |      |      |     |       |       |      |            |            | Annual Emissions (tons/year) |          |      |        |      |      |      |       |      | Annual Emissions (metric tons/year) | Fuel |      |       |      |      |      |       |      |       |           |
| Condition | Miles  | ROG   | co   | NOX  | CO2 | CH4   | N2O   | PM10 | PM2.5      | SO2        | ROG                          | CO       | NOX  | CO2    | CH4  | N2O  | PM10 | PM2.5 | SO2  | ROG                                 | CO   | NOX  | CO2   | CH4  | N2O  | PM10 | PM2.5 | SO2  | CO2e  | (gallons) |
| Phase 1   | 35,402 | 0.01  | 0.78 | 0.07 | 300 | 0.003 | 0.006 | 0.02 | 0.01       | 0.003      | 0.96                         | 60.8     | 5.43 | 23,428 | 0.22 | 0.50 | 1.82 | 0.74  | 0.23 | 0.18                                | 11.1 | 0.99 | 4,276 | 0.04 | 0.09 | 0.33 | 0.13  | 0.04 | 3,902 | 437,888   |
| Phase 2   | 35,540 | 0.01  | 0.63 | 0.05 | 278 | 0.002 | 0.005 | 0.02 | 0.01       | 0.003      | 0.68                         | 49.6     | 3.80 | 21.764 | 0.16 | 0.43 | 1.77 | 0.69  | 0.21 | 0.12                                | 9.05 | 0.69 | 3.972 | 0.03 | 0.08 | 0.32 | 0.13  | 0.04 | 3.623 | 406.608   |

Operational Truck Emissions

|           | Operational Track Emissions |   |      |      |     |       |       |      |       |                              |      |      |      |        |      |      |      |                                     |      |      |     |      |       |      |      |      |       |      |       |           |
|-----------|-----------------------------|---|------|------|-----|-------|-------|------|-------|------------------------------|------|------|------|--------|------|------|------|-------------------------------------|------|------|-----|------|-------|------|------|------|-------|------|-------|-----------|
|           | Daily                       | Emission Factor (g/mile) Daily Emissions (pounds/day) |      |      |     |       |       |      |       | Annual Emissions (tons/year) |      |      |      |        |      |      |      | Annual Emissions (metric tons/year) | Fuel |      |     |      |       |      |      |      |       |      |       |           |
| Condition | Miles                       | ROG   | CO   | NOX  | CO2 | CH4   | N2O   | PM10 | PM2.5 | SO2                          | ROG  | CO   | NOX  | CO2    | CH4  | N2O  | PM10 | PM2.5                               | SO2  | ROG  | co  | NOX  | CO2   | CH4  | N2O  | PM10 | PM2.5 | SO2  | CO2e  | (gallons) |
| Phase 1   | 9,889                       | 0.04  | 1.32 | 0.11 | 421 | 0.008 | 0.009 | 0.02 | 0.01  | 0.004                        | 0.97 | 29   | 2.4  | 9,171  | 0.18 | 0.20 | 0.47 | 0.19                                | 0.09 | 0.18 | 5.3 | 0.45 | 1,674 | 0.03 | 0.04 | 0.09 | 0.04  | 0.02 | 1,528 | 150,556   |
| Phase 2   | 14.623                      | 0.01  | 0.79 | 0.06 | 385 | 0.003 | 0.006 | 0.02 | 0.01  | 0.004                        | 0.37 | 25.5 | 1.97 | 12.414 | 0.09 | 0.20 | 0.66 | 0.26                                | 0.12 | 0.07 | 4.7 | 0.36 | 2.266 | 0.02 | 0.04 | 0.12 | 0.05  | 0.02 | 2.064 | 203.390   |

| Phase 1       | EF (g/hp-hr) HP | <b>Annual Emissions (tons)</b> | Daily Emissions (lbs) |                   |          |
|---------------|-----------------|--------------------------------|-----------------------|-------------------|----------|
| NOx           | 0.50 2,682      | 0.37                           | 5.91                  | 50 hours per year | 2,000 kw |
| CO            | 2.60 2,682      | 1.92                           | 30.7                  | 2 hours per day   | 2,682 hp |
| SOx           | 0.37 2,682      | 0.27                           | 4.34                  | 5 Units           |          |
| PM10/PM2.5    | 0.03 2,682      | 0.02                           | 0.35                  |                   |          |
| CO2           | 526 2,682       | 389                            | 6,222                 | 353 metric tons   |          |
| TOC (ROG)     | 0.19 2,682      | 2 0.14                         | 2.25                  | 34,759 gallons    |          |
|               |                 |                                |                       |                   |          |
| Phase 2       | EF (g/hp-hr) HP | Annual Emissions (tons)        | Daily Emissions (lbs) |                   |          |
| NOx           | 0.50 2,682      | 0.15                           | 5.91                  | 50 hours per year | 2,000 kw |
| CO            | 2.60 2,682      | 2. 0.77                        | 30.7                  | 2 hours per day   | 2,682 hp |
| SOx           | 0.37 2,682      | 0.11                           | 4.34                  | 2 Units           |          |
| PM10/PM2.5    | 0.03 2,682      | 0.01                           | 0.35                  |                   |          |
| CO2           | 526 2,682       | 156                            | 6,222                 | 141 metric tons   |          |
| TOC (ROG)     | 0.19 2,682      | 0.06                           | 2.25                  | 13,904 gallons    |          |
| Phase 1 and 2 | EF (g/hp-hr) HP | Annual Emissions (tons)        | Daily Emissions (lbs) |                   |          |
| NOx           | 0.50 2,682      | • •                            |                       | 50 hours per year | 2,000 kw |
| СО            | 2.60 2,682      | 2.69                           | 30.7                  | 2 hours per day   | 2,682 hp |
| SOx           | 0.37 2,682      | 0.38                           | 4.34                  | 7 Units           |          |
| PM10/PM2.5    | 0.03 2,682      | 0.03                           | 0.35                  |                   |          |
| CO2           | 526 2,682       | 544                            | 6,222                 | 494 metric tons   |          |
| TOC (ROG)     | 0.19 2,682      | 0.20                           | 2.25                  | 48,662 gallons    |          |

Source:

http://www.ourair.org/dice/emission-factors-2/

|                    | EF (lb/hp-hr) | EF (g/hp-hr) |
|--------------------|---------------|--------------|
| NOx (Uncontrolled) | 0.024         | 10.9         |
| NOx (Controlled)   | 0.013         | 5.90         |
| CO                 | 0.0055        | 2.49         |
| SOx                | 0.000809      | 0.37         |
| PM10/PM2.5         | 0.0007        | 0.32         |
| CO2                | 1.16          | 526          |
| TOC (ROG)          | 0.000705      | 0.32         |

Source: USEPA AP-42 Section 3.4

#### Attachment C

# Health Risk Assessment Methodology and Assumptions

A health risk assessment (HRA) is accomplished in four steps: 1) hazards identification, 2) exposure assessment, 3) toxicity assessment, and 4) risk characterization. These steps cover the estimation of air emissions, the estimation of the air concentrations resulting from a dispersion analysis, the incorporation of the toxicity of the pollutants emitted, and the characterization of the risk based on exposure parameters such as breathing rate, age adjustment factors, and exposure duration; each depending on receptor type (i.e., residence, school, daycare centers, hospitals, senior care facilities, recreational areas, adult, infant, child, including onsite workers within the passenger terminal areas).

This HRA was conducted in accordance with technical guidelines developed by federal, state, and regional agencies, including United States Environmental Protection Agency (USEPA) *Guideline on Air Quality Models*<sup>1</sup>, California Office of Environmental Health Hazard Assessment (OEHHA) *Air Toxics Hot Spots Program Guidance Manual for Preparation of Health Risk Assessments*<sup>2</sup>, the South Coast Air Quality Management District (SCAQMD) *AB 2588 and Rule 1402 Supplemental Guidelines for Preparing Risk Assessments for the Air Toxics "Hot Spots" Information and Assessment Act,* and SCAQMD's *Risk Assessment Procedures for Rule 1401, 1401.1 and 212.* This HRA addresses the emissions from construction activities (nonroad equipment at the project site and off-site truck travel along nearby roadways) with a specific focus is on diesel particulate matter (DPM) emissions. This HRA also addresses air toxic emissions from aircraft operations.

An HRA should not be interpreted as the expected rates of cancer or other potential human health effects, but rather as estimates of potential risk or likelihood of adverse effects based on current knowledge, under several highly conservative assumptions and the best assessment tools currently available.

<sup>-</sup>

United States Environmental Protection Agency, Guideline on Air Quality Models (Revised), 40 Code of Federal Regulations, Part 51, Appendix W, November 2005.

Office of Environmental Health Hazard Assessment, Air Toxics Hot Spots Program Guidance Manual for Preparation of Health Risk Assessments, March 6, 2015, http://oehha.ca.gov/air/hot/spots/hotspots2015.html

South Coast Air Quality Management District, AB 2588 and Rule 1402 Supplemental Guidelines for Preparing Risk Assessments for the Air Toxics "Hot Spots" Information and Assessment Act, July 2018, <a href="http://www.aqmd.gov/docs/default-source/planning/risk-assessment/ab2588supplementalguidelines.pdf">http://www.aqmd.gov/docs/default-source/planning/risk-assessment/ab2588supplementalguidelines.pdf</a>

South Coast Air Quality Management District, *Risk Assessment Procedures for Rule 1401, 1401.1 and 212*, September 1, 2017, <a href="http://www.aqmd.gov/docs/default-source/permitting/rule-1401-risk-assessment/riskassessproc-v8-1.pdf?sfvrsn=12">http://www.aqmd.gov/docs/default-source/permitting/rule-1401-risk-assessment/riskassessproc-v8-1.pdf?sfvrsn=12</a>.

#### TERMS AND DEFINITIONS

As the practice of conducting an HRA is particularly complex and involves concepts that are not altogether familiar to most people, several terms and definitions are provided that are considered essential to the understanding of the approach, methodology and results:

Acute effect – a health effect (non-cancer) produced within a short period of time (few minutes to several days) following an exposure to toxic air contaminants (TAC).

Cancer risk – the probability of an individual contracting cancer from a lifetime (i.e., 70 year) exposure to TAC such as DPM in the ambient air based on an exposure duration of 30 years.

Chronic effect – a health effect (non-cancer) produced from a continuous exposure occurring over an extended period of time (weeks, months, years).

Hazard Index (HI) – the unitless ratio of an exposure level over the acceptable reference dose. The HI can be applied to multiple compounds in an additive manner.

Hazard Quotient (HQ) – the unitless ratio of an exposure level over the acceptable reference dose. The HQ is applied to individual compounds.

Toxic Air Contaminants — any air pollutant that can cause short-term (acute) and/or long-term (chronic or carcinogenic, i.e., cancer causing) adverse human health effects (i.e., injury or illness). The current California list of TAC identify approximately 200 compounds, including particulate emissions from diesel-fueled engines.

Human Health Effects - comprise disorders such as eye watering, respiratory or heart ailments, and other (i.e., non-cancer) related diseases.

Health Risk Assessment – an analysis designed to predict the generation and dispersion of TAC in the outdoor environment, evaluate the potential for exposure of human populations, and to assess and quantify both the individual and population-wide health risks associated with those levels of exposure.

*Incremental* – under CEQA, the net difference (or change) in conditions or impacts when comparing the baseline to future year project conditions.

Maximum exposed individual (MEI) – an individual assumed to be located at the point where the highest concentrations of TAC, and therefore, health risks are predicted to occur.

*Non-cancer risks* – health risks such as eye watering, respiratory or heart ailments, and other non-cancer related diseases.

*Receptors* – the locations where potential health impacts or risks are predicted (i.e., schools, residences, and recreational sites).

#### LIMITATIONS AND UNCERTAINTIES

There are several important limitations and uncertainties commonly associated with a HRA due to the wide variability of human exposures to TAC, the extended timeframes over which the exposures are evaluated, and the inability to verify the results. Limitations and uncertainties associated with a HRA include: (a.) lack of reliable monitoring data; (b.) extrapolation of toxicity data in animals to humans; (c.) estimation errors in calculating TAC emissions; (d.) concentration prediction errors with dispersion models; and (e.) the variability in lifestyles, fitness and other confounding factors of the human population. This HRA was performed in accordance with USEPA, OEHHA, and SCAQMD guidance and requirements, notwithstanding the following uncertainties:

- There are uncertainties associated with the estimation of emissions from project activities.
   Where project-specific data, such as emission factors, are not available, default assumptions in emission models were used.
- The limitations of the air dispersion model provide a source of uncertainty in the estimation of exposure concentrations. According to USEPA, errors due to the limitation of the algorithms implemented in the air dispersion model in the highest estimated concentrations of +/- 10 percent to 40 percent are typical.<sup>5</sup>
- The source parameters used to model emission sources add uncertainty. For all emission sources, the source parameters used source-specific, recommended as defaults, or expected to produce more conservative results. Discrepancies might exist in actual emissions characteristics of an emission source and its representation in the dispersion model.
- The exposure duration estimates do not consider that people do not usually reside at the same location for 30 years and that other exposures (i.e., school children) are also of much shorter durations than was assumed in this HRA. This exposure duration is a highly conservative assumption since most people do not remain at home all day and on average residents change residences every 11 to 12 years. In addition, this assumption adopts that residents are experiencing outdoor concentrations for the entire exposure period. A school child exposure

.

United States Environmental Protection Agency, Guideline on Air Quality Models (Revised), 40 Code of Federal Regulations, Part 51, Appendix W, November 2005.

duration is between ages 2 and 16 years old, which again is conservative because the elementary, middle, and high school are not often located at the same location.

- For the risk and hazards calculations as well as the cumulative health impact, numerous assumptions must be made to estimate human exposure to pollutants. These assumptions include parameters such as breathing rates, exposure time and frequency, exposure duration, and human activity patterns. While a mean value derived from scientifically defensible studies is the best estimate of central tendency, most of the exposure variables used in this HRA are highend estimates. The combination of several high-end estimates used as exposure parameters may substantially overestimate pollutant intake. The excess lifetime cancer risks calculated in this HRA are therefore likely to be higher than may be required to be protective of public health.
- The OEHHA cancer potency factor for DPM was used to estimate cancer risks associated with exposure to DPM emissions from construction activities. However, the cancer potency factor derived by OEHHA for DPM is highly uncertain in both the estimation of response and dose. In the past, due to inadequate animal test data and epidemiology data on diesel exhaust, the International Agency for Research on Cancer (IARC), a branch of the World Health Organization, had classified DPM as Probably Carcinogenic to Humans (Group 2); the USEPA had also concluded that the existing data did not provide an adequate basis for quantitative risk assessment. However, based on two recent scientific studies, IARC recently re-classified DPM as Carcinogenic to Humans to Group 1, which means that the agency has determined that there is "sufficient evidence of carcinogenicity" of a substance in humans and represents the strongest weight-of-evidence rating in IARC carcinogen classification scheme. This determination by the IARC may provide additional impetus for the USEPA to identify a quantitative dose-response relationship between exposure to DPM and cancer.

In summary, the estimated health impacts are based primarily on a series of conservative assumptions related to predicted environmental concentrations, exposure, and chemical toxicity. The use of conservative assumptions tends to produce upper-bound estimates of risk. The USEPA notes that the conservative assumptions used in a HRA are intended to assure that the estimated risks do not

United States Environmental Protection Agency, Health Assessment Document for Diesel Engine Exhaust, May 2002, https://cfpub.epa.gov/si/si public record report.cfm?dirEntryId=29060

Attfield MD, Schleiff PL, Lubin JH, Blair A, Stewart PA, Vermeulen R, Coble JB, Silverman DT, *The Diesel Exhaust in Miners Study: A Nested Case-Control Study of Lung Cancer and Diesel Exhaust*, June 2012, <a href="https://www.ncbi.nlm.nih.gov/pmc/articles/PMC3369553/">https://www.ncbi.nlm.nih.gov/pmc/articles/PMC3369553/</a>

International Agency for Research on Cancer, Diesel Engine Exhaust Carcinogenic, June 2012, https://www.iarc.fr/en/media-centre/pr/2012/pdfs/pr213 E.pdf

underestimate the actual risks posed by a site and that the estimated risks do not necessarily represent actual risks experienced by populations at or near a site. <sup>9</sup>

#### HAZARDS IDENTIFICATION

Diesel exhaust is a complex mixture of numerous individual gaseous and particulate compounds emitted from diesel-fueled combustion engines. Diesel particulate matter is formed primarily through the incomplete combustion of diesel fuel. DPM is removed from the atmosphere through physical processes including atmospheric fall-out and washout by rain. Humans can be exposed to airborne DPM by deposition on water, soil, and vegetation, although the main pathway of exposure is inhalation. Cal/EPA has concluded that potential cancer risk from inhalation exposure to whole diesel exhaust outweigh the multi-pathway cancer risk from the speciated components.

In August 1998, the CARB identified DPM as an air toxic. CARB developed the *Risk Reduction Plan to Reduce Particulate Matter Emissions from Diesel- Fueled Engines and Vehicles* and *Risk Management Guidance for the Permitting of New Stationary Diesel-Fueled Engines* and approved these documents on September 28, 2000. The documents represent proposals to reduce DPM emissions, with the goal of reducing emissions and the associated health risk by requiring the use of state-of-the-art catalyzed DPM filters and ultra-low-sulfur diesel fuel.

In 2001, CARB assessed the state-wide health risks from exposure to diesel exhaust and to other toxic air contaminants. It is difficult to distinguish the health risks of diesel emissions from those of other air toxics, since diesel exhaust contains approximately 40 different air toxics. The CARB study detected diesel exhaust by using ambient air carbon soot measurements as a surrogate for diesel emissions. The study reported that the state-wide cancer risk from exposure to diesel exhaust was about 540 per million population as compared to a total risk for exposure to all ambient air toxics of 760 per million. This estimate, which accounts for about 70 percent of the total risk from TAC, included both urban and rural areas in the state. The estimate can also be considered an average worst-case for the state, since it assumes constant exposure to outdoor concentrations of diesel exhaust and does not account for expected lower concentrations indoors, where most of time is spent. DPM is estimated to increase statewide cancer risk by 520 cancers per million residents exposed over a lifetime. <sup>12</sup>

C-5

9

United States Environmental Protection Agency, *Risk Assessment Guidance for Superfund Human Health Risk Assessment*, December 1989, https://www.epa.gov/sites/production/files/2015-09/documents/rags a.pdf

California Air Resources Board, *Risk Reduction Plan to Reduce Particulate Matter Emissions from Diesel-Fueled Engines and Vehicles*, October 2000, <a href="http://www.arb.ca.gov/diesel/documents/rrpfinal.pdf">http://www.arb.ca.gov/diesel/documents/rrpfinal.pdf</a>

California Air Resources Board, *Risk Management Guidance for the Permitting of New Stationary Diesel-Fueled Engines,* October 2000.

California Air Resources Board, Summary: Diesel Particulate Matter Health Impacts, April 12, 2016, https://www.arb.ca.gov/research/diesel/diesel-health\_summ.htm

Exposure to DPM results in a greater incidence of chronic non-cancer health effects, such as cough, labored breathing, chest tightness, wheezing, and bronchitis. Individuals particularly vulnerable to DPM are children, whose lung tissue is still developing, the elderly and people with illnesses who may have other serious health problems that can be aggravated by exposure to DPM. In general, children are more vulnerable than adults to air pollutants because they have higher inhalation rates, narrower airways, and less mature immune systems. In addition, children with allergies may have an enhanced allergic response when exposed to diesel exhaust.

The FAA's Aviation Emissions and Air Quality Handbook, Chapter 6,<sup>13</sup> lists potential HAP included in the aircraft emissions inventory. Formaldehyde is emitted in the greatest amount, followed by acetaldehyde, acrolein, benzene, methyl alcohol, and 1,3-butadiene.

## **EXPOSURE PARAMETERS**

Exposure to airborne chemicals occurs through inhalation and subsequent absorption into the body, potentially resulting in adverse health effects depending on toxicological properties of the chemical and other exposure parameters. This HRA was conducted in accordance with technical guidelines developed by federal, state, and regional agencies, including U.S. Environmental Protection Agency (USEPA), California Environmental Protection Agency (CalEPA), California Office of Environmental Health Hazard Assessment (OEHHA) *Air Toxics Hot Spots Program Guidance Manual for Preparation of Health Risk Assessments*<sup>14</sup>, the SCAQMD *AB 2588 and Rule 1402 Supplemental Guidelines for Preparing Risk Assessments for the Air Toxics "Hot Spots" Information and Assessment Act*, and SCAQMD's *Risk Assessment Procedures for Rule 1401, 1401.1 and 212.* 

OEHHA's revisions to its *Guidance Manual* were primarily designed to ensure that the greater sensitivity of children to cancer and other health risks is reflected in HRAs. For example, OEHHA now recommends that risks be analyzed separately for multiple age groups, focusing especially on young children and teenagers, rather than the past practice of analyzing risks to the general population, without distinction by age. OEHHA also now recommends that statistical "age sensitivity factors" be incorporated into a HRA, and that children's relatively high breathing rates be accounted for. On the other hand, the

Federal Aviation Administration, Aviation Emissions and Air Quality Handbook, January 2015, <u>Aviation Emissions and Air Quality Handbook</u> (faa.gov)

Office of Environmental Health Hazard Assessment, Air Toxics Hot Spots Program Guidance Manual for Preparation of Health Risk Assessments, March 6, 2015, http://oehha.ca.gov/air/hot/spots/hotspots2015.html

South Coast Air Quality Management District, AB 2588 and Rule 1402 Supplemental Guidelines for Preparing Risk Assessments for the Air Toxics "Hot Spots" Information and Assessment Act, September 2018, <a href="http://www.aqmd.gov/docs/default-source/planning/risk-assessment/ab2588supplementalguidelines.pdf">http://www.aqmd.gov/docs/default-source/planning/risk-assessment/ab2588supplementalguidelines.pdf</a>

South Coast Air Quality Management District, *Risk Assessment Procedures for Rule 1401, 1401.1 and 212*, September 1, 2017, <a href="http://www.aqmd.gov/docs/default-source/permitting/rule-1401-risk-assessment/riskassessproc-v8-1.pdf?sfvrsn=12">http://www.aqmd.gov/docs/default-source/permitting/rule-1401-risk-assessment/riskassessproc-v8-1.pdf?sfvrsn=12</a>

Guidance Manual revisions also include some changes that would reduce calculated health risks. For example, under the former guidance, OEHHA recommended that residential cancer risks be assessed by assuming 70 years of exposure at a residential receptor; under the Guidance Manual, this assumption is lessened to 30 years. This is based on studies showing that 30 years is a reasonable estimate of the 90th to 95<sup>th</sup> percentile of residency duration in the population. Therefore, the health risk assessment provides that a receptor's exposure to a project's emissions for up to 30 years and that the cancer rick is then determined based on a 30-year lifetime for that receptor.

Scientific data have shown that young animals are more sensitive than adult animals to exposure to many carcinogens. Therefore, OEHHA developed age sensitivity factors (ASF) to consider the increased sensitivity to carcinogens during early-in-life exposures. OEHHA recommends that cancer risks be weighted by a factor of 10 for exposures that occur from the third trimester of pregnancy to 2 years of age, by a factor of 3 for exposures from 2 years through 16 years of age, and by a factor of 1 for exposures from 16 years through 30 years of age.

OEHHA and SCAQMD have developed exposure factors (e.g., daily breathing rates) for four age groups including the third trimester to birth, birth to 2 years, 2 to 16 years, and 16 to 30 years. These age bins allow for more refined exposure information to be used when estimating exposure and the potential for developing cancer over a lifetime. This means that exposure variates are needed for the third trimester, ages zero to less than two, ages two to than 16, and ages 16 to 30. Residential receptors utilize the 95th percentile breathing rate values. For residential exposures, the high-end daily breathing rates (e.g., 95th percentile) for children from the third trimester through age 2, and 80<sup>th</sup> percentile daily breathing rates for all other ages are recommended. The age-specific breathing rates for the four age groups are 361 liters per kilogram-day for third trimester, 1,060 liters per kilogram-day for ages less than 2 years, 572 liters per kilogram-day for ages 2 to 16 years, and 261 liters per kilogram-day for ages 16 to 30 years. A school child (age 2 to 9 years) breathing rate is 631 liters per kilogram-day and an off-site and onsite worker breathing rate is 230 liters per kilogram-day. 17 18

Based on OEHHA recommendations, the cancer risk to residential receptors assumes exposure occurs 24 hours per day for 350 days per year while accounting for a percentage of time at home. OEHHA evaluated information from activity pattern databases to estimate the fraction of time at home (FAH) during the day.

Office of Environmental Health Hazard Assessment, Air Toxics Hot Spots Program Guidance Manual for Preparation of Health Risk Assessments, March 6, 2015, http://oehha.ca.gov/air/hot\_spots/hotspots2015.html.

South Coast Air Quality Management District, Risk Assessment Procedures for Rule 1401, 1401.1 and 212, September 1, 2017, http://www.aqmd.gov/docs/default-source/permitting/rule-1401-risk-assessment/riskassessproc-v8-1.pdf?sfvrsn=12.

This information is used to adjust cancer risk from a project's emissions, assuming that exposure to the project's emissions is not occurring away from home. A FAH factor of 1.0 applies for the offsite workers since the offsite worker is assumed to be present for a typical eight-hour workday compared to the 8-hour construction schedule. In general, the FAH factors are age-specific and are 0.85 for ages less than 2 years, 0.72 for ages 2 to 16 years, and 0.73 for ages 16 to 30 years. However, SCAQMD recommends the FAH is assumed to be 1 for ages third trimester to age 16. As a conservative assumption, children are assumed to attend a daycare or school near their home and no discount should be taken for time spent outside of the area affected by the project's emissions. <sup>19 20</sup>

Based on OEHHA recommendations, for children at school sites, exposure is assumed to occur 10 hours per day for 180 days (or 36 weeks) per year. Cancer risk estimates for children at school sites are calculated based on nine-year exposure duration. School sites also include teachers and other adult staff which are treated as off-site workers. For occupational receptors, SCAQMD guidance suggests that the exposure be based on 8 hours per day, 5 days per week, 250 working days per year, and a 25-year working lifetime. This is a conservative assumption since most people do not remain at the same job for 25 years. For worker exposures, it is assumed that the working age begins at 16 years, and that exposures to project emissions occur during the work shift which is typically up to eight hours per day during workdays. Given the exposure durations of less than 24 hours, sensitive recreational receptors were evaluated for acute impacts only. 21 22

**Table C-1** presents a summary of the health risk assessment exposure factors.

Office of Environmental Health Hazard Assessment, *Air Toxics Hot Spots Program Guidance Manual for Preparation of Health Risk Assessments*, March 6, 2015, <a href="http://oehha.ca.gov/air/hot\_spots/hotspots2015.html">http://oehha.ca.gov/air/hot\_spots/hotspots2015.html</a>.

South Coast Air Quality Management District, *Risk Assessment Procedures for Rule 1401, 1401.1 and 212*, September 1, 2017, <a href="http://www.aqmd.gov/docs/default-source/permitting/rule-1401-risk-assessment/riskassessproc-v8-1.pdf?sfvrsn=12">http://www.aqmd.gov/docs/default-source/permitting/rule-1401-risk-assessment/riskassessproc-v8-1.pdf?sfvrsn=12</a>.

Office of Environmental Health Hazard Assessment, *Air Toxics Hot Spots Program Guidance Manual for Preparation of Health Risk Assessments*, March 6, 2015, <a href="http://oehha.ca.gov/air/hot\_spots/hotspots2015.html">http://oehha.ca.gov/air/hot\_spots/hotspots2015.html</a>.

South Coast Air Quality Management District, *Risk Assessment Procedures for Rule 1401, 1401.1 and 212*, September 1, 2017, <a href="http://www.aqmd.gov/docs/default-source/permitting/rule-1401-risk-assessment/riskassessproc-v8-1.pdf?sfvrsn=12">http://www.aqmd.gov/docs/default-source/permitting/rule-1401-risk-assessment/riskassessproc-v8-1.pdf?sfvrsn=12</a>.

Table C-1
Health Risk Assessment Exposure Factors

| Receptor     | Age             | Age<br>Specific<br>Factor | Breathing<br>Rate<br>(L/kg-day) | Fraction<br>of Time | Daily<br>Exposure | Annual<br>Exposure |
|--------------|-----------------|---------------------------|---------------------------------|---------------------|-------------------|--------------------|
| Worker       | 16 to 41        | 1                         | 230                             | 1                   | 8 hours           | 250 days           |
| Residential  | Third Trimester | 10                        | 361                             | 0.85                | 24 hours          | 350 days           |
|              | 0 to 2          | 10                        | 1,090                           | 0.85                | 24 hours          | 350 days           |
|              | 2 to 16         | 3                         | 572                             | 0.72                | 24 hours          | 350 days           |
|              | 16 to 30        | 1                         | 261                             | 0.73                | 24 hours          | 350 days           |
| School Child | 2 to 16         | 3                         | 581                             | 1                   | 10 hours          | 180 days           |

Source: Office of Environmental Health Hazard Assessment, *Air Toxics Hot Spots Program Guidance Manual for Preparation of Health Risk Assessments*, March 6, 2015, <a href="http://oehha.ca.gov/air/hot\_spots/hotspots2015.html">http://oehha.ca.gov/air/hot\_spots/hotspots2015.html</a> and South Coast Air Quality Management District, *Risk Assessment Procedures for Rule 1401, 1401.1 and 212*, September 1, 2017, <a href="http://www.agmd.gov/docs/default-source/permitting/rule-1401-risk-assessment/riskassessproc-v8-1.pdf?sfvrsn=12">http://www.agmd.gov/docs/default-source/permitting/rule-1401-risk-assessment/riskassessproc-v8-1.pdf?sfvrsn=12</a>.

### RECEPTOR LOCATIONS

Some receptors are considered more sensitive to air pollutants than others, because of preexisting health problems, proximity to the emissions source, or duration of exposure to air pollutants. Land uses such as primary and secondary schools, hospitals, and convalescent homes are considered to be relatively sensitive to poor air quality because the very young, the old, and the infirm are more susceptible to respiratory infections and other air quality-related health problems than the general public. **Attachment A** of this technical report provides detailed information about receptor locations.

## RISK CHARACTERIZATION

Cancer risk is defined as the lifetime probability of developing cancer from exposure to carcinogenic substances. Cancer risks are expressed as the chance in one million of getting cancer (i.e., number of cancer cases among one million people exposed). The cancer risks are assumed to occur exclusively through the inhalation pathway. The cancer risk can be estimated by using the cancer potency factor (milligrams per kilogram of body weight per day [mg/kg-day]), the 30-year annual average concentration (microgram per cubic meter  $[\mu g/m^3]$ ), and the lifetime exposure adjustment based on a 30-year exposure duration.

Following guidelines established by OEHHA, the incremental cancer risks attributable to the proposed project were calculated by applying exposure parameters to modeled DPM concentrations in order to determine the inhalation dose (mg/kg-day) or the amount of pollutants inhaled per body weight mass per day. The cancer risks occur exclusively through the inhalation pathway; therefore, the cancer risks can be estimated from the following equation:

Dose-inh =  $C_{air}$  \* {DBR} \* A \* ASF \* FAH \* EF \* ED \*  $10^{-6}$ 

where:

Dose-inh = Dose of the toxic substance through inhalation in mg/kg-day

= Micrograms to milligrams conversion, Liters to cubic meters conversion

 $C_{air}$  = Concentration in air in microgram (µg)/cubic meter (m<sup>3</sup>)

DBR = Daily breathing rate in liter (L)/kg body weight – day

A = Inhalation absorption factor, 1.0

ASF = Age Sensitivity Factor

EF = Exposure frequency (days/year)

ED = Exposure duration (years)

FAH = Fraction of Time at Home

AT = Averaging time period over which exposure is averaged in days (25,550 days based on a 30-year exposure duration)

To determine incremental cancer risk, the estimated inhalation dose attributed to the proposed project was multiplied by the cancer potency slope factor (cancer risk per mg/kg-day). The cancer potency slope factor is the upper bound on the increased cancer risk from a lifetime exposure to a pollutant. These slope factors are based on epidemiological studies and are different values for different pollutants. This allows the estimated inhalation dose to be equated to a cancer risk.

Non-cancer adverse health impacts, acute (short-term) and chronic (long-term), are measured against a hazard index (HI), which is defined as the ratio of the predicted incremental exposure concentration from the proposed project to a published reference exposure level (REL) that could cause adverse health effects as established by OEHHA. The ratio (referred to as the Hazard Quotient [HQ]) of each non-carcinogenic substance that affects a certain organ system is added to produce an overall HI for that organ system. The overall HI is calculated for each organ system. If the overall HI for the highest-impacted organ system is greater than one, then the impact is significant.

The HI is an expression used for the potential for non-cancer health effects. The relationship for the non-cancer health effects is given by the annual concentration (in  $\mu g/m^3$ ) and the REL (in  $\mu g/m^3$ ). The acute

hazard index was determined using the "simple" concurrent maximum approach, which tends to be conservative (i.e., overpredicts).

The relationship for the non-cancer health effects is given by the following equation:

HI = C/REL

Where:

HI = Hazard index; an expression of the potential for non-cancer health effects.

C = Annual average concentration ( $\mu g/m^3$ ) during the 30-year exposure period.

REL = Concentration at which no adverse health effects are anticipated.

The concentration level at or below which no adverse non-cancer health effects are anticipated for a specified exposure duration is termed the REL. REL are based on the most sensitive, relevant, adverse health effect reported in the medical and toxicological literature. REL are designed to protect the most sensitive individuals in the population by the inclusion of margins of safety. Since margins of safety are incorporated to address data gaps and uncertainties, exceeding the REL does not automatically indicate an adverse health impact.<sup>23</sup> **Table C-2** displays the toxicity values for the pollutants of concern associated with the proposed project construction (as in diesel particulate matter) and operations (other air toxics).

Table C-2
Health Risk Assessment Toxicity Values

| Compound      | Inhalation Slope<br>Factor<br>(mg/kg-day) <sup>-1</sup> | Acute<br>REL<br>(μg/m³) | Chronic<br>REL<br>(µg/m³) |
|---------------|---|-------------------------|---------------------------|
| DPM           | 1.1   | -                       | 5.0                       |
| Acetaldehyde  | 0.01  | 470                     | 140                       |
| Acetone       | -   | -                       | -                         |
| Acrolein      | -   | 2.5                     | 0.35                      |
| Benzaldehyde  | -   | -                       | -                         |
| Benzene       | 0.1   | 27                      | 3                         |
| 1,3-Butadiene | 0.6   | 660                     | 2                         |
| Ethylbenzene  | 0.0087  | -                       | 2000                      |
| Formaldehyde  | 0.021   | 55                      | 9                         |
| N-heptane     | -   | -                       | -                         |

<sup>23</sup> Office of Environmental Health Hazards Assessment - Consolidated Health Values Table, August 20, 2018, https://www.arb.ca.gov/toxics/healthval/contable.pdf

| Isopropyl benzene         | -    | -     | -    |
|---------------------------|------|-------|------|
| Methyl alcohol (Methanol) | -    | 28000 | 4000 |
| 2-methylnaphthalene       | -    | -     | -    |
| Naphthalene               | 0.12 | -     | 9    |
| Phenol                    | -    | 5800  | 200  |
| Propionaldehyde           | -    | -     | -    |
| Styrene                   | -    | 21000 | 900  |
| Toluene                   | -    | 5000  | 420  |
| m,p-Xylene                | -    | 22000 | 700  |
| o-Xylene                  | -    | 22000 | 700  |

Source: Office of Environmental Health Hazards Assessment - - Chemical Database, https://oehha.ca.gov/chemicals

The USEPA and FAA developed organic gas speciation profiles and best practices for use in preparing HAP emission inventories of aircraft with turbofan, turbojet, and turboprop engines fueled with kerosene-based jet-A fuel. These profiles and guidance were developed in tandem by both agencies, considering the most recent data and information available.

Recommended Best Practice for Quantifying Speciated Organic Gas Emissions from Aircraft Equipped with Turbofan, Turbojet, and Turboprop Engines.<sup>24</sup>

The aircraft-related speciation profile developed from this initiative was used to update the organic gas profile for aircraft in the USEPA SPECIATE database—the agency's multisector repository for such data. In this application, a *speciation profile* is the amount of organic gases emitted based on the amount of VOC emitted by an emission source.

FAA also published a document providing an approach to, and technical guidance for, preparing speciated organic gas emissions inventories for airport sources.

Guidance for Quantifying Speciated Organic Gas Emissions from Airport Sources.<sup>25</sup>

This guidance is intended to help ensure that OG/HAP emission inventories prepared in support of environmental documents prepared by, or on behalf of, the FAA are done so consistently. Importantly, it points out that emission inventories of aviation-related organic gases, which include the organic gases identified by the USEPA to be HAP and the organic gases listed in the USEPA's Integrated Risk Information System, are not

Federal Aviation Administration, Guidance for Quantifying Speciated Organic Gas Emissions from Airport Sources, Version 1, September 2, 2009, <a href="http://www.faa.gov/regulations\_policies/policy\_guidance/envir\_policy/media/Guidance%20for%20Quantifying%20Specia">http://www.faa.gov/regulations\_policies/policy\_guidance/envir\_policy/media/Guidance%20for%20Quantifying%20Specia</a>

ted%20Organic%20Gas%20Emissions%20from%20Airport%20Sources.pdf

Federal Aviation Administration, Recommended Best Practice for Quantifying Speciated Organic Gas Emissions from Aircraft Equipped with Turbofan, Turbojet, and Turboprop Engines (Version 1.0), May 2009, http://www.epa.gov/nonroad/aviation/420r09901.pdf

required by current USEPA regulations. However, in those cases where it is necessary to prepare such an aviation-related HAP emissions inventory, the inventory must be prepared following this guidance and using AEDT.

Aircraft emissions for each phase of aircraft movement and each year/scenario for the proposed project using the FAA's AEDT. Emissions of air toxics from jet/turbine powered aircraft were calculated from the VOC emissions and the speciated fraction of air toxics in jet/turbine VOC in the USEPA's *Recommended Best Practice for Quantifying Speciated Organic Gas Emissions from Aircraft Equipped with Turbofan, Turbojet, and Turboprop Engines*. The aircraft mass fraction of each evaluated air toxics is shown in **Table C-3**. The values are the mass fraction for total hydrocarbon (THC) emissions. For the health risk assessment, the VOC concentrations were determined using AEDT/AERMOD. Therefore, to convert to VOC emissions multiple by 0.8534 (or THC to TOG of 1.16 and TOG to VOC of 0.99).<sup>26</sup> HAP emissions were determined via AEDT and VOC mass fraction are based on the AEDT VOC emissions and the individual HAP emissions.

Table C-3
Aircraft Air Toxics Emissions Mass Fraction for Turbofan, Turbojet, and Turboprop Engines

| Compound                  | Aircraft Emission THC Mass Fraction | Aircraft Emission VOC Mass Fraction |
|---------------------------|-------------------------------------|-------------------------------------|
| Acetaldehyde              | 0.04272                             | 0.03646                             |
| Acetone                   | 0.00369                             | 0.00315                             |
| Acrolein                  | 0.02449                             | 0.02090                             |
| Benzaldehyde              | 0.00470                             | 0.00401                             |
| Benzene                   | 0.01681                             | 0.01435                             |
| 1,3-Butadiene             | 0.01687                             | 0.01440                             |
| Ethyl benzene             | 0.00174                             | 0.00149                             |
| Formaldehyde              | 0.12308                             | 0.10506                             |
| N-Heptane                 | 0.00064                             | 0.00055                             |
| Isopropyl benzene         | 0.00003                             | 0.00003                             |
| Methyl alcohol (Methanol) | 0.01805                             | 0.01540                             |
| 2-methyl naphthalene      | 0.00206                             | 0.00173                             |
| Naphthalene               | 0.00541                             | 0.00462                             |
| Phenol                    | 0.00726                             | 0.00548                             |
| Propionaldehyde           | 0.00727                             | 0.00620                             |
| Styrene                   | 0.00309                             | 0.00264                             |
| Toluene                   | 0.00642                             | 0.00548                             |
| m,p-Xylene                | 0.00282                             | 0.00241                             |
| o-Xylene                  | 0.00166                             | 0.00142                             |

Federal Aviation Administration, Recommended Best Practice for Quantifying Speciated Organic Gas Emissions from Aircraft Equipped with Turbofan, Turbojet, and Turboprop Engines (Version 1.0), May 2009, <a href="http://www.epa.gov/nonroad/aviation/420r09901.pdf">http://www.epa.gov/nonroad/aviation/420r09901.pdf</a>

Source: Federal Aviation Administration, Recommended Best Practice for Quantifying Speciated Organic Gas Emissions from Aircraft Equipped with Turbofan, Turbojet, and Turboprop Engines (Version 1.0), May 2009, <a href="http://www.epa.gov/nonroad/aviation/420r09901.pdf">http://www.epa.gov/nonroad/aviation/420r09901.pdf</a> and Federal Aviation Administration, Aviation Environmental Design Tool (AEDT) User's Manual, March 29, 2021, <a href="https://aedt.faa.gov/Documents/AEDT3d">https://aedt.faa.gov/Documents/AEDT3d</a> UserManual.pdf

A brief description of the air toxics of concern (those with toxicity values and aircraft emissions mass fractions) is provided within the following:

## 1,3-Butadiene

1,3-butadiene is a colorless gas. At room temperature, it has a gasoline-like odor. This pollutant is a byproduct of petroleum processing and is used in the production of synthetic rubber and plastics. It is also found in automobile exhaust, gasoline vapor, fossil fuel incineration products, and cigarette smoke. Most 1,3-butadiene is released into the air and humans are typically exposed to the pollutant via inhalation. Breathing very high levels of 1,3-butadiene, even for a short time, may cause central nervous system damage, blurred vision, nausea, fatigue, headache, decreased blood pressure and pulse rate, and unconsciousness. Breathing lower levels of this pollutant may cause irritation of the eyes, nose, and throat.<sup>27</sup>

#### Acetaldehyde

Acetaldehyde is a colorless, volatile liquid with a characteristic pungent, fruity odor. Acetaldehyde is used primarily as a chemical intermediate in the production of acetic acid and as a synthetic flavoring agent. Acetaldehyde is released to the environment in vehicle exhaust and as a product of open burning of gas, fuel oil, and coal. Acute exposure to acetaldehyde can cause eye, nose, and throat irritation and subsequent inflammation of the eyes and coughing.<sup>28</sup>

#### Acrolein

Acrolein is a clear or yellow liquid with a disagreeable odor. Acrolein is used as an intermediate in the production of acrylic acid, as well as a pesticide to control algae, weeds, bacteria, and mollusks. Small amounts of acrolein can be formed and emitted into the air when trees, tobacco, other plants, gasoline, and oil are burned. Acrolein may also be released into the environment in emissions and effluents from manufacturing and use facilities and in emissions from combustion. Exposure to high concentrations of acrolein may damage the lungs and could cause death. Breathing lower amounts may cause watery eyes, burning of the nose and throat, and decreased breathing rate.<sup>29</sup>

Agency for Toxic Substance and Disease Registry ToxFAQ for 1,3-Butadiene, https://www.atsdr.cdc.gov/substances/indexAZ.asp

National Center for Biotechnology Information, <a href="https://pubchem.ncbi.nlm.nih.gov/compound/Acetaldehyde">https://pubchem.ncbi.nlm.nih.gov/compound/Acetaldehyde</a>

Agency for Toxic Substance and Disease Registry ToxFAQ for Acrolein, <a href="https://www.atsdr.cdc.gov/substances/indexAZ.asp">https://www.atsdr.cdc.gov/substances/indexAZ.asp</a>

#### Benzene

Benzene is a volatile, colorless, flammable liquid that has a sweet odor. It is a chemical intermediate in the synthesis of compounds such as plastics, resins, nylon, synthetic fibers, synthetic rubber, lubricants, dyes, detergents, drugs, and pesticides. Major sources of atmospheric releases include vehicle exhaust emissions, evaporative gasoline fumes, emissions from vehicle service stations, and industrial emissions. Other sources of atmospheric benzene include cigarette smoke and landfill emissions. Acute inhalation exposure to benzene can result in death, while high levels can cause drowsiness, dizziness, rapid heart rate, headaches, tremors, confusion, and unconsciousness. Eating or drinking foods containing high levels of benzene can cause vomiting, irritation of the stomach, dizziness, sleepiness, convulsions, rapid heart rate, and death.30

## **Ethyl Benzene**

Ethylbenzene is a colorless, flammable liquid that smells like gasoline. It is found in natural products such as coal tar and petroleum and is also found in manufactured products such as inks, insecticides, and paints. Ethylbenzene is used primarily to make styrene, another chemical. Other uses include as a solvent, in fuels, and to make other chemicals. You can smell ethylbenzene in the air at two parts of ethylbenzene per million parts of air (2 ppm). It evaporates at room temperature and burns easily. The median levels of ethylbenzene in air are 0.62 ppb in city and suburban locations.<sup>31</sup>

## **Formaldehyde**

At room temperature, formaldehyde is a colorless, flammable gas with a distinct, pungent smell. Formaldehyde is a product of incomplete combustion and is emitted into the air by burning wood, coal, kerosene, and natural gas, by automobiles, and by cigarettes; it is also a naturally occurring substance. Formaldehyde can be released to soil, water, and air by industrial sources and can off-gas from materials made with it. Humans can be exposed to formaldehyde through inhalation of contaminated air and smog. Low levels of formaldehyde can cause irritation of the eyes, nose, throat, and skin. Some epidemiological studies found an increased incidence of nose and throat cancer in exposed individuals, but other studies could not confirm this finding.<sup>32</sup>

<sup>30</sup> Agency for Toxic Substance and Disease Registry ToxFAQ for Benzene, https://www.atsdr.cdc.gov/substances/indexAZ.asp

Agency for Toxic Substance and Disease Registry ToxFAQ for Ethyl Benzene, https://www.atsdr.cdc.gov/substances/indexAZ.asp

<sup>32</sup> Agency for Toxic Substance and Disease Registry ToxFAQ for Formaldehyde, https://www.atsdr.cdc.gov/substances/indexAZ.asp

## **Methyl Alcohol**

Methyl alcohol, or methanol, is a colorless, flammable liquid used to manufacture formaldehyde and acetic acid, in chemical synthesis, in antifreeze, and as a solvent. Methanol is released to the environment during industrial use and naturally from volcanic gases, vegetation, and microbes. Acute (short-term) or chronic (long-term) exposure of humans to methanol by inhalation of ingestions may result in blurred vision, headache, dizziness, and nausea. Methyl Alcohol is used as a solvent and as an intermediate in chemical synthesis.<sup>33</sup>

#### Naphthalene

Naphthalene is a white solid with the odor of mothballs or tar and is found naturally in fuels when they are burned. Burning tobacco or wood also produces naphthalene. The major commercial use of naphthalene is in the manufacture of polyvinyl chloride plastics. Naphthalene is released into the air through the burning of tobacco, wood, oil, and coal. Exposure to large amounts of naphthalene may damage or destroy some red blood cells. This condition is called hemolytic anemia, with symptoms including fatigue, lack of appetite, restlessness, and pale skin. Exposure to large amounts of naphthalene may also cause nausea, vomiting, diarrhea, blood in the urine, and a yellow color to the skin.<sup>34</sup>

# Phenol

Phenol is both a manufactured chemical and a natural substance. It is a colorless-to-white solid when pure. Phenol has a distinct sickeningly sweet and tarry odor. You can taste and smell phenol at levels lower than those that are associated with harmful effects. Phenol evaporates more slowly than water, and a moderate amount can form a solution with water. Phenol is used primarily in the production of phenolic resins and in the manufacture of nylon and other synthetic fibers. It is also used in silicide's (chemicals that kill bacteria and fungi in slimes), as a disinfectant and antiseptic, and in medicinal preparations such as mouthwash and sore throat lozenges.<sup>35</sup>

#### Styrene

Styrene is primarily a synthetic chemical. It is a colorless liquid that evaporates easily and has a sweet smell. It often contains other chemicals that give it a sharp, unpleasant smell. It dissolves in some liquids but does not dissolve easily in water. It is used to make rubber, plastic, insulation, fiberglass, pipes,

United States Environmental Protection Agency, Hazard Summary for Methanol, https://www.epa.gov/sites/production/files/2016-09/documents/methanol.pdf

Agency for Toxic Substance and Disease Registry ToxFAQ for Naphthalene, https://www.atsdr.cdc.gov/substances/indexAZ.asp

Agency for Toxic Substance and Disease Registry ToxFAQ for Phenol, <a href="https://www.atsdr.cdc.gov/substances/indexAZ.asp">https://www.atsdr.cdc.gov/substances/indexAZ.asp</a>

automobile parts, food containers, and carpet backing. Low levels of styrene also occur naturally in a variety of foods such as fruits, vegetables, nuts, beverages, and meats.<sup>36</sup>

## **Toluene**

Toluene is a colorless, clear liquid that occurs naturally in crude oil. It is also produced in the manufacturing of gasoline and other fuels from crude oil. Airport-related sources of toluene include aircraft, ground service equipment, motor vehicles, heating plants, and gasoline fuel storage tanks. Low to moderate levels of toluene can affect the nervous system and cause tiredness, confusion, weakness, memory loss, nausea, loss of appetite, and hearing and color vision loss. Inhaling high levels of toluene in a short time can make a person feel light-headed, dizzy, or sleepy, and can cause unconsciousness and death.<sup>37</sup>

# **Xylenes**

There are three forms of xylene in which the methyl groups vary on the benzene ring: meta-xylene, ortho-xylene, and para-xylene (m-, o-, and p-xylene). These different forms are referred to as isomers. Xylene is a colorless, sweet-smelling liquid that catches on fire easily. It occurs naturally in petroleum and coal tar. Chemical industries produce xylene from petroleum. It is one of the top 30 chemicals produced in the United States in terms of volume. Xylene is used as a solvent and in the printing, rubber, and leather industries. It is also used as a cleaning agent, a thinner for paint, and in paints and varnishes. It is found in small amounts in airplane fuel and gasoline.<sup>38</sup>

Agency for Toxic Substance and Disease Registry ToxFAQ for Styrene, https://www.atsdr.cdc.gov/substances/indexAZ.asp

<sup>37</sup> Agency for Toxic Substance and Disease Registry ToxFAQ for Toluene, <a href="https://www.atsdr.cdc.gov/substances/indexAZ.asp">https://www.atsdr.cdc.gov/substances/indexAZ.asp</a>

Agency for Toxic Substance and Disease Registry ToxFAQ for Xylene, <a href="https://www.atsdr.cdc.gov/substances/indexAZ.asp">https://www.atsdr.cdc.gov/substances/indexAZ.asp</a>

|                             | Health Imp | acts from Constr | uction Act | ivities – On | site Workeı | r - Cancer |      |      | Onsite Worker | 0. |
|-----------------------------|------------|------------------|------------|--------------|-------------|------------|------|------|---------------|----|
| Receptor Type               | UTM X (m)  | UTM Y (m)        | 2023       | 2024         | 2025        | 2026       | 2027 | 2028 | Cancer Risk   |    |
| Onsite Worker               | 444524     | 3767404          | 0.01       | 0.00         | 0.00        | 0.00       | 0.00 | 0.00 | 0.01          |    |
| Onsite Worker               | 444303     | 3767501          | 0.01       | 0.01         | 0.00        | 0.00       | 0.00 | 0.00 | 0.03          |    |
| Onsite Worker               | 444197     | 3767544          | 0.02       | 0.01         | 0.00        | 0.00       | 0.00 | 0.00 | 0.04          |    |
| Onsite Worker               | 444115     | 3767561          | 0.02       | 0.01         | 0.00        | 0.00       | 0.00 | 0.00 | 0.04          |    |
| Onsite Worker               | 444059     | 3767586          | 0.02       | 0.01         | 0.00        | 0.00       | 0.01 | 0.01 | 0.04          |    |
| Onsite Worker               | 443977     | 3767658          | 0.02       | 0.01         | 0.00        | 0.00       | 0.01 | 0.01 | 0.05          |    |
| Onsite Worker               | 443903     | 3767686          | 0.01       | 0.01         | 0.01        | 0.00       | 0.01 | 0.01 | 0.05          |    |
| Onsite Worker               | 443833     | 3767688          | 0.01       | 0.01         | 0.01        | 0.00       | 0.01 | 0.01 | 0.05          |    |
| Onsite Worker               | 443775     | 3767730          | 0.01       | 0.01         | 0.01        | 0.00       | 0.01 | 0.02 | 0.05          |    |
| Onsite Worker               | 443676     | 3767756          | 0.01       | 0.00         | 0.01        | 0.00       | 0.01 | 0.01 | 0.04          |    |
| Onsite Worker               | 443345     | 3767796          | 0.00       | 0.00         | 0.00        | 0.00       | 0.00 | 0.00 | 0.02          |    |
| Onsite Worker               | 443551     | 3767527          | 0.00       | 0.00         | 0.00        | 0.00       | 0.01 | 0.01 | 0.02          |    |
| Onsite Worker               | 443070     | 3767783          | 0.00       | 0.00         | 0.00        | 0.00       | 0.00 | 0.00 | 0.01          |    |
| Onsite Worker               | 442919     | 3767995          | 0.00       | 0.00         | 0.00        | 0.00       | 0.00 | 0.00 | 0.01          |    |
| Onsite Worker               | 442917     | 3767813          | 0.00       | 0.00         | 0.00        | 0.00       | 0.00 | 0.00 | 0.01          |    |
| Onsite Worker               | 442707     | 3767932          | 0.00       | 0.00         | 0.00        | 0.00       | 0.00 | 0.00 | 0.00          |    |
|                             | 442707     | 3767951          | 0.00       | 0.00         | 0.00        | 0.00       | 0.00 | 0.00 | 0.00          |    |
| Onsite Worker Onsite Worker | 442427     | 3767815          | 0.00       | 0.00         | 0.00        | 0.00       | 0.00 | 0.00 | 0.00          |    |
|                             | 442428     | 3767813          | 0.00       | 0.00         | 0.00        | 0.00       | 0.00 | 0.00 | 0.00          |    |
| Onsite Worker               |            |                  |            |              |             |            |      |      |               |    |
| Onsite Worker               | 442661     | 3768141          | 0.00       | 0.00         | 0.00        | 0.00       | 0.00 | 0.00 | 0.00          |    |
| Onsite Worker               | 442413     | 3768108          | 0.00       | 0.00         | 0.00        | 0.00       | 0.00 | 0.00 | 0.00          |    |
| Onsite Worker               | 442277     | 3768184          | 0.00       | 0.00         | 0.00        | 0.00       | 0.00 | 0.00 | 0.00          |    |
| Onsite Worker               | 442126     | 3768281          | 0.00       | 0.00         | 0.00        | 0.00       | 0.00 | 0.00 | 0.00          |    |
| Onsite Worker               | 441908     | 3768481          | 0.00       | 0.00         | 0.00        | 0.00       | 0.00 | 0.00 | 0.00          |    |
| Onsite Worker               | 442044     | 3768264          | 0.00       | 0.00         | 0.00        | 0.00       | 0.00 | 0.00 | 0.00          |    |
| Onsite Worker               | 441938     | 3768368          | 0.00       | 0.00         | 0.00        | 0.00       | 0.00 | 0.00 | 0.00          |    |
| Onsite Worker               | 445344     | 3767589          | 0.00       | 0.00         | 0.00        | 0.00       | 0.00 | 0.00 | 0.00          |    |
| Onsite Worker               | 445533     | 3767589          | 0.00       | 0.00         | 0.00        | 0.00       | 0.00 | 0.00 | 0.00          |    |
| Onsite Worker               | 445302     | 3767408          | 0.00       | 0.00         | 0.00        | 0.00       | 0.00 | 0.00 | 0.00          |    |
| Onsite Worker               | 445478     | 3767455          | 0.00       | 0.00         | 0.00        | 0.00       | 0.00 | 0.00 | 0.00          |    |
| Onsite Worker               | 445504     | 3767254          | 0.00       | 0.00         | 0.00        | 0.00       | 0.00 | 0.00 | 0.00          |    |
| Onsite Worker               | 444769     | 3767275          | 0.00       | 0.00         | 0.00        | 0.00       | 0.00 | 0.00 | 0.01          |    |
| Onsite Worker               | 444972     | 3767199          | 0.00       | 0.00         | 0.00        | 0.00       | 0.00 | 0.00 | 0.00          |    |
| Onsite Worker               | 445130     | 3767094          | 0.00       | 0.00         | 0.00        | 0.00       | 0.00 | 0.00 | 0.00          |    |
| Onsite Worker               | 445765     | 3767560          | 0.00       | 0.00         | 0.00        | 0.00       | 0.00 | 0.00 | 0.00          |    |
| Onsite Worker               | 445756     | 3767341          | 0.00       | 0.00         | 0.00        | 0.00       | 0.00 | 0.00 | 0.00          |    |
| Onsite Worker               | 445761     | 3767148          | 0.00       | 0.00         | 0.00        | 0.00       | 0.00 | 0.00 | 0.00          |    |
| Onsite Worker               | 445899     | 3767557          | 0.00       | 0.00         | 0.00        | 0.00       | 0.00 | 0.00 | 0.00          |    |
| Onsite Worker               | 445899     | 3767355          | 0.00       | 0.00         | 0.00        | 0.00       | 0.00 | 0.00 | 0.00          |    |
| Onsite Worker               | 445908     | 3767139          | 0.00       | 0.00         | 0.00        | 0.00       | 0.00 | 0.00 | 0.00          |    |
| Onsite Worker               | 446199     | 3767520          | 0.00       | 0.00         | 0.00        | 0.00       | 0.00 | 0.00 | 0.00          |    |
| Onsite Worker               | 446253     | 3767266          | 0.00       | 0.00         | 0.00        | 0.00       | 0.00 | 0.00 | 0.00          |    |
| Onsite Worker               | 447119     | 3767950          | 0.00       | 0.00         | 0.00        | 0.00       | 0.00 | 0.00 | 0.00          |    |
| Onsite Worker               | 447116     | 3767769          | 0.00       | 0.00         | 0.00        | 0.00       | 0.00 | 0.00 | 0.00          |    |
| Onsite Worker               | 447299     | 3767950          | 0.00       | 0.00         | 0.00        | 0.00       | 0.00 | 0.00 | 0.00          |    |
| Onsite Worker               | 447302     | 3767780          | 0.00       | 0.00         | 0.00        | 0.00       | 0.00 | 0.00 | 0.00          |    |
| Onsite Worker               | 447522     | 3767824          | 0.00       | 0.00         | 0.00        | 0.00       | 0.00 | 0.00 | 0.00          |    |
| Onsite Worker               | 446959     | 3767583          | 0.00       | 0.00         | 0.00        | 0.00       | 0.00 | 0.00 | 0.00          |    |
| Onsite Worker               | 447103     | 3767575          | 0.00       | 0.00         | 0.00        | 0.00       | 0.00 | 0.00 | 0.00          |    |
| Onsite Worker               | 447286     | 3767578          | 0.00       | 0.00         | 0.00        | 0.00       | 0.00 | 0.00 | 0.00          |    |
| Onsite Worker               | 447499     | 3767578          | 0.00       | 0.00         | 0.00        | 0.00       | 0.00 | 0.00 | 0.00          |    |
| Onsite Worker               | 446980     | 3767442          | 0.00       | 0.00         | 0.00        | 0.00       | 0.00 | 0.00 | 0.00          |    |
| Onsite Worker               | 447140     | 3767439          | 0.00       | 0.00         | 0.00        | 0.00       | 0.00 | 0.00 | 0.00          |    |
| Onsite Worker               | 447328     | 3767442          | 0.00       | 0.00         | 0.00        | 0.00       | 0.00 | 0.00 | 0.00          |    |
| Onsite Worker               | 446951     | 3767277          | 0.00       | 0.00         | 0.00        | 0.00       | 0.00 | 0.00 | 0.00          |    |
| Onsite Worker               | 447145     | 3767263          | 0.00       | 0.00         | 0.00        | 0.00       | 0.00 | 0.00 | 0.00          |    |

| Onsite Worker               | 447312 | 3767277            | 0.00 | 0.00 | 0.00 | 0.00 | 0.00 | 0.00 | 0.00 |
|-----------------------------|--------|--------------------|------|------|------|------|------|------|------|
| Onsite Worker               | 446552 | 3767022            | 0.00 | 0.00 | 0.00 | 0.00 | 0.00 | 0.00 | 0.00 |
| Onsite Worker               | 446631 | 3766876            | 0.00 | 0.00 | 0.00 | 0.00 | 0.00 | 0.00 | 0.00 |
| Onsite Worker               | 446600 | 3767544            | 0.00 | 0.00 | 0.00 | 0.00 | 0.00 | 0.00 | 0.00 |
| Onsite Worker               | 446932 | 3767104            | 0.00 | 0.00 | 0.00 | 0.00 | 0.00 | 0.00 | 0.00 |
| Onsite Worker               | 447921 | 3768348            | 0.00 | 0.00 | 0.00 | 0.00 | 0.00 | 0.00 | 0.00 |
| Onsite Worker               | 447913 | 3768168            | 0.00 | 0.00 | 0.00 | 0.00 | 0.00 | 0.00 | 0.00 |
| Onsite Worker               | 448042 | 3768107            | 0.00 | 0.00 | 0.00 | 0.00 | 0.00 | 0.00 | 0.00 |
| Onsite Worker               | 448047 | 3768320            | 0.00 | 0.00 | 0.00 | 0.00 | 0.00 | 0.00 | 0.00 |
| Onsite Worker               | 447937 | 3767968            | 0.00 | 0.00 | 0.00 | 0.00 | 0.00 | 0.00 | 0.00 |
| Onsite Worker               | 447903 | 3768542            | 0.00 | 0.00 | 0.00 | 0.00 | 0.00 | 0.00 | 0.00 |
| Onsite Worker               | 448073 | 3768534            | 0.00 | 0.00 | 0.00 | 0.00 | 0.00 | 0.00 | 0.00 |
| Onsite Worker               | 448042 | 3768773            | 0.00 | 0.00 | 0.00 | 0.00 | 0.00 | 0.00 | 0.00 |
| Onsite Worker               | 447727 | 3768794            | 0.00 | 0.00 | 0.00 | 0.00 | 0.00 | 0.00 | 0.00 |
| Onsite Worker               | 447727 | 3768977            | 0.00 | 0.00 | 0.00 | 0.00 | 0.00 | 0.00 | 0.00 |
| Onsite Worker               | 447926 | 3768909            | 0.00 | 0.00 | 0.00 | 0.00 | 0.00 | 0.00 | 0.00 |
| Onsite Worker               | 447696 | 3769245            | 0.00 | 0.00 | 0.00 | 0.00 | 0.00 | 0.00 | 0.00 |
| Onsite Worker               | 447887 | 3769250            | 0.00 | 0.00 | 0.00 | 0.00 | 0.00 | 0.00 | 0.00 |
| Onsite Worker               | 447541 | 3769216            | 0.00 | 0.00 | 0.00 | 0.00 | 0.00 | 0.00 | 0.00 |
| Onsite Worker               | 447308 | 3769237            | 0.00 | 0.00 | 0.00 | 0.00 | 0.00 | 0.00 | 0.00 |
| Onsite Worker               | 442161 | 3769062            | 0.00 | 0.00 | 0.00 | 0.00 | 0.00 | 0.00 | 0.00 |
| Onsite Worker               | 442164 | 3769146            | 0.00 | 0.00 | 0.00 | 0.00 | 0.00 | 0.00 | 0.00 |
| Onsite Worker               | 442064 | 3769145            | 0.00 | 0.00 | 0.00 | 0.00 | 0.00 | 0.00 | 0.00 |
| Onsite Worker               | 442063 | 3769053            | 0.00 | 0.00 | 0.00 | 0.00 | 0.00 | 0.00 | 0.00 |
| Onsite Worker               | 442441 | 3769315            | 0.00 | 0.00 | 0.00 | 0.00 | 0.00 | 0.00 | 0.00 |
| Onsite Worker               | 442498 | 3769317            | 0.00 | 0.00 | 0.00 | 0.00 | 0.00 | 0.00 | 0.00 |
| Onsite Worker               | 442922 | 3769310            | 0.00 | 0.00 | 0.00 | 0.00 | 0.00 | 0.00 | 0.00 |
| Onsite Worker               | 443012 | 3769315            | 0.00 | 0.00 | 0.00 | 0.00 | 0.00 | 0.00 | 0.00 |
| Onsite Worker               | 442839 | 3769271            | 0.00 | 0.00 | 0.00 | 0.00 | 0.00 | 0.00 | 0.00 |
| Onsite Worker               | 442663 | 3769305            | 0.00 | 0.00 | 0.00 | 0.00 | 0.00 | 0.00 | 0.00 |
| Onsite Worker               | 442552 | 3769305            | 0.00 | 0.00 | 0.00 | 0.00 | 0.00 | 0.00 | 0.00 |
| Onsite Worker               | 442606 | 3769304            | 0.00 | 0.00 | 0.00 | 0.00 | 0.00 | 0.00 | 0.00 |
| Onsite Worker               | 443123 | 3769515            | 0.00 | 0.00 | 0.00 | 0.00 | 0.00 | 0.00 | 0.00 |
| Onsite Worker               | 443235 | 3769522            | 0.00 | 0.00 | 0.00 | 0.00 | 0.00 | 0.00 | 0.00 |
| Onsite Worker               | 443331 | 3769534            | 0.00 | 0.00 | 0.00 | 0.00 | 0.00 | 0.00 | 0.00 |
| Onsite Worker               | 443331 | 3769488            | 0.00 | 0.00 | 0.00 | 0.00 | 0.00 | 0.00 | 0.00 |
| Onsite Worker               | 443331 | 3769443            | 0.00 | 0.00 | 0.00 | 0.00 | 0.00 | 0.00 | 0.00 |
| Onsite Worker               | 443328 | 3769400            | 0.00 | 0.00 | 0.00 | 0.00 | 0.00 | 0.00 | 0.00 |
| Onsite Worker               | 443325 | 3769400            | 0.00 | 0.00 | 0.00 | 0.00 | 0.00 | 0.00 | 0.00 |
| Onsite Worker               | 443233 | 3769447            | 0.00 | 0.00 | 0.00 | 0.00 | 0.00 | 0.00 | 0.00 |
|                             | 443231 | 3769447            | 0.00 | 0.00 | 0.00 | 0.00 | 0.00 | 0.00 | 0.00 |
| Onsite Worker Onsite Worker | 443451 | 3769427            | 0.00 | 0.00 | 0.00 | 0.00 | 0.00 | 0.00 | 0.00 |
|                             | 443457 |                    | 0.00 | 0.00 |      | 0.00 | 0.00 | 0.00 | 0.00 |
| Onsite Worker Onsite Worker | 443449 | 3769520<br>3769588 | 0.00 |      | 0.00 | 0.00 | 0.00 | 0.00 | 0.00 |
|                             |        |                    |      | 0.00 | 0.00 |      |      |      |      |
| Onsite Worker               | 443551 | 3769609            | 0.00 | 0.00 | 0.00 | 0.00 | 0.00 | 0.00 | 0.00 |
| Onsite Worker               | 443569 | 3769505            | 0.00 | 0.00 | 0.00 | 0.00 | 0.00 | 0.00 | 0.00 |
| Onsite Worker               | 443506 | 3769455            | 0.00 | 0.00 | 0.00 | 0.00 | 0.00 | 0.00 | 0.00 |
| Onsite Worker               | 443519 | 3769403            | 0.00 | 0.00 | 0.00 | 0.00 | 0.00 | 0.00 | 0.00 |
| Onsite Worker               | 443583 | 3769444            | 0.00 | 0.00 | 0.00 | 0.00 | 0.00 | 0.00 | 0.00 |
| Onsite Worker               | 443781 | 3769458            | 0.00 | 0.00 | 0.00 | 0.00 | 0.00 | 0.00 | 0.00 |
| Onsite Worker               | 443728 | 3769440            | 0.00 | 0.00 | 0.00 | 0.00 | 0.00 | 0.00 | 0.00 |
| Onsite Worker               | 443686 | 3769530            | 0.00 | 0.00 | 0.00 | 0.00 | 0.00 | 0.00 | 0.00 |
| Onsite Worker               | 443720 | 3769585            | 0.00 | 0.00 | 0.00 | 0.00 | 0.00 | 0.00 | 0.00 |
| Onsite Worker               | 443792 | 3769580            | 0.00 | 0.00 | 0.00 | 0.00 | 0.00 | 0.00 | 0.00 |
| Onsite Worker               | 443793 | 3769660            | 0.00 | 0.00 | 0.00 | 0.00 | 0.00 | 0.00 | 0.00 |
| Onsite Worker               | 443721 | 3769645            | 0.00 | 0.00 | 0.00 | 0.00 | 0.00 | 0.00 | 0.00 |
| Onsite Worker               | 443718 | 3769705            | 0.00 | 0.00 | 0.00 | 0.00 | 0.00 | 0.00 | 0.00 |
| Onsite Worker               | 443846 | 3769642            | 0.00 | 0.00 | 0.00 | 0.00 | 0.00 | 0.00 | 0.00 |
|                             |        |                    |      |      |      |      |      |      |      |

| Onsite Worker | 444214 | 3769619            | 0.00 | 0.00 | 0.00 | 0.00 | 0.00 | 0.00 | 0.00 |
|---------------|--------|--------------------|------|------|------|------|------|------|------|
| Onsite Worker | 444233 | 3769570            | 0.00 | 0.00 | 0.00 | 0.00 | 0.00 | 0.00 | 0.00 |
| Onsite Worker | 444284 | 3769593            | 0.00 | 0.00 | 0.00 | 0.00 | 0.00 | 0.00 | 0.00 |
| Onsite Worker | 444368 | 3769641            | 0.00 | 0.00 | 0.00 | 0.00 | 0.00 | 0.00 | 0.00 |
| Onsite Worker | 444441 | 3769680            | 0.00 | 0.00 | 0.00 | 0.00 | 0.00 | 0.00 | 0.00 |
| Onsite Worker | 444341 | 3769707            | 0.00 | 0.00 | 0.00 | 0.00 | 0.00 | 0.00 | 0.00 |
| Onsite Worker | 444286 | 3769692            | 0.00 | 0.00 | 0.00 | 0.00 | 0.00 | 0.00 | 0.00 |
| Onsite Worker | 444232 | 3769766            | 0.00 | 0.00 | 0.00 | 0.00 | 0.00 | 0.00 | 0.00 |
| Onsite Worker | 444137 | 3769729            | 0.00 | 0.00 | 0.00 | 0.00 | 0.00 | 0.00 | 0.00 |
| Onsite Worker | 444127 | 3769357            | 0.00 | 0.00 | 0.00 | 0.00 | 0.00 | 0.00 | 0.00 |
| Onsite Worker | 444001 | 3769616            | 0.00 | 0.00 | 0.00 | 0.00 | 0.00 | 0.00 | 0.00 |
| Onsite Worker | 444796 | 3769653            | 0.00 | 0.00 | 0.00 | 0.00 | 0.00 | 0.00 | 0.00 |
| Onsite Worker | 444957 | 3769678            | 0.00 | 0.00 | 0.00 | 0.00 | 0.00 | 0.00 | 0.00 |
| Onsite Worker | 445654 | 3769495            | 0.00 | 0.00 | 0.00 | 0.00 | 0.00 | 0.00 | 0.00 |
| Onsite Worker | 445633 | 3769398            | 0.00 | 0.00 | 0.00 | 0.00 | 0.00 | 0.00 | 0.00 |
| Onsite Worker | 445568 | 3769700            | 0.00 | 0.00 | 0.00 | 0.00 | 0.00 | 0.00 | 0.00 |
| Onsite Worker | 446123 | 3769376            | 0.00 | 0.00 | 0.00 | 0.00 | 0.00 | 0.00 | 0.00 |
| Onsite Worker | 446110 | 3769504            | 0.00 | 0.00 | 0.00 | 0.00 | 0.00 | 0.00 | 0.00 |
| Onsite Worker | 446124 | 3769601            | 0.00 | 0.00 | 0.00 | 0.00 | 0.00 | 0.00 | 0.00 |
| Onsite Worker | 446128 | 3769681            | 0.00 | 0.00 | 0.00 | 0.00 | 0.00 | 0.00 | 0.00 |
| Onsite Worker | 446291 | 3769519            | 0.00 | 0.00 | 0.00 | 0.00 | 0.00 | 0.00 | 0.00 |
| Onsite Worker | 446393 | 3769599            | 0.00 | 0.00 | 0.00 | 0.00 | 0.00 | 0.00 | 0.00 |
| Onsite Worker | 446455 | 3769597            | 0.00 | 0.00 | 0.00 | 0.00 | 0.00 | 0.00 | 0.00 |
| Onsite Worker | 446483 | 3769528            | 0.00 | 0.00 | 0.00 | 0.00 | 0.00 | 0.00 | 0.00 |
| Onsite Worker | 446307 | 3769445            | 0.00 | 0.00 | 0.00 | 0.00 | 0.00 | 0.00 | 0.00 |
| Onsite Worker | 446644 | 3769436            | 0.00 | 0.00 | 0.00 | 0.00 | 0.00 | 0.00 | 0.00 |
| Onsite Worker | 446532 | 3769367            | 0.00 | 0.00 | 0.00 | 0.00 | 0.00 | 0.00 | 0.00 |
| Onsite Worker | 446608 | 3769373            | 0.00 | 0.00 | 0.00 | 0.00 | 0.00 | 0.00 | 0.00 |
| Onsite Worker | 446769 | 3769460            | 0.00 | 0.00 | 0.00 | 0.00 | 0.00 | 0.00 | 0.00 |
| Onsite Worker | 447203 | 3769414            | 0.00 | 0.00 | 0.00 | 0.00 | 0.00 | 0.00 | 0.00 |
| Onsite Worker | 447145 | 3769571            | 0.00 | 0.00 | 0.00 | 0.00 | 0.00 | 0.00 | 0.00 |
| Onsite Worker | 446990 | 3769579            | 0.00 | 0.00 | 0.00 | 0.00 | 0.00 | 0.00 | 0.00 |
| Onsite Worker | 447256 | 3769625            | 0.00 | 0.00 | 0.00 | 0.00 | 0.00 | 0.00 | 0.00 |
| Onsite Worker | 442659 | 3769073            | 0.00 | 0.00 | 0.00 | 0.00 | 0.00 | 0.00 | 0.00 |
| Onsite Worker | 442748 | 3769070            | 0.00 | 0.00 | 0.00 | 0.00 | 0.00 | 0.00 | 0.00 |
| Onsite Worker | 442858 | 3769073            | 0.00 | 0.00 | 0.00 | 0.00 | 0.00 | 0.00 | 0.00 |
| Onsite Worker | 442951 | 3769079            | 0.00 | 0.00 | 0.00 | 0.00 | 0.00 | 0.00 | 0.00 |
| Onsite Worker | 443098 | 3769168            | 0.00 | 0.00 | 0.00 | 0.00 | 0.00 | 0.00 | 0.00 |
| Onsite Worker | 443190 | 3769029            | 0.00 | 0.00 | 0.00 | 0.00 | 0.00 | 0.00 | 0.00 |
| Onsite Worker | 443130 | 3769162            | 0.00 | 0.00 | 0.00 | 0.00 | 0.00 | 0.00 | 0.00 |
| Onsite Worker | 443340 | 3769162            | 0.00 | 0.00 | 0.00 | 0.00 | 0.00 | 0.00 | 0.00 |
| Onsite Worker | 443340 | 3769021            | 0.00 | 0.00 | 0.00 | 0.00 | 0.00 | 0.00 | 0.00 |
|               | 443525 |                    | 0.00 | 0.00 | 0.00 | 0.00 | 0.00 | 0.00 | 0.00 |
| Onsite Worker |        | 3769119            |      |      | 0.00 |      | 0.00 | 0.00 | 0.00 |
| Onsite Worker | 443693 | 3768868<br>3768914 | 0.00 | 0.00 |      | 0.00 |      |      |      |
| Onsite Worker | 443800 |                    | 0.00 | 0.00 | 0.00 | 0.00 | 0.00 | 0.00 | 0.00 |
| Onsite Worker | 443863 | 3768978            | 0.00 | 0.00 | 0.00 | 0.00 | 0.00 | 0.00 | 0.00 |
| Onsite Worker | 444031 | 3769136            | 0.00 | 0.00 | 0.00 | 0.00 | 0.00 | 0.00 | 0.00 |
| Onsite Worker | 444305 | 3769050            | 0.00 | 0.00 | 0.00 | 0.00 | 0.00 | 0.00 | 0.01 |
| Onsite Worker | 444778 | 3769018            | 0.00 | 0.00 | 0.00 | 0.00 | 0.00 | 0.00 | 0.01 |
| Onsite Worker | 444897 | 3769015            | 0.00 | 0.00 | 0.00 | 0.00 | 0.00 | 0.00 | 0.01 |
| Onsite Worker | 445070 | 3769006            | 0.00 | 0.00 | 0.00 | 0.00 | 0.00 | 0.00 | 0.01 |
| Onsite Worker | 445613 | 3768992            | 0.00 | 0.00 | 0.00 | 0.00 | 0.00 | 0.00 | 0.01 |
| Onsite Worker | 445711 | 3768995            | 0.00 | 0.00 | 0.00 | 0.00 | 0.00 | 0.00 | 0.01 |
| Onsite Worker | 445804 | 3769001            | 0.00 | 0.00 | 0.00 | 0.00 | 0.00 | 0.00 | 0.00 |
| Onsite Worker | 445913 | 3768995            | 0.00 | 0.00 | 0.00 | 0.00 | 0.00 | 0.00 | 0.00 |
| Onsite Worker | 445728 | 3767932            | 0.00 | 0.00 | 0.00 | 0.00 | 0.00 | 0.00 | 0.01 |
| Onsite Worker | 445737 | 3767791            | 0.00 | 0.00 | 0.00 | 0.00 | 0.00 | 0.00 | 0.00 |
| Onsite Worker | 443364 | 3768091            | 0.00 | 0.00 | 0.00 | 0.00 | 0.00 | 0.00 | 0.01 |
|               |        |                    |      |      |      |      |      |      |      |

| Onsite Worker | 443517 | 3768004 | 0.00 | 0.00 | 0.00 | 0.00 | 0.01 | 0.01 | 0.02 |
|---------------|--------|---------|------|------|------|------|------|------|------|
| Onsite Worker | 443713 | 3768178 | 0.00 | 0.00 | 0.01 | 0.00 | 0.01 | 0.02 | 0.05 |
| Onsite Worker | 443909 | 3768143 | 0.01 | 0.01 | 0.08 | 0.03 | 0.19 | 0.20 | 0.53 |
| Onsite Worker | 443892 | 3768079 | 0.01 | 0.01 | 0.09 | 0.03 | 0.20 | 0.21 | 0.53 |
| Onsite Worker | 444007 | 3768155 | 0.01 | 0.01 | 0.09 | 0.03 | 0.20 | 0.21 | 0.56 |
| Onsite Worker | 444033 | 3768004 | 0.02 | 0.02 | 0.09 | 0.03 | 0.21 | 0.22 | 0.58 |
| Onsite Worker | 444501 | 3767872 | 0.21 | 0.14 | 0.00 | 0.00 | 0.00 | 0.00 | 0.37 |
| Onsite Worker | 444247 | 3768071 | 0.20 | 0.14 | 0.01 | 0.00 | 0.03 | 0.03 | 0.42 |

Onsite Worker

Onsite Worker

Onsite Worker

Onsite Worker

Onsite Worker

446980

447140

447328

446951

447145

3767442

3767439

3767442

3767277

3767263

0.00

0.00

0.00

0.00

0.00

0.00

0.00

0.00

0.00

0.00

0.00

0.00

0.00

0.00

0.00

0.00

0.00

0.00

0.00

0.00

0.00

0.00

0.00

0.00

0.00

0.00

0.00

0.00

0.00

0.00

0.00

0.00

0.00

0.00

0.00

| Onsite Worker | 447312 | 3767277 | 0.00 | 0.00 | 0.00 | 0.00 | 0.00 | 0.00 | 0.00 |
|---------------|--------|---------|------|------|------|------|------|------|------|
| Onsite Worker | 446552 | 3767022 | 0.00 | 0.00 | 0.00 | 0.00 | 0.00 | 0.00 | 0.00 |
| Onsite Worker | 446631 | 3766876 | 0.00 | 0.00 | 0.00 | 0.00 | 0.00 | 0.00 | 0.00 |
| Onsite Worker | 446600 | 3767544 | 0.00 | 0.00 | 0.00 | 0.00 | 0.00 | 0.00 | 0.00 |
| Onsite Worker | 446932 | 3767104 | 0.00 | 0.00 | 0.00 | 0.00 | 0.00 | 0.00 | 0.00 |
| Onsite Worker | 447921 | 3768348 | 0.00 | 0.00 | 0.00 | 0.00 | 0.00 | 0.00 | 0.00 |
| Onsite Worker | 447913 | 3768168 | 0.00 | 0.00 | 0.00 | 0.00 | 0.00 | 0.00 | 0.00 |
| Onsite Worker | 448042 | 3768107 | 0.00 | 0.00 | 0.00 | 0.00 | 0.00 | 0.00 | 0.00 |
| Onsite Worker | 448047 | 3768320 | 0.00 | 0.00 | 0.00 | 0.00 | 0.00 | 0.00 | 0.00 |
| Onsite Worker | 447937 | 3767968 | 0.00 | 0.00 | 0.00 | 0.00 | 0.00 | 0.00 | 0.00 |
| Onsite Worker | 447903 | 3768542 | 0.00 | 0.00 | 0.00 | 0.00 | 0.00 | 0.00 | 0.00 |
| Onsite Worker | 448073 | 3768534 | 0.00 | 0.00 | 0.00 | 0.00 | 0.00 | 0.00 | 0.00 |
| Onsite Worker | 448042 | 3768773 | 0.00 | 0.00 | 0.00 | 0.00 | 0.00 | 0.00 | 0.00 |
| Onsite Worker | 447727 | 3768794 | 0.00 | 0.00 | 0.00 | 0.00 | 0.00 | 0.00 | 0.00 |
| Onsite Worker | 447727 | 3768977 | 0.00 | 0.00 | 0.00 | 0.00 | 0.00 | 0.00 | 0.00 |
| Onsite Worker | 447926 | 3768909 | 0.00 | 0.00 | 0.00 | 0.00 | 0.00 | 0.00 | 0.00 |
| Onsite Worker | 447696 | 3769245 | 0.00 | 0.00 | 0.00 | 0.00 | 0.00 | 0.00 | 0.00 |
| Onsite Worker | 447887 | 3769250 | 0.00 | 0.00 | 0.00 | 0.00 | 0.00 | 0.00 | 0.00 |
| Onsite Worker | 447541 | 3769216 | 0.00 | 0.00 | 0.00 | 0.00 | 0.00 | 0.00 | 0.00 |
| Onsite Worker | 447308 | 3769237 | 0.00 | 0.00 | 0.00 | 0.00 | 0.00 | 0.00 | 0.00 |
| Onsite Worker | 442161 | 3769062 | 0.00 | 0.00 | 0.00 | 0.00 | 0.00 | 0.00 | 0.00 |
| Onsite Worker | 442164 | 3769146 | 0.00 | 0.00 | 0.00 | 0.00 | 0.00 | 0.00 | 0.00 |
| Onsite Worker | 442064 | 3769145 | 0.00 | 0.00 | 0.00 | 0.00 | 0.00 | 0.00 | 0.00 |
| Onsite Worker | 442063 | 3769053 | 0.00 | 0.00 | 0.00 | 0.00 | 0.00 | 0.00 | 0.00 |
| Onsite Worker | 442441 | 3769315 | 0.00 | 0.00 | 0.00 | 0.00 | 0.00 | 0.00 | 0.00 |
| Onsite Worker | 442498 | 3769317 | 0.00 | 0.00 | 0.00 | 0.00 | 0.00 | 0.00 | 0.00 |
| Onsite Worker | 442922 | 3769310 | 0.00 | 0.00 | 0.00 | 0.00 | 0.00 | 0.00 | 0.00 |
| Onsite Worker | 443012 | 3769315 | 0.00 | 0.00 | 0.00 | 0.00 | 0.00 | 0.00 | 0.00 |
| Onsite Worker | 442839 | 3769271 | 0.00 | 0.00 | 0.00 | 0.00 | 0.00 | 0.00 | 0.00 |
| Onsite Worker | 442663 | 3769305 | 0.00 | 0.00 | 0.00 | 0.00 | 0.00 | 0.00 | 0.00 |
| Onsite Worker | 442552 | 3769305 | 0.00 | 0.00 | 0.00 | 0.00 | 0.00 | 0.00 | 0.00 |
| Onsite Worker | 442606 | 3769304 | 0.00 | 0.00 | 0.00 | 0.00 | 0.00 | 0.00 | 0.00 |
| Onsite Worker | 443123 | 3769515 | 0.00 | 0.00 | 0.00 | 0.00 | 0.00 | 0.00 | 0.00 |
| Onsite Worker | 443235 | 3769522 | 0.00 | 0.00 | 0.00 | 0.00 | 0.00 | 0.00 | 0.00 |
| Onsite Worker | 443331 | 3769534 | 0.00 | 0.00 | 0.00 | 0.00 | 0.00 | 0.00 | 0.00 |
| Onsite Worker | 443336 | 3769488 | 0.00 | 0.00 | 0.00 | 0.00 | 0.00 | 0.00 | 0.00 |
| Onsite Worker | 443331 | 3769443 | 0.00 | 0.00 | 0.00 | 0.00 | 0.00 | 0.00 | 0.00 |
| Onsite Worker | 443328 | 3769400 | 0.00 | 0.00 | 0.00 | 0.00 | 0.00 | 0.00 | 0.00 |
| Onsite Worker | 443225 | 3769409 | 0.00 | 0.00 | 0.00 | 0.00 | 0.00 | 0.00 | 0.00 |
| Onsite Worker | 443231 | 3769447 | 0.00 | 0.00 | 0.00 | 0.00 | 0.00 | 0.00 | 0.00 |
| Onsite Worker | 443116 | 3769427 | 0.00 | 0.00 | 0.00 | 0.00 | 0.00 | 0.00 | 0.00 |
| Onsite Worker | 443451 | 3769430 | 0.00 | 0.00 | 0.00 | 0.00 | 0.00 | 0.00 | 0.00 |
| Onsite Worker | 443457 | 3769520 | 0.00 | 0.00 | 0.00 | 0.00 | 0.00 | 0.00 | 0.00 |
| Onsite Worker | 443449 | 3769588 | 0.00 | 0.00 | 0.00 | 0.00 | 0.00 | 0.00 | 0.00 |
| Onsite Worker | 443551 | 3769609 | 0.00 | 0.00 | 0.00 | 0.00 | 0.00 | 0.00 | 0.00 |
| Onsite Worker | 443569 | 3769505 | 0.00 | 0.00 | 0.00 | 0.00 | 0.00 | 0.00 | 0.00 |
| Onsite Worker | 443506 | 3769455 | 0.00 | 0.00 | 0.00 | 0.00 | 0.00 | 0.00 | 0.00 |
| Onsite Worker | 443519 | 3769403 | 0.00 | 0.00 | 0.00 | 0.00 | 0.00 | 0.00 | 0.00 |
| Onsite Worker | 443583 | 3769444 | 0.00 | 0.00 | 0.00 | 0.00 | 0.00 | 0.00 | 0.00 |
| Onsite Worker | 443781 | 3769458 | 0.00 | 0.00 | 0.00 | 0.00 | 0.00 | 0.00 | 0.00 |
| Onsite Worker | 443728 | 3769440 | 0.00 | 0.00 | 0.00 | 0.00 | 0.00 | 0.00 | 0.00 |
| Onsite Worker | 443686 | 3769530 | 0.00 | 0.00 | 0.00 | 0.00 | 0.00 | 0.00 | 0.00 |
| Onsite Worker | 443720 | 3769585 | 0.00 | 0.00 | 0.00 | 0.00 | 0.00 | 0.00 | 0.00 |
| Onsite Worker | 443792 | 3769580 | 0.00 | 0.00 | 0.00 | 0.00 | 0.00 | 0.00 | 0.00 |
| Onsite Worker | 443793 | 3769660 | 0.00 | 0.00 | 0.00 | 0.00 | 0.00 | 0.00 | 0.00 |
| Onsite Worker | 443721 | 3769645 | 0.00 | 0.00 | 0.00 | 0.00 | 0.00 | 0.00 | 0.00 |
| Onsite Worker | 443718 | 3769705 | 0.00 | 0.00 | 0.00 | 0.00 | 0.00 | 0.00 | 0.00 |
| Onsite Worker | 443846 | 3769642 | 0.00 | 0.00 | 0.00 | 0.00 | 0.00 | 0.00 | 0.00 |
| S.O.C. TTOING | 113040 | 3.03072 | 3.50 | 0.00 | 3.50 | 3.00 | 3.50 | 3.00 | 0.00 |

| Onsite Worker | 444214 | 3769619 | 0.00 | 0.00 | 0.00 | 0.00 | 0.00 | 0.00 | 0.00 |
|---------------|--------|---------|------|------|------|------|------|------|------|
| Onsite Worker | 444233 | 3769570 | 0.00 | 0.00 | 0.00 | 0.00 | 0.00 | 0.00 | 0.00 |
| Onsite Worker | 444284 | 3769593 | 0.00 | 0.00 | 0.00 | 0.00 | 0.00 | 0.00 | 0.00 |
| Onsite Worker | 444368 | 3769641 | 0.00 | 0.00 | 0.00 | 0.00 | 0.00 | 0.00 | 0.00 |
| Onsite Worker | 444441 | 3769680 | 0.00 | 0.00 | 0.00 | 0.00 | 0.00 | 0.00 | 0.00 |
| Onsite Worker | 444341 | 3769707 | 0.00 | 0.00 | 0.00 | 0.00 | 0.00 | 0.00 | 0.00 |
| Onsite Worker | 444286 | 3769692 | 0.00 | 0.00 | 0.00 | 0.00 | 0.00 | 0.00 | 0.00 |
| Onsite Worker | 444232 | 3769766 | 0.00 | 0.00 | 0.00 | 0.00 | 0.00 | 0.00 | 0.00 |
| Onsite Worker | 444137 | 3769729 | 0.00 | 0.00 | 0.00 | 0.00 | 0.00 | 0.00 | 0.00 |
| Onsite Worker | 444127 | 3769357 | 0.00 | 0.00 | 0.00 | 0.00 | 0.00 | 0.00 | 0.00 |
| Onsite Worker | 444001 | 3769616 | 0.00 | 0.00 | 0.00 | 0.00 | 0.00 | 0.00 | 0.00 |
| Onsite Worker | 444796 | 3769653 | 0.00 | 0.00 | 0.00 | 0.00 | 0.00 | 0.00 | 0.00 |
| Onsite Worker | 444957 | 3769678 | 0.00 | 0.00 | 0.00 | 0.00 | 0.00 | 0.00 | 0.00 |
| Onsite Worker | 445654 | 3769495 | 0.00 | 0.00 | 0.00 | 0.00 | 0.00 | 0.00 | 0.00 |
| Onsite Worker | 445633 | 3769398 | 0.00 | 0.00 | 0.00 | 0.00 | 0.00 | 0.00 | 0.00 |
| Onsite Worker | 445568 | 3769700 | 0.00 | 0.00 | 0.00 | 0.00 | 0.00 | 0.00 | 0.00 |
| Onsite Worker | 446123 | 3769376 | 0.00 | 0.00 | 0.00 | 0.00 | 0.00 | 0.00 | 0.00 |
| Onsite Worker | 446110 | 3769504 | 0.00 | 0.00 | 0.00 | 0.00 | 0.00 | 0.00 | 0.00 |
| Onsite Worker | 446124 | 3769601 | 0.00 | 0.00 | 0.00 | 0.00 | 0.00 | 0.00 | 0.00 |
| Onsite Worker | 446128 | 3769681 | 0.00 | 0.00 | 0.00 | 0.00 | 0.00 | 0.00 | 0.00 |
| Onsite Worker | 446291 | 3769519 | 0.00 | 0.00 | 0.00 | 0.00 | 0.00 | 0.00 | 0.00 |
| Onsite Worker | 446393 | 3769599 | 0.00 | 0.00 | 0.00 | 0.00 | 0.00 | 0.00 | 0.00 |
| Onsite Worker | 446455 | 3769597 | 0.00 | 0.00 | 0.00 | 0.00 | 0.00 | 0.00 | 0.00 |
| Onsite Worker | 446483 | 3769528 | 0.00 | 0.00 | 0.00 | 0.00 | 0.00 | 0.00 | 0.00 |
| Onsite Worker | 446307 | 3769445 | 0.00 | 0.00 | 0.00 | 0.00 | 0.00 | 0.00 | 0.00 |
| Onsite Worker | 446644 | 3769436 | 0.00 | 0.00 | 0.00 | 0.00 | 0.00 | 0.00 | 0.00 |
| Onsite Worker | 446532 | 3769367 | 0.00 | 0.00 | 0.00 | 0.00 | 0.00 | 0.00 | 0.00 |
| Onsite Worker | 446608 | 3769373 | 0.00 | 0.00 | 0.00 | 0.00 | 0.00 | 0.00 | 0.00 |
| Onsite Worker | 446769 | 3769460 | 0.00 | 0.00 | 0.00 | 0.00 | 0.00 | 0.00 | 0.00 |
| Onsite Worker | 447203 | 3769414 | 0.00 | 0.00 | 0.00 | 0.00 | 0.00 | 0.00 | 0.00 |
| Onsite Worker | 447145 | 3769571 | 0.00 | 0.00 | 0.00 | 0.00 | 0.00 | 0.00 | 0.00 |
| Onsite Worker | 446990 | 3769579 | 0.00 | 0.00 | 0.00 | 0.00 | 0.00 | 0.00 | 0.00 |
| Onsite Worker | 447256 | 3769625 | 0.00 | 0.00 | 0.00 | 0.00 | 0.00 | 0.00 | 0.00 |
| Onsite Worker | 442659 | 3769073 | 0.00 | 0.00 | 0.00 | 0.00 | 0.00 | 0.00 | 0.00 |
| Onsite Worker | 442748 | 3769070 | 0.00 | 0.00 | 0.00 | 0.00 | 0.00 | 0.00 | 0.00 |
| Onsite Worker | 442858 | 3769073 | 0.00 | 0.00 | 0.00 | 0.00 | 0.00 | 0.00 | 0.00 |
| Onsite Worker | 442951 | 3769079 | 0.00 | 0.00 | 0.00 | 0.00 | 0.00 | 0.00 | 0.00 |
| Onsite Worker | 443098 | 3769168 | 0.00 | 0.00 | 0.00 | 0.00 | 0.00 | 0.00 | 0.00 |
| Onsite Worker | 443190 | 3769029 | 0.00 | 0.00 | 0.00 | 0.00 | 0.00 | 0.00 | 0.00 |
| Onsite Worker | 443222 | 3769162 | 0.00 | 0.00 | 0.00 | 0.00 | 0.00 | 0.00 | 0.00 |
| Onsite Worker | 443340 | 3769142 | 0.00 | 0.00 | 0.00 | 0.00 | 0.00 | 0.00 | 0.00 |
| Onsite Worker | 443340 | 3769021 | 0.00 | 0.00 | 0.00 | 0.00 | 0.00 | 0.00 | 0.00 |
| Onsite Worker | 443525 | 3769119 | 0.00 | 0.00 | 0.00 | 0.00 | 0.00 | 0.00 | 0.00 |
| Onsite Worker | 443693 | 3768868 | 0.00 | 0.00 | 0.00 | 0.00 | 0.00 | 0.00 | 0.00 |
| Onsite Worker | 443800 | 3768914 | 0.00 | 0.00 | 0.00 | 0.00 | 0.00 | 0.00 | 0.00 |
| Onsite Worker | 443863 | 3768978 | 0.00 | 0.00 | 0.00 | 0.00 | 0.00 | 0.00 | 0.00 |
| Onsite Worker | 444031 | 3769136 | 0.00 | 0.00 | 0.00 | 0.00 | 0.00 | 0.00 | 0.00 |
| Onsite Worker | 444305 | 3769050 | 0.00 | 0.00 | 0.00 | 0.00 | 0.00 | 0.00 | 0.00 |
| Onsite Worker | 444778 | 3769018 | 0.00 | 0.00 | 0.00 | 0.00 | 0.00 | 0.00 | 0.00 |
| Onsite Worker | 444897 | 3769015 | 0.00 | 0.00 | 0.00 | 0.00 | 0.00 | 0.00 | 0.00 |
| Onsite Worker | 445070 | 3769006 | 0.00 | 0.00 | 0.00 | 0.00 | 0.00 | 0.00 | 0.00 |
| Onsite Worker | 445613 | 3768992 | 0.00 | 0.00 | 0.00 | 0.00 | 0.00 | 0.00 | 0.00 |
| Onsite Worker | 445711 | 3768995 | 0.00 | 0.00 | 0.00 | 0.00 | 0.00 | 0.00 | 0.00 |
| Onsite Worker | 445804 | 3769001 | 0.00 | 0.00 | 0.00 | 0.00 | 0.00 | 0.00 | 0.00 |
| Onsite Worker | 445913 | 3768995 | 0.00 | 0.00 | 0.00 | 0.00 | 0.00 | 0.00 | 0.00 |
| Onsite Worker | 445728 | 3767932 | 0.00 | 0.00 | 0.00 | 0.00 | 0.00 | 0.00 | 0.00 |
| Onsite Worker | 445737 | 3767791 | 0.00 | 0.00 | 0.00 | 0.00 | 0.00 | 0.00 | 0.00 |
| Onsite Worker | 443757 | 3768091 | 0.00 | 0.00 | 0.00 | 0.00 | 0.00 | 0.00 | 0.00 |
| SHOILE WOLKE  | 773304 | 3,00031 | 0.00 | 0.00 | 5.00 | 3.00 | 5.00 | 5.00 | 0.00 |

| Onsite Worker | 443517 | 3768004 | 0.00 | 0.00 | 0.00 | 0.00 | 0.00 | 0.00 | 0.00 |
|---------------|--------|---------|------|------|------|------|------|------|------|
| Onsite Worker | 443713 | 3768178 | 0.00 | 0.00 | 0.00 | 0.00 | 0.00 | 0.00 | 0.00 |
| Onsite Worker | 443909 | 3768143 | 0.00 | 0.00 | 0.00 | 0.00 | 0.01 | 0.01 | 0.01 |
| Onsite Worker | 443892 | 3768079 | 0.00 | 0.00 | 0.00 | 0.00 | 0.01 | 0.01 | 0.01 |
| Onsite Worker | 444007 | 3768155 | 0.00 | 0.00 | 0.00 | 0.00 | 0.01 | 0.01 | 0.01 |
| Onsite Worker | 444033 | 3768004 | 0.00 | 0.00 | 0.00 | 0.00 | 0.01 | 0.01 | 0.01 |
| Onsite Worker | 444501 | 3767872 | 0.01 | 0.01 | 0.00 | 0.00 | 0.00 | 0.00 | 0.01 |
| Onsite Worker | 444247 | 3768071 | 0.01 | 0.01 | 0.00 | 0.00 | 0.00 | 0.00 | 0.01 |

|                |           |                |      | or   |      |      |      | C    | iffsite Worker |
|----------------|-----------|----------------|------|------|------|------|------|------|----------------|
|                |           | m Construction |      |      |      |      |      |      | Residence      |
| Receptor Type  | UTM X (m) | UTM Y (m)      | 2023 | 2024 | 2025 | 2026 | 2027 | 2028 | Cancer Risk    |
| Offsite Worker | 443,250   | 3,766,800      | 0.00 | 0.00 | 0.00 | 0.00 | 0.00 | 0.00 | 0.01           |
| Offsite Worker | 443,300   | 3,766,800      | 0.00 | 0.00 | 0.00 | 0.00 | 0.00 | 0.00 | 0.01           |
| Offsite Worker | 443,350   | 3,766,800      | 0.00 | 0.00 | 0.00 | 0.00 | 0.00 | 0.00 | 0.01           |
| Offsite Worker | 443,400   | 3,766,800      | 0.00 | 0.00 | 0.00 | 0.00 | 0.00 | 0.00 | 0.01           |
| Offsite Worker | 443,450   | 3,766,800      | 0.00 | 0.00 | 0.00 | 0.00 | 0.00 | 0.00 | 0.01           |
| Offsite Worker | 443,500   | 3,766,800      | 0.00 | 0.00 | 0.00 | 0.00 | 0.00 | 0.00 | 0.01           |
| Offsite Worker | 443,550   | 3,766,800      | 0.00 | 0.00 | 0.00 | 0.00 | 0.00 | 0.00 | 0.01           |
| Offsite Worker | 443,650   | 3,766,800      | 0.00 | 0.00 | 0.00 | 0.00 | 0.00 | 0.00 | 0.01           |
| Offsite Worker | 443,700   | 3,766,800      | 0.00 | 0.00 | 0.00 | 0.00 | 0.00 | 0.00 | 0.01           |
| Offsite Worker | 443,750   | 3,766,800      | 0.00 | 0.00 | 0.00 | 0.00 | 0.00 | 0.00 | 0.01           |
| Offsite Worker | 443,800   | 3,766,800      | 0.00 | 0.00 | 0.00 | 0.00 | 0.00 | 0.00 | 0.01           |
| Offsite Worker | 443,850   | 3,766,800      | 0.00 | 0.00 | 0.00 | 0.00 | 0.00 | 0.00 | 0.01           |
| Offsite Worker | 443,900   | 3,766,800      | 0.00 | 0.00 | 0.00 | 0.00 | 0.00 | 0.00 | 0.01           |
| Offsite Worker | 443,950   | 3,766,800      | 0.00 | 0.00 | 0.00 | 0.00 | 0.00 | 0.00 | 0.01           |
| Offsite Worker | 444,000   | 3,766,800      | 0.00 | 0.00 | 0.00 | 0.00 | 0.00 | 0.00 | 0.01           |
| Offsite Worker | 443,250   | 3,766,850      | 0.00 | 0.00 | 0.00 | 0.00 | 0.00 | 0.00 | 0.01           |
| Offsite Worker | 443,300   | 3,766,850      | 0.00 | 0.00 | 0.00 | 0.00 | 0.00 | 0.00 | 0.01           |
| Offsite Worker | 443,350   | 3,766,850      | 0.00 | 0.00 | 0.00 | 0.00 | 0.00 | 0.00 | 0.01           |
| Offsite Worker | 443,400   | 3,766,850      | 0.00 | 0.00 | 0.00 | 0.00 | 0.00 | 0.00 | 0.01           |
| Offsite Worker | 443,450   | 3,766,850      | 0.00 | 0.00 | 0.00 | 0.00 | 0.00 | 0.00 | 0.01           |
| Offsite Worker | 443,500   | 3,766,850      | 0.00 | 0.00 | 0.00 | 0.00 | 0.00 | 0.00 | 0.01           |
| Offsite Worker | 443,550   | 3,766,850      | 0.00 | 0.00 | 0.00 | 0.00 | 0.00 | 0.00 | 0.01           |
| Offsite Worker | 443,650   | 3,766,850      | 0.00 | 0.00 | 0.00 | 0.00 | 0.00 | 0.00 | 0.01           |
| Offsite Worker | 443,700   | 3,766,850      | 0.00 | 0.00 | 0.00 | 0.00 | 0.00 | 0.00 | 0.01           |
| Offsite Worker | 443,750   | 3,766,850      | 0.00 | 0.00 | 0.00 | 0.00 | 0.00 | 0.00 | 0.01           |
| Offsite Worker | 443,800   | 3,766,850      | 0.00 | 0.00 | 0.00 | 0.00 | 0.00 | 0.00 | 0.01           |
| Offsite Worker | 443,850   | 3,766,850      | 0.00 | 0.00 | 0.00 | 0.00 | 0.00 | 0.00 | 0.01           |
| Offsite Worker | 443,900   | 3,766,850      | 0.00 | 0.00 | 0.00 | 0.00 | 0.00 | 0.00 | 0.01           |
| Offsite Worker | 443,950   | 3,766,850      | 0.00 | 0.00 | 0.00 | 0.00 | 0.00 | 0.00 | 0.01           |
| Offsite Worker | 444,000   | 3,766,850      | 0.00 | 0.00 | 0.00 | 0.00 | 0.00 | 0.00 | 0.01           |
| Offsite Worker | 443,250   | 3,766,900      | 0.00 | 0.00 | 0.00 | 0.00 | 0.00 | 0.00 | 0.01           |
| Offsite Worker | 443,300   | 3,766,900      | 0.00 | 0.00 | 0.00 | 0.00 | 0.00 | 0.00 | 0.01           |
| Offsite Worker | 443,350   | 3,766,900      | 0.00 | 0.00 | 0.00 | 0.00 | 0.00 | 0.00 | 0.01           |
| Offsite Worker | 443,400   | 3,766,900      | 0.00 | 0.00 | 0.00 | 0.00 | 0.00 | 0.00 | 0.01           |
| Offsite Worker | 443,450   | 3,766,900      | 0.00 | 0.00 | 0.00 | 0.00 | 0.00 | 0.00 | 0.01           |
| Offsite Worker | 443,500   | 3,766,900      | 0.00 | 0.00 | 0.00 | 0.00 | 0.00 | 0.00 | 0.01           |
| Offsite Worker | 443,550   | 3,766,900      | 0.00 | 0.00 | 0.00 | 0.00 | 0.00 | 0.00 | 0.01           |
| Offsite Worker | 443,650   | 3,766,900      | 0.00 | 0.00 | 0.00 | 0.00 | 0.00 | 0.00 | 0.01           |
| Offsite Worker | 443,700   | 3,766,900      | 0.00 | 0.00 | 0.00 | 0.00 | 0.00 | 0.00 | 0.01           |
| Offsite Worker | 443,750   | 3,766,900      | 0.00 | 0.00 | 0.00 | 0.00 | 0.00 | 0.00 | 0.01           |
| Offsite Worker | 443,800   | 3,766,900      | 0.00 | 0.00 | 0.00 | 0.00 | 0.00 | 0.00 | 0.01           |
| Offsite Worker | 443,850   | 3,766,900      | 0.00 | 0.00 | 0.00 | 0.00 | 0.00 | 0.00 | 0.01           |
| Offsite Worker | 443900    | 3766900        | 0.00 | 0.00 | 0.00 | 0.00 | 0.00 | 0.00 | 0.01           |
| Offsite Worker | 443950    | 3766900        | 0.00 | 0.00 | 0.00 | 0.00 | 0.00 | 0.00 | 0.01           |
| Offsite Worker | 444000    | 3766900        | 0.00 | 0.00 | 0.00 | 0.00 | 0.00 | 0.00 | 0.01           |
| Offsite Worker | 443250    | 3766950        | 0.00 | 0.00 | 0.00 | 0.00 | 0.00 | 0.00 | 0.01           |
| Offsite Worker | 443300    | 3766950        | 0.00 | 0.00 | 0.00 | 0.00 | 0.00 | 0.00 | 0.01           |
| Offsite Worker | 443350    | 3766950        | 0.00 | 0.00 | 0.00 | 0.00 | 0.00 | 0.00 | 0.01           |
| Offsite Worker | 443400    | 3766950        | 0.00 | 0.00 | 0.00 | 0.00 | 0.00 | 0.00 | 0.01           |
| Offsite Worker | 443450    | 3766950        | 0.00 | 0.00 | 0.00 | 0.00 | 0.00 | 0.00 | 0.01           |
| Offsite Worker | 443500    | 3766950        | 0.00 | 0.00 | 0.00 | 0.00 | 0.00 | 0.00 | 0.01           |
| Offsite Worker | 443550    | 3766950        | 0.00 | 0.00 | 0.00 | 0.00 | 0.00 | 0.00 | 0.01           |
| Offsite Worker | 443650    | 3766950        | 0.00 | 0.00 | 0.00 | 0.00 | 0.00 | 0.00 | 0.01           |
| Offsite Worker | 443700    | 3766950        | 0.00 | 0.00 | 0.00 | 0.00 | 0.00 | 0.00 | 0.01           |
| Offsite Worker | 443750    | 3766950        | 0.00 | 0.00 | 0.00 | 0.00 | 0.00 | 0.00 | 0.01           |

| Offsite Worker | 443800 | 3766950 | 0.00 | 0.00 | 0.00 | 0.00 | 0.00 | 0.00 | 0.01 |
|----------------|--------|---------|------|------|------|------|------|------|------|
| Offsite Worker | 443850 | 3766950 | 0.00 | 0.00 | 0.00 | 0.00 | 0.00 | 0.00 | 0.01 |
| Offsite Worker | 443900 | 3766950 | 0.00 | 0.00 | 0.00 | 0.00 | 0.00 | 0.00 | 0.01 |
| Offsite Worker | 443950 | 3766950 | 0.00 | 0.00 | 0.00 | 0.00 | 0.00 | 0.00 | 0.01 |
| Offsite Worker | 444000 | 3766950 | 0.00 | 0.00 | 0.00 | 0.00 | 0.00 | 0.00 | 0.01 |
| Offsite Worker | 443250 | 3767000 | 0.00 | 0.00 | 0.00 | 0.00 | 0.00 | 0.00 | 0.01 |
| Offsite Worker | 443300 | 3767000 | 0.00 | 0.00 | 0.00 | 0.00 | 0.00 | 0.00 | 0.01 |
| Offsite Worker | 443350 | 3767000 | 0.00 | 0.00 | 0.00 | 0.00 | 0.00 | 0.00 | 0.01 |
| Offsite Worker | 443400 | 3767000 | 0.00 | 0.00 | 0.00 | 0.00 | 0.00 | 0.00 | 0.01 |
| Offsite Worker | 443450 | 3767000 | 0.00 | 0.00 | 0.00 | 0.00 | 0.00 | 0.00 | 0.01 |
| Offsite Worker | 443500 | 3767000 | 0.00 | 0.00 | 0.00 | 0.00 | 0.00 | 0.00 | 0.01 |
| Offsite Worker | 443550 | 3767000 | 0.00 | 0.00 | 0.00 | 0.00 | 0.00 | 0.00 | 0.01 |
| Offsite Worker | 443650 | 3767000 | 0.00 | 0.00 | 0.00 | 0.00 | 0.00 | 0.00 | 0.01 |
| Offsite Worker | 443700 | 3767000 | 0.00 | 0.00 | 0.00 | 0.00 | 0.00 | 0.00 | 0.01 |
| Offsite Worker | 443750 | 3767000 | 0.00 | 0.00 | 0.00 | 0.00 | 0.00 | 0.00 | 0.01 |
| Offsite Worker | 443800 | 3767000 | 0.00 | 0.00 | 0.00 | 0.00 | 0.00 | 0.00 | 0.01 |
| Offsite Worker | 443850 | 3767000 | 0.00 | 0.00 | 0.00 | 0.00 | 0.00 | 0.00 | 0.01 |
| Offsite Worker | 443900 | 3767000 | 0.00 | 0.00 | 0.00 | 0.00 | 0.00 | 0.00 | 0.01 |
| Offsite Worker | 443950 | 3767000 | 0.00 | 0.00 | 0.00 | 0.00 | 0.00 | 0.00 | 0.01 |
| Offsite Worker | 444000 | 3767000 | 0.00 | 0.00 | 0.00 | 0.00 | 0.00 | 0.00 | 0.01 |
| Offsite Worker | 443250 | 3767050 | 0.00 | 0.00 | 0.00 | 0.00 | 0.00 | 0.00 | 0.01 |
| Offsite Worker | 443300 | 3767050 | 0.00 | 0.00 | 0.00 | 0.00 | 0.00 | 0.00 | 0.01 |
| Offsite Worker | 443350 | 3767050 | 0.00 | 0.00 | 0.00 | 0.00 | 0.00 | 0.00 | 0.01 |
| Offsite Worker | 443400 | 3767050 | 0.00 | 0.00 | 0.00 | 0.00 | 0.00 | 0.00 | 0.01 |
| Offsite Worker | 443450 | 3767050 | 0.00 | 0.00 | 0.00 | 0.00 | 0.00 | 0.00 | 0.01 |
| Offsite Worker | 443500 | 3767050 | 0.00 | 0.00 | 0.00 | 0.00 | 0.00 | 0.00 | 0.01 |
| Offsite Worker | 443550 | 3767050 | 0.00 | 0.00 | 0.00 | 0.00 | 0.00 | 0.00 | 0.01 |
| Offsite Worker | 443650 | 3767050 | 0.00 | 0.00 | 0.00 | 0.00 | 0.00 | 0.00 | 0.01 |
| Offsite Worker | 443700 | 3767050 | 0.00 | 0.00 | 0.00 | 0.00 | 0.00 | 0.00 | 0.01 |
| Offsite Worker | 443750 | 3767050 | 0.00 | 0.00 | 0.00 | 0.00 | 0.00 | 0.00 | 0.01 |
| Offsite Worker | 443800 | 3767050 | 0.00 | 0.00 | 0.00 | 0.00 | 0.00 | 0.00 | 0.01 |
| Offsite Worker | 443850 | 3767050 | 0.00 | 0.00 | 0.00 | 0.00 | 0.00 | 0.00 | 0.01 |
| Offsite Worker | 443900 | 3767050 | 0.00 | 0.00 | 0.00 | 0.00 | 0.00 | 0.00 | 0.01 |
| Offsite Worker | 443950 | 3767050 | 0.00 | 0.00 | 0.00 | 0.00 | 0.00 | 0.00 | 0.01 |
| Offsite Worker | 444000 | 3767050 | 0.00 | 0.00 | 0.00 | 0.00 | 0.00 | 0.00 | 0.01 |
| Offsite Worker | 443250 | 3767100 | 0.00 | 0.00 | 0.00 | 0.00 | 0.00 | 0.00 | 0.01 |
| Offsite Worker | 443300 | 3767100 | 0.00 | 0.00 | 0.00 | 0.00 | 0.00 | 0.00 | 0.01 |
| Offsite Worker | 443350 | 3767100 | 0.00 | 0.00 | 0.00 | 0.00 | 0.00 | 0.00 | 0.01 |
| Offsite Worker | 443400 | 3767100 | 0.00 | 0.00 | 0.00 | 0.00 | 0.00 | 0.00 | 0.01 |
| Offsite Worker | 443450 | 3767100 | 0.00 | 0.00 | 0.00 | 0.00 | 0.00 | 0.00 | 0.01 |
| Offsite Worker | 443500 | 3767100 | 0.00 | 0.00 | 0.00 | 0.00 | 0.00 | 0.00 | 0.01 |
| Offsite Worker | 443550 | 3767100 | 0.00 | 0.00 | 0.00 | 0.00 | 0.00 | 0.00 | 0.01 |
| Offsite Worker | 443650 | 3767100 | 0.00 | 0.00 | 0.00 | 0.00 | 0.00 | 0.00 | 0.01 |
| Offsite Worker | 443700 | 3767100 | 0.00 | 0.00 | 0.00 | 0.00 | 0.00 | 0.00 | 0.01 |
| Offsite Worker | 443750 | 3767100 | 0.00 | 0.00 | 0.00 | 0.00 | 0.00 | 0.00 | 0.01 |
| Offsite Worker | 443800 | 3767100 | 0.00 | 0.00 | 0.00 | 0.00 | 0.00 | 0.00 | 0.01 |
| Offsite Worker | 443850 | 3767100 | 0.00 | 0.00 | 0.00 | 0.00 | 0.00 | 0.00 | 0.01 |
| Offsite Worker | 443900 | 3767100 | 0.00 | 0.00 | 0.00 | 0.00 | 0.00 | 0.00 | 0.01 |
| Offsite Worker | 443950 | 3767100 | 0.00 | 0.00 | 0.00 | 0.00 | 0.00 | 0.00 | 0.01 |
| Offsite Worker | 444000 | 3767100 | 0.00 | 0.00 | 0.00 | 0.00 | 0.00 | 0.00 | 0.01 |
| Offsite Worker | 443250 | 3767150 | 0.00 | 0.00 | 0.00 | 0.00 | 0.00 | 0.00 | 0.01 |
| Offsite Worker | 443300 | 3767150 | 0.00 | 0.00 | 0.00 | 0.00 | 0.00 | 0.00 | 0.01 |
| Offsite Worker | 443350 | 3767150 | 0.00 | 0.00 | 0.00 | 0.00 | 0.00 | 0.00 | 0.01 |
| Offsite Worker | 443400 | 3767150 | 0.00 | 0.00 | 0.00 | 0.00 | 0.00 | 0.00 | 0.01 |
| Offsite Worker | 443450 | 3767150 | 0.00 | 0.00 | 0.00 | 0.00 | 0.00 | 0.00 | 0.01 |
| Offsite Worker | 443500 | 3767150 | 0.00 | 0.00 | 0.00 | 0.00 | 0.00 | 0.00 | 0.01 |
| Offsite Worker | 443550 | 3767150 | 0.00 | 0.00 | 0.00 | 0.00 | 0.00 | 0.00 | 0.01 |
| Offsite Worker | 443650 | 3767150 | 0.00 | 0.00 | 0.00 | 0.00 | 0.00 | 0.00 | 0.01 |
|                |        |         |      |      |      |      |      |      |      |

| Official Manham | 442700 | 2767450 | 0.00 | 0.00 | 0.00 | 0.00 | 0.00 | 0.00 | 0.01 |
|-----------------|--------|---------|------|------|------|------|------|------|------|
| Offsite Worker  | 443700 | 3767150 | 0.00 | 0.00 | 0.00 | 0.00 | 0.00 | 0.00 | 0.01 |
| Offsite Worker  | 443750 | 3767150 | 0.01 | 0.00 | 0.00 | 0.00 | 0.00 | 0.00 | 0.01 |
| Offsite Worker  | 443800 | 3767150 | 0.01 | 0.00 | 0.00 | 0.00 | 0.00 | 0.00 | 0.01 |
| Offsite Worker  | 443850 | 3767150 | 0.01 | 0.00 | 0.00 | 0.00 | 0.00 | 0.00 | 0.01 |
| Offsite Worker  | 443900 | 3767150 | 0.01 | 0.00 | 0.00 | 0.00 | 0.00 | 0.00 | 0.01 |
| Offsite Worker  | 443950 | 3767150 | 0.01 | 0.00 | 0.00 | 0.00 | 0.00 | 0.00 | 0.01 |
| Offsite Worker  | 444000 | 3767150 | 0.01 | 0.00 | 0.00 | 0.00 | 0.00 | 0.00 | 0.01 |
| Offsite Worker  | 443250 | 3767200 | 0.00 | 0.00 | 0.00 | 0.00 | 0.00 | 0.00 | 0.01 |
| Offsite Worker  | 443300 | 3767200 | 0.00 | 0.00 | 0.00 | 0.00 | 0.00 | 0.00 | 0.01 |
| Offsite Worker  | 443350 | 3767200 | 0.00 | 0.00 | 0.00 | 0.00 | 0.00 | 0.00 | 0.01 |
| Offsite Worker  | 443400 | 3767200 | 0.00 | 0.00 | 0.00 | 0.00 | 0.00 | 0.00 | 0.01 |
| Offsite Worker  | 443450 | 3767200 | 0.00 | 0.00 | 0.00 | 0.00 | 0.00 | 0.00 | 0.01 |
| Offsite Worker  | 443500 | 3767200 | 0.00 | 0.00 | 0.00 | 0.00 | 0.00 | 0.00 | 0.01 |
| Offsite Worker  | 443550 | 3767200 | 0.00 | 0.00 | 0.00 | 0.00 | 0.00 | 0.00 | 0.01 |
| Offsite Worker  | 443650 | 3767200 | 0.00 | 0.00 | 0.00 | 0.00 | 0.00 | 0.00 | 0.02 |
| Offsite Worker  | 443700 | 3767200 | 0.01 | 0.00 | 0.00 | 0.00 | 0.00 | 0.00 | 0.02 |
| Offsite Worker  | 443750 | 3767200 | 0.01 | 0.00 | 0.00 | 0.00 | 0.00 | 0.00 | 0.02 |
| Offsite Worker  | 443800 | 3767200 | 0.01 | 0.00 | 0.00 | 0.00 | 0.00 | 0.00 | 0.02 |
| Offsite Worker  | 443850 | 3767200 | 0.01 | 0.00 | 0.00 | 0.00 | 0.00 | 0.00 | 0.02 |
| Offsite Worker  | 443900 | 3767200 | 0.01 | 0.00 | 0.00 | 0.00 | 0.00 | 0.00 | 0.02 |
| Offsite Worker  | 443950 | 3767200 | 0.01 | 0.00 | 0.00 | 0.00 | 0.00 | 0.00 | 0.02 |
| Offsite Worker  | 444000 | 3767200 | 0.01 | 0.00 | 0.00 | 0.00 | 0.00 | 0.00 | 0.02 |
| Offsite Worker  | 443250 |         | 0.00 | 0.00 | 0.00 | 0.00 | 0.00 | 0.00 | 0.02 |
|                 |        | 3767250 |      |      |      |      |      |      |      |
| Offsite Worker  | 443300 | 3767250 | 0.00 | 0.00 | 0.00 | 0.00 | 0.00 | 0.00 | 0.01 |
| Offsite Worker  | 443350 | 3767250 | 0.00 | 0.00 | 0.00 | 0.00 | 0.00 | 0.00 | 0.01 |
| Offsite Worker  | 443400 | 3767250 | 0.00 | 0.00 | 0.00 | 0.00 | 0.00 | 0.00 | 0.01 |
| Offsite Worker  | 443450 | 3767250 | 0.00 | 0.00 | 0.00 | 0.00 | 0.00 | 0.00 | 0.01 |
| Offsite Worker  | 443500 | 3767250 | 0.00 | 0.00 | 0.00 | 0.00 | 0.00 | 0.00 | 0.02 |
| Offsite Worker  | 443550 | 3767250 | 0.00 | 0.00 | 0.00 | 0.00 | 0.00 | 0.00 | 0.02 |
| Offsite Worker  | 443650 | 3767250 | 0.01 | 0.00 | 0.00 | 0.00 | 0.00 | 0.00 | 0.02 |
| Offsite Worker  | 443700 | 3767250 | 0.01 | 0.00 | 0.00 | 0.00 | 0.00 | 0.00 | 0.02 |
| Offsite Worker  | 443750 | 3767250 | 0.01 | 0.00 | 0.00 | 0.00 | 0.00 | 0.00 | 0.02 |
| Offsite Worker  | 443800 | 3767250 | 0.01 | 0.00 | 0.00 | 0.00 | 0.00 | 0.00 | 0.02 |
| Offsite Worker  | 443850 | 3767250 | 0.01 | 0.00 | 0.00 | 0.00 | 0.00 | 0.00 | 0.02 |
| Offsite Worker  | 443900 | 3767250 | 0.01 | 0.00 | 0.00 | 0.00 | 0.00 | 0.00 | 0.02 |
| Offsite Worker  | 443950 | 3767250 | 0.01 | 0.00 | 0.00 | 0.00 | 0.00 | 0.00 | 0.02 |
| Offsite Worker  | 444000 | 3767250 | 0.01 | 0.00 | 0.00 | 0.00 | 0.00 | 0.00 | 0.02 |
| Offsite Worker  | 443250 | 3767300 | 0.00 | 0.00 | 0.00 | 0.00 | 0.00 | 0.00 | 0.01 |
| Offsite Worker  | 443300 | 3767300 | 0.00 | 0.00 | 0.00 | 0.00 | 0.00 | 0.00 | 0.01 |
| Offsite Worker  | 443350 | 3767300 | 0.00 | 0.00 | 0.00 | 0.00 | 0.00 | 0.00 | 0.01 |
| Offsite Worker  | 443400 | 3767300 | 0.00 | 0.00 | 0.00 | 0.00 | 0.00 | 0.00 | 0.01 |
| Offsite Worker  | 443450 | 3767300 | 0.00 | 0.00 | 0.00 | 0.00 | 0.00 | 0.00 | 0.02 |
| Offsite Worker  | 443500 | 3767300 | 0.00 | 0.00 | 0.00 | 0.00 | 0.00 | 0.00 | 0.02 |
| Offsite Worker  | 443550 | 3767300 | 0.00 | 0.00 | 0.00 | 0.00 | 0.00 | 0.00 | 0.02 |
| Offsite Worker  | 443650 | 3767300 | 0.01 | 0.00 | 0.00 | 0.00 | 0.00 | 0.00 | 0.02 |
| Offsite Worker  | 443700 | 3767300 | 0.01 | 0.00 | 0.00 | 0.00 | 0.00 | 0.00 | 0.02 |
| Offsite Worker  | 443750 | 3767300 | 0.01 | 0.00 | 0.00 | 0.00 | 0.00 | 0.00 | 0.02 |
| Offsite Worker  | 443800 | 3767300 | 0.01 | 0.00 | 0.00 | 0.00 | 0.00 | 0.00 | 0.02 |
| Offsite Worker  | 443850 | 3767300 | 0.01 | 0.00 | 0.00 | 0.00 | 0.00 | 0.00 | 0.02 |
| Offsite Worker  | 443900 | 3767300 | 0.01 | 0.00 | 0.00 | 0.00 | 0.00 | 0.00 | 0.02 |
| Offsite Worker  | 443950 | 3767300 | 0.01 | 0.00 | 0.00 | 0.00 | 0.00 | 0.00 | 0.02 |
|                 |        |         |      |      |      |      |      |      |      |
| Offsite Worker  | 444000 | 3767300 | 0.01 | 0.01 | 0.00 | 0.00 | 0.00 | 0.00 | 0.02 |
| Offsite Worker  | 443250 | 3767350 | 0.00 | 0.00 | 0.00 | 0.00 | 0.00 | 0.00 | 0.01 |
| Offsite Worker  | 443300 | 3767350 | 0.00 | 0.00 | 0.00 | 0.00 | 0.00 | 0.00 | 0.01 |
| Offsite Worker  | 443350 | 3767350 | 0.00 | 0.00 | 0.00 | 0.00 | 0.00 | 0.00 | 0.01 |
| Offsite Worker  | 443400 | 3767350 | 0.00 | 0.00 | 0.00 | 0.00 | 0.00 | 0.00 | 0.02 |
| Offsite Worker  | 443450 | 3767350 | 0.00 | 0.00 | 0.00 | 0.00 | 0.00 | 0.00 | 0.02 |
| Offsite Worker  | 443500 | 3767350 | 0.00 | 0.00 | 0.00 | 0.00 | 0.00 | 0.00 | 0.02 |
|                 |        |         |      |      |      |      |      |      |      |

| Office Western | 442550 | 2767250 | 0.00 | 0.00 | 0.00 | 0.00 | 0.00 | 0.00 | 0.00 |
|----------------|--------|---------|------|------|------|------|------|------|------|
| Offsite Worker | 443550 | 3767350 | 0.00 | 0.00 | 0.00 | 0.00 | 0.00 | 0.00 | 0.02 |
| Offsite Worker | 443650 | 3767350 | 0.01 | 0.00 | 0.00 | 0.00 | 0.00 | 0.00 | 0.02 |
| Offsite Worker | 443700 | 3767350 | 0.01 | 0.00 | 0.00 | 0.00 | 0.00 | 0.00 | 0.02 |
| Offsite Worker | 443750 | 3767350 | 0.01 | 0.00 | 0.00 | 0.00 | 0.00 | 0.00 | 0.02 |
| Offsite Worker | 443800 | 3767350 | 0.01 | 0.00 | 0.00 | 0.00 | 0.00 | 0.00 | 0.02 |
| Offsite Worker | 443850 | 3767350 | 0.01 | 0.00 | 0.00 | 0.00 | 0.00 | 0.00 | 0.02 |
| Offsite Worker | 443900 | 3767350 | 0.01 | 0.01 | 0.00 | 0.00 | 0.00 | 0.00 | 0.02 |
| Offsite Worker | 443950 | 3767350 | 0.01 | 0.01 | 0.00 | 0.00 | 0.00 | 0.00 | 0.02 |
| Offsite Worker | 444000 | 3767350 | 0.01 | 0.01 | 0.00 | 0.00 | 0.00 | 0.00 | 0.02 |
| Offsite Worker | 443250 | 3767400 | 0.00 | 0.00 | 0.00 | 0.00 | 0.00 | 0.00 | 0.01 |
| Offsite Worker | 443300 | 3767400 | 0.00 | 0.00 | 0.00 | 0.00 | 0.00 | 0.00 | 0.01 |
| Offsite Worker | 443350 | 3767400 | 0.00 | 0.00 | 0.00 | 0.00 | 0.00 | 0.00 | 0.01 |
|                |        |         |      |      |      |      |      |      |      |
| Offsite Worker | 443400 | 3767400 | 0.00 | 0.00 | 0.00 | 0.00 | 0.00 | 0.00 | 0.02 |
| Offsite Worker | 443450 | 3767400 | 0.00 | 0.00 | 0.00 | 0.00 | 0.00 | 0.00 | 0.02 |
| Offsite Worker | 443500 | 3767400 | 0.00 | 0.00 | 0.00 | 0.00 | 0.00 | 0.00 | 0.02 |
| Offsite Worker | 443550 | 3767400 | 0.00 | 0.00 | 0.00 | 0.00 | 0.00 | 0.00 | 0.02 |
| Offsite Worker | 443650 | 3767400 | 0.01 | 0.00 | 0.00 | 0.00 | 0.00 | 0.00 | 0.02 |
| Offsite Worker | 443700 | 3767400 | 0.01 | 0.00 | 0.00 | 0.00 | 0.00 | 0.00 | 0.02 |
| Offsite Worker | 443750 | 3767400 | 0.01 | 0.00 | 0.00 | 0.00 | 0.00 | 0.00 | 0.02 |
| Offsite Worker | 443800 | 3767400 | 0.01 | 0.00 | 0.00 | 0.00 | 0.00 | 0.00 | 0.02 |
| Offsite Worker | 443850 | 3767400 | 0.01 | 0.01 | 0.00 | 0.00 | 0.00 | 0.00 | 0.02 |
| Offsite Worker | 443900 | 3767400 | 0.01 | 0.01 | 0.00 | 0.00 | 0.00 | 0.00 | 0.02 |
| Offsite Worker | 443950 | 3767400 | 0.01 | 0.01 | 0.00 | 0.00 | 0.00 | 0.00 | 0.02 |
| Offsite Worker | 444000 | 3767400 | 0.01 | 0.01 | 0.00 | 0.00 | 0.00 | 0.00 | 0.02 |
| Offsite Worker | 443250 | 3767450 | 0.00 | 0.00 | 0.00 | 0.00 | 0.00 | 0.00 | 0.01 |
| Offsite Worker | 443300 | 3767450 | 0.00 | 0.00 | 0.00 | 0.00 | 0.00 | 0.00 | 0.01 |
| Offsite Worker | 443350 | 3767450 | 0.00 | 0.00 | 0.00 | 0.00 | 0.00 | 0.00 | 0.02 |
| Offsite Worker | 443400 | 3767450 | 0.00 | 0.00 | 0.00 | 0.00 | 0.00 | 0.00 | 0.02 |
| Offsite Worker | 443450 | 3767450 | 0.00 | 0.00 | 0.00 | 0.00 | 0.00 | 0.00 | 0.02 |
| Offsite Worker | 443500 | 3767450 | 0.00 | 0.00 | 0.00 | 0.00 | 0.00 | 0.00 | 0.02 |
| Offsite Worker | 443550 | 3767450 | 0.00 | 0.00 | 0.00 | 0.00 | 0.00 | 0.01 | 0.02 |
|                | 443650 | 3767450 | 0.00 | 0.00 | 0.00 | 0.00 | 0.00 | 0.01 | 0.02 |
| Offsite Worker |        |         |      |      |      |      |      |      |      |
| Offsite Worker | 443700 | 3767450 | 0.01 | 0.00 | 0.00 | 0.00 | 0.01 | 0.01 | 0.02 |
| Offsite Worker | 443750 | 3767450 | 0.01 | 0.00 | 0.00 | 0.00 | 0.01 | 0.01 | 0.03 |
| Offsite Worker | 443800 | 3767450 | 0.01 | 0.01 | 0.00 | 0.00 | 0.01 | 0.01 | 0.03 |
| Offsite Worker | 443850 | 3767450 | 0.01 | 0.01 | 0.00 | 0.00 | 0.00 | 0.01 | 0.03 |
| Offsite Worker | 443900 | 3767450 | 0.01 | 0.01 | 0.00 | 0.00 | 0.00 | 0.00 | 0.03 |
| Offsite Worker | 443950 | 3767450 | 0.01 | 0.01 | 0.00 | 0.00 | 0.00 | 0.00 | 0.03 |
| Offsite Worker | 444000 | 3767450 | 0.01 | 0.01 | 0.00 | 0.00 | 0.00 | 0.00 | 0.03 |
| Offsite Worker | 443250 | 3767500 | 0.00 | 0.00 | 0.00 | 0.00 | 0.00 | 0.00 | 0.01 |
| Offsite Worker | 443300 | 3767500 | 0.00 | 0.00 | 0.00 | 0.00 | 0.00 | 0.00 | 0.01 |
| Offsite Worker | 443350 | 3767500 | 0.00 | 0.00 | 0.00 | 0.00 | 0.00 | 0.00 | 0.02 |
| Offsite Worker | 443400 | 3767500 | 0.00 | 0.00 | 0.00 | 0.00 | 0.00 | 0.00 | 0.02 |
| Offsite Worker | 443450 | 3767500 | 0.00 | 0.00 | 0.00 | 0.00 | 0.00 | 0.01 | 0.02 |
| Offsite Worker | 443500 | 3767500 | 0.00 | 0.00 | 0.00 | 0.00 | 0.01 | 0.01 | 0.02 |
| Offsite Worker | 443550 | 3767500 | 0.00 | 0.00 | 0.00 | 0.00 | 0.01 | 0.01 | 0.02 |
| Offsite Worker | 443650 | 3767500 | 0.01 | 0.00 | 0.00 | 0.00 | 0.01 | 0.01 | 0.03 |
| Offsite Worker | 443700 | 3767500 | 0.01 | 0.00 | 0.00 | 0.00 | 0.01 | 0.01 | 0.03 |
| Offsite Worker | 443750 | 3767500 | 0.01 | 0.00 | 0.00 | 0.00 | 0.01 | 0.01 | 0.03 |
| Offsite Worker | 443800 | 3767500 | 0.01 | 0.01 | 0.00 | 0.00 | 0.01 | 0.01 | 0.03 |
| Offsite Worker | 443850 | 3767500 | 0.01 | 0.01 | 0.00 | 0.00 | 0.01 | 0.01 | 0.03 |
|                |        |         |      |      |      |      |      |      |      |
| Offsite Worker | 443900 | 3767500 | 0.01 | 0.01 | 0.00 | 0.00 | 0.01 | 0.01 | 0.03 |
| Offsite Worker | 443950 | 3767500 | 0.01 | 0.01 | 0.00 | 0.00 | 0.01 | 0.01 | 0.03 |
| Offsite Worker | 444000 | 3767500 | 0.01 | 0.01 | 0.00 | 0.00 | 0.00 | 0.00 | 0.03 |
| Offsite Worker | 443250 | 3767550 | 0.00 | 0.00 | 0.00 | 0.00 | 0.00 | 0.00 | 0.01 |
| Offsite Worker | 443300 | 3767550 | 0.00 | 0.00 | 0.00 | 0.00 | 0.00 | 0.00 | 0.01 |
| Offsite Worker | 443350 | 3767550 | 0.00 | 0.00 | 0.00 | 0.00 | 0.00 | 0.00 | 0.02 |
| Offsite Worker | 443400 | 3767550 | 0.00 | 0.00 | 0.00 | 0.00 | 0.00 | 0.00 | 0.02 |
|                |        |         |      |      |      |      |      |      |      |

| Officia Manhan | 442450 | 2767550 | 0.00 | 0.00 | 0.00 | 0.00 | 0.01 | 0.01 | 0.03 |
|----------------|--------|---------|------|------|------|------|------|------|------|
| Offsite Worker | 443450 | 3767550 | 0.00 | 0.00 | 0.00 | 0.00 | 0.01 | 0.01 | 0.02 |
| Offsite Worker | 443500 | 3767550 | 0.00 | 0.00 | 0.00 | 0.00 | 0.01 | 0.01 | 0.02 |
| Offsite Worker | 443550 | 3767550 | 0.00 | 0.00 | 0.00 | 0.00 | 0.01 | 0.01 | 0.02 |
| Offsite Worker | 443650 | 3767550 | 0.01 | 0.00 | 0.00 | 0.00 | 0.01 | 0.01 | 0.03 |
| Offsite Worker | 443700 | 3767550 | 0.01 | 0.00 | 0.00 | 0.00 | 0.01 | 0.01 | 0.03 |
| Offsite Worker | 443750 | 3767550 | 0.01 | 0.01 | 0.00 | 0.00 | 0.01 | 0.01 | 0.03 |
| Offsite Worker | 443800 | 3767550 | 0.01 | 0.01 | 0.00 | 0.00 | 0.01 | 0.01 | 0.03 |
| Offsite Worker | 443850 | 3767550 | 0.01 | 0.01 | 0.00 | 0.00 | 0.01 | 0.01 | 0.03 |
| Offsite Worker | 443900 | 3767550 | 0.01 | 0.01 | 0.00 | 0.00 | 0.01 | 0.01 | 0.04 |
| Offsite Worker | 443950 | 3767550 | 0.01 | 0.01 | 0.00 | 0.00 | 0.01 | 0.01 | 0.04 |
| Offsite Worker | 444000 | 3767550 | 0.01 | 0.01 | 0.00 | 0.00 | 0.01 | 0.01 | 0.04 |
| Offsite Worker | 443250 | 3767600 | 0.00 | 0.00 | 0.00 | 0.00 | 0.00 | 0.00 | 0.01 |
| Offsite Worker | 443300 | 3767600 | 0.00 | 0.00 | 0.00 | 0.00 | 0.00 | 0.00 | 0.02 |
| Offsite Worker | 443350 | 3767600 | 0.00 | 0.00 | 0.00 | 0.00 | 0.00 | 0.00 | 0.02 |
| Offsite Worker | 443400 | 3767600 | 0.00 | 0.00 | 0.00 | 0.00 | 0.00 | 0.01 | 0.02 |
| Offsite Worker | 443450 | 3767600 | 0.00 | 0.00 | 0.00 | 0.00 | 0.01 | 0.01 | 0.02 |
| Offsite Worker | 443500 | 3767600 | 0.00 | 0.00 | 0.00 | 0.00 | 0.01 | 0.01 | 0.02 |
| Offsite Worker | 443550 | 3767600 | 0.00 | 0.00 | 0.00 | 0.00 | 0.01 | 0.01 | 0.03 |
| Offsite Worker | 443650 | 3767600 | 0.01 | 0.00 | 0.00 | 0.00 | 0.01 | 0.01 | 0.03 |
| Offsite Worker | 443700 | 3767600 | 0.01 | 0.00 | 0.00 | 0.00 | 0.01 | 0.01 | 0.03 |
| Offsite Worker | 443750 | 3767600 | 0.01 | 0.00 | 0.00 | 0.00 | 0.01 | 0.01 | 0.03 |
|                |        |         |      |      |      |      |      |      |      |
| Offsite Worker | 443800 | 3767600 | 0.01 | 0.01 | 0.00 | 0.00 | 0.01 | 0.01 | 0.04 |
| Offsite Worker | 443850 | 3767600 | 0.01 | 0.01 | 0.00 | 0.00 | 0.01 | 0.01 | 0.04 |
| Offsite Worker | 443900 | 3767600 | 0.01 | 0.01 | 0.00 | 0.00 | 0.01 | 0.01 | 0.04 |
| Offsite Worker | 443950 | 3767600 | 0.01 | 0.01 | 0.00 | 0.00 | 0.01 | 0.01 | 0.04 |
| Offsite Worker | 444000 | 3767600 | 0.01 | 0.01 | 0.00 | 0.00 | 0.01 | 0.01 | 0.04 |
| Offsite Worker | 443250 | 3767650 | 0.00 | 0.00 | 0.00 | 0.00 | 0.00 | 0.00 | 0.01 |
| Offsite Worker | 443300 | 3767650 | 0.00 | 0.00 | 0.00 | 0.00 | 0.00 | 0.00 | 0.02 |
| Offsite Worker | 443350 | 3767650 | 0.00 | 0.00 | 0.00 | 0.00 | 0.00 | 0.00 | 0.02 |
| Offsite Worker | 443400 | 3767650 | 0.00 | 0.00 | 0.00 | 0.00 | 0.01 | 0.01 | 0.02 |
| Offsite Worker | 443450 | 3767650 | 0.00 | 0.00 | 0.00 | 0.00 | 0.01 | 0.01 | 0.02 |
| Offsite Worker | 443500 | 3767650 | 0.00 | 0.00 | 0.00 | 0.00 | 0.01 | 0.01 | 0.02 |
| Offsite Worker | 443550 | 3767650 | 0.00 | 0.00 | 0.00 | 0.00 | 0.01 | 0.01 | 0.03 |
| Offsite Worker | 443650 | 3767650 | 0.01 | 0.00 | 0.00 | 0.00 | 0.01 | 0.01 | 0.03 |
| Offsite Worker | 443700 | 3767650 | 0.01 | 0.00 | 0.00 | 0.00 | 0.01 | 0.01 | 0.04 |
| Offsite Worker | 443750 | 3767650 | 0.01 | 0.01 | 0.00 | 0.00 | 0.01 | 0.01 | 0.04 |
| Offsite Worker | 443800 | 3767650 | 0.01 | 0.01 | 0.00 | 0.00 | 0.01 | 0.01 | 0.04 |
| Offsite Worker | 443850 | 3767650 | 0.01 | 0.01 | 0.00 | 0.00 | 0.01 | 0.01 | 0.05 |
| Offsite Worker | 443900 | 3767650 | 0.01 | 0.01 | 0.00 | 0.00 | 0.01 | 0.01 | 0.05 |
| Offsite Worker | 443950 | 3767650 | 0.01 | 0.01 | 0.00 | 0.00 | 0.01 | 0.01 | 0.05 |
| Offsite Worker | 444000 | 3767650 | 0.02 | 0.01 | 0.00 | 0.00 | 0.01 | 0.01 | 0.05 |
| Offsite Worker | 443250 | 3767700 | 0.00 | 0.00 | 0.00 | 0.00 | 0.00 | 0.00 | 0.01 |
| Offsite Worker | 443300 | 3767700 | 0.00 | 0.00 | 0.00 | 0.00 | 0.00 | 0.00 | 0.02 |
| Offsite Worker | 443350 | 3767700 | 0.00 | 0.00 | 0.00 | 0.00 | 0.00 | 0.00 | 0.02 |
| Offsite Worker | 443400 | 3767700 | 0.00 | 0.00 | 0.00 | 0.00 | 0.01 | 0.01 | 0.02 |
| Offsite Worker | 443450 | 3767700 | 0.00 | 0.00 | 0.00 | 0.00 | 0.01 | 0.01 | 0.02 |
|                |        |         | 0.00 | 0.00 | 0.00 | 0.00 | 0.01 | 0.01 | 0.02 |
| Offsite Worker | 443500 | 3767700 |      |      |      |      |      |      |      |
| Offsite Worker | 443550 | 3767700 | 0.00 | 0.00 | 0.00 | 0.00 | 0.01 | 0.01 | 0.03 |
| Offsite Worker | 443650 | 3767700 | 0.01 | 0.00 | 0.00 | 0.00 | 0.01 | 0.01 | 0.04 |
| Offsite Worker | 443700 | 3767700 | 0.01 | 0.00 | 0.00 | 0.00 | 0.01 | 0.01 | 0.04 |
| Offsite Worker | 443750 | 3767700 | 0.01 | 0.01 | 0.01 | 0.00 | 0.01 | 0.01 | 0.05 |
| Offsite Worker | 443800 | 3767700 | 0.01 | 0.01 | 0.01 | 0.00 | 0.01 | 0.01 | 0.05 |
| Offsite Worker | 443850 | 3767700 | 0.01 | 0.01 | 0.01 | 0.00 | 0.01 | 0.01 | 0.05 |
| Offsite Worker | 443900 | 3767700 | 0.01 | 0.01 | 0.01 | 0.00 | 0.01 | 0.01 | 0.06 |
| Offsite Worker | 443250 | 3767750 | 0.00 | 0.00 | 0.00 | 0.00 | 0.00 | 0.00 | 0.01 |
| Offsite Worker | 443300 | 3767750 | 0.00 | 0.00 | 0.00 | 0.00 | 0.00 | 0.00 | 0.01 |
| Offsite Worker | 443350 | 3767750 | 0.00 | 0.00 | 0.00 | 0.00 | 0.00 | 0.00 | 0.02 |
| Offsite Worker | 443400 | 3767750 | 0.00 | 0.00 | 0.00 | 0.00 | 0.01 | 0.01 | 0.02 |
|                |        |         |      |      |      |      |      |      |      |

| Offician Manham | 442450 | 2767750 | 0.00 | 0.00 | 0.00 | 0.00 | 0.01 | 0.01 | 0.03 |
|-----------------|--------|---------|------|------|------|------|------|------|------|
| Offsite Worker  | 443450 | 3767750 | 0.00 | 0.00 | 0.00 | 0.00 | 0.01 | 0.01 | 0.02 |
| Offsite Worker  | 443500 | 3767750 | 0.00 | 0.00 | 0.00 | 0.00 | 0.01 | 0.01 | 0.03 |
| Offsite Worker  | 443550 | 3767750 | 0.00 | 0.00 | 0.00 | 0.00 | 0.01 | 0.01 | 0.03 |
| Offsite Worker  | 443650 | 3767750 | 0.01 | 0.00 | 0.01 | 0.00 | 0.01 | 0.01 | 0.04 |
| Offsite Worker  | 443700 | 3767750 | 0.01 | 0.00 | 0.01 | 0.00 | 0.01 | 0.01 | 0.05 |
| Offsite Worker  | 443750 | 3767750 | 0.01 | 0.01 | 0.01 | 0.00 | 0.02 | 0.02 | 0.05 |
| Offsite Worker  | 443800 | 3767750 | 0.01 | 0.01 | 0.01 | 0.00 | 0.02 | 0.02 | 0.06 |
| Offsite Worker  | 443250 | 3767800 | 0.00 | 0.00 | 0.00 | 0.00 | 0.00 | 0.00 | 0.01 |
| Offsite Worker  | 443300 | 3767800 | 0.00 | 0.00 | 0.00 | 0.00 | 0.00 | 0.00 | 0.01 |
| Offsite Worker  | 443350 | 3767800 | 0.00 | 0.00 | 0.00 | 0.00 | 0.00 | 0.00 | 0.02 |
| Offsite Worker  | 443400 | 3767800 | 0.00 | 0.00 | 0.00 | 0.00 | 0.01 | 0.01 | 0.02 |
| Offsite Worker  | 443450 | 3767800 | 0.00 | 0.00 | 0.00 | 0.00 | 0.01 | 0.01 | 0.02 |
| Offsite Worker  | 443500 | 3767800 | 0.00 | 0.00 | 0.00 | 0.00 | 0.01 | 0.01 | 0.03 |
| Offsite Worker  | 443550 | 3767800 | 0.00 | 0.00 | 0.00 | 0.00 | 0.01 | 0.01 | 0.03 |
| Offsite Worker  | 443650 | 3767800 | 0.01 | 0.00 | 0.01 | 0.00 | 0.01 | 0.01 | 0.04 |
| Offsite Worker  | 443250 | 3767850 | 0.00 | 0.00 | 0.00 | 0.00 | 0.00 | 0.00 | 0.01 |
| Offsite Worker  | 443300 | 3767850 | 0.00 | 0.00 | 0.00 | 0.00 | 0.00 | 0.00 | 0.01 |
| Offsite Worker  | 443350 | 3767850 | 0.00 | 0.00 | 0.00 | 0.00 | 0.00 | 0.00 | 0.02 |
| Offsite Worker  | 443400 | 3767850 | 0.00 | 0.00 | 0.00 | 0.00 | 0.01 | 0.01 | 0.02 |
| Offsite Worker  | 443450 | 3767850 | 0.00 | 0.00 | 0.00 | 0.00 | 0.01 | 0.01 | 0.02 |
| Offsite Worker  | 443500 | 3767850 | 0.00 | 0.00 | 0.00 | 0.00 | 0.01 | 0.01 | 0.02 |
| Offsite Worker  |        |         | 0.00 | 0.00 | 0.00 | 0.00 | 0.01 | 0.01 | 0.03 |
|                 | 443550 | 3767850 |      |      |      |      |      |      |      |
| Offsite Worker  | 443250 | 3767900 | 0.00 | 0.00 | 0.00 | 0.00 | 0.00 | 0.00 | 0.01 |
| Offsite Worker  | 443300 | 3767900 | 0.00 | 0.00 | 0.00 | 0.00 | 0.00 | 0.00 | 0.01 |
| Offsite Worker  | 443350 | 3767900 | 0.00 | 0.00 | 0.00 | 0.00 | 0.00 | 0.00 | 0.02 |
| Offsite Worker  | 443400 | 3767900 | 0.00 | 0.00 | 0.00 | 0.00 | 0.00 | 0.01 | 0.02 |
| Offsite Worker  | 443250 | 3767950 | 0.00 | 0.00 | 0.00 | 0.00 | 0.00 | 0.00 | 0.01 |
| Offsite Worker  | 443300 | 3767950 | 0.00 | 0.00 | 0.00 | 0.00 | 0.00 | 0.00 | 0.01 |
| Offsite Worker  | 444050 | 3766800 | 0.00 | 0.00 | 0.00 | 0.00 | 0.00 | 0.00 | 0.01 |
| Offsite Worker  | 444100 | 3766800 | 0.00 | 0.00 | 0.00 | 0.00 | 0.00 | 0.00 | 0.01 |
| Offsite Worker  | 444150 | 3766800 | 0.00 | 0.00 | 0.00 | 0.00 | 0.00 | 0.00 | 0.01 |
| Offsite Worker  | 444200 | 3766800 | 0.00 | 0.00 | 0.00 | 0.00 | 0.00 | 0.00 | 0.01 |
| Offsite Worker  | 444250 | 3766800 | 0.00 | 0.00 | 0.00 | 0.00 | 0.00 | 0.00 | 0.01 |
| Offsite Worker  | 444300 | 3766800 | 0.00 | 0.00 | 0.00 | 0.00 | 0.00 | 0.00 | 0.01 |
| Offsite Worker  | 444350 | 3766800 | 0.00 | 0.00 | 0.00 | 0.00 | 0.00 | 0.00 | 0.01 |
| Offsite Worker  | 444400 | 3766800 | 0.00 | 0.00 | 0.00 | 0.00 | 0.00 | 0.00 | 0.01 |
| Offsite Worker  | 444450 | 3766800 | 0.00 | 0.00 | 0.00 | 0.00 | 0.00 | 0.00 | 0.01 |
| Offsite Worker  | 444500 | 3766800 | 0.00 | 0.00 | 0.00 | 0.00 | 0.00 | 0.00 | 0.01 |
| Offsite Worker  | 444550 | 3766800 | 0.00 | 0.00 | 0.00 | 0.00 | 0.00 | 0.00 | 0.01 |
| Offsite Worker  | 444600 | 3766800 | 0.00 | 0.00 | 0.00 | 0.00 | 0.00 | 0.00 | 0.00 |
| Offsite Worker  | 444650 | 3766800 | 0.00 | 0.00 | 0.00 | 0.00 | 0.00 | 0.00 | 0.00 |
| Offsite Worker  | 444700 | 3766800 | 0.00 | 0.00 | 0.00 | 0.00 | 0.00 | 0.00 | 0.00 |
| Offsite Worker  | 444750 | 3766800 | 0.00 | 0.00 | 0.00 | 0.00 | 0.00 | 0.00 | 0.00 |
| Offsite Worker  | 444800 | 3766800 | 0.00 | 0.00 | 0.00 | 0.00 | 0.00 | 0.00 | 0.00 |
| Offsite Worker  | 444850 | 3766800 | 0.00 | 0.00 | 0.00 | 0.00 | 0.00 | 0.00 | 0.00 |
| Offsite Worker  | 444900 | 3766800 | 0.00 | 0.00 | 0.00 | 0.00 | 0.00 | 0.00 | 0.00 |
| Offsite Worker  | 444950 | 3766800 | 0.00 | 0.00 | 0.00 | 0.00 | 0.00 | 0.00 | 0.00 |
| Offsite Worker  | 445000 | 3766800 | 0.00 | 0.00 | 0.00 | 0.00 | 0.00 | 0.00 | 0.00 |
| Offsite Worker  | 445050 | 3766800 | 0.00 | 0.00 | 0.00 | 0.00 | 0.00 | 0.00 | 0.00 |
| Offsite Worker  | 445100 | 3766800 | 0.00 | 0.00 | 0.00 | 0.00 | 0.00 | 0.00 | 0.00 |
| Offsite Worker  | 445150 | 3766800 | 0.00 | 0.00 | 0.00 | 0.00 | 0.00 | 0.00 | 0.00 |
|                 |        |         |      |      |      |      |      |      |      |
| Offsite Worker  | 445200 | 3766800 | 0.00 | 0.00 | 0.00 | 0.00 | 0.00 | 0.00 | 0.00 |
| Offsite Worker  | 444050 | 3766850 | 0.00 | 0.00 | 0.00 | 0.00 | 0.00 | 0.00 | 0.01 |
| Offsite Worker  | 444100 | 3766850 | 0.00 | 0.00 | 0.00 | 0.00 | 0.00 | 0.00 | 0.01 |
| Offsite Worker  | 444150 | 3766850 | 0.00 | 0.00 | 0.00 | 0.00 | 0.00 | 0.00 | 0.01 |
| Offsite Worker  | 444200 | 3766850 | 0.00 | 0.00 | 0.00 | 0.00 | 0.00 | 0.00 | 0.01 |
| Offsite Worker  | 444250 | 3766850 | 0.00 | 0.00 | 0.00 | 0.00 | 0.00 | 0.00 | 0.01 |
| Offsite Worker  | 444300 | 3766850 | 0.00 | 0.00 | 0.00 | 0.00 | 0.00 | 0.00 | 0.01 |
|                 |        |         |      |      |      |      |      |      |      |

| Offsite Worker | 444350 | 3766850 | 0.00 | 0.00 | 0.00 | 0.00 | 0.00 | 0.00 | 0.01 |
|----------------|--------|---------|------|------|------|------|------|------|------|
| Offsite Worker | 444400 | 3766850 | 0.00 | 0.00 | 0.00 | 0.00 | 0.00 | 0.00 | 0.01 |
| Offsite Worker | 444450 | 3766850 | 0.00 | 0.00 | 0.00 | 0.00 | 0.00 | 0.00 | 0.01 |
| Offsite Worker | 444500 | 3766850 | 0.00 | 0.00 | 0.00 | 0.00 | 0.00 | 0.00 | 0.01 |
| Offsite Worker | 444550 | 3766850 | 0.00 | 0.00 | 0.00 | 0.00 | 0.00 | 0.00 | 0.01 |
| Offsite Worker | 444600 | 3766850 | 0.00 | 0.00 | 0.00 | 0.00 | 0.00 | 0.00 | 0.01 |
| Offsite Worker | 444650 | 3766850 | 0.00 | 0.00 | 0.00 | 0.00 | 0.00 | 0.00 | 0.00 |
| Offsite Worker | 444700 | 3766850 | 0.00 | 0.00 | 0.00 | 0.00 | 0.00 | 0.00 | 0.00 |
| Offsite Worker | 444750 | 3766850 | 0.00 | 0.00 | 0.00 | 0.00 | 0.00 | 0.00 | 0.00 |
| Offsite Worker | 444800 | 3766850 | 0.00 | 0.00 | 0.00 | 0.00 | 0.00 | 0.00 | 0.00 |
| Offsite Worker | 444850 | 3766850 | 0.00 | 0.00 | 0.00 | 0.00 | 0.00 | 0.00 | 0.00 |
| Offsite Worker | 444900 | 3766850 | 0.00 | 0.00 | 0.00 | 0.00 | 0.00 | 0.00 | 0.00 |
| Offsite Worker | 444950 | 3766850 | 0.00 | 0.00 | 0.00 | 0.00 | 0.00 | 0.00 | 0.00 |
| Offsite Worker | 445000 | 3766850 | 0.00 | 0.00 | 0.00 | 0.00 | 0.00 | 0.00 | 0.00 |
| Offsite Worker | 445050 | 3766850 | 0.00 | 0.00 | 0.00 | 0.00 | 0.00 | 0.00 | 0.00 |
| Offsite Worker | 445100 | 3766850 | 0.00 | 0.00 | 0.00 | 0.00 | 0.00 | 0.00 | 0.00 |
| Offsite Worker | 445150 | 3766850 | 0.00 | 0.00 | 0.00 | 0.00 | 0.00 | 0.00 | 0.00 |
| Offsite Worker | 445200 | 3766850 | 0.00 | 0.00 | 0.00 | 0.00 | 0.00 | 0.00 | 0.00 |
| Offsite Worker | 444050 | 3766900 | 0.00 | 0.00 | 0.00 | 0.00 | 0.00 | 0.00 | 0.01 |
| Offsite Worker | 444100 | 3766900 | 0.00 | 0.00 | 0.00 | 0.00 | 0.00 | 0.00 | 0.01 |
| Offsite Worker | 444150 | 3766900 | 0.00 | 0.00 | 0.00 | 0.00 | 0.00 | 0.00 | 0.01 |
| Offsite Worker | 444200 | 3766900 | 0.00 | 0.00 | 0.00 | 0.00 | 0.00 | 0.00 | 0.01 |
| Offsite Worker | 444250 | 3766900 | 0.00 | 0.00 | 0.00 | 0.00 | 0.00 | 0.00 | 0.01 |
| Offsite Worker | 444300 | 3766900 | 0.00 | 0.00 | 0.00 | 0.00 | 0.00 | 0.00 | 0.01 |
| Offsite Worker | 444350 | 3766900 | 0.00 | 0.00 | 0.00 | 0.00 | 0.00 | 0.00 | 0.01 |
| Offsite Worker | 444400 | 3766900 | 0.00 | 0.00 | 0.00 | 0.00 | 0.00 | 0.00 | 0.01 |
| Offsite Worker | 444450 | 3766900 | 0.00 | 0.00 | 0.00 | 0.00 | 0.00 | 0.00 | 0.01 |
| Offsite Worker | 444500 | 3766900 | 0.00 | 0.00 | 0.00 | 0.00 | 0.00 | 0.00 | 0.01 |
| Offsite Worker | 444550 | 3766900 | 0.00 | 0.00 | 0.00 | 0.00 | 0.00 | 0.00 | 0.01 |
| Offsite Worker | 444600 | 3766900 | 0.00 | 0.00 | 0.00 | 0.00 | 0.00 | 0.00 | 0.01 |
| Offsite Worker | 444650 | 3766900 | 0.00 | 0.00 | 0.00 | 0.00 | 0.00 | 0.00 | 0.01 |
| Offsite Worker | 444700 | 3766900 | 0.00 | 0.00 | 0.00 | 0.00 | 0.00 | 0.00 | 0.00 |
| Offsite Worker | 444750 | 3766900 | 0.00 | 0.00 | 0.00 | 0.00 | 0.00 | 0.00 | 0.00 |
| Offsite Worker | 444800 | 3766900 | 0.00 | 0.00 | 0.00 | 0.00 | 0.00 | 0.00 | 0.00 |
| Offsite Worker | 444850 | 3766900 | 0.00 | 0.00 | 0.00 | 0.00 | 0.00 | 0.00 | 0.00 |
| Offsite Worker | 444900 | 3766900 | 0.00 | 0.00 | 0.00 | 0.00 | 0.00 | 0.00 | 0.00 |
| Offsite Worker | 444950 | 3766900 | 0.00 | 0.00 | 0.00 | 0.00 | 0.00 | 0.00 | 0.00 |
| Offsite Worker | 445000 | 3766900 | 0.00 | 0.00 | 0.00 | 0.00 | 0.00 | 0.00 | 0.00 |
| Offsite Worker | 445050 | 3766900 | 0.00 | 0.00 | 0.00 | 0.00 | 0.00 | 0.00 | 0.00 |
| Offsite Worker | 445100 | 3766900 | 0.00 | 0.00 | 0.00 | 0.00 | 0.00 | 0.00 | 0.00 |
| Offsite Worker | 445150 | 3766900 | 0.00 | 0.00 | 0.00 | 0.00 | 0.00 | 0.00 | 0.00 |
| Offsite Worker | 445200 | 3766900 | 0.00 | 0.00 | 0.00 | 0.00 | 0.00 | 0.00 | 0.00 |
| Offsite Worker | 444050 | 3766950 | 0.00 | 0.00 | 0.00 | 0.00 | 0.00 | 0.00 | 0.01 |
| Offsite Worker | 444100 | 3766950 | 0.00 | 0.00 | 0.00 | 0.00 | 0.00 | 0.00 | 0.01 |
| Offsite Worker | 444150 | 3766950 | 0.00 | 0.00 | 0.00 | 0.00 | 0.00 | 0.00 | 0.01 |
| Offsite Worker | 444200 | 3766950 | 0.00 | 0.00 | 0.00 | 0.00 | 0.00 | 0.00 | 0.01 |
| Offsite Worker | 444250 | 3766950 | 0.00 | 0.00 | 0.00 | 0.00 | 0.00 | 0.00 | 0.01 |
| Offsite Worker | 444300 | 3766950 | 0.00 | 0.00 | 0.00 | 0.00 | 0.00 | 0.00 | 0.01 |
| Offsite Worker | 444350 | 3766950 | 0.00 | 0.00 | 0.00 | 0.00 | 0.00 | 0.00 | 0.01 |
| Offsite Worker | 444400 | 3766950 | 0.00 | 0.00 | 0.00 | 0.00 | 0.00 | 0.00 | 0.01 |
| Offsite Worker | 444450 | 3766950 | 0.00 | 0.00 | 0.00 | 0.00 | 0.00 | 0.00 | 0.01 |
| Offsite Worker | 444500 | 3766950 | 0.00 | 0.00 | 0.00 | 0.00 | 0.00 | 0.00 | 0.01 |
| Offsite Worker | 444550 | 3766950 | 0.00 | 0.00 | 0.00 | 0.00 | 0.00 | 0.00 | 0.01 |
| Offsite Worker | 444600 | 3766950 | 0.00 | 0.00 | 0.00 | 0.00 | 0.00 | 0.00 | 0.01 |
| Offsite Worker | 444650 | 3766950 | 0.00 | 0.00 | 0.00 | 0.00 | 0.00 | 0.00 | 0.01 |
| Offsite Worker | 444700 | 3766950 | 0.00 | 0.00 | 0.00 | 0.00 | 0.00 | 0.00 | 0.01 |
| Offsite Worker | 444750 | 3766950 | 0.00 | 0.00 | 0.00 | 0.00 | 0.00 | 0.00 | 0.00 |
| Offsite Worker | 444800 | 3766950 | 0.00 | 0.00 | 0.00 | 0.00 | 0.00 | 0.00 | 0.00 |
|                |        |         |      |      |      |      |      |      |      |

| Officito Markon | 444000 | 2766050 | 0.00 | 0.00 | 0.00 | 0.00 | 0.00 | 0.00 | 0.00 |
|-----------------|--------|---------|------|------|------|------|------|------|------|
| Offsite Worker  | 444850 | 3766950 | 0.00 | 0.00 | 0.00 | 0.00 | 0.00 | 0.00 | 0.00 |
| Offsite Worker  | 444900 | 3766950 | 0.00 | 0.00 | 0.00 | 0.00 | 0.00 | 0.00 | 0.00 |
| Offsite Worker  | 444950 | 3766950 | 0.00 | 0.00 | 0.00 | 0.00 | 0.00 | 0.00 | 0.00 |
| Offsite Worker  | 445000 | 3766950 | 0.00 | 0.00 | 0.00 | 0.00 | 0.00 | 0.00 | 0.00 |
| Offsite Worker  | 445050 | 3766950 | 0.00 | 0.00 | 0.00 | 0.00 | 0.00 | 0.00 | 0.00 |
| Offsite Worker  | 445100 | 3766950 | 0.00 | 0.00 | 0.00 | 0.00 | 0.00 | 0.00 | 0.00 |
| Offsite Worker  | 445150 | 3766950 | 0.00 | 0.00 | 0.00 | 0.00 | 0.00 | 0.00 | 0.00 |
| Offsite Worker  | 445200 | 3766950 | 0.00 | 0.00 | 0.00 | 0.00 | 0.00 | 0.00 | 0.00 |
| Offsite Worker  | 444050 | 3767000 | 0.00 | 0.00 | 0.00 | 0.00 | 0.00 | 0.00 | 0.01 |
| Offsite Worker  | 444100 | 3767000 | 0.00 | 0.00 | 0.00 | 0.00 | 0.00 | 0.00 | 0.01 |
| Offsite Worker  | 444150 | 3767000 | 0.00 | 0.00 | 0.00 | 0.00 | 0.00 | 0.00 | 0.01 |
| Offsite Worker  | 444200 | 3767000 | 0.00 | 0.00 | 0.00 | 0.00 | 0.00 | 0.00 | 0.01 |
| Offsite Worker  | 444250 | 3767000 | 0.00 | 0.00 | 0.00 | 0.00 | 0.00 | 0.00 | 0.01 |
| Offsite Worker  | 444300 | 3767000 | 0.00 | 0.00 | 0.00 | 0.00 | 0.00 | 0.00 | 0.01 |
| Offsite Worker  | 444350 | 3767000 | 0.00 | 0.00 | 0.00 | 0.00 | 0.00 | 0.00 | 0.01 |
| Offsite Worker  | 444400 | 3767000 | 0.00 | 0.00 | 0.00 | 0.00 | 0.00 | 0.00 | 0.01 |
| Offsite Worker  | 444450 | 3767000 | 0.00 | 0.00 | 0.00 | 0.00 | 0.00 | 0.00 | 0.01 |
| Offsite Worker  | 444500 | 3767000 | 0.00 | 0.00 | 0.00 | 0.00 | 0.00 | 0.00 | 0.01 |
| Offsite Worker  | 444550 | 3767000 | 0.00 | 0.00 | 0.00 | 0.00 | 0.00 | 0.00 | 0.01 |
| Offsite Worker  | 444600 | 3767000 | 0.00 | 0.00 | 0.00 | 0.00 | 0.00 | 0.00 | 0.01 |
| Offsite Worker  | 444650 | 3767000 | 0.00 | 0.00 | 0.00 | 0.00 | 0.00 | 0.00 | 0.01 |
| Offsite Worker  | 444700 | 3767000 | 0.00 | 0.00 | 0.00 | 0.00 | 0.00 | 0.00 | 0.01 |
| Offsite Worker  | 444750 | 3767000 | 0.00 | 0.00 | 0.00 | 0.00 | 0.00 | 0.00 | 0.01 |
|                 |        |         |      |      |      |      |      |      |      |
| Offsite Worker  | 444800 | 3767000 | 0.00 | 0.00 | 0.00 | 0.00 | 0.00 | 0.00 | 0.00 |
| Offsite Worker  | 444850 | 3767000 | 0.00 | 0.00 | 0.00 | 0.00 | 0.00 | 0.00 | 0.00 |
| Offsite Worker  | 444900 | 3767000 | 0.00 | 0.00 | 0.00 | 0.00 | 0.00 | 0.00 | 0.00 |
| Offsite Worker  | 444950 | 3767000 | 0.00 | 0.00 | 0.00 | 0.00 | 0.00 | 0.00 | 0.00 |
| Offsite Worker  | 445000 | 3767000 | 0.00 | 0.00 | 0.00 | 0.00 | 0.00 | 0.00 | 0.00 |
| Offsite Worker  | 445050 | 3767000 | 0.00 | 0.00 | 0.00 | 0.00 | 0.00 | 0.00 | 0.00 |
| Offsite Worker  | 445100 | 3767000 | 0.00 | 0.00 | 0.00 | 0.00 | 0.00 | 0.00 | 0.00 |
| Offsite Worker  | 445150 | 3767000 | 0.00 | 0.00 | 0.00 | 0.00 | 0.00 | 0.00 | 0.00 |
| Offsite Worker  | 445200 | 3767000 | 0.00 | 0.00 | 0.00 | 0.00 | 0.00 | 0.00 | 0.00 |
| Offsite Worker  | 444050 | 3767050 | 0.00 | 0.00 | 0.00 | 0.00 | 0.00 | 0.00 | 0.01 |
| Offsite Worker  | 444100 | 3767050 | 0.00 | 0.00 | 0.00 | 0.00 | 0.00 | 0.00 | 0.01 |
| Offsite Worker  | 444150 | 3767050 | 0.00 | 0.00 | 0.00 | 0.00 | 0.00 | 0.00 | 0.01 |
| Offsite Worker  | 444200 | 3767050 | 0.00 | 0.00 | 0.00 | 0.00 | 0.00 | 0.00 | 0.01 |
| Offsite Worker  | 444250 | 3767050 | 0.00 | 0.00 | 0.00 | 0.00 | 0.00 | 0.00 | 0.01 |
| Offsite Worker  | 444300 | 3767050 | 0.00 | 0.00 | 0.00 | 0.00 | 0.00 | 0.00 | 0.01 |
| Offsite Worker  | 444350 | 3767050 | 0.00 | 0.00 | 0.00 | 0.00 | 0.00 | 0.00 | 0.01 |
| Offsite Worker  | 444400 | 3767050 | 0.00 | 0.00 | 0.00 | 0.00 | 0.00 | 0.00 | 0.01 |
| Offsite Worker  | 444450 | 3767050 | 0.00 | 0.00 | 0.00 | 0.00 | 0.00 | 0.00 | 0.01 |
| Offsite Worker  | 444500 | 3767050 | 0.00 | 0.00 | 0.00 | 0.00 | 0.00 | 0.00 | 0.01 |
| Offsite Worker  | 444550 | 3767050 | 0.00 | 0.00 | 0.00 | 0.00 | 0.00 | 0.00 | 0.01 |
| Offsite Worker  | 444600 | 3767050 | 0.00 | 0.00 | 0.00 | 0.00 | 0.00 | 0.00 | 0.01 |
| Offsite Worker  | 444650 | 3767050 | 0.00 | 0.00 | 0.00 | 0.00 | 0.00 | 0.00 | 0.01 |
| Offsite Worker  | 444700 | 3767050 | 0.00 | 0.00 | 0.00 | 0.00 | 0.00 | 0.00 | 0.01 |
| Offsite Worker  | 444750 | 3767050 | 0.00 | 0.00 | 0.00 | 0.00 | 0.00 | 0.00 | 0.01 |
| Offsite Worker  | 444800 | 3767050 | 0.00 | 0.00 | 0.00 | 0.00 | 0.00 | 0.00 | 0.00 |
| Offsite Worker  | 444850 | 3767050 | 0.00 | 0.00 | 0.00 | 0.00 | 0.00 | 0.00 | 0.00 |
| Offsite Worker  | 444900 | 3767050 | 0.00 | 0.00 | 0.00 | 0.00 | 0.00 | 0.00 | 0.00 |
| Offsite Worker  | 444950 | 3767050 | 0.00 | 0.00 | 0.00 | 0.00 | 0.00 | 0.00 | 0.00 |
| Offsite Worker  | 445000 | 3767050 | 0.00 | 0.00 | 0.00 | 0.00 | 0.00 | 0.00 | 0.00 |
| Offsite Worker  | 445050 | 3767050 | 0.00 | 0.00 | 0.00 | 0.00 | 0.00 | 0.00 | 0.00 |
|                 |        |         |      |      |      |      |      |      |      |
| Offsite Worker  | 445100 | 3767050 | 0.00 | 0.00 | 0.00 | 0.00 | 0.00 | 0.00 | 0.00 |
| Offsite Worker  | 445150 | 3767050 | 0.00 | 0.00 | 0.00 | 0.00 | 0.00 | 0.00 | 0.00 |
| Offsite Worker  | 445200 | 3767050 | 0.00 | 0.00 | 0.00 | 0.00 | 0.00 | 0.00 | 0.00 |
| Offsite Worker  | 444050 | 3767100 | 0.00 | 0.00 | 0.00 | 0.00 | 0.00 | 0.00 | 0.01 |
| Offsite Worker  | 444100 | 3767100 | 0.00 | 0.00 | 0.00 | 0.00 | 0.00 | 0.00 | 0.01 |
|                 |        |         |      |      |      |      |      |      |      |

| Officito Markon | 444150 | 2767100            | 0.00 | 0.00 | 0.00 | 0.00 | 0.00 | 0.00 | 0.01 |
|-----------------|--------|--------------------|------|------|------|------|------|------|------|
| Offsite Worker  | 444150 | 3767100            | 0.00 | 0.00 | 0.00 | 0.00 | 0.00 | 0.00 | 0.01 |
| Offsite Worker  | 444200 | 3767100            | 0.00 | 0.00 | 0.00 | 0.00 | 0.00 | 0.00 | 0.01 |
| Offsite Worker  | 444250 | 3767100            | 0.00 | 0.00 | 0.00 | 0.00 | 0.00 | 0.00 | 0.01 |
| Offsite Worker  | 444300 | 3767100            | 0.00 | 0.00 | 0.00 | 0.00 | 0.00 | 0.00 | 0.01 |
| Offsite Worker  | 444350 | 3767100            | 0.00 | 0.00 | 0.00 | 0.00 | 0.00 | 0.00 | 0.01 |
| Offsite Worker  | 444400 | 3767100            | 0.00 | 0.00 | 0.00 | 0.00 | 0.00 | 0.00 | 0.01 |
| Offsite Worker  | 444450 | 3767100            | 0.00 | 0.00 | 0.00 | 0.00 | 0.00 | 0.00 | 0.01 |
| Offsite Worker  | 444500 | 3767100            | 0.00 | 0.00 | 0.00 | 0.00 | 0.00 | 0.00 | 0.01 |
| Offsite Worker  | 444550 | 3767100            | 0.00 | 0.00 | 0.00 | 0.00 | 0.00 | 0.00 | 0.01 |
| Offsite Worker  | 444600 | 3767100            | 0.00 | 0.00 | 0.00 | 0.00 | 0.00 | 0.00 | 0.01 |
| Offsite Worker  | 444650 | 3767100            | 0.00 | 0.00 | 0.00 | 0.00 | 0.00 | 0.00 | 0.01 |
| Offsite Worker  | 444700 | 3767100            | 0.00 | 0.00 | 0.00 | 0.00 | 0.00 | 0.00 | 0.01 |
| Offsite Worker  | 444750 | 3767100            | 0.00 | 0.00 | 0.00 | 0.00 | 0.00 | 0.00 | 0.01 |
| Offsite Worker  | 444800 | 3767100            | 0.00 | 0.00 | 0.00 | 0.00 | 0.00 | 0.00 | 0.01 |
| Offsite Worker  | 444850 | 3767100            | 0.00 | 0.00 | 0.00 | 0.00 | 0.00 | 0.00 | 0.00 |
| Offsite Worker  | 444900 | 3767100            | 0.00 | 0.00 | 0.00 | 0.00 | 0.00 | 0.00 | 0.00 |
| Offsite Worker  | 444950 | 3767100            | 0.00 | 0.00 | 0.00 | 0.00 | 0.00 | 0.00 | 0.00 |
| Offsite Worker  | 445000 | 3767100            | 0.00 | 0.00 | 0.00 | 0.00 | 0.00 | 0.00 | 0.00 |
| Offsite Worker  | 445050 | 3767100            | 0.00 | 0.00 | 0.00 | 0.00 | 0.00 | 0.00 | 0.00 |
| Offsite Worker  | 445100 | 3767100            | 0.00 | 0.00 | 0.00 | 0.00 | 0.00 | 0.00 | 0.00 |
| Offsite Worker  | 445150 | 3767100            | 0.00 | 0.00 | 0.00 | 0.00 | 0.00 | 0.00 | 0.00 |
| Offsite Worker  | 445200 | 3767100            | 0.00 | 0.00 | 0.00 | 0.00 | 0.00 | 0.00 | 0.00 |
| Offsite Worker  | 444050 | 3767150<br>3767150 | 0.00 | 0.00 | 0.00 | 0.00 | 0.00 | 0.00 | 0.00 |
|                 |        |                    |      |      |      |      |      |      |      |
| Offsite Worker  | 444100 | 3767150            | 0.01 | 0.00 | 0.00 | 0.00 | 0.00 | 0.00 | 0.01 |
| Offsite Worker  | 444150 | 3767150            | 0.01 | 0.00 | 0.00 | 0.00 | 0.00 | 0.00 | 0.01 |
| Offsite Worker  | 444200 | 3767150            | 0.01 | 0.00 | 0.00 | 0.00 | 0.00 | 0.00 | 0.01 |
| Offsite Worker  | 444250 | 3767150            | 0.00 | 0.00 | 0.00 | 0.00 | 0.00 | 0.00 | 0.01 |
| Offsite Worker  | 444300 | 3767150            | 0.00 | 0.00 | 0.00 | 0.00 | 0.00 | 0.00 | 0.01 |
| Offsite Worker  | 444350 | 3767150            | 0.00 | 0.00 | 0.00 | 0.00 | 0.00 | 0.00 | 0.01 |
| Offsite Worker  | 444400 | 3767150            | 0.00 | 0.00 | 0.00 | 0.00 | 0.00 | 0.00 | 0.01 |
| Offsite Worker  | 444450 | 3767150            | 0.00 | 0.00 | 0.00 | 0.00 | 0.00 | 0.00 | 0.01 |
| Offsite Worker  | 444500 | 3767150            | 0.00 | 0.00 | 0.00 | 0.00 | 0.00 | 0.00 | 0.01 |
| Offsite Worker  | 444550 | 3767150            | 0.00 | 0.00 | 0.00 | 0.00 | 0.00 | 0.00 | 0.01 |
| Offsite Worker  | 444600 | 3767150            | 0.00 | 0.00 | 0.00 | 0.00 | 0.00 | 0.00 | 0.01 |
| Offsite Worker  | 444650 | 3767150            | 0.00 | 0.00 | 0.00 | 0.00 | 0.00 | 0.00 | 0.01 |
| Offsite Worker  | 444700 | 3767150            | 0.00 | 0.00 | 0.00 | 0.00 | 0.00 | 0.00 | 0.01 |
| Offsite Worker  | 444750 | 3767150            | 0.00 | 0.00 | 0.00 | 0.00 | 0.00 | 0.00 | 0.01 |
| Offsite Worker  | 444800 | 3767150            | 0.00 | 0.00 | 0.00 | 0.00 | 0.00 | 0.00 | 0.01 |
| Offsite Worker  | 444850 | 3767150            | 0.00 | 0.00 | 0.00 | 0.00 | 0.00 | 0.00 | 0.01 |
| Offsite Worker  | 444900 | 3767150            | 0.00 | 0.00 | 0.00 | 0.00 | 0.00 | 0.00 | 0.00 |
| Offsite Worker  | 444950 | 3767150            | 0.00 | 0.00 | 0.00 | 0.00 | 0.00 | 0.00 | 0.00 |
| Offsite Worker  | 445000 | 3767150            | 0.00 | 0.00 | 0.00 | 0.00 | 0.00 | 0.00 | 0.00 |
| Offsite Worker  | 445050 | 3767150            | 0.00 | 0.00 | 0.00 | 0.00 | 0.00 | 0.00 | 0.00 |
| Offsite Worker  | 445100 | 3767150            | 0.00 | 0.00 | 0.00 | 0.00 | 0.00 | 0.00 | 0.00 |
| Offsite Worker  | 445150 | 3767150            | 0.00 | 0.00 | 0.00 | 0.00 | 0.00 | 0.00 | 0.00 |
| Offsite Worker  | 445200 | 3767150            | 0.00 | 0.00 | 0.00 | 0.00 | 0.00 | 0.00 | 0.00 |
| Offsite Worker  | 444050 | 3767200            | 0.01 | 0.00 | 0.00 | 0.00 | 0.00 | 0.00 | 0.02 |
| Offsite Worker  | 444100 | 3767200            | 0.01 | 0.00 | 0.00 | 0.00 | 0.00 | 0.00 | 0.02 |
| Offsite Worker  | 444150 | 3767200            | 0.01 | 0.00 | 0.00 | 0.00 | 0.00 | 0.00 | 0.01 |
| Offsite Worker  | 444200 | 3767200            | 0.01 | 0.00 | 0.00 | 0.00 | 0.00 | 0.00 | 0.01 |
| Offsite Worker  | 444250 | 3767200            | 0.01 | 0.00 | 0.00 | 0.00 | 0.00 | 0.00 | 0.01 |
|                 |        |                    |      |      |      |      |      |      |      |
| Offsite Worker  | 444300 | 3767200            | 0.01 | 0.00 | 0.00 | 0.00 | 0.00 | 0.00 | 0.01 |
| Offsite Worker  | 444350 | 3767200            | 0.01 | 0.00 | 0.00 | 0.00 | 0.00 | 0.00 | 0.01 |
| Offsite Worker  | 444400 | 3767200            | 0.00 | 0.00 | 0.00 | 0.00 | 0.00 | 0.00 | 0.01 |
| Offsite Worker  | 444450 | 3767200            | 0.00 | 0.00 | 0.00 | 0.00 | 0.00 | 0.00 | 0.01 |
| Offsite Worker  | 444500 | 3767200            | 0.00 | 0.00 | 0.00 | 0.00 | 0.00 | 0.00 | 0.01 |
| Offsite Worker  | 444550 | 3767200            | 0.00 | 0.00 | 0.00 | 0.00 | 0.00 | 0.00 | 0.01 |
| Offsite Worker  | 444600 | 3767200            | 0.00 | 0.00 | 0.00 | 0.00 | 0.00 | 0.00 | 0.01 |
|                 |        |                    |      |      |      |      |      |      |      |

| Officito Markon | 444650 | 2767200 | 0.00 | 0.00 | 0.00 | 0.00 | 0.00 | 0.00 | 0.01 |
|-----------------|--------|---------|------|------|------|------|------|------|------|
| Offsite Worker  |        | 3767200 | 0.00 | 0.00 | 0.00 | 0.00 | 0.00 | 0.00 | 0.01 |
| Offsite Worker  | 444700 | 3767200 | 0.00 | 0.00 | 0.00 | 0.00 | 0.00 | 0.00 | 0.01 |
| Offsite Worker  | 444750 | 3767200 | 0.00 | 0.00 | 0.00 | 0.00 | 0.00 | 0.00 | 0.01 |
| Offsite Worker  | 444800 | 3767200 | 0.00 | 0.00 | 0.00 | 0.00 | 0.00 | 0.00 | 0.01 |
| Offsite Worker  | 444850 | 3767200 | 0.00 | 0.00 | 0.00 | 0.00 | 0.00 | 0.00 | 0.01 |
| Offsite Worker  | 444900 | 3767200 | 0.00 | 0.00 | 0.00 | 0.00 | 0.00 | 0.00 | 0.01 |
| Offsite Worker  | 444950 | 3767200 | 0.00 | 0.00 | 0.00 | 0.00 | 0.00 | 0.00 | 0.00 |
| Offsite Worker  | 445000 | 3767200 | 0.00 | 0.00 | 0.00 | 0.00 | 0.00 | 0.00 | 0.00 |
| Offsite Worker  | 445050 | 3767200 | 0.00 | 0.00 | 0.00 | 0.00 | 0.00 | 0.00 | 0.00 |
| Offsite Worker  | 445100 | 3767200 | 0.00 | 0.00 | 0.00 | 0.00 | 0.00 | 0.00 | 0.00 |
| Offsite Worker  | 445150 | 3767200 | 0.00 | 0.00 | 0.00 | 0.00 | 0.00 | 0.00 | 0.00 |
| Offsite Worker  | 444050 | 3767250 | 0.01 | 0.00 | 0.00 | 0.00 | 0.00 | 0.00 | 0.02 |
| Offsite Worker  | 444100 | 3767250 | 0.01 | 0.00 | 0.00 | 0.00 | 0.00 | 0.00 | 0.02 |
| Offsite Worker  | 444150 | 3767250 | 0.01 | 0.00 | 0.00 | 0.00 | 0.00 | 0.00 | 0.02 |
| Offsite Worker  | 444200 | 3767250 | 0.01 | 0.00 | 0.00 | 0.00 | 0.00 | 0.00 | 0.02 |
| Offsite Worker  | 444250 | 3767250 | 0.01 | 0.00 | 0.00 | 0.00 | 0.00 | 0.00 | 0.01 |
| Offsite Worker  | 444300 | 3767250 | 0.01 | 0.00 | 0.00 | 0.00 | 0.00 | 0.00 | 0.01 |
| Offsite Worker  | 444350 | 3767250 | 0.01 | 0.00 | 0.00 | 0.00 | 0.00 | 0.00 | 0.01 |
| Offsite Worker  | 444400 | 3767250 | 0.01 | 0.00 | 0.00 | 0.00 | 0.00 | 0.00 | 0.01 |
| Offsite Worker  | 444450 | 3767250 | 0.01 | 0.00 | 0.00 | 0.00 | 0.00 | 0.00 | 0.01 |
| Offsite Worker  | 444500 | 3767250 | 0.00 | 0.00 | 0.00 | 0.00 | 0.00 | 0.00 | 0.01 |
| Offsite Worker  | 444550 | 3767250 | 0.00 | 0.00 | 0.00 | 0.00 | 0.00 | 0.00 | 0.01 |
| Offsite Worker  | 444600 |         | 0.00 | 0.00 | 0.00 | 0.00 | 0.00 | 0.00 | 0.01 |
|                 |        | 3767250 |      |      |      |      |      |      |      |
| Offsite Worker  | 444650 | 3767250 | 0.00 | 0.00 | 0.00 | 0.00 | 0.00 | 0.00 | 0.01 |
| Offsite Worker  | 444700 | 3767250 | 0.00 | 0.00 | 0.00 | 0.00 | 0.00 | 0.00 | 0.01 |
| Offsite Worker  | 444750 | 3767250 | 0.00 | 0.00 | 0.00 | 0.00 | 0.00 | 0.00 | 0.01 |
| Offsite Worker  | 444800 | 3767250 | 0.00 | 0.00 | 0.00 | 0.00 | 0.00 | 0.00 | 0.01 |
| Offsite Worker  | 444850 | 3767250 | 0.00 | 0.00 | 0.00 | 0.00 | 0.00 | 0.00 | 0.01 |
| Offsite Worker  | 444900 | 3767250 | 0.00 | 0.00 | 0.00 | 0.00 | 0.00 | 0.00 | 0.01 |
| Offsite Worker  | 444950 | 3767250 | 0.00 | 0.00 | 0.00 | 0.00 | 0.00 | 0.00 | 0.00 |
| Offsite Worker  | 445000 | 3767250 | 0.00 | 0.00 | 0.00 | 0.00 | 0.00 | 0.00 | 0.00 |
| Offsite Worker  | 444050 | 3767300 | 0.01 | 0.01 | 0.00 | 0.00 | 0.00 | 0.00 | 0.02 |
| Offsite Worker  | 444100 | 3767300 | 0.01 | 0.01 | 0.00 | 0.00 | 0.00 | 0.00 | 0.02 |
| Offsite Worker  | 444150 | 3767300 | 0.01 | 0.01 | 0.00 | 0.00 | 0.00 | 0.00 | 0.02 |
| Offsite Worker  | 444200 | 3767300 | 0.01 | 0.01 | 0.00 | 0.00 | 0.00 | 0.00 | 0.02 |
| Offsite Worker  | 444250 | 3767300 | 0.01 | 0.00 | 0.00 | 0.00 | 0.00 | 0.00 | 0.02 |
| Offsite Worker  | 444300 | 3767300 | 0.01 | 0.00 | 0.00 | 0.00 | 0.00 | 0.00 | 0.02 |
| Offsite Worker  | 444350 | 3767300 | 0.01 | 0.00 | 0.00 | 0.00 | 0.00 | 0.00 | 0.01 |
| Offsite Worker  | 444400 | 3767300 | 0.01 | 0.00 | 0.00 | 0.00 | 0.00 | 0.00 | 0.01 |
| Offsite Worker  | 444450 | 3767300 | 0.01 | 0.00 | 0.00 | 0.00 | 0.00 | 0.00 | 0.01 |
| Offsite Worker  | 444500 | 3767300 | 0.01 | 0.00 | 0.00 | 0.00 | 0.00 | 0.00 | 0.01 |
| Offsite Worker  | 444550 | 3767300 | 0.00 | 0.00 | 0.00 | 0.00 | 0.00 | 0.00 | 0.01 |
| Offsite Worker  | 444600 | 3767300 | 0.00 | 0.00 | 0.00 | 0.00 | 0.00 | 0.00 | 0.01 |
| Offsite Worker  | 444650 | 3767300 | 0.00 | 0.00 | 0.00 | 0.00 | 0.00 | 0.00 | 0.01 |
| Offsite Worker  | 444700 | 3767300 | 0.00 | 0.00 | 0.00 | 0.00 | 0.00 | 0.00 | 0.01 |
| Offsite Worker  | 444750 | 3767300 | 0.00 | 0.00 | 0.00 | 0.00 | 0.00 | 0.00 | 0.01 |
| Offsite Worker  | 444800 | 3767300 | 0.00 | 0.00 | 0.00 | 0.00 | 0.00 | 0.00 | 0.01 |
| Offsite Worker  | 444850 | 3767300 | 0.00 | 0.00 | 0.00 | 0.00 | 0.00 | 0.00 | 0.01 |
| Offsite Worker  | 444900 | 3767300 | 0.00 | 0.00 | 0.00 | 0.00 | 0.00 | 0.00 | 0.01 |
| Offsite Worker  | 444050 | 3767350 | 0.01 | 0.01 | 0.00 | 0.00 | 0.00 | 0.00 | 0.02 |
| Offsite Worker  | 444100 | 3767350 | 0.01 | 0.01 | 0.00 | 0.00 | 0.00 | 0.00 | 0.02 |
|                 |        |         |      |      |      |      |      |      |      |
| Offsite Worker  | 444150 | 3767350 | 0.01 | 0.01 | 0.00 | 0.00 | 0.00 | 0.00 | 0.02 |
| Offsite Worker  | 444200 | 3767350 | 0.01 | 0.01 | 0.00 | 0.00 | 0.00 | 0.00 | 0.02 |
| Offsite Worker  | 444250 | 3767350 | 0.01 | 0.01 | 0.00 | 0.00 | 0.00 | 0.00 | 0.02 |
| Offsite Worker  | 444300 | 3767350 | 0.01 | 0.01 | 0.00 | 0.00 | 0.00 | 0.00 | 0.02 |
| Offsite Worker  | 444350 | 3767350 | 0.01 | 0.01 | 0.00 | 0.00 | 0.00 | 0.00 | 0.02 |
| Offsite Worker  | 444400 | 3767350 | 0.01 | 0.00 | 0.00 | 0.00 | 0.00 | 0.00 | 0.02 |
| Offsite Worker  | 444450 | 3767350 | 0.01 | 0.00 | 0.00 | 0.00 | 0.00 | 0.00 | 0.01 |
|                 |        |         |      |      |      |      |      |      |      |

| Official Marilan              | 444500           | 2767250            | 0.01 | 0.00         | 0.00 | 0.00 | 0.00 | 0.00         | 0.01 |
|-------------------------------|------------------|--------------------|------|--------------|------|------|------|--------------|------|
| Offsite Worker                | 444500           | 3767350            | 0.01 | 0.00         | 0.00 | 0.00 | 0.00 | 0.00         | 0.01 |
| Offsite Worker                | 444550           | 3767350            | 0.01 | 0.00         | 0.00 | 0.00 | 0.00 | 0.00         | 0.01 |
| Offsite Worker                | 444600           | 3767350            | 0.00 | 0.00         | 0.00 | 0.00 | 0.00 | 0.00         | 0.01 |
| Offsite Worker                | 444650           | 3767350            | 0.00 | 0.00         | 0.00 | 0.00 | 0.00 | 0.00         | 0.01 |
| Offsite Worker                | 444700           | 3767350            | 0.00 | 0.00         | 0.00 | 0.00 | 0.00 | 0.00         | 0.01 |
| Offsite Worker                | 444750           | 3767350            | 0.00 | 0.00         | 0.00 | 0.00 | 0.00 | 0.00         | 0.01 |
| Offsite Worker                | 444050           | 3767400            | 0.01 | 0.01         | 0.00 | 0.00 | 0.00 | 0.00         | 0.02 |
| Offsite Worker                | 444100           | 3767400            | 0.01 | 0.01         | 0.00 | 0.00 | 0.00 | 0.00         | 0.02 |
| Offsite Worker                | 444150           | 3767400            | 0.01 | 0.01         | 0.00 | 0.00 | 0.00 | 0.00         | 0.02 |
| Offsite Worker                | 444200           | 3767400            | 0.01 | 0.01         | 0.00 | 0.00 | 0.00 | 0.00         | 0.02 |
| Offsite Worker                | 444250           | 3767400            | 0.01 | 0.01         | 0.00 | 0.00 | 0.00 | 0.00         | 0.02 |
| Offsite Worker                | 444300           | 3767400            | 0.01 | 0.01         | 0.00 | 0.00 | 0.00 | 0.00         | 0.02 |
| Offsite Worker                | 444350           | 3767400            | 0.01 | 0.01         | 0.00 | 0.00 | 0.00 | 0.00         | 0.02 |
| Offsite Worker                | 444400           | 3767400            | 0.01 | 0.01         | 0.00 | 0.00 | 0.00 | 0.00         | 0.02 |
| Offsite Worker                | 444450           | 3767400            | 0.01 | 0.01         | 0.00 | 0.00 | 0.00 | 0.00         | 0.02 |
| Offsite Worker                | 444500           | 3767400            | 0.01 | 0.00         | 0.00 | 0.00 | 0.00 | 0.00         | 0.02 |
| Offsite Worker                | 444550           | 3767400            | 0.01 | 0.00         | 0.00 | 0.00 | 0.00 | 0.00         | 0.01 |
| Offsite Worker                | 444600           | 3767400            | 0.01 | 0.00         | 0.00 | 0.00 | 0.00 | 0.00         | 0.01 |
| Offsite Worker                | 444650           | 3767400            | 0.00 | 0.00         | 0.00 | 0.00 | 0.00 | 0.00         | 0.01 |
| Offsite Worker                | 444050           | 3767450            | 0.01 | 0.01         | 0.00 | 0.00 | 0.00 | 0.00         | 0.03 |
| Offsite Worker                | 444100           | 3767450            | 0.01 | 0.01         | 0.00 | 0.00 | 0.00 | 0.00         | 0.03 |
| Offsite Worker                | 444150           | 3767450            | 0.01 | 0.01         | 0.00 | 0.00 | 0.00 | 0.00         | 0.03 |
| Offsite Worker                | 444200           | 3767450            | 0.01 | 0.01         | 0.00 | 0.00 | 0.00 | 0.00         | 0.03 |
| Offsite Worker                | 444250           | 3767450            | 0.01 | 0.01         | 0.00 | 0.00 | 0.00 | 0.00         | 0.03 |
| Offsite Worker                | 444300           | 3767450            | 0.01 | 0.01         | 0.00 | 0.00 | 0.00 | 0.00         | 0.03 |
| Offsite Worker                | 444350           | 3767450            | 0.01 | 0.01         | 0.00 | 0.00 | 0.00 | 0.00         | 0.02 |
| Offsite Worker                | 444400           | 3767450            | 0.01 | 0.01         | 0.00 | 0.00 | 0.00 | 0.00         | 0.02 |
| Offsite Worker                | 444450           | 3767450            | 0.01 | 0.01         | 0.00 | 0.00 | 0.00 | 0.00         | 0.02 |
| Offsite Worker                | 444500           | 3767450            | 0.01 | 0.01         | 0.00 | 0.00 | 0.00 | 0.00         | 0.02 |
| Offsite Worker                | 444550           | 3767450            | 0.01 | 0.00         | 0.00 | 0.00 | 0.00 | 0.00         | 0.02 |
| Offsite Worker                | 444050           | 3767500            | 0.01 | 0.01         | 0.00 | 0.00 | 0.00 | 0.00         | 0.03 |
| Offsite Worker                | 444100           | 3767500            | 0.01 | 0.01         | 0.00 | 0.00 | 0.00 | 0.00         | 0.03 |
| Offsite Worker                | 444150           | 3767500            | 0.01 | 0.01         | 0.00 | 0.00 | 0.00 | 0.00         | 0.03 |
| Offsite Worker                | 444200           | 3767500            | 0.01 | 0.01         | 0.00 | 0.00 | 0.00 | 0.00         | 0.03 |
| Offsite Worker                | 444250           | 3767500            | 0.01 | 0.01         | 0.00 | 0.00 | 0.00 | 0.00         | 0.03 |
| Offsite Worker                | 444300           | 3767500            | 0.01 | 0.01         | 0.00 | 0.00 | 0.00 | 0.00         | 0.03 |
| Offsite Worker                | 444350           | 3767500            | 0.01 | 0.01         | 0.00 | 0.00 | 0.00 | 0.00         | 0.03 |
| Offsite Worker                | 444400           | 3767500            | 0.01 | 0.01         | 0.00 | 0.00 | 0.00 | 0.00         | 0.03 |
| Offsite Worker                | 444050           | 3767550            | 0.01 | 0.01         | 0.00 | 0.00 | 0.01 | 0.01         | 0.04 |
| Offsite Worker                | 444100           | 3767550            | 0.02 | 0.01         | 0.00 | 0.00 | 0.00 | 0.00         | 0.04 |
| Offsite Worker                | 444150           | 3767550            | 0.02 | 0.01         | 0.00 | 0.00 | 0.00 | 0.00         | 0.04 |
| Offsite Worker                | 444200           | 3767550            | 0.02 | 0.01         | 0.00 | 0.00 | 0.00 | 0.00         | 0.04 |
| Offsite Worker                | 444250           | 3767550            | 0.02 | 0.01         | 0.00 | 0.00 | 0.00 | 0.00         | 0.04 |
| Offsite Worker                | 444300           | 3767550            | 0.02 | 0.01         | 0.00 | 0.00 | 0.00 | 0.00         | 0.04 |
| Offsite Worker                | 444050           | 3767600            | 0.02 | 0.01         | 0.00 | 0.00 | 0.01 | 0.01         | 0.04 |
| Offsite Worker                | 444100           | 3767600            | 0.02 | 0.01         | 0.00 | 0.00 | 0.01 | 0.01         | 0.04 |
| Offsite Worker                | 444150           | 3767600            | 0.02 | 0.01         | 0.00 | 0.00 | 0.00 | 0.00         | 0.04 |
| Offsite Worker                | 444050           | 3767650            | 0.02 | 0.01         | 0.00 | 0.00 | 0.01 | 0.01         | 0.05 |
| Offsite Worker                | 445300           | 3766800            | 0.00 | 0.00         | 0.00 | 0.00 | 0.00 | 0.00         | 0.00 |
| Offsite Worker                | 445350           | 3766800            | 0.00 | 0.00         | 0.00 | 0.00 | 0.00 | 0.00         | 0.00 |
| Offsite Worker                | 445350           | 3766800            | 0.00 | 0.00         | 0.00 | 0.00 | 0.00 | 0.00         | 0.00 |
|                               |                  |                    | 0.00 |              | 0.00 | 0.00 | 0.00 |              | 0.00 |
| Offsite Worker Offsite Worker | 445450<br>445500 | 3766800<br>3766800 | 0.00 | 0.00<br>0.00 | 0.00 | 0.00 | 0.00 | 0.00<br>0.00 | 0.00 |
| Offsite Worker                | 445550<br>445550 | 3766800            | 0.00 | 0.00         | 0.00 | 0.00 | 0.00 | 0.00         | 0.00 |
| Offsite Worker                | 445600           | 3766800            | 0.00 | 0.00         | 0.00 | 0.00 | 0.00 | 0.00         | 0.00 |
| Offsite Worker                | 445650           | 3766800            | 0.00 | 0.00         | 0.00 | 0.00 | 0.00 | 0.00         | 0.00 |
| Offsite Worker                | 445700           | 3766800            | 0.00 | 0.00         | 0.00 | 0.00 | 0.00 | 0.00         | 0.00 |
| Offsite Worker                | 445750<br>445750 | 3766800            | 0.00 | 0.00         | 0.00 | 0.00 | 0.00 | 0.00         | 0.00 |
| Olisite MOLKEL                | 443730           | 3700000            | 0.00 | 0.00         | 0.00 | 0.00 | 0.00 | 0.00         | 0.00 |

| Officito Markon | 445000 | 2766900 | 0.00 | 0.00 | 0.00 | 0.00 | 0.00 | 0.00 | 0.00 |
|-----------------|--------|---------|------|------|------|------|------|------|------|
| Offsite Worker  | 445800 | 3766800 | 0.00 | 0.00 | 0.00 | 0.00 | 0.00 | 0.00 | 0.00 |
| Offsite Worker  | 445850 | 3766800 | 0.00 | 0.00 | 0.00 | 0.00 | 0.00 | 0.00 | 0.00 |
| Offsite Worker  | 445900 | 3766800 | 0.00 | 0.00 | 0.00 | 0.00 | 0.00 | 0.00 | 0.00 |
| Offsite Worker  | 445950 | 3766800 | 0.00 | 0.00 | 0.00 | 0.00 | 0.00 | 0.00 | 0.00 |
| Offsite Worker  | 446000 | 3766800 | 0.00 | 0.00 | 0.00 | 0.00 | 0.00 | 0.00 | 0.00 |
| Offsite Worker  | 446050 | 3766800 | 0.00 | 0.00 | 0.00 | 0.00 | 0.00 | 0.00 | 0.00 |
| Offsite Worker  | 446100 | 3766800 | 0.00 | 0.00 | 0.00 | 0.00 | 0.00 | 0.00 | 0.00 |
| Offsite Worker  | 446150 | 3766800 | 0.00 | 0.00 | 0.00 | 0.00 | 0.00 | 0.00 | 0.00 |
| Offsite Worker  | 445300 | 3766850 | 0.00 | 0.00 | 0.00 | 0.00 | 0.00 | 0.00 | 0.00 |
| Offsite Worker  | 445350 | 3766850 | 0.00 | 0.00 | 0.00 | 0.00 | 0.00 | 0.00 | 0.00 |
| Offsite Worker  | 445400 | 3766850 | 0.00 | 0.00 | 0.00 | 0.00 | 0.00 | 0.00 | 0.00 |
| Offsite Worker  | 445450 | 3766850 | 0.00 | 0.00 | 0.00 | 0.00 | 0.00 | 0.00 | 0.00 |
| Offsite Worker  | 445500 | 3766850 | 0.00 | 0.00 | 0.00 | 0.00 | 0.00 | 0.00 | 0.00 |
| Offsite Worker  | 445550 | 3766850 | 0.00 | 0.00 | 0.00 | 0.00 | 0.00 | 0.00 | 0.00 |
| Offsite Worker  | 445600 | 3766850 | 0.00 | 0.00 | 0.00 | 0.00 | 0.00 | 0.00 | 0.00 |
| Offsite Worker  | 445650 | 3766850 | 0.00 | 0.00 | 0.00 | 0.00 | 0.00 | 0.00 | 0.00 |
| Offsite Worker  | 445700 | 3766850 | 0.00 | 0.00 | 0.00 | 0.00 | 0.00 | 0.00 | 0.00 |
| Offsite Worker  | 445750 | 3766850 | 0.00 | 0.00 | 0.00 | 0.00 | 0.00 | 0.00 | 0.00 |
| Offsite Worker  | 445800 | 3766850 | 0.00 | 0.00 | 0.00 | 0.00 | 0.00 | 0.00 | 0.00 |
| Offsite Worker  | 445850 | 3766850 | 0.00 | 0.00 | 0.00 | 0.00 | 0.00 | 0.00 | 0.00 |
| Offsite Worker  | 445900 | 3766850 | 0.00 | 0.00 | 0.00 | 0.00 | 0.00 | 0.00 | 0.00 |
| Offsite Worker  |        |         | 0.00 | 0.00 | 0.00 | 0.00 | 0.00 | 0.00 |      |
|                 | 445950 | 3766850 |      |      |      |      |      |      | 0.00 |
| Offsite Worker  | 446000 | 3766850 | 0.00 | 0.00 | 0.00 | 0.00 | 0.00 | 0.00 | 0.00 |
| Offsite Worker  | 445300 | 3766900 | 0.00 | 0.00 | 0.00 | 0.00 | 0.00 | 0.00 | 0.00 |
| Offsite Worker  | 445350 | 3766900 | 0.00 | 0.00 | 0.00 | 0.00 | 0.00 | 0.00 | 0.00 |
| Offsite Worker  | 445400 | 3766900 | 0.00 | 0.00 | 0.00 | 0.00 | 0.00 | 0.00 | 0.00 |
| Offsite Worker  | 445450 | 3766900 | 0.00 | 0.00 | 0.00 | 0.00 | 0.00 | 0.00 | 0.00 |
| Offsite Worker  | 445500 | 3766900 | 0.00 | 0.00 | 0.00 | 0.00 | 0.00 | 0.00 | 0.00 |
| Offsite Worker  | 445550 | 3766900 | 0.00 | 0.00 | 0.00 | 0.00 | 0.00 | 0.00 | 0.00 |
| Offsite Worker  | 445600 | 3766900 | 0.00 | 0.00 | 0.00 | 0.00 | 0.00 | 0.00 | 0.00 |
| Offsite Worker  | 445650 | 3766900 | 0.00 | 0.00 | 0.00 | 0.00 | 0.00 | 0.00 | 0.00 |
| Offsite Worker  | 445700 | 3766900 | 0.00 | 0.00 | 0.00 | 0.00 | 0.00 | 0.00 | 0.00 |
| Offsite Worker  | 445750 | 3766900 | 0.00 | 0.00 | 0.00 | 0.00 | 0.00 | 0.00 | 0.00 |
| Offsite Worker  | 445800 | 3766900 | 0.00 | 0.00 | 0.00 | 0.00 | 0.00 | 0.00 | 0.00 |
| Offsite Worker  | 445850 | 3766900 | 0.00 | 0.00 | 0.00 | 0.00 | 0.00 | 0.00 | 0.00 |
| Offsite Worker  | 446100 | 3766900 | 0.00 | 0.00 | 0.00 | 0.00 | 0.00 | 0.00 | 0.00 |
| Offsite Worker  | 446150 | 3766900 | 0.00 | 0.00 | 0.00 | 0.00 | 0.00 | 0.00 | 0.00 |
| Offsite Worker  | 445300 | 3766950 | 0.00 | 0.00 | 0.00 | 0.00 | 0.00 | 0.00 | 0.00 |
| Offsite Worker  | 445350 | 3766950 | 0.00 | 0.00 | 0.00 | 0.00 | 0.00 | 0.00 | 0.00 |
| Offsite Worker  | 445400 | 3766950 | 0.00 | 0.00 | 0.00 | 0.00 | 0.00 | 0.00 | 0.00 |
| Offsite Worker  | 445450 | 3766950 | 0.00 | 0.00 | 0.00 | 0.00 | 0.00 | 0.00 | 0.00 |
| Offsite Worker  | 445500 | 3766950 | 0.00 | 0.00 | 0.00 | 0.00 | 0.00 | 0.00 | 0.00 |
| Offsite Worker  | 445550 | 3766950 | 0.00 | 0.00 | 0.00 | 0.00 | 0.00 | 0.00 | 0.00 |
| Offsite Worker  | 445600 | 3766950 | 0.00 | 0.00 | 0.00 | 0.00 | 0.00 | 0.00 | 0.00 |
| Offsite Worker  | 445650 | 3766950 | 0.00 | 0.00 | 0.00 | 0.00 | 0.00 | 0.00 | 0.00 |
| Offsite Worker  | 445700 | 3766950 | 0.00 | 0.00 | 0.00 | 0.00 | 0.00 | 0.00 | 0.00 |
| Offsite Worker  | 445750 | 3766950 | 0.00 | 0.00 | 0.00 | 0.00 | 0.00 | 0.00 | 0.00 |
| Offsite Worker  | 445950 | 3766950 | 0.00 | 0.00 | 0.00 | 0.00 | 0.00 | 0.00 | 0.00 |
| Offsite Worker  | 446000 | 3766950 | 0.00 | 0.00 | 0.00 | 0.00 | 0.00 | 0.00 | 0.00 |
| Offsite Worker  | 446050 | 3766950 | 0.00 | 0.00 | 0.00 | 0.00 | 0.00 | 0.00 | 0.00 |
| Offsite Worker  | 446100 | 3766950 | 0.00 | 0.00 | 0.00 | 0.00 | 0.00 | 0.00 | 0.00 |
|                 |        |         |      |      |      |      |      |      |      |
| Offsite Worker  | 446150 | 3766950 | 0.00 | 0.00 | 0.00 | 0.00 | 0.00 | 0.00 | 0.00 |
| Offsite Worker  | 445300 | 3767000 | 0.00 | 0.00 | 0.00 | 0.00 | 0.00 | 0.00 | 0.00 |
| Offsite Worker  | 445350 | 3767000 | 0.00 | 0.00 | 0.00 | 0.00 | 0.00 | 0.00 | 0.00 |
| Offsite Worker  | 445400 | 3767000 | 0.00 | 0.00 | 0.00 | 0.00 | 0.00 | 0.00 | 0.00 |
| Offsite Worker  | 445450 | 3767000 | 0.00 | 0.00 | 0.00 | 0.00 | 0.00 | 0.00 | 0.00 |
| Offsite Worker  | 445500 | 3767000 | 0.00 | 0.00 | 0.00 | 0.00 | 0.00 | 0.00 | 0.00 |
| Offsite Worker  | 445550 | 3767000 | 0.00 | 0.00 | 0.00 | 0.00 | 0.00 | 0.00 | 0.00 |
|                 |        |         |      |      |      |      |      |      |      |

| Offsite Worker | 445600 | 3767000 | 0.00 | 0.00 | 0.00 | 0.00 | 0.00 | 0.00 | 0.00 |
|----------------|--------|---------|------|------|------|------|------|------|------|
| Offsite Worker | 445650 | 3767000 | 0.00 | 0.00 | 0.00 | 0.00 | 0.00 | 0.00 | 0.00 |
| Offsite Worker | 445850 | 3767000 | 0.00 | 0.00 | 0.00 | 0.00 | 0.00 | 0.00 | 0.00 |
| Offsite Worker | 445900 | 3767000 | 0.00 | 0.00 | 0.00 | 0.00 | 0.00 | 0.00 | 0.00 |
| Offsite Worker | 445950 | 3767000 | 0.00 | 0.00 | 0.00 | 0.00 | 0.00 | 0.00 | 0.00 |
| Offsite Worker | 446000 | 3767000 | 0.00 | 0.00 | 0.00 | 0.00 | 0.00 | 0.00 | 0.00 |
| Offsite Worker | 446050 | 3767000 | 0.00 | 0.00 | 0.00 | 0.00 | 0.00 | 0.00 | 0.00 |
| Offsite Worker | 446100 | 3767000 | 0.00 | 0.00 | 0.00 | 0.00 | 0.00 | 0.00 | 0.00 |
| Offsite Worker | 446150 | 3767000 | 0.00 | 0.00 | 0.00 | 0.00 | 0.00 | 0.00 | 0.00 |
| Offsite Worker | 445300 | 3767050 | 0.00 | 0.00 | 0.00 | 0.00 | 0.00 | 0.00 | 0.00 |
| Offsite Worker | 445350 | 3767050 | 0.00 | 0.00 | 0.00 | 0.00 | 0.00 | 0.00 | 0.00 |
| Offsite Worker | 445400 | 3767050 | 0.00 | 0.00 | 0.00 | 0.00 | 0.00 | 0.00 | 0.00 |
| Offsite Worker | 445450 | 3767050 | 0.00 | 0.00 | 0.00 | 0.00 | 0.00 | 0.00 | 0.00 |
| Offsite Worker | 445500 | 3767050 | 0.00 | 0.00 | 0.00 | 0.00 | 0.00 | 0.00 | 0.00 |
| Offsite Worker | 445750 | 3767050 | 0.00 | 0.00 | 0.00 | 0.00 | 0.00 | 0.00 | 0.00 |
| Offsite Worker | 445800 | 3767050 | 0.00 | 0.00 | 0.00 | 0.00 | 0.00 | 0.00 | 0.00 |
| Offsite Worker | 445850 | 3767050 | 0.00 | 0.00 | 0.00 | 0.00 | 0.00 | 0.00 | 0.00 |
| Offsite Worker | 445900 | 3767050 | 0.00 | 0.00 | 0.00 | 0.00 | 0.00 | 0.00 | 0.00 |
| Offsite Worker | 445950 | 3767050 | 0.00 | 0.00 | 0.00 | 0.00 | 0.00 | 0.00 | 0.00 |
| Offsite Worker | 446000 | 3767050 | 0.00 | 0.00 | 0.00 | 0.00 | 0.00 | 0.00 | 0.00 |
| Offsite Worker | 446050 | 3767050 | 0.00 | 0.00 | 0.00 | 0.00 | 0.00 | 0.00 | 0.00 |
| Offsite Worker | 446100 | 3767050 | 0.00 | 0.00 | 0.00 | 0.00 | 0.00 | 0.00 | 0.00 |
| Offsite Worker | 446150 | 3767050 | 0.00 | 0.00 | 0.00 | 0.00 | 0.00 | 0.00 | 0.00 |
| Offsite Worker | 445300 | 3767100 | 0.00 | 0.00 | 0.00 | 0.00 | 0.00 | 0.00 | 0.00 |
| Offsite Worker | 445350 | 3767100 | 0.00 | 0.00 | 0.00 | 0.00 | 0.00 | 0.00 | 0.00 |
| Offsite Worker | 445600 | 3767100 | 0.00 | 0.00 | 0.00 | 0.00 | 0.00 | 0.00 | 0.00 |
| Offsite Worker | 445650 | 3767100 | 0.00 | 0.00 | 0.00 | 0.00 | 0.00 | 0.00 | 0.00 |
| Offsite Worker | 445700 | 3767100 | 0.00 | 0.00 | 0.00 | 0.00 | 0.00 | 0.00 | 0.00 |
| Offsite Worker | 445750 | 3767100 | 0.00 | 0.00 | 0.00 | 0.00 | 0.00 | 0.00 | 0.00 |
| Offsite Worker | 445800 | 3767100 | 0.00 | 0.00 | 0.00 | 0.00 | 0.00 | 0.00 | 0.00 |
| Offsite Worker | 445850 | 3767100 | 0.00 | 0.00 | 0.00 | 0.00 | 0.00 | 0.00 | 0.00 |
| Offsite Worker | 445900 | 3767100 | 0.00 | 0.00 | 0.00 | 0.00 | 0.00 | 0.00 | 0.00 |
| Offsite Worker | 445950 | 3767100 | 0.00 | 0.00 | 0.00 | 0.00 | 0.00 | 0.00 | 0.00 |
| Offsite Worker | 446000 | 3767100 | 0.00 | 0.00 | 0.00 | 0.00 | 0.00 | 0.00 | 0.00 |
| Offsite Worker | 446050 | 3767100 | 0.00 | 0.00 | 0.00 | 0.00 | 0.00 | 0.00 | 0.00 |
| Offsite Worker | 446100 | 3767100 | 0.00 | 0.00 | 0.00 | 0.00 | 0.00 | 0.00 | 0.00 |
| Offsite Worker | 446150 | 3767100 | 0.00 | 0.00 | 0.00 | 0.00 | 0.00 | 0.00 | 0.00 |
| Offsite Worker | 445450 | 3767150 | 0.00 | 0.00 | 0.00 | 0.00 | 0.00 | 0.00 | 0.00 |
| Offsite Worker | 445500 | 3767150 | 0.00 | 0.00 | 0.00 | 0.00 | 0.00 | 0.00 | 0.00 |
| Offsite Worker | 445550 | 3767150 | 0.00 | 0.00 | 0.00 | 0.00 | 0.00 | 0.00 | 0.00 |
| Offsite Worker | 445600 | 3767150 | 0.00 | 0.00 | 0.00 | 0.00 | 0.00 | 0.00 | 0.00 |
| Offsite Worker | 445650 | 3767150 | 0.00 | 0.00 | 0.00 | 0.00 | 0.00 | 0.00 | 0.00 |
| Offsite Worker | 445700 | 3767150 | 0.00 | 0.00 | 0.00 | 0.00 | 0.00 | 0.00 | 0.00 |
| Offsite Worker | 445750 | 3767150 | 0.00 | 0.00 | 0.00 | 0.00 | 0.00 | 0.00 | 0.00 |
| Offsite Worker | 445800 | 3767150 | 0.00 | 0.00 | 0.00 | 0.00 | 0.00 | 0.00 | 0.00 |
| Offsite Worker | 445850 | 3767150 | 0.00 | 0.00 | 0.00 | 0.00 | 0.00 | 0.00 | 0.00 |
| Offsite Worker | 445900 | 3767150 | 0.00 | 0.00 | 0.00 | 0.00 | 0.00 | 0.00 | 0.00 |
| Offsite Worker | 445950 | 3767150 | 0.00 | 0.00 | 0.00 | 0.00 | 0.00 | 0.00 | 0.00 |
| Offsite Worker | 446000 | 3767150 | 0.00 | 0.00 | 0.00 | 0.00 | 0.00 | 0.00 | 0.00 |
| Offsite Worker | 446050 | 3767150 | 0.00 | 0.00 | 0.00 | 0.00 | 0.00 | 0.00 | 0.00 |
| Offsite Worker | 446100 | 3767150 | 0.00 | 0.00 | 0.00 | 0.00 | 0.00 | 0.00 | 0.00 |
| Offsite Worker | 446150 | 3767150 | 0.00 | 0.00 | 0.00 | 0.00 | 0.00 | 0.00 | 0.00 |
| Offsite Worker | 445350 | 3767200 | 0.00 | 0.00 | 0.00 | 0.00 | 0.00 | 0.00 | 0.00 |
| Offsite Worker | 445400 | 3767200 | 0.00 | 0.00 | 0.00 | 0.00 | 0.00 | 0.00 | 0.00 |
| Offsite Worker | 445450 | 3767200 | 0.00 | 0.00 | 0.00 | 0.00 | 0.00 | 0.00 | 0.00 |
| Offsite Worker | 445500 | 3767200 | 0.00 | 0.00 | 0.00 | 0.00 | 0.00 | 0.00 | 0.00 |
| Offsite Worker | 445550 | 3767200 | 0.00 | 0.00 | 0.00 | 0.00 | 0.00 | 0.00 | 0.00 |
| Offsite Worker | 445600 | 3767200 | 0.00 | 0.00 | 0.00 | 0.00 | 0.00 | 0.00 | 0.00 |
|                |        |         |      |      |      |      |      |      |      |

| Official Manham | 445650 | 2767200 | 0.00 | 0.00 | 0.00 | 0.00 | 0.00 | 0.00 | 0.00 |
|-----------------|--------|---------|------|------|------|------|------|------|------|
| Offsite Worker  | 445650 | 3767200 | 0.00 | 0.00 | 0.00 | 0.00 | 0.00 | 0.00 | 0.00 |
| Offsite Worker  | 445700 | 3767200 | 0.00 | 0.00 | 0.00 | 0.00 | 0.00 | 0.00 | 0.00 |
| Offsite Worker  | 445750 | 3767200 | 0.00 | 0.00 | 0.00 | 0.00 | 0.00 | 0.00 | 0.00 |
| Offsite Worker  | 445800 | 3767200 | 0.00 | 0.00 | 0.00 | 0.00 | 0.00 | 0.00 | 0.00 |
| Offsite Worker  | 445850 | 3767200 | 0.00 | 0.00 | 0.00 | 0.00 | 0.00 | 0.00 | 0.00 |
| Offsite Worker  | 445900 | 3767200 | 0.00 | 0.00 | 0.00 | 0.00 | 0.00 | 0.00 | 0.00 |
| Offsite Worker  | 445950 | 3767200 | 0.00 | 0.00 | 0.00 | 0.00 | 0.00 | 0.00 | 0.00 |
| Offsite Worker  | 446000 | 3767200 | 0.00 | 0.00 | 0.00 | 0.00 | 0.00 | 0.00 | 0.00 |
| Offsite Worker  | 446050 | 3767200 | 0.00 | 0.00 | 0.00 | 0.00 | 0.00 | 0.00 | 0.00 |
| Offsite Worker  | 446100 | 3767200 | 0.00 | 0.00 | 0.00 | 0.00 | 0.00 | 0.00 | 0.00 |
| Offsite Worker  | 446150 | 3767200 | 0.00 | 0.00 | 0.00 | 0.00 | 0.00 | 0.00 | 0.00 |
| Offsite Worker  | 445300 | 3767250 | 0.00 | 0.00 | 0.00 | 0.00 | 0.00 | 0.00 | 0.00 |
| Offsite Worker  | 445350 | 3767250 | 0.00 | 0.00 | 0.00 | 0.00 | 0.00 | 0.00 | 0.00 |
| Offsite Worker  | 445400 | 3767250 | 0.00 | 0.00 | 0.00 | 0.00 | 0.00 | 0.00 | 0.00 |
| Offsite Worker  | 445450 | 3767250 | 0.00 | 0.00 | 0.00 | 0.00 | 0.00 | 0.00 | 0.00 |
| Offsite Worker  | 445500 | 3767250 | 0.00 | 0.00 | 0.00 | 0.00 | 0.00 | 0.00 | 0.00 |
| Offsite Worker  | 445550 | 3767250 | 0.00 | 0.00 | 0.00 | 0.00 | 0.00 | 0.00 | 0.00 |
| Offsite Worker  | 445600 | 3767250 | 0.00 | 0.00 | 0.00 | 0.00 | 0.00 | 0.00 | 0.00 |
| Offsite Worker  | 445650 | 3767250 | 0.00 | 0.00 | 0.00 | 0.00 | 0.00 | 0.00 | 0.00 |
| Offsite Worker  | 445700 | 3767250 | 0.00 | 0.00 | 0.00 | 0.00 | 0.00 | 0.00 | 0.00 |
| Offsite Worker  | 445750 | 3767250 | 0.00 | 0.00 | 0.00 | 0.00 | 0.00 | 0.00 | 0.00 |
| Offsite Worker  | 445800 | 3767250 | 0.00 | 0.00 | 0.00 | 0.00 | 0.00 | 0.00 | 0.00 |
| Offsite Worker  | 445850 |         | 0.00 | 0.00 | 0.00 | 0.00 | 0.00 | 0.00 | 0.00 |
|                 |        | 3767250 |      |      |      |      |      |      |      |
| Offsite Worker  | 445900 | 3767250 | 0.00 | 0.00 | 0.00 | 0.00 | 0.00 | 0.00 | 0.00 |
| Offsite Worker  | 445950 | 3767250 | 0.00 | 0.00 | 0.00 | 0.00 | 0.00 | 0.00 | 0.00 |
| Offsite Worker  | 446000 | 3767250 | 0.00 | 0.00 | 0.00 | 0.00 | 0.00 | 0.00 | 0.00 |
| Offsite Worker  | 446050 | 3767250 | 0.00 | 0.00 | 0.00 | 0.00 | 0.00 | 0.00 | 0.00 |
| Offsite Worker  | 446100 | 3767250 | 0.00 | 0.00 | 0.00 | 0.00 | 0.00 | 0.00 | 0.00 |
| Offsite Worker  | 446150 | 3767250 | 0.00 | 0.00 | 0.00 | 0.00 | 0.00 | 0.00 | 0.00 |
| Offsite Worker  | 445300 | 3767300 | 0.00 | 0.00 | 0.00 | 0.00 | 0.00 | 0.00 | 0.00 |
| Offsite Worker  | 445350 | 3767300 | 0.00 | 0.00 | 0.00 | 0.00 | 0.00 | 0.00 | 0.00 |
| Offsite Worker  | 445400 | 3767300 | 0.00 | 0.00 | 0.00 | 0.00 | 0.00 | 0.00 | 0.00 |
| Offsite Worker  | 445450 | 3767300 | 0.00 | 0.00 | 0.00 | 0.00 | 0.00 | 0.00 | 0.00 |
| Offsite Worker  | 445500 | 3767300 | 0.00 | 0.00 | 0.00 | 0.00 | 0.00 | 0.00 | 0.00 |
| Offsite Worker  | 445550 | 3767300 | 0.00 | 0.00 | 0.00 | 0.00 | 0.00 | 0.00 | 0.00 |
| Offsite Worker  | 445600 | 3767300 | 0.00 | 0.00 | 0.00 | 0.00 | 0.00 | 0.00 | 0.00 |
| Offsite Worker  | 445650 | 3767300 | 0.00 | 0.00 | 0.00 | 0.00 | 0.00 | 0.00 | 0.00 |
| Offsite Worker  | 445700 | 3767300 | 0.00 | 0.00 | 0.00 | 0.00 | 0.00 | 0.00 | 0.00 |
| Offsite Worker  | 445750 | 3767300 | 0.00 | 0.00 | 0.00 | 0.00 | 0.00 | 0.00 | 0.00 |
| Offsite Worker  | 445800 | 3767300 | 0.00 | 0.00 | 0.00 | 0.00 | 0.00 | 0.00 | 0.00 |
| Offsite Worker  | 445850 | 3767300 | 0.00 | 0.00 | 0.00 | 0.00 | 0.00 | 0.00 | 0.00 |
| Offsite Worker  | 445900 | 3767300 | 0.00 | 0.00 | 0.00 | 0.00 | 0.00 | 0.00 | 0.00 |
| Offsite Worker  | 445950 | 3767300 | 0.00 | 0.00 | 0.00 | 0.00 | 0.00 | 0.00 | 0.00 |
| Offsite Worker  | 446000 | 3767300 | 0.00 | 0.00 | 0.00 | 0.00 | 0.00 | 0.00 | 0.00 |
| Offsite Worker  | 446050 | 3767300 | 0.00 | 0.00 | 0.00 | 0.00 | 0.00 | 0.00 | 0.00 |
| Offsite Worker  | 446100 | 3767300 | 0.00 | 0.00 | 0.00 | 0.00 | 0.00 | 0.00 | 0.00 |
| Offsite Worker  | 446150 | 3767300 | 0.00 | 0.00 | 0.00 | 0.00 | 0.00 | 0.00 | 0.00 |
| Offsite Worker  | 445300 | 3767350 | 0.00 | 0.00 | 0.00 | 0.00 | 0.00 | 0.00 | 0.00 |
| Offsite Worker  | 445350 | 3767350 | 0.00 | 0.00 | 0.00 | 0.00 | 0.00 | 0.00 | 0.00 |
| Offsite Worker  | 445400 | 3767350 | 0.00 | 0.00 | 0.00 | 0.00 | 0.00 | 0.00 | 0.00 |
| Offsite Worker  | 445450 | 3767350 | 0.00 | 0.00 | 0.00 | 0.00 | 0.00 | 0.00 | 0.00 |
|                 |        |         |      |      |      |      |      |      |      |
| Offsite Worker  | 445500 | 3767350 | 0.00 | 0.00 | 0.00 | 0.00 | 0.00 | 0.00 | 0.00 |
| Offsite Worker  | 445550 | 3767350 | 0.00 | 0.00 | 0.00 | 0.00 | 0.00 | 0.00 | 0.00 |
| Offsite Worker  | 445600 | 3767350 | 0.00 | 0.00 | 0.00 | 0.00 | 0.00 | 0.00 | 0.00 |
| Offsite Worker  | 445650 | 3767350 | 0.00 | 0.00 | 0.00 | 0.00 | 0.00 | 0.00 | 0.00 |
| Offsite Worker  | 445700 | 3767350 | 0.00 | 0.00 | 0.00 | 0.00 | 0.00 | 0.00 | 0.00 |
| Offsite Worker  | 445750 | 3767350 | 0.00 | 0.00 | 0.00 | 0.00 | 0.00 | 0.00 | 0.00 |
| Offsite Worker  | 445800 | 3767350 | 0.00 | 0.00 | 0.00 | 0.00 | 0.00 | 0.00 | 0.00 |
|                 |        |         |      |      |      |      |      |      |      |

| Offsite Worker | 445850 | 3767350 | 0.00 | 0.00 | 0.00 | 0.00 | 0.00 | 0.00 | 0.00 |
|----------------|--------|---------|------|------|------|------|------|------|------|
| Offsite Worker | 445900 | 3767350 | 0.00 | 0.00 | 0.00 | 0.00 | 0.00 | 0.00 | 0.00 |
| Offsite Worker | 445950 | 3767350 | 0.00 | 0.00 | 0.00 | 0.00 | 0.00 | 0.00 | 0.00 |
| Offsite Worker | 446000 | 3767350 | 0.00 | 0.00 | 0.00 | 0.00 | 0.00 | 0.00 | 0.00 |
| Offsite Worker | 446050 | 3767350 | 0.00 | 0.00 | 0.00 | 0.00 | 0.00 | 0.00 | 0.00 |
| Offsite Worker | 446100 | 3767350 | 0.00 | 0.00 | 0.00 | 0.00 | 0.00 | 0.00 | 0.00 |
| Offsite Worker | 446150 | 3767350 | 0.00 | 0.00 | 0.00 | 0.00 | 0.00 | 0.00 | 0.00 |
| Offsite Worker | 445300 | 3767400 | 0.00 | 0.00 | 0.00 | 0.00 | 0.00 | 0.00 | 0.00 |
| Offsite Worker | 445350 | 3767400 | 0.00 | 0.00 | 0.00 | 0.00 | 0.00 | 0.00 | 0.00 |
| Offsite Worker | 445400 | 3767400 | 0.00 | 0.00 | 0.00 | 0.00 | 0.00 | 0.00 | 0.00 |
| Offsite Worker | 445450 | 3767400 | 0.00 | 0.00 | 0.00 | 0.00 | 0.00 | 0.00 | 0.00 |
| Offsite Worker | 445500 | 3767400 | 0.00 | 0.00 | 0.00 | 0.00 | 0.00 | 0.00 | 0.00 |
| Offsite Worker | 445550 | 3767400 | 0.00 | 0.00 | 0.00 | 0.00 | 0.00 | 0.00 | 0.00 |
| Offsite Worker | 445600 | 3767400 | 0.00 | 0.00 | 0.00 | 0.00 | 0.00 | 0.00 | 0.00 |
| Offsite Worker | 445650 | 3767400 | 0.00 | 0.00 | 0.00 | 0.00 | 0.00 | 0.00 | 0.00 |
| Offsite Worker | 445700 | 3767400 | 0.00 | 0.00 | 0.00 | 0.00 | 0.00 | 0.00 | 0.00 |
| Offsite Worker | 445750 | 3767400 | 0.00 | 0.00 | 0.00 | 0.00 | 0.00 | 0.00 | 0.00 |
| Offsite Worker | 445800 | 3767400 | 0.00 | 0.00 | 0.00 | 0.00 | 0.00 | 0.00 | 0.00 |
| Offsite Worker | 445850 | 3767400 | 0.00 | 0.00 | 0.00 | 0.00 | 0.00 | 0.00 | 0.00 |
| Offsite Worker | 445900 | 3767400 | 0.00 | 0.00 | 0.00 | 0.00 | 0.00 | 0.00 | 0.00 |
| Offsite Worker | 445950 | 3767400 | 0.00 | 0.00 | 0.00 | 0.00 | 0.00 | 0.00 | 0.00 |
| Offsite Worker | 446000 | 3767400 | 0.00 | 0.00 | 0.00 | 0.00 | 0.00 | 0.00 | 0.00 |
| Offsite Worker | 446050 | 3767400 | 0.00 | 0.00 | 0.00 | 0.00 | 0.00 | 0.00 | 0.00 |
| Offsite Worker | 446100 | 3767400 | 0.00 | 0.00 | 0.00 | 0.00 | 0.00 | 0.00 | 0.00 |
| Offsite Worker | 446150 | 3767400 | 0.00 | 0.00 | 0.00 | 0.00 | 0.00 | 0.00 | 0.00 |
| Offsite Worker | 445300 | 3767450 | 0.00 | 0.00 | 0.00 | 0.00 | 0.00 | 0.00 | 0.00 |
| Offsite Worker | 445350 | 3767450 | 0.00 | 0.00 | 0.00 | 0.00 | 0.00 | 0.00 | 0.00 |
| Offsite Worker | 445400 | 3767450 | 0.00 | 0.00 | 0.00 | 0.00 | 0.00 | 0.00 | 0.00 |
| Offsite Worker | 445450 | 3767450 | 0.00 | 0.00 | 0.00 | 0.00 | 0.00 | 0.00 | 0.00 |
| Offsite Worker | 445500 | 3767450 | 0.00 | 0.00 | 0.00 | 0.00 | 0.00 | 0.00 | 0.00 |
| Offsite Worker | 445550 | 3767450 | 0.00 | 0.00 | 0.00 | 0.00 | 0.00 | 0.00 | 0.00 |
| Offsite Worker | 445600 | 3767450 | 0.00 | 0.00 | 0.00 | 0.00 | 0.00 | 0.00 | 0.00 |
| Offsite Worker | 445650 | 3767450 | 0.00 | 0.00 | 0.00 | 0.00 | 0.00 | 0.00 | 0.00 |
| Offsite Worker | 445700 | 3767450 | 0.00 | 0.00 | 0.00 | 0.00 | 0.00 | 0.00 | 0.00 |
| Offsite Worker | 445750 | 3767450 | 0.00 | 0.00 | 0.00 | 0.00 | 0.00 | 0.00 | 0.00 |
| Offsite Worker | 445800 | 3767450 | 0.00 | 0.00 | 0.00 | 0.00 | 0.00 | 0.00 | 0.00 |
| Offsite Worker | 445850 | 3767450 | 0.00 | 0.00 | 0.00 | 0.00 | 0.00 | 0.00 | 0.00 |
| Offsite Worker | 445900 | 3767450 | 0.00 | 0.00 | 0.00 | 0.00 | 0.00 | 0.00 | 0.00 |
| Offsite Worker | 445950 | 3767450 | 0.00 | 0.00 | 0.00 | 0.00 | 0.00 | 0.00 | 0.00 |
| Offsite Worker | 446000 | 3767450 | 0.00 | 0.00 | 0.00 | 0.00 | 0.00 | 0.00 | 0.00 |
| Offsite Worker | 446050 | 3767450 | 0.00 | 0.00 | 0.00 | 0.00 | 0.00 | 0.00 | 0.00 |
| Offsite Worker | 446100 | 3767450 | 0.00 | 0.00 | 0.00 | 0.00 | 0.00 | 0.00 | 0.00 |
| Offsite Worker | 446150 | 3767450 | 0.00 | 0.00 | 0.00 | 0.00 | 0.00 | 0.00 | 0.00 |
| Offsite Worker | 445300 | 3767500 | 0.00 | 0.00 | 0.00 | 0.00 | 0.00 | 0.00 | 0.00 |
| Offsite Worker | 445350 | 3767500 | 0.00 | 0.00 | 0.00 | 0.00 | 0.00 | 0.00 | 0.00 |
| Offsite Worker | 445400 | 3767500 | 0.00 | 0.00 | 0.00 | 0.00 | 0.00 | 0.00 | 0.00 |
| Offsite Worker | 445450 | 3767500 | 0.00 | 0.00 | 0.00 | 0.00 | 0.00 | 0.00 | 0.00 |
| Offsite Worker | 445500 | 3767500 | 0.00 | 0.00 | 0.00 | 0.00 | 0.00 | 0.00 | 0.00 |
| Offsite Worker | 445550 | 3767500 | 0.00 | 0.00 | 0.00 | 0.00 | 0.00 | 0.00 | 0.00 |
| Offsite Worker | 445600 | 3767500 | 0.00 | 0.00 | 0.00 | 0.00 | 0.00 | 0.00 | 0.00 |
| Offsite Worker | 445650 | 3767500 | 0.00 | 0.00 | 0.00 | 0.00 | 0.00 | 0.00 | 0.00 |
| Offsite Worker | 445700 | 3767500 | 0.00 | 0.00 | 0.00 | 0.00 | 0.00 | 0.00 | 0.00 |
| Offsite Worker | 445750 | 3767500 | 0.00 | 0.00 | 0.00 | 0.00 | 0.00 | 0.00 | 0.00 |
| Offsite Worker | 445800 | 3767500 | 0.00 | 0.00 | 0.00 | 0.00 | 0.00 | 0.00 | 0.00 |
| Offsite Worker | 445850 | 3767500 | 0.00 | 0.00 | 0.00 | 0.00 | 0.00 | 0.00 | 0.00 |
| Offsite Worker | 445900 | 3767500 | 0.00 | 0.00 | 0.00 | 0.00 | 0.00 | 0.00 | 0.00 |
| Offsite Worker | 445950 | 3767500 | 0.00 | 0.00 | 0.00 | 0.00 | 0.00 | 0.00 | 0.00 |
| Offsite Worker | 446000 | 3767500 | 0.00 | 0.00 | 0.00 | 0.00 | 0.00 | 0.00 | 0.00 |
|                |        |         |      |      |      |      |      |      |      |

| Offsite Worker | 446050 | 3767500 | 0.00 | 0.00 | 0.00 | 0.00 | 0.00 | 0.00 | 0.00 |
|----------------|--------|---------|------|------|------|------|------|------|------|
| Offsite Worker | 446100 | 3767500 | 0.00 | 0.00 | 0.00 | 0.00 | 0.00 | 0.00 | 0.00 |
|                |        |         |      |      |      |      |      |      |      |
| Offsite Worker | 446150 | 3767500 | 0.00 | 0.00 | 0.00 | 0.00 | 0.00 | 0.00 | 0.00 |
| Offsite Worker | 445300 | 3767550 | 0.00 | 0.00 | 0.00 | 0.00 | 0.00 | 0.00 | 0.00 |
| Offsite Worker | 445350 | 3767550 | 0.00 | 0.00 | 0.00 | 0.00 | 0.00 | 0.00 | 0.00 |
| Offsite Worker | 445400 | 3767550 | 0.00 | 0.00 | 0.00 | 0.00 | 0.00 | 0.00 | 0.00 |
| Offsite Worker | 445450 | 3767550 | 0.00 | 0.00 | 0.00 | 0.00 | 0.00 | 0.00 | 0.00 |
| Offsite Worker | 445500 | 3767550 | 0.00 | 0.00 | 0.00 | 0.00 | 0.00 | 0.00 | 0.00 |
| Offsite Worker | 445550 | 3767550 | 0.00 | 0.00 | 0.00 | 0.00 | 0.00 | 0.00 | 0.00 |
| Offsite Worker | 445600 | 3767550 | 0.00 | 0.00 | 0.00 | 0.00 | 0.00 | 0.00 | 0.00 |
| Offsite Worker | 445650 | 3767550 | 0.00 | 0.00 | 0.00 | 0.00 | 0.00 | 0.00 | 0.00 |
| Offsite Worker | 445700 | 3767550 | 0.00 | 0.00 | 0.00 | 0.00 | 0.00 | 0.00 | 0.00 |
| Offsite Worker | 445750 | 3767550 | 0.00 | 0.00 | 0.00 | 0.00 | 0.00 | 0.00 | 0.00 |
| Offsite Worker | 445800 | 3767550 | 0.00 | 0.00 | 0.00 | 0.00 | 0.00 | 0.00 | 0.00 |
| Offsite Worker | 445850 | 3767550 | 0.00 | 0.00 | 0.00 | 0.00 | 0.00 | 0.00 | 0.00 |
| Offsite Worker | 445900 | 3767550 | 0.00 | 0.00 | 0.00 | 0.00 | 0.00 | 0.00 | 0.00 |
| Offsite Worker | 445950 | 3767550 | 0.00 | 0.00 | 0.00 | 0.00 | 0.00 | 0.00 | 0.00 |
| Offsite Worker | 446000 | 3767550 | 0.00 | 0.00 | 0.00 | 0.00 | 0.00 | 0.00 | 0.00 |
| Offsite Worker | 446050 | 3767550 | 0.00 | 0.00 | 0.00 | 0.00 | 0.00 | 0.00 | 0.00 |
| Offsite Worker | 446100 | 3767550 | 0.00 | 0.00 | 0.00 | 0.00 | 0.00 | 0.00 | 0.00 |
| Offsite Worker | 446150 | 3767550 | 0.00 | 0.00 | 0.00 | 0.00 | 0.00 | 0.00 | 0.00 |
| Offsite Worker | 445300 | 3767600 | 0.00 | 0.00 | 0.00 | 0.00 | 0.00 | 0.00 | 0.00 |
| Offsite Worker | 445350 | 3767600 | 0.00 | 0.00 | 0.00 | 0.00 | 0.00 | 0.00 | 0.00 |
| Offsite Worker | 445400 |         | 0.00 | 0.00 | 0.00 | 0.00 | 0.00 | 0.00 | 0.00 |
|                |        | 3767600 |      |      |      |      |      |      |      |
| Offsite Worker | 445450 | 3767600 | 0.00 | 0.00 | 0.00 | 0.00 | 0.00 | 0.00 | 0.00 |
| Offsite Worker | 445500 | 3767600 | 0.00 | 0.00 | 0.00 | 0.00 | 0.00 | 0.00 | 0.00 |
| Offsite Worker | 445550 | 3767600 | 0.00 | 0.00 | 0.00 | 0.00 | 0.00 | 0.00 | 0.00 |
| Offsite Worker | 445600 | 3767600 | 0.00 | 0.00 | 0.00 | 0.00 | 0.00 | 0.00 | 0.00 |
| Offsite Worker | 445650 | 3767600 | 0.00 | 0.00 | 0.00 | 0.00 | 0.00 | 0.00 | 0.00 |
| Offsite Worker | 445700 | 3767600 | 0.00 | 0.00 | 0.00 | 0.00 | 0.00 | 0.00 | 0.00 |
| Offsite Worker | 445750 | 3767600 | 0.00 | 0.00 | 0.00 | 0.00 | 0.00 | 0.00 | 0.00 |
| Offsite Worker | 445800 | 3767600 | 0.00 | 0.00 | 0.00 | 0.00 | 0.00 | 0.00 | 0.00 |
| Offsite Worker | 445850 | 3767600 | 0.00 | 0.00 | 0.00 | 0.00 | 0.00 | 0.00 | 0.00 |
| Offsite Worker | 445900 | 3767600 | 0.00 | 0.00 | 0.00 | 0.00 | 0.00 | 0.00 | 0.00 |
| Offsite Worker | 445950 | 3767600 | 0.00 | 0.00 | 0.00 | 0.00 | 0.00 | 0.00 | 0.00 |
| Offsite Worker | 446000 | 3767600 | 0.00 | 0.00 | 0.00 | 0.00 | 0.00 | 0.00 | 0.00 |
| Offsite Worker | 446050 | 3767600 | 0.00 | 0.00 | 0.00 | 0.00 | 0.00 | 0.00 | 0.00 |
| Offsite Worker | 446100 | 3767600 | 0.00 | 0.00 | 0.00 | 0.00 | 0.00 | 0.00 | 0.00 |
| Offsite Worker | 446150 | 3767600 | 0.00 | 0.00 | 0.00 | 0.00 | 0.00 | 0.00 | 0.00 |
| Offsite Worker | 445300 | 3767650 | 0.00 | 0.00 | 0.00 | 0.00 | 0.00 | 0.00 | 0.01 |
| Offsite Worker | 445350 | 3767650 | 0.00 | 0.00 | 0.00 | 0.00 | 0.00 | 0.00 | 0.00 |
| Offsite Worker | 445400 | 3767650 | 0.00 | 0.00 | 0.00 | 0.00 | 0.00 | 0.00 | 0.00 |
| Offsite Worker | 445450 | 3767650 | 0.00 | 0.00 | 0.00 | 0.00 | 0.00 | 0.00 | 0.00 |
| Offsite Worker | 445500 | 3767650 | 0.00 | 0.00 | 0.00 | 0.00 | 0.00 | 0.00 | 0.00 |
| Offsite Worker | 445550 | 3767650 | 0.00 | 0.00 | 0.00 | 0.00 | 0.00 | 0.00 | 0.00 |
| Offsite Worker | 445600 | 3767650 | 0.00 | 0.00 | 0.00 | 0.00 | 0.00 | 0.00 | 0.00 |
| Offsite Worker | 445650 | 3767650 | 0.00 | 0.00 | 0.00 | 0.00 | 0.00 | 0.00 | 0.00 |
| Offsite Worker | 445700 | 3767650 | 0.00 | 0.00 | 0.00 | 0.00 | 0.00 | 0.00 | 0.00 |
| Offsite Worker | 445750 | 3767650 | 0.00 | 0.00 | 0.00 | 0.00 | 0.00 | 0.00 | 0.00 |
| Offsite Worker | 445800 | 3767650 | 0.00 | 0.00 | 0.00 | 0.00 | 0.00 | 0.00 | 0.00 |
| Offsite Worker | 445850 | 3767650 | 0.00 | 0.00 | 0.00 | 0.00 | 0.00 | 0.00 | 0.00 |
|                |        |         |      |      |      |      |      |      |      |
| Offsite Worker | 445900 | 3767650 | 0.00 | 0.00 | 0.00 | 0.00 | 0.00 | 0.00 | 0.00 |
| Offsite Worker | 445950 | 3767650 | 0.00 | 0.00 | 0.00 | 0.00 | 0.00 | 0.00 | 0.00 |
| Offsite Worker | 446000 | 3767650 | 0.00 | 0.00 | 0.00 | 0.00 | 0.00 | 0.00 | 0.00 |
| Offsite Worker | 446050 | 3767650 | 0.00 | 0.00 | 0.00 | 0.00 | 0.00 | 0.00 | 0.00 |
| Offsite Worker | 446100 | 3767650 | 0.00 | 0.00 | 0.00 | 0.00 | 0.00 | 0.00 | 0.00 |
| Offsite Worker | 446150 | 3767650 | 0.00 | 0.00 | 0.00 | 0.00 | 0.00 | 0.00 | 0.00 |
| Residence      | 445968 | 3767800 | 0.06 | 0.03 | 0.01 | 0.02 | 0.03 | 0.01 | 0.06 |
|                |        |         |      |      |      |      |      |      |      |

Health Impacts from Construction Activities - Offsite Worker and Residence - Chronic

| 011 111 1      | 442000 | 2766050 | 0.00 | 0.00 | 0.00 | 0.00 | 0.00 | 0.00 | 0.00 |
|----------------|--------|---------|------|------|------|------|------|------|------|
| Offsite Worker | 443800 | 3766950 | 0.00 | 0.00 | 0.00 | 0.00 | 0.00 | 0.00 | 0.00 |
| Offsite Worker | 443850 | 3766950 | 0.00 | 0.00 | 0.00 | 0.00 | 0.00 | 0.00 | 0.00 |
| Offsite Worker | 443900 | 3766950 | 0.00 | 0.00 | 0.00 | 0.00 | 0.00 | 0.00 | 0.00 |
| Offsite Worker | 443950 | 3766950 | 0.00 | 0.00 | 0.00 | 0.00 | 0.00 | 0.00 | 0.00 |
| Offsite Worker | 444000 | 3766950 | 0.00 | 0.00 | 0.00 | 0.00 | 0.00 | 0.00 | 0.00 |
| Offsite Worker | 443250 | 3767000 | 0.00 | 0.00 | 0.00 | 0.00 | 0.00 | 0.00 | 0.00 |
| Offsite Worker | 443300 | 3767000 | 0.00 | 0.00 | 0.00 | 0.00 | 0.00 | 0.00 | 0.00 |
| Offsite Worker | 443350 | 3767000 | 0.00 | 0.00 | 0.00 | 0.00 | 0.00 | 0.00 | 0.00 |
| Offsite Worker | 443400 | 3767000 | 0.00 | 0.00 | 0.00 | 0.00 | 0.00 | 0.00 | 0.00 |
| Offsite Worker | 443450 | 3767000 | 0.00 | 0.00 | 0.00 | 0.00 | 0.00 | 0.00 | 0.00 |
| Offsite Worker | 443500 | 3767000 | 0.00 | 0.00 | 0.00 | 0.00 | 0.00 | 0.00 | 0.00 |
|                |        |         |      |      |      |      |      |      |      |
| Offsite Worker | 443550 | 3767000 | 0.00 | 0.00 | 0.00 | 0.00 | 0.00 | 0.00 | 0.00 |
| Offsite Worker | 443650 | 3767000 | 0.00 | 0.00 | 0.00 | 0.00 | 0.00 | 0.00 | 0.00 |
| Offsite Worker | 443700 | 3767000 | 0.00 | 0.00 | 0.00 | 0.00 | 0.00 | 0.00 | 0.00 |
| Offsite Worker | 443750 | 3767000 | 0.00 | 0.00 | 0.00 | 0.00 | 0.00 | 0.00 | 0.00 |
| Offsite Worker | 443800 | 3767000 | 0.00 | 0.00 | 0.00 | 0.00 | 0.00 | 0.00 | 0.00 |
| Offsite Worker | 443850 | 3767000 | 0.00 | 0.00 | 0.00 | 0.00 | 0.00 | 0.00 | 0.00 |
| Offsite Worker | 443900 | 3767000 | 0.00 | 0.00 | 0.00 | 0.00 | 0.00 | 0.00 | 0.00 |
| Offsite Worker | 443950 | 3767000 | 0.00 | 0.00 | 0.00 | 0.00 | 0.00 | 0.00 | 0.00 |
| Offsite Worker | 444000 | 3767000 | 0.00 | 0.00 | 0.00 | 0.00 | 0.00 | 0.00 | 0.00 |
| Offsite Worker | 443250 | 3767050 | 0.00 | 0.00 | 0.00 | 0.00 | 0.00 | 0.00 | 0.00 |
| Offsite Worker | 443300 | 3767050 | 0.00 | 0.00 | 0.00 | 0.00 | 0.00 | 0.00 | 0.00 |
| Offsite Worker | 443350 | 3767050 | 0.00 | 0.00 | 0.00 | 0.00 | 0.00 | 0.00 | 0.00 |
| Offsite Worker | 443400 | 3767050 | 0.00 | 0.00 | 0.00 | 0.00 | 0.00 | 0.00 | 0.00 |
| Offsite Worker | 443450 | 3767050 | 0.00 | 0.00 | 0.00 | 0.00 | 0.00 | 0.00 | 0.00 |
| Offsite Worker | 443500 | 3767050 | 0.00 | 0.00 | 0.00 | 0.00 | 0.00 | 0.00 | 0.00 |
|                |        |         |      |      |      |      |      |      |      |
| Offsite Worker | 443550 | 3767050 | 0.00 | 0.00 | 0.00 | 0.00 | 0.00 | 0.00 | 0.00 |
| Offsite Worker | 443650 | 3767050 | 0.00 | 0.00 | 0.00 | 0.00 | 0.00 | 0.00 | 0.00 |
| Offsite Worker | 443700 | 3767050 | 0.00 | 0.00 | 0.00 | 0.00 | 0.00 | 0.00 | 0.00 |
| Offsite Worker | 443750 | 3767050 | 0.00 | 0.00 | 0.00 | 0.00 | 0.00 | 0.00 | 0.00 |
| Offsite Worker | 443800 | 3767050 | 0.00 | 0.00 | 0.00 | 0.00 | 0.00 | 0.00 | 0.00 |
| Offsite Worker | 443850 | 3767050 | 0.00 | 0.00 | 0.00 | 0.00 | 0.00 | 0.00 | 0.00 |
| Offsite Worker | 443900 | 3767050 | 0.00 | 0.00 | 0.00 | 0.00 | 0.00 | 0.00 | 0.00 |
| Offsite Worker | 443950 | 3767050 | 0.00 | 0.00 | 0.00 | 0.00 | 0.00 | 0.00 | 0.00 |
| Offsite Worker | 444000 | 3767050 | 0.00 | 0.00 | 0.00 | 0.00 | 0.00 | 0.00 | 0.00 |
| Offsite Worker | 443250 | 3767100 | 0.00 | 0.00 | 0.00 | 0.00 | 0.00 | 0.00 | 0.00 |
| Offsite Worker | 443300 | 3767100 | 0.00 | 0.00 | 0.00 | 0.00 | 0.00 | 0.00 | 0.00 |
| Offsite Worker | 443350 | 3767100 | 0.00 | 0.00 | 0.00 | 0.00 | 0.00 | 0.00 | 0.00 |
| Offsite Worker | 443400 | 3767100 | 0.00 | 0.00 | 0.00 | 0.00 | 0.00 | 0.00 | 0.00 |
| Offsite Worker | 443450 | 3767100 | 0.00 | 0.00 | 0.00 | 0.00 | 0.00 | 0.00 | 0.00 |
| Offsite Worker | 443500 | 3767100 | 0.00 | 0.00 | 0.00 | 0.00 | 0.00 | 0.00 | 0.00 |
| Offsite Worker | 443550 | 3767100 | 0.00 | 0.00 | 0.00 | 0.00 | 0.00 | 0.00 | 0.00 |
| Offsite Worker | 443650 | 3767100 | 0.00 | 0.00 | 0.00 | 0.00 | 0.00 | 0.00 | 0.00 |
|                |        |         |      |      |      |      |      |      |      |
| Offsite Worker | 443700 | 3767100 | 0.00 | 0.00 | 0.00 | 0.00 | 0.00 | 0.00 | 0.00 |
| Offsite Worker | 443750 | 3767100 | 0.00 | 0.00 | 0.00 | 0.00 | 0.00 | 0.00 | 0.00 |
| Offsite Worker | 443800 | 3767100 | 0.00 | 0.00 | 0.00 | 0.00 | 0.00 | 0.00 | 0.00 |
| Offsite Worker | 443850 | 3767100 | 0.00 | 0.00 | 0.00 | 0.00 | 0.00 | 0.00 | 0.00 |
| Offsite Worker | 443900 | 3767100 | 0.00 | 0.00 | 0.00 | 0.00 | 0.00 | 0.00 | 0.00 |
| Offsite Worker | 443950 | 3767100 | 0.00 | 0.00 | 0.00 | 0.00 | 0.00 | 0.00 | 0.00 |
| Offsite Worker | 444000 | 3767100 | 0.00 | 0.00 | 0.00 | 0.00 | 0.00 | 0.00 | 0.00 |
| Offsite Worker | 443250 | 3767150 | 0.00 | 0.00 | 0.00 | 0.00 | 0.00 | 0.00 | 0.00 |
| Offsite Worker | 443300 | 3767150 | 0.00 | 0.00 | 0.00 | 0.00 | 0.00 | 0.00 | 0.00 |
| Offsite Worker | 443350 | 3767150 | 0.00 | 0.00 | 0.00 | 0.00 | 0.00 | 0.00 | 0.00 |
| Offsite Worker | 443400 | 3767150 | 0.00 | 0.00 | 0.00 | 0.00 | 0.00 | 0.00 | 0.00 |
| Offsite Worker | 443450 | 3767150 | 0.00 | 0.00 | 0.00 | 0.00 | 0.00 | 0.00 | 0.00 |
| Offsite Worker | 443500 | 3767150 | 0.00 | 0.00 | 0.00 | 0.00 | 0.00 | 0.00 | 0.00 |
| Offsite Worker | 443550 | 3767150 | 0.00 | 0.00 | 0.00 | 0.00 | 0.00 | 0.00 | 0.00 |
| Offsite Worker | 443330 | 3767150 | 0.00 | 0.00 | 0.00 | 0.00 | 0.00 | 0.00 | 0.00 |
| Offsite Worker | 443030 | 3/0/130 | 0.00 | 0.00 | 0.00 | 0.00 | 0.00 | 0.00 | 0.00 |

| Offsite Worker | 443700  | 3767150 | 0.00 | 0.00 | 0.00 | 0.00 | 0.00 | 0.00 | 0.00 |
|----------------|---------|---------|------|------|------|------|------|------|------|
| Offsite Worker | 443750  | 3767150 | 0.00 | 0.00 | 0.00 | 0.00 | 0.00 | 0.00 | 0.00 |
| Offsite Worker | 443800  | 3767150 | 0.00 | 0.00 | 0.00 | 0.00 | 0.00 | 0.00 | 0.00 |
| Offsite Worker | 443850  | 3767150 | 0.00 | 0.00 | 0.00 | 0.00 | 0.00 | 0.00 | 0.00 |
| Offsite Worker | 443900  | 3767150 | 0.00 | 0.00 | 0.00 | 0.00 | 0.00 | 0.00 | 0.00 |
| Offsite Worker | 443950  | 3767150 | 0.00 | 0.00 | 0.00 | 0.00 | 0.00 | 0.00 | 0.00 |
| Offsite Worker | 444000  | 3767150 | 0.00 | 0.00 | 0.00 | 0.00 | 0.00 | 0.00 | 0.00 |
| Offsite Worker | 443250  | 3767200 | 0.00 | 0.00 | 0.00 | 0.00 | 0.00 | 0.00 | 0.00 |
| Offsite Worker | 443300  | 3767200 | 0.00 | 0.00 | 0.00 | 0.00 | 0.00 | 0.00 | 0.00 |
| Offsite Worker | 443350  | 3767200 | 0.00 | 0.00 | 0.00 | 0.00 | 0.00 | 0.00 | 0.00 |
| Offsite Worker | 443400  | 3767200 | 0.00 | 0.00 | 0.00 | 0.00 | 0.00 | 0.00 | 0.00 |
| Offsite Worker | 443450  | 3767200 | 0.00 | 0.00 | 0.00 | 0.00 | 0.00 | 0.00 | 0.00 |
| Offsite Worker | 443500  | 3767200 | 0.00 | 0.00 | 0.00 | 0.00 | 0.00 | 0.00 | 0.00 |
| Offsite Worker | 443550  | 3767200 | 0.00 | 0.00 | 0.00 | 0.00 | 0.00 | 0.00 | 0.00 |
| Offsite Worker | 443650  | 3767200 | 0.00 | 0.00 | 0.00 | 0.00 | 0.00 | 0.00 | 0.00 |
| Offsite Worker | 443700  | 3767200 | 0.00 | 0.00 | 0.00 | 0.00 | 0.00 | 0.00 | 0.00 |
| Offsite Worker | 443750  | 3767200 | 0.00 | 0.00 | 0.00 | 0.00 | 0.00 | 0.00 | 0.00 |
| Offsite Worker | 443800  | 3767200 | 0.00 | 0.00 | 0.00 | 0.00 | 0.00 | 0.00 | 0.00 |
| Offsite Worker | 443850  | 3767200 | 0.00 | 0.00 | 0.00 | 0.00 | 0.00 | 0.00 | 0.00 |
| Offsite Worker | 443900  | 3767200 | 0.00 | 0.00 | 0.00 | 0.00 | 0.00 | 0.00 | 0.00 |
| Offsite Worker | 443950  | 3767200 | 0.00 | 0.00 | 0.00 | 0.00 | 0.00 | 0.00 | 0.00 |
| Offsite Worker | 444000  | 3767200 | 0.00 | 0.00 | 0.00 | 0.00 | 0.00 | 0.00 | 0.00 |
| Offsite Worker | 443250  | 3767250 | 0.00 | 0.00 | 0.00 | 0.00 | 0.00 | 0.00 | 0.00 |
| Offsite Worker | 443230  | 3767250 | 0.00 | 0.00 | 0.00 | 0.00 | 0.00 | 0.00 | 0.00 |
|                |         |         |      |      |      |      |      |      |      |
| Offsite Worker | 443350  | 3767250 | 0.00 | 0.00 | 0.00 | 0.00 | 0.00 | 0.00 | 0.00 |
| Offsite Worker | 443400  | 3767250 | 0.00 | 0.00 | 0.00 | 0.00 | 0.00 | 0.00 | 0.00 |
| Offsite Worker | 443450  | 3767250 | 0.00 | 0.00 | 0.00 | 0.00 | 0.00 | 0.00 | 0.00 |
| Offsite Worker | 443500  | 3767250 | 0.00 | 0.00 | 0.00 | 0.00 | 0.00 | 0.00 | 0.00 |
| Offsite Worker | 443550  | 3767250 | 0.00 | 0.00 | 0.00 | 0.00 | 0.00 | 0.00 | 0.00 |
| Offsite Worker | 443650  | 3767250 | 0.00 | 0.00 | 0.00 | 0.00 | 0.00 | 0.00 | 0.00 |
| Offsite Worker | 443700  | 3767250 | 0.00 | 0.00 | 0.00 | 0.00 | 0.00 | 0.00 | 0.00 |
| Offsite Worker | 443750  | 3767250 | 0.00 | 0.00 | 0.00 | 0.00 | 0.00 | 0.00 | 0.00 |
| Offsite Worker | 443800  | 3767250 | 0.00 | 0.00 | 0.00 | 0.00 | 0.00 | 0.00 | 0.00 |
| Offsite Worker | 443850  | 3767250 | 0.00 | 0.00 | 0.00 | 0.00 | 0.00 | 0.00 | 0.00 |
| Offsite Worker | 443900  | 3767250 | 0.00 | 0.00 | 0.00 | 0.00 | 0.00 | 0.00 | 0.00 |
| Offsite Worker | 443950  | 3767250 | 0.00 | 0.00 | 0.00 | 0.00 | 0.00 | 0.00 | 0.00 |
| Offsite Worker | 444000  | 3767250 | 0.00 | 0.00 | 0.00 | 0.00 | 0.00 | 0.00 | 0.00 |
| Offsite Worker | 443250  | 3767300 | 0.00 | 0.00 | 0.00 | 0.00 | 0.00 | 0.00 | 0.00 |
| Offsite Worker | 443300  | 3767300 | 0.00 | 0.00 | 0.00 | 0.00 | 0.00 | 0.00 | 0.00 |
| Offsite Worker | 443350  | 3767300 | 0.00 | 0.00 | 0.00 | 0.00 | 0.00 | 0.00 | 0.00 |
| Offsite Worker | 443400  | 3767300 | 0.00 | 0.00 | 0.00 | 0.00 | 0.00 | 0.00 | 0.00 |
| Offsite Worker | 443450  | 3767300 | 0.00 | 0.00 | 0.00 | 0.00 | 0.00 | 0.00 | 0.00 |
| Offsite Worker | 443500  | 3767300 | 0.00 | 0.00 | 0.00 | 0.00 | 0.00 | 0.00 | 0.00 |
| Offsite Worker | 443550  | 3767300 | 0.00 | 0.00 | 0.00 | 0.00 | 0.00 | 0.00 | 0.00 |
| Offsite Worker | 443650  | 3767300 | 0.00 | 0.00 | 0.00 | 0.00 | 0.00 | 0.00 | 0.00 |
| Offsite Worker | 443700  | 3767300 | 0.00 | 0.00 | 0.00 | 0.00 | 0.00 | 0.00 | 0.00 |
| Offsite Worker | 443750  | 3767300 | 0.00 | 0.00 | 0.00 | 0.00 | 0.00 | 0.00 | 0.00 |
| Offsite Worker | 443800  | 3767300 | 0.00 | 0.00 | 0.00 | 0.00 | 0.00 | 0.00 | 0.00 |
| Offsite Worker | 443850  | 3767300 | 0.00 | 0.00 | 0.00 | 0.00 | 0.00 | 0.00 | 0.00 |
| Offsite Worker | 443900  | 3767300 | 0.00 | 0.00 | 0.00 | 0.00 | 0.00 | 0.00 | 0.00 |
| Offsite Worker | 443950  | 3767300 | 0.00 | 0.00 | 0.00 | 0.00 | 0.00 | 0.00 | 0.00 |
| Offsite Worker | 444000  | 3767300 | 0.00 | 0.00 | 0.00 | 0.00 | 0.00 | 0.00 | 0.00 |
| Offsite Worker | 443250  | 3767350 | 0.00 | 0.00 | 0.00 | 0.00 | 0.00 | 0.00 | 0.00 |
| Offsite Worker | 443300  | 3767350 | 0.00 | 0.00 | 0.00 | 0.00 | 0.00 | 0.00 | 0.00 |
| Offsite Worker | 443350  | 3767350 | 0.00 | 0.00 | 0.00 | 0.00 | 0.00 | 0.00 | 0.00 |
| Offsite Worker | 443400  | 3767350 | 0.00 | 0.00 | 0.00 | 0.00 | 0.00 | 0.00 | 0.00 |
| Offsite Worker | 443450  | 3767350 | 0.00 | 0.00 | 0.00 | 0.00 | 0.00 | 0.00 | 0.00 |
| Offsite Worker | 443500  | 3767350 | 0.00 | 0.00 | 0.00 | 0.00 | 0.00 | 0.00 | 0.00 |
| JJ. C TTOTACT  | . 15550 | 3.0.00  | 3.00 | 3.00 | 5.00 | 3.00 | 3.00 | 3.00 | 0.00 |

| 011 :: 111     | 440550 | 2767250 | 0.00 | 0.00 | 0.00 | 0.00 | 0.00 | 0.00 | 0.00 |
|----------------|--------|---------|------|------|------|------|------|------|------|
| Offsite Worker | 443550 | 3767350 | 0.00 | 0.00 | 0.00 | 0.00 | 0.00 | 0.00 | 0.00 |
| Offsite Worker | 443650 | 3767350 | 0.00 | 0.00 | 0.00 | 0.00 | 0.00 | 0.00 | 0.00 |
| Offsite Worker | 443700 | 3767350 | 0.00 | 0.00 | 0.00 | 0.00 | 0.00 | 0.00 | 0.00 |
| Offsite Worker | 443750 | 3767350 | 0.00 | 0.00 | 0.00 | 0.00 | 0.00 | 0.00 | 0.00 |
| Offsite Worker | 443800 | 3767350 | 0.00 | 0.00 | 0.00 | 0.00 | 0.00 | 0.00 | 0.00 |
| Offsite Worker | 443850 | 3767350 | 0.00 | 0.00 | 0.00 | 0.00 | 0.00 | 0.00 | 0.00 |
| Offsite Worker | 443900 | 3767350 | 0.00 | 0.00 | 0.00 | 0.00 | 0.00 | 0.00 | 0.00 |
| Offsite Worker | 443950 | 3767350 | 0.00 | 0.00 | 0.00 | 0.00 | 0.00 | 0.00 | 0.00 |
| Offsite Worker | 444000 | 3767350 | 0.00 | 0.00 | 0.00 | 0.00 | 0.00 | 0.00 | 0.00 |
| Offsite Worker | 443250 | 3767400 | 0.00 | 0.00 | 0.00 | 0.00 | 0.00 | 0.00 | 0.00 |
| Offsite Worker | 443300 | 3767400 | 0.00 | 0.00 | 0.00 | 0.00 | 0.00 | 0.00 | 0.00 |
|                |        |         |      |      |      |      |      |      |      |
| Offsite Worker | 443350 | 3767400 | 0.00 | 0.00 | 0.00 | 0.00 | 0.00 | 0.00 | 0.00 |
| Offsite Worker | 443400 | 3767400 | 0.00 | 0.00 | 0.00 | 0.00 | 0.00 | 0.00 | 0.00 |
| Offsite Worker | 443450 | 3767400 | 0.00 | 0.00 | 0.00 | 0.00 | 0.00 | 0.00 | 0.00 |
| Offsite Worker | 443500 | 3767400 | 0.00 | 0.00 | 0.00 | 0.00 | 0.00 | 0.00 | 0.00 |
| Offsite Worker | 443550 | 3767400 | 0.00 | 0.00 | 0.00 | 0.00 | 0.00 | 0.00 | 0.00 |
| Offsite Worker | 443650 | 3767400 | 0.00 | 0.00 | 0.00 | 0.00 | 0.00 | 0.00 | 0.00 |
| Offsite Worker | 443700 | 3767400 | 0.00 | 0.00 | 0.00 | 0.00 | 0.00 | 0.00 | 0.00 |
| Offsite Worker | 443750 | 3767400 | 0.00 | 0.00 | 0.00 | 0.00 | 0.00 | 0.00 | 0.00 |
| Offsite Worker | 443800 | 3767400 | 0.00 | 0.00 | 0.00 | 0.00 | 0.00 | 0.00 | 0.00 |
| Offsite Worker | 443850 | 3767400 | 0.00 | 0.00 | 0.00 | 0.00 | 0.00 | 0.00 | 0.00 |
| Offsite Worker | 443900 | 3767400 | 0.00 | 0.00 | 0.00 | 0.00 | 0.00 | 0.00 | 0.00 |
| Offsite Worker | 443950 | 3767400 | 0.00 | 0.00 | 0.00 | 0.00 | 0.00 | 0.00 | 0.00 |
| Offsite Worker | 444000 | 3767400 | 0.00 | 0.00 | 0.00 | 0.00 | 0.00 | 0.00 | 0.00 |
| Offsite Worker | 443250 | 3767450 | 0.00 | 0.00 | 0.00 | 0.00 | 0.00 | 0.00 | 0.00 |
| Offsite Worker | 443300 | 3767450 | 0.00 | 0.00 | 0.00 | 0.00 | 0.00 | 0.00 | 0.00 |
|                |        |         |      |      |      |      |      |      |      |
| Offsite Worker | 443350 | 3767450 | 0.00 | 0.00 | 0.00 | 0.00 | 0.00 | 0.00 | 0.00 |
| Offsite Worker | 443400 | 3767450 | 0.00 | 0.00 | 0.00 | 0.00 | 0.00 | 0.00 | 0.00 |
| Offsite Worker | 443450 | 3767450 | 0.00 | 0.00 | 0.00 | 0.00 | 0.00 | 0.00 | 0.00 |
| Offsite Worker | 443500 | 3767450 | 0.00 | 0.00 | 0.00 | 0.00 | 0.00 | 0.00 | 0.00 |
| Offsite Worker | 443550 | 3767450 | 0.00 | 0.00 | 0.00 | 0.00 | 0.00 | 0.00 | 0.00 |
| Offsite Worker | 443650 | 3767450 | 0.00 | 0.00 | 0.00 | 0.00 | 0.00 | 0.00 | 0.00 |
| Offsite Worker | 443700 | 3767450 | 0.00 | 0.00 | 0.00 | 0.00 | 0.00 | 0.00 | 0.00 |
| Offsite Worker | 443750 | 3767450 | 0.00 | 0.00 | 0.00 | 0.00 | 0.00 | 0.00 | 0.00 |
| Offsite Worker | 443800 | 3767450 | 0.00 | 0.00 | 0.00 | 0.00 | 0.00 | 0.00 | 0.00 |
| Offsite Worker | 443850 | 3767450 | 0.00 | 0.00 | 0.00 | 0.00 | 0.00 | 0.00 | 0.00 |
| Offsite Worker | 443900 | 3767450 | 0.00 | 0.00 | 0.00 | 0.00 | 0.00 | 0.00 | 0.00 |
| Offsite Worker | 443950 | 3767450 | 0.00 | 0.00 | 0.00 | 0.00 | 0.00 | 0.00 | 0.00 |
| Offsite Worker | 444000 | 3767450 | 0.00 | 0.00 | 0.00 | 0.00 | 0.00 | 0.00 | 0.00 |
| Offsite Worker | 443250 | 3767500 | 0.00 | 0.00 | 0.00 | 0.00 | 0.00 | 0.00 | 0.00 |
| Offsite Worker | 443300 | 3767500 | 0.00 | 0.00 | 0.00 | 0.00 | 0.00 | 0.00 | 0.00 |
| Offsite Worker | 443350 | 3767500 | 0.00 | 0.00 | 0.00 | 0.00 | 0.00 | 0.00 | 0.00 |
| Offsite Worker | 443400 |         | 0.00 | 0.00 | 0.00 | 0.00 | 0.00 | 0.00 | 0.00 |
|                |        | 3767500 |      |      |      |      |      |      |      |
| Offsite Worker | 443450 | 3767500 | 0.00 | 0.00 | 0.00 | 0.00 | 0.00 | 0.00 | 0.00 |
| Offsite Worker | 443500 | 3767500 | 0.00 | 0.00 | 0.00 | 0.00 | 0.00 | 0.00 | 0.00 |
| Offsite Worker | 443550 | 3767500 | 0.00 | 0.00 | 0.00 | 0.00 | 0.00 | 0.00 | 0.00 |
| Offsite Worker | 443650 | 3767500 | 0.00 | 0.00 | 0.00 | 0.00 | 0.00 | 0.00 | 0.00 |
| Offsite Worker | 443700 | 3767500 | 0.00 | 0.00 | 0.00 | 0.00 | 0.00 | 0.00 | 0.00 |
| Offsite Worker | 443750 | 3767500 | 0.00 | 0.00 | 0.00 | 0.00 | 0.00 | 0.00 | 0.00 |
| Offsite Worker | 443800 | 3767500 | 0.00 | 0.00 | 0.00 | 0.00 | 0.00 | 0.00 | 0.00 |
| Offsite Worker | 443850 | 3767500 | 0.00 | 0.00 | 0.00 | 0.00 | 0.00 | 0.00 | 0.00 |
| Offsite Worker | 443900 | 3767500 | 0.00 | 0.00 | 0.00 | 0.00 | 0.00 | 0.00 | 0.00 |
| Offsite Worker | 443950 | 3767500 | 0.00 | 0.00 | 0.00 | 0.00 | 0.00 | 0.00 | 0.00 |
| Offsite Worker | 444000 | 3767500 | 0.00 | 0.00 | 0.00 | 0.00 | 0.00 | 0.00 | 0.00 |
| Offsite Worker | 443250 | 3767550 | 0.00 | 0.00 | 0.00 | 0.00 | 0.00 | 0.00 | 0.00 |
| Offsite Worker | 443300 | 3767550 | 0.00 | 0.00 | 0.00 | 0.00 | 0.00 | 0.00 | 0.00 |
| Offsite Worker | 443350 | 3767550 | 0.00 | 0.00 | 0.00 | 0.00 | 0.00 | 0.00 | 0.00 |
| Offsite Worker | 443400 | 3767550 | 0.00 | 0.00 | 0.00 | 0.00 | 0.00 | 0.00 | 0.00 |
| SHALL WOLKER   | TTJ400 | 3707330 | 0.00 | 0.00 | 0.00 | 0.00 | 0.00 | 0.00 | 0.00 |

| Offsite Worker | 443450 | 3767550 | 0.00 | 0.00 | 0.00 | 0.00 | 0.00 | 0.00 | 0.00 |
|----------------|--------|---------|------|------|------|------|------|------|------|
| Offsite Worker | 443500 | 3767550 | 0.00 | 0.00 | 0.00 | 0.00 | 0.00 | 0.00 | 0.00 |
| Offsite Worker | 443550 | 3767550 | 0.00 | 0.00 | 0.00 | 0.00 | 0.00 | 0.00 | 0.00 |
| Offsite Worker | 443650 | 3767550 | 0.00 | 0.00 | 0.00 | 0.00 | 0.00 | 0.00 | 0.00 |
| Offsite Worker | 443700 | 3767550 | 0.00 | 0.00 | 0.00 | 0.00 | 0.00 | 0.00 | 0.00 |
| Offsite Worker | 443750 | 3767550 | 0.00 | 0.00 | 0.00 | 0.00 | 0.00 | 0.00 | 0.00 |
| Offsite Worker | 443800 | 3767550 | 0.00 | 0.00 | 0.00 | 0.00 | 0.00 | 0.00 | 0.00 |
| Offsite Worker | 443850 | 3767550 | 0.00 | 0.00 | 0.00 | 0.00 | 0.00 | 0.00 | 0.00 |
| Offsite Worker | 443900 | 3767550 | 0.00 | 0.00 | 0.00 | 0.00 | 0.00 | 0.00 | 0.00 |
| Offsite Worker | 443950 | 3767550 | 0.00 | 0.00 | 0.00 | 0.00 | 0.00 | 0.00 | 0.00 |
| Offsite Worker | 444000 | 3767550 | 0.00 | 0.00 | 0.00 | 0.00 | 0.00 | 0.00 | 0.00 |
| Offsite Worker | 443250 | 3767600 | 0.00 | 0.00 | 0.00 | 0.00 | 0.00 | 0.00 | 0.00 |
| Offsite Worker | 443300 | 3767600 | 0.00 | 0.00 | 0.00 | 0.00 | 0.00 | 0.00 | 0.00 |
| Offsite Worker | 443350 | 3767600 | 0.00 | 0.00 | 0.00 | 0.00 | 0.00 | 0.00 | 0.00 |
| Offsite Worker | 443400 | 3767600 | 0.00 | 0.00 | 0.00 | 0.00 | 0.00 | 0.00 | 0.00 |
| Offsite Worker | 443450 | 3767600 | 0.00 | 0.00 | 0.00 | 0.00 | 0.00 | 0.00 | 0.00 |
| Offsite Worker | 443500 | 3767600 | 0.00 | 0.00 | 0.00 | 0.00 | 0.00 | 0.00 | 0.00 |
| Offsite Worker | 443550 | 3767600 | 0.00 | 0.00 | 0.00 | 0.00 | 0.00 | 0.00 | 0.00 |
| Offsite Worker | 443650 | 3767600 | 0.00 | 0.00 | 0.00 | 0.00 | 0.00 | 0.00 | 0.00 |
|                |        |         |      |      |      |      |      |      |      |
| Offsite Worker | 443700 | 3767600 | 0.00 | 0.00 | 0.00 | 0.00 | 0.00 | 0.00 | 0.00 |
| Offsite Worker | 443750 | 3767600 | 0.00 | 0.00 | 0.00 | 0.00 | 0.00 | 0.00 | 0.00 |
| Offsite Worker | 443800 | 3767600 | 0.00 | 0.00 | 0.00 | 0.00 | 0.00 | 0.00 | 0.00 |
| Offsite Worker | 443850 | 3767600 | 0.00 | 0.00 | 0.00 | 0.00 | 0.00 | 0.00 | 0.00 |
| Offsite Worker | 443900 | 3767600 | 0.00 | 0.00 | 0.00 | 0.00 | 0.00 | 0.00 | 0.00 |
| Offsite Worker | 443950 | 3767600 | 0.00 | 0.00 | 0.00 | 0.00 | 0.00 | 0.00 | 0.00 |
| Offsite Worker | 444000 | 3767600 | 0.00 | 0.00 | 0.00 | 0.00 | 0.00 | 0.00 | 0.00 |
| Offsite Worker | 443250 | 3767650 | 0.00 | 0.00 | 0.00 | 0.00 | 0.00 | 0.00 | 0.00 |
| Offsite Worker | 443300 | 3767650 | 0.00 | 0.00 | 0.00 | 0.00 | 0.00 | 0.00 | 0.00 |
| Offsite Worker | 443350 | 3767650 | 0.00 | 0.00 | 0.00 | 0.00 | 0.00 | 0.00 | 0.00 |
| Offsite Worker | 443400 | 3767650 | 0.00 | 0.00 | 0.00 | 0.00 | 0.00 | 0.00 | 0.00 |
| Offsite Worker | 443450 | 3767650 | 0.00 | 0.00 | 0.00 | 0.00 | 0.00 | 0.00 | 0.00 |
| Offsite Worker | 443500 | 3767650 | 0.00 | 0.00 | 0.00 | 0.00 | 0.00 | 0.00 | 0.00 |
| Offsite Worker | 443550 | 3767650 | 0.00 | 0.00 | 0.00 | 0.00 | 0.00 | 0.00 | 0.00 |
| Offsite Worker | 443650 | 3767650 | 0.00 | 0.00 | 0.00 | 0.00 | 0.00 | 0.00 | 0.00 |
| Offsite Worker | 443700 | 3767650 | 0.00 | 0.00 | 0.00 | 0.00 | 0.00 | 0.00 | 0.00 |
| Offsite Worker | 443750 | 3767650 | 0.00 | 0.00 | 0.00 | 0.00 | 0.00 | 0.00 | 0.00 |
| Offsite Worker | 443800 | 3767650 | 0.00 | 0.00 | 0.00 | 0.00 | 0.00 | 0.00 | 0.00 |
| Offsite Worker | 443850 | 3767650 | 0.00 | 0.00 | 0.00 | 0.00 | 0.00 | 0.00 | 0.00 |
| Offsite Worker | 443900 | 3767650 | 0.00 | 0.00 | 0.00 | 0.00 | 0.00 | 0.00 | 0.00 |
| Offsite Worker | 443950 | 3767650 | 0.00 | 0.00 | 0.00 | 0.00 | 0.00 | 0.00 | 0.00 |
| Offsite Worker | 444000 | 3767650 | 0.00 | 0.00 | 0.00 | 0.00 | 0.00 | 0.00 | 0.00 |
| Offsite Worker | 443250 | 3767700 | 0.00 | 0.00 | 0.00 | 0.00 | 0.00 | 0.00 | 0.00 |
| Offsite Worker | 443300 | 3767700 | 0.00 | 0.00 | 0.00 | 0.00 | 0.00 | 0.00 | 0.00 |
| Offsite Worker | 443350 | 3767700 | 0.00 | 0.00 | 0.00 | 0.00 | 0.00 | 0.00 | 0.00 |
| Offsite Worker | 443400 | 3767700 | 0.00 | 0.00 | 0.00 | 0.00 | 0.00 | 0.00 | 0.00 |
| Offsite Worker | 443450 | 3767700 | 0.00 | 0.00 | 0.00 | 0.00 | 0.00 | 0.00 | 0.00 |
| Offsite Worker | 443500 | 3767700 | 0.00 | 0.00 | 0.00 | 0.00 | 0.00 | 0.00 | 0.00 |
| Offsite Worker | 443550 | 3767700 | 0.00 | 0.00 | 0.00 | 0.00 | 0.00 | 0.00 | 0.00 |
| Offsite Worker | 443650 | 3767700 | 0.00 | 0.00 | 0.00 | 0.00 | 0.00 | 0.00 | 0.00 |
| Offsite Worker | 443700 | 3767700 | 0.00 | 0.00 | 0.00 | 0.00 | 0.00 | 0.00 | 0.00 |
| Offsite Worker | 443750 | 3767700 | 0.00 | 0.00 | 0.00 | 0.00 | 0.00 | 0.00 | 0.00 |
| Offsite Worker | 443730 | 3767700 | 0.00 | 0.00 | 0.00 | 0.00 | 0.00 | 0.00 | 0.00 |
|                |        |         |      |      |      |      |      |      |      |
| Offsite Worker | 443850 | 3767700 | 0.00 | 0.00 | 0.00 | 0.00 | 0.00 | 0.00 | 0.00 |
| Offsite Worker | 443900 | 3767700 | 0.00 | 0.00 | 0.00 | 0.00 | 0.00 | 0.00 | 0.00 |
| Offsite Worker | 443250 | 3767750 | 0.00 | 0.00 | 0.00 | 0.00 | 0.00 | 0.00 | 0.00 |
| Offsite Worker | 443300 | 3767750 | 0.00 | 0.00 | 0.00 | 0.00 | 0.00 | 0.00 | 0.00 |
| Offsite Worker | 443350 | 3767750 | 0.00 | 0.00 | 0.00 | 0.00 | 0.00 | 0.00 | 0.00 |
| Offsite Worker | 443400 | 3767750 | 0.00 | 0.00 | 0.00 | 0.00 | 0.00 | 0.00 | 0.00 |
|                |        |         |      |      |      |      |      |      |      |

| 011 111 1      | 440450           | 2767752 | 0.00 | 0.00 | 0.00 | 0.00 | 0.00 | 0.00 | 0.00 |
|----------------|------------------|---------|------|------|------|------|------|------|------|
| Offsite Worker | 443450           | 3767750 | 0.00 | 0.00 | 0.00 | 0.00 | 0.00 | 0.00 | 0.00 |
| Offsite Worker | 443500           | 3767750 | 0.00 | 0.00 | 0.00 | 0.00 | 0.00 | 0.00 | 0.00 |
| Offsite Worker | 443550           | 3767750 | 0.00 | 0.00 | 0.00 | 0.00 | 0.00 | 0.00 | 0.00 |
| Offsite Worker | 443650           | 3767750 | 0.00 | 0.00 | 0.00 | 0.00 | 0.00 | 0.00 | 0.00 |
| Offsite Worker | 443700           | 3767750 | 0.00 | 0.00 | 0.00 | 0.00 | 0.00 | 0.00 | 0.00 |
| Offsite Worker | 443750           | 3767750 | 0.00 | 0.00 | 0.00 | 0.00 | 0.00 | 0.00 | 0.00 |
| Offsite Worker | 443800           | 3767750 | 0.00 | 0.00 | 0.00 | 0.00 | 0.00 | 0.00 | 0.00 |
| Offsite Worker | 443250           | 3767800 | 0.00 | 0.00 | 0.00 | 0.00 | 0.00 | 0.00 | 0.00 |
| Offsite Worker | 443300           | 3767800 | 0.00 | 0.00 | 0.00 | 0.00 | 0.00 | 0.00 | 0.00 |
| Offsite Worker | 443350           | 3767800 | 0.00 | 0.00 | 0.00 | 0.00 | 0.00 | 0.00 | 0.00 |
| Offsite Worker | 443400           | 3767800 | 0.00 | 0.00 | 0.00 | 0.00 | 0.00 | 0.00 | 0.00 |
| Offsite Worker | 443450           | 3767800 | 0.00 | 0.00 | 0.00 | 0.00 | 0.00 | 0.00 | 0.00 |
| Offsite Worker | 443500           | 3767800 | 0.00 | 0.00 | 0.00 | 0.00 | 0.00 | 0.00 | 0.00 |
| Offsite Worker | 443550           | 3767800 | 0.00 | 0.00 | 0.00 | 0.00 | 0.00 | 0.00 | 0.00 |
| Offsite Worker | 443650           | 3767800 | 0.00 | 0.00 | 0.00 | 0.00 | 0.00 | 0.00 | 0.00 |
| Offsite Worker | 443250           | 3767850 | 0.00 | 0.00 | 0.00 | 0.00 | 0.00 | 0.00 | 0.00 |
|                |                  |         |      |      |      |      |      |      |      |
| Offsite Worker | 443300           | 3767850 | 0.00 | 0.00 | 0.00 | 0.00 | 0.00 | 0.00 | 0.00 |
| Offsite Worker | 443350           | 3767850 | 0.00 | 0.00 | 0.00 | 0.00 | 0.00 | 0.00 | 0.00 |
| Offsite Worker | 443400           | 3767850 | 0.00 | 0.00 | 0.00 | 0.00 | 0.00 | 0.00 | 0.00 |
| Offsite Worker | 443450           | 3767850 | 0.00 | 0.00 | 0.00 | 0.00 | 0.00 | 0.00 | 0.00 |
| Offsite Worker | 443500           | 3767850 | 0.00 | 0.00 | 0.00 | 0.00 | 0.00 | 0.00 | 0.00 |
| Offsite Worker | 443550           | 3767850 | 0.00 | 0.00 | 0.00 | 0.00 | 0.00 | 0.00 | 0.00 |
| Offsite Worker | 443250           | 3767900 | 0.00 | 0.00 | 0.00 | 0.00 | 0.00 | 0.00 | 0.00 |
| Offsite Worker | 443300           | 3767900 | 0.00 | 0.00 | 0.00 | 0.00 | 0.00 | 0.00 | 0.00 |
| Offsite Worker | 443350           | 3767900 | 0.00 | 0.00 | 0.00 | 0.00 | 0.00 | 0.00 | 0.00 |
| Offsite Worker | 443400           | 3767900 | 0.00 | 0.00 | 0.00 | 0.00 | 0.00 | 0.00 | 0.00 |
| Offsite Worker | 443250           | 3767950 | 0.00 | 0.00 | 0.00 | 0.00 | 0.00 | 0.00 | 0.00 |
| Offsite Worker | 443300           | 3767950 | 0.00 | 0.00 | 0.00 | 0.00 | 0.00 | 0.00 | 0.00 |
| Offsite Worker | 444050           | 3766800 | 0.00 | 0.00 | 0.00 | 0.00 | 0.00 | 0.00 | 0.00 |
| Offsite Worker | 444100           | 3766800 | 0.00 | 0.00 | 0.00 | 0.00 | 0.00 | 0.00 | 0.00 |
| Offsite Worker | 444150           | 3766800 | 0.00 | 0.00 | 0.00 | 0.00 | 0.00 | 0.00 | 0.00 |
| Offsite Worker | 444200           | 3766800 | 0.00 | 0.00 | 0.00 | 0.00 | 0.00 | 0.00 | 0.00 |
| Offsite Worker | 444250           | 3766800 | 0.00 | 0.00 | 0.00 | 0.00 | 0.00 | 0.00 | 0.00 |
| Offsite Worker | 444300           | 3766800 | 0.00 | 0.00 | 0.00 | 0.00 | 0.00 | 0.00 | 0.00 |
| Offsite Worker | 444350           | 3766800 | 0.00 | 0.00 | 0.00 | 0.00 | 0.00 | 0.00 | 0.00 |
| Offsite Worker | 444400           | 3766800 | 0.00 | 0.00 | 0.00 | 0.00 | 0.00 | 0.00 | 0.00 |
| Offsite Worker | 444450           | 3766800 | 0.00 | 0.00 | 0.00 | 0.00 | 0.00 | 0.00 | 0.00 |
| Offsite Worker | 444500           | 3766800 | 0.00 | 0.00 | 0.00 | 0.00 | 0.00 | 0.00 | 0.00 |
|                |                  |         |      |      |      |      |      |      |      |
| Offsite Worker | 444550<br>444600 | 3766800 | 0.00 | 0.00 | 0.00 | 0.00 | 0.00 | 0.00 | 0.00 |
| Offsite Worker |                  | 3766800 | 0.00 | 0.00 | 0.00 | 0.00 | 0.00 | 0.00 | 0.00 |
| Offsite Worker | 444650           | 3766800 | 0.00 | 0.00 | 0.00 | 0.00 | 0.00 | 0.00 | 0.00 |
| Offsite Worker | 444700           | 3766800 | 0.00 | 0.00 | 0.00 | 0.00 | 0.00 | 0.00 | 0.00 |
| Offsite Worker | 444750           | 3766800 | 0.00 | 0.00 | 0.00 | 0.00 | 0.00 | 0.00 | 0.00 |
| Offsite Worker | 444800           | 3766800 | 0.00 | 0.00 | 0.00 | 0.00 | 0.00 | 0.00 | 0.00 |
| Offsite Worker | 444850           | 3766800 | 0.00 | 0.00 | 0.00 | 0.00 | 0.00 | 0.00 | 0.00 |
| Offsite Worker | 444900           | 3766800 | 0.00 | 0.00 | 0.00 | 0.00 | 0.00 | 0.00 | 0.00 |
| Offsite Worker | 444950           | 3766800 | 0.00 | 0.00 | 0.00 | 0.00 | 0.00 | 0.00 | 0.00 |
| Offsite Worker | 445000           | 3766800 | 0.00 | 0.00 | 0.00 | 0.00 | 0.00 | 0.00 | 0.00 |
| Offsite Worker | 445050           | 3766800 | 0.00 | 0.00 | 0.00 | 0.00 | 0.00 | 0.00 | 0.00 |
| Offsite Worker | 445100           | 3766800 | 0.00 | 0.00 | 0.00 | 0.00 | 0.00 | 0.00 | 0.00 |
| Offsite Worker | 445150           | 3766800 | 0.00 | 0.00 | 0.00 | 0.00 | 0.00 | 0.00 | 0.00 |
| Offsite Worker | 445200           | 3766800 | 0.00 | 0.00 | 0.00 | 0.00 | 0.00 | 0.00 | 0.00 |
| Offsite Worker | 444050           | 3766850 | 0.00 | 0.00 | 0.00 | 0.00 | 0.00 | 0.00 | 0.00 |
| Offsite Worker | 444100           | 3766850 | 0.00 | 0.00 | 0.00 | 0.00 | 0.00 | 0.00 | 0.00 |
| Offsite Worker | 444150           | 3766850 | 0.00 | 0.00 | 0.00 | 0.00 | 0.00 | 0.00 | 0.00 |
| Offsite Worker | 444200           | 3766850 | 0.00 | 0.00 | 0.00 | 0.00 | 0.00 | 0.00 | 0.00 |
| Offsite Worker | 444250           | 3766850 | 0.00 | 0.00 | 0.00 | 0.00 | 0.00 | 0.00 | 0.00 |
| Offsite Worker | 444300           | 3766850 | 0.00 | 0.00 | 0.00 | 0.00 | 0.00 | 0.00 | 0.00 |
| CHARLE WOLKER  | 777300           | 3700000 | 0.00 | 0.00 | 0.00 | 0.00 | 0.00 | 0.00 | 0.00 |

| 011 :: 111     | 444050   | 2766050 | 0.00 | 0.00 | 0.00 | 0.00 | 0.00 | 0.00 | 0.00 |
|----------------|----------|---------|------|------|------|------|------|------|------|
| Offsite Worker | 444350   | 3766850 | 0.00 | 0.00 | 0.00 | 0.00 | 0.00 | 0.00 | 0.00 |
| Offsite Worker | 444400   | 3766850 | 0.00 | 0.00 | 0.00 | 0.00 | 0.00 | 0.00 | 0.00 |
| Offsite Worker | 444450   | 3766850 | 0.00 | 0.00 | 0.00 | 0.00 | 0.00 | 0.00 | 0.00 |
| Offsite Worker | 444500   | 3766850 | 0.00 | 0.00 | 0.00 | 0.00 | 0.00 | 0.00 | 0.00 |
| Offsite Worker | 444550   | 3766850 | 0.00 | 0.00 | 0.00 | 0.00 | 0.00 | 0.00 | 0.00 |
| Offsite Worker | 444600   | 3766850 | 0.00 | 0.00 | 0.00 | 0.00 | 0.00 | 0.00 | 0.00 |
| Offsite Worker | 444650   | 3766850 | 0.00 | 0.00 | 0.00 | 0.00 | 0.00 | 0.00 | 0.00 |
| Offsite Worker | 444700   | 3766850 | 0.00 | 0.00 | 0.00 | 0.00 | 0.00 | 0.00 | 0.00 |
| Offsite Worker | 444750   | 3766850 | 0.00 | 0.00 | 0.00 | 0.00 | 0.00 | 0.00 | 0.00 |
| Offsite Worker | 444800   | 3766850 | 0.00 | 0.00 | 0.00 | 0.00 | 0.00 | 0.00 | 0.00 |
| Offsite Worker | 444850   | 3766850 | 0.00 | 0.00 | 0.00 | 0.00 | 0.00 | 0.00 | 0.00 |
| Offsite Worker | 444900   | 3766850 | 0.00 | 0.00 | 0.00 | 0.00 | 0.00 | 0.00 | 0.00 |
| Offsite Worker | 444950   | 3766850 | 0.00 | 0.00 | 0.00 | 0.00 | 0.00 | 0.00 | 0.00 |
| Offsite Worker | 445000   | 3766850 | 0.00 | 0.00 | 0.00 | 0.00 | 0.00 | 0.00 | 0.00 |
| Offsite Worker | 445050   | 3766850 | 0.00 | 0.00 | 0.00 | 0.00 | 0.00 | 0.00 | 0.00 |
| Offsite Worker | 445100   | 3766850 | 0.00 | 0.00 | 0.00 | 0.00 | 0.00 | 0.00 | 0.00 |
|                |          |         |      |      |      |      |      |      |      |
| Offsite Worker | 445150   | 3766850 | 0.00 | 0.00 | 0.00 | 0.00 | 0.00 | 0.00 | 0.00 |
| Offsite Worker | 445200   | 3766850 | 0.00 | 0.00 | 0.00 | 0.00 | 0.00 | 0.00 | 0.00 |
| Offsite Worker | 444050   | 3766900 | 0.00 | 0.00 | 0.00 | 0.00 | 0.00 | 0.00 | 0.00 |
| Offsite Worker | 444100   | 3766900 | 0.00 | 0.00 | 0.00 | 0.00 | 0.00 | 0.00 | 0.00 |
| Offsite Worker | 444150   | 3766900 | 0.00 | 0.00 | 0.00 | 0.00 | 0.00 | 0.00 | 0.00 |
| Offsite Worker | 444200   | 3766900 | 0.00 | 0.00 | 0.00 | 0.00 | 0.00 | 0.00 | 0.00 |
| Offsite Worker | 444250   | 3766900 | 0.00 | 0.00 | 0.00 | 0.00 | 0.00 | 0.00 | 0.00 |
| Offsite Worker | 444300   | 3766900 | 0.00 | 0.00 | 0.00 | 0.00 | 0.00 | 0.00 | 0.00 |
| Offsite Worker | 444350   | 3766900 | 0.00 | 0.00 | 0.00 | 0.00 | 0.00 | 0.00 | 0.00 |
| Offsite Worker | 444400   | 3766900 | 0.00 | 0.00 | 0.00 | 0.00 | 0.00 | 0.00 | 0.00 |
| Offsite Worker | 444450   | 3766900 | 0.00 | 0.00 | 0.00 | 0.00 | 0.00 | 0.00 | 0.00 |
| Offsite Worker | 444500   | 3766900 | 0.00 | 0.00 | 0.00 | 0.00 | 0.00 | 0.00 | 0.00 |
| Offsite Worker | 444550   | 3766900 | 0.00 | 0.00 | 0.00 | 0.00 | 0.00 | 0.00 | 0.00 |
| Offsite Worker | 444600   | 3766900 | 0.00 | 0.00 | 0.00 | 0.00 | 0.00 | 0.00 | 0.00 |
| Offsite Worker | 444650   | 3766900 | 0.00 | 0.00 | 0.00 | 0.00 | 0.00 | 0.00 | 0.00 |
| Offsite Worker | 444700   | 3766900 | 0.00 | 0.00 | 0.00 | 0.00 | 0.00 | 0.00 | 0.00 |
| Offsite Worker | 444750   | 3766900 | 0.00 | 0.00 | 0.00 | 0.00 | 0.00 | 0.00 | 0.00 |
| Offsite Worker | 444800   | 3766900 | 0.00 | 0.00 | 0.00 | 0.00 | 0.00 | 0.00 | 0.00 |
| Offsite Worker | 444850   | 3766900 | 0.00 | 0.00 | 0.00 | 0.00 | 0.00 | 0.00 | 0.00 |
| Offsite Worker | 444900   | 3766900 | 0.00 | 0.00 | 0.00 | 0.00 | 0.00 | 0.00 | 0.00 |
| Offsite Worker | 444950   | 3766900 | 0.00 | 0.00 | 0.00 | 0.00 | 0.00 | 0.00 | 0.00 |
| Offsite Worker | 445000   | 3766900 | 0.00 | 0.00 | 0.00 | 0.00 | 0.00 | 0.00 | 0.00 |
|                |          |         | 0.00 | 0.00 | 0.00 | 0.00 | 0.00 | 0.00 | 0.00 |
| Offsite Worker | 445050   | 3766900 |      |      |      |      |      |      |      |
| Offsite Worker | 445100   | 3766900 | 0.00 | 0.00 | 0.00 | 0.00 | 0.00 | 0.00 | 0.00 |
| Offsite Worker | 445150   | 3766900 | 0.00 | 0.00 | 0.00 | 0.00 | 0.00 | 0.00 | 0.00 |
| Offsite Worker | 445200   | 3766900 | 0.00 | 0.00 | 0.00 | 0.00 | 0.00 | 0.00 | 0.00 |
| Offsite Worker | 444050   | 3766950 | 0.00 | 0.00 | 0.00 | 0.00 | 0.00 | 0.00 | 0.00 |
| Offsite Worker | 444100   | 3766950 | 0.00 | 0.00 | 0.00 | 0.00 | 0.00 | 0.00 | 0.00 |
| Offsite Worker | 444150   | 3766950 | 0.00 | 0.00 | 0.00 | 0.00 | 0.00 | 0.00 | 0.00 |
| Offsite Worker | 444200   | 3766950 | 0.00 | 0.00 | 0.00 | 0.00 | 0.00 | 0.00 | 0.00 |
| Offsite Worker | 444250   | 3766950 | 0.00 | 0.00 | 0.00 | 0.00 | 0.00 | 0.00 | 0.00 |
| Offsite Worker | 444300   | 3766950 | 0.00 | 0.00 | 0.00 | 0.00 | 0.00 | 0.00 | 0.00 |
| Offsite Worker | 444350   | 3766950 | 0.00 | 0.00 | 0.00 | 0.00 | 0.00 | 0.00 | 0.00 |
| Offsite Worker | 444400   | 3766950 | 0.00 | 0.00 | 0.00 | 0.00 | 0.00 | 0.00 | 0.00 |
| Offsite Worker | 444450   | 3766950 | 0.00 | 0.00 | 0.00 | 0.00 | 0.00 | 0.00 | 0.00 |
| Offsite Worker | 444500   | 3766950 | 0.00 | 0.00 | 0.00 | 0.00 | 0.00 | 0.00 | 0.00 |
| Offsite Worker | 444550   | 3766950 | 0.00 | 0.00 | 0.00 | 0.00 | 0.00 | 0.00 | 0.00 |
| Offsite Worker | 444600   | 3766950 | 0.00 | 0.00 | 0.00 | 0.00 | 0.00 | 0.00 | 0.00 |
| Offsite Worker | 444650   | 3766950 | 0.00 | 0.00 | 0.00 | 0.00 | 0.00 | 0.00 | 0.00 |
| Offsite Worker | 444700   | 3766950 | 0.00 | 0.00 | 0.00 | 0.00 | 0.00 | 0.00 | 0.00 |
| Offsite Worker | 444750   | 3766950 | 0.00 | 0.00 | 0.00 | 0.00 | 0.00 | 0.00 | 0.00 |
| Offsite Worker | 444800   | 3766950 | 0.00 | 0.00 | 0.00 | 0.00 | 0.00 | 0.00 | 0.00 |
| SHORE WORKER   | . 1-1000 | 3,00330 | 5.00 | 5.00 | 5.00 | 3.00 | 3.00 | 5.55 | 0.00 |

| Official Manufacture | 444050          | 2766050 | 0.00 | 0.00 | 0.00 | 0.00 | 0.00 | 0.00 | 0.00 |
|----------------------|-----------------|---------|------|------|------|------|------|------|------|
| Offsite Worker       | 444850          | 3766950 | 0.00 | 0.00 | 0.00 | 0.00 | 0.00 | 0.00 | 0.00 |
| Offsite Worker       | 444900          | 3766950 | 0.00 | 0.00 | 0.00 | 0.00 | 0.00 | 0.00 | 0.00 |
| Offsite Worker       | 444950          | 3766950 | 0.00 | 0.00 | 0.00 | 0.00 | 0.00 | 0.00 | 0.00 |
| Offsite Worker       | 445000          | 3766950 | 0.00 | 0.00 | 0.00 | 0.00 | 0.00 | 0.00 | 0.00 |
| Offsite Worker       | 445050          | 3766950 | 0.00 | 0.00 | 0.00 | 0.00 | 0.00 | 0.00 | 0.00 |
| Offsite Worker       | 445100          | 3766950 | 0.00 | 0.00 | 0.00 | 0.00 | 0.00 | 0.00 | 0.00 |
| Offsite Worker       | 445150          | 3766950 | 0.00 | 0.00 | 0.00 | 0.00 | 0.00 | 0.00 | 0.00 |
| Offsite Worker       | 445200          | 3766950 | 0.00 | 0.00 | 0.00 | 0.00 | 0.00 | 0.00 | 0.00 |
| Offsite Worker       | 444050          | 3767000 | 0.00 | 0.00 | 0.00 | 0.00 | 0.00 | 0.00 | 0.00 |
| Offsite Worker       | 444100          | 3767000 | 0.00 | 0.00 | 0.00 | 0.00 | 0.00 | 0.00 | 0.00 |
| Offsite Worker       | 444150          | 3767000 | 0.00 | 0.00 | 0.00 | 0.00 | 0.00 | 0.00 | 0.00 |
|                      |                 |         |      |      |      |      |      |      |      |
| Offsite Worker       | 444200          | 3767000 | 0.00 | 0.00 | 0.00 | 0.00 | 0.00 | 0.00 | 0.00 |
| Offsite Worker       | 444250          | 3767000 | 0.00 | 0.00 | 0.00 | 0.00 | 0.00 | 0.00 | 0.00 |
| Offsite Worker       | 444300          | 3767000 | 0.00 | 0.00 | 0.00 | 0.00 | 0.00 | 0.00 | 0.00 |
| Offsite Worker       | 444350          | 3767000 | 0.00 | 0.00 | 0.00 | 0.00 | 0.00 | 0.00 | 0.00 |
| Offsite Worker       | 444400          | 3767000 | 0.00 | 0.00 | 0.00 | 0.00 | 0.00 | 0.00 | 0.00 |
| Offsite Worker       | 444450          | 3767000 | 0.00 | 0.00 | 0.00 | 0.00 | 0.00 | 0.00 | 0.00 |
| Offsite Worker       | 444500          | 3767000 | 0.00 | 0.00 | 0.00 | 0.00 | 0.00 | 0.00 | 0.00 |
| Offsite Worker       | 444550          | 3767000 | 0.00 | 0.00 | 0.00 | 0.00 | 0.00 | 0.00 | 0.00 |
| Offsite Worker       | 444600          | 3767000 | 0.00 | 0.00 | 0.00 | 0.00 | 0.00 | 0.00 | 0.00 |
| Offsite Worker       | 444650          | 3767000 | 0.00 | 0.00 | 0.00 | 0.00 | 0.00 | 0.00 | 0.00 |
| Offsite Worker       | 444700          | 3767000 | 0.00 | 0.00 | 0.00 | 0.00 | 0.00 | 0.00 | 0.00 |
| Offsite Worker       | 444750          | 3767000 | 0.00 | 0.00 | 0.00 | 0.00 | 0.00 | 0.00 | 0.00 |
| Offsite Worker       | 444800          | 3767000 | 0.00 | 0.00 | 0.00 | 0.00 | 0.00 | 0.00 | 0.00 |
| Offsite Worker       | 444850          | 3767000 | 0.00 | 0.00 | 0.00 | 0.00 | 0.00 | 0.00 | 0.00 |
| Offsite Worker       | 444900          | 3767000 | 0.00 | 0.00 | 0.00 | 0.00 | 0.00 | 0.00 | 0.00 |
|                      |                 |         |      |      |      |      |      |      |      |
| Offsite Worker       | 444950          | 3767000 | 0.00 | 0.00 | 0.00 | 0.00 | 0.00 | 0.00 | 0.00 |
| Offsite Worker       | 445000          | 3767000 | 0.00 | 0.00 | 0.00 | 0.00 | 0.00 | 0.00 | 0.00 |
| Offsite Worker       | 445050          | 3767000 | 0.00 | 0.00 | 0.00 | 0.00 | 0.00 | 0.00 | 0.00 |
| Offsite Worker       | 445100          | 3767000 | 0.00 | 0.00 | 0.00 | 0.00 | 0.00 | 0.00 | 0.00 |
| Offsite Worker       | 445150          | 3767000 | 0.00 | 0.00 | 0.00 | 0.00 | 0.00 | 0.00 | 0.00 |
| Offsite Worker       | 445200          | 3767000 | 0.00 | 0.00 | 0.00 | 0.00 | 0.00 | 0.00 | 0.00 |
| Offsite Worker       | 444050          | 3767050 | 0.00 | 0.00 | 0.00 | 0.00 | 0.00 | 0.00 | 0.00 |
| Offsite Worker       | 444100          | 3767050 | 0.00 | 0.00 | 0.00 | 0.00 | 0.00 | 0.00 | 0.00 |
| Offsite Worker       | 444150          | 3767050 | 0.00 | 0.00 | 0.00 | 0.00 | 0.00 | 0.00 | 0.00 |
| Offsite Worker       | 444200          | 3767050 | 0.00 | 0.00 | 0.00 | 0.00 | 0.00 | 0.00 | 0.00 |
| Offsite Worker       | 444250          | 3767050 | 0.00 | 0.00 | 0.00 | 0.00 | 0.00 | 0.00 | 0.00 |
| Offsite Worker       | 444300          | 3767050 | 0.00 | 0.00 | 0.00 | 0.00 | 0.00 | 0.00 | 0.00 |
| Offsite Worker       | 444350          | 3767050 | 0.00 | 0.00 | 0.00 | 0.00 | 0.00 | 0.00 | 0.00 |
| Offsite Worker       | 444400          | 3767050 | 0.00 | 0.00 | 0.00 | 0.00 | 0.00 | 0.00 | 0.00 |
| Offsite Worker       | 444450          | 3767050 | 0.00 | 0.00 | 0.00 | 0.00 | 0.00 | 0.00 | 0.00 |
| Offsite Worker       | 444500          | 3767050 | 0.00 | 0.00 | 0.00 | 0.00 | 0.00 | 0.00 | 0.00 |
| Offsite Worker       | 444550          | 3767050 | 0.00 | 0.00 | 0.00 | 0.00 | 0.00 | 0.00 | 0.00 |
|                      |                 |         |      |      |      |      |      |      |      |
| Offsite Worker       | 444600          | 3767050 | 0.00 | 0.00 | 0.00 | 0.00 | 0.00 | 0.00 | 0.00 |
| Offsite Worker       | 444650          | 3767050 | 0.00 | 0.00 | 0.00 | 0.00 | 0.00 | 0.00 | 0.00 |
| Offsite Worker       | 444700          | 3767050 | 0.00 | 0.00 | 0.00 | 0.00 | 0.00 | 0.00 | 0.00 |
| Offsite Worker       | 444750          | 3767050 | 0.00 | 0.00 | 0.00 | 0.00 | 0.00 | 0.00 | 0.00 |
| Offsite Worker       | 444800          | 3767050 | 0.00 | 0.00 | 0.00 | 0.00 | 0.00 | 0.00 | 0.00 |
| Offsite Worker       | 444850          | 3767050 | 0.00 | 0.00 | 0.00 | 0.00 | 0.00 | 0.00 | 0.00 |
| Offsite Worker       | 444900          | 3767050 | 0.00 | 0.00 | 0.00 | 0.00 | 0.00 | 0.00 | 0.00 |
| Offsite Worker       | 444950          | 3767050 | 0.00 | 0.00 | 0.00 | 0.00 | 0.00 | 0.00 | 0.00 |
| Offsite Worker       | 445000          | 3767050 | 0.00 | 0.00 | 0.00 | 0.00 | 0.00 | 0.00 | 0.00 |
| Offsite Worker       | 445050          | 3767050 | 0.00 | 0.00 | 0.00 | 0.00 | 0.00 | 0.00 | 0.00 |
| Offsite Worker       | 445100          | 3767050 | 0.00 | 0.00 | 0.00 | 0.00 | 0.00 | 0.00 | 0.00 |
| Offsite Worker       | 445150          | 3767050 | 0.00 | 0.00 | 0.00 | 0.00 | 0.00 | 0.00 | 0.00 |
| Offsite Worker       | 445200          | 3767050 | 0.00 | 0.00 | 0.00 | 0.00 | 0.00 | 0.00 | 0.00 |
| Offsite Worker       | 444050          | 3767100 | 0.00 | 0.00 | 0.00 | 0.00 | 0.00 | 0.00 | 0.00 |
| Offsite Worker       | 444100          | 3767100 | 0.00 | 0.00 | 0.00 | 0.00 | 0.00 | 0.00 | 0.00 |
| SHALL WOLKER         | <del>1</del> 00 | 3707100 | 0.00 | 0.00 | 0.00 | 0.00 | 0.00 | 0.00 | 0.00 |

| Offsite Worker | 444150 | 3767100 | 0.00 | 0.00 | 0.00 | 0.00 | 0.00 | 0.00 | 0.00 |
|----------------|--------|---------|------|------|------|------|------|------|------|
| Offsite Worker | 444200 | 3767100 | 0.00 | 0.00 | 0.00 | 0.00 | 0.00 | 0.00 | 0.00 |
| Offsite Worker | 444250 | 3767100 | 0.00 | 0.00 | 0.00 | 0.00 | 0.00 | 0.00 | 0.00 |
| Offsite Worker | 444300 | 3767100 | 0.00 | 0.00 | 0.00 | 0.00 | 0.00 | 0.00 | 0.00 |
| Offsite Worker | 444350 | 3767100 | 0.00 | 0.00 | 0.00 | 0.00 | 0.00 | 0.00 | 0.00 |
| Offsite Worker | 444400 | 3767100 | 0.00 | 0.00 | 0.00 | 0.00 | 0.00 | 0.00 | 0.00 |
| Offsite Worker | 444450 | 3767100 | 0.00 | 0.00 | 0.00 | 0.00 | 0.00 | 0.00 | 0.00 |
| Offsite Worker | 444500 | 3767100 | 0.00 | 0.00 | 0.00 | 0.00 | 0.00 | 0.00 | 0.00 |
| Offsite Worker | 444550 | 3767100 | 0.00 | 0.00 | 0.00 | 0.00 | 0.00 | 0.00 | 0.00 |
| Offsite Worker | 444600 | 3767100 | 0.00 | 0.00 | 0.00 | 0.00 | 0.00 | 0.00 | 0.00 |
| Offsite Worker | 444650 | 3767100 | 0.00 | 0.00 | 0.00 | 0.00 | 0.00 | 0.00 | 0.00 |
| Offsite Worker | 444700 | 3767100 | 0.00 | 0.00 | 0.00 | 0.00 | 0.00 | 0.00 | 0.00 |
| Offsite Worker | 444750 | 3767100 | 0.00 | 0.00 | 0.00 | 0.00 | 0.00 | 0.00 | 0.00 |
| Offsite Worker | 444800 | 3767100 | 0.00 | 0.00 | 0.00 | 0.00 | 0.00 | 0.00 | 0.00 |
| Offsite Worker | 444850 | 3767100 | 0.00 | 0.00 | 0.00 | 0.00 | 0.00 | 0.00 | 0.00 |
| Offsite Worker | 444900 | 3767100 | 0.00 | 0.00 | 0.00 | 0.00 | 0.00 | 0.00 | 0.00 |
| Offsite Worker | 444950 | 3767100 | 0.00 | 0.00 | 0.00 | 0.00 | 0.00 | 0.00 | 0.00 |
| Offsite Worker | 445000 | 3767100 | 0.00 | 0.00 | 0.00 | 0.00 | 0.00 | 0.00 | 0.00 |
| Offsite Worker | 445050 | 3767100 | 0.00 | 0.00 | 0.00 | 0.00 | 0.00 | 0.00 | 0.00 |
|                |        |         |      |      |      |      |      |      |      |
| Offsite Worker | 445100 | 3767100 | 0.00 | 0.00 | 0.00 | 0.00 | 0.00 | 0.00 | 0.00 |
| Offsite Worker | 445150 | 3767100 | 0.00 | 0.00 | 0.00 | 0.00 | 0.00 | 0.00 | 0.00 |
| Offsite Worker | 445200 | 3767100 | 0.00 | 0.00 | 0.00 | 0.00 | 0.00 | 0.00 | 0.00 |
| Offsite Worker | 444050 | 3767150 | 0.00 | 0.00 | 0.00 | 0.00 | 0.00 | 0.00 | 0.00 |
| Offsite Worker | 444100 | 3767150 | 0.00 | 0.00 | 0.00 | 0.00 | 0.00 | 0.00 | 0.00 |
| Offsite Worker | 444150 | 3767150 | 0.00 | 0.00 | 0.00 | 0.00 | 0.00 | 0.00 | 0.00 |
| Offsite Worker | 444200 | 3767150 | 0.00 | 0.00 | 0.00 | 0.00 | 0.00 | 0.00 | 0.00 |
| Offsite Worker | 444250 | 3767150 | 0.00 | 0.00 | 0.00 | 0.00 | 0.00 | 0.00 | 0.00 |
| Offsite Worker | 444300 | 3767150 | 0.00 | 0.00 | 0.00 | 0.00 | 0.00 | 0.00 | 0.00 |
| Offsite Worker | 444350 | 3767150 | 0.00 | 0.00 | 0.00 | 0.00 | 0.00 | 0.00 | 0.00 |
| Offsite Worker | 444400 | 3767150 | 0.00 | 0.00 | 0.00 | 0.00 | 0.00 | 0.00 | 0.00 |
| Offsite Worker | 444450 | 3767150 | 0.00 | 0.00 | 0.00 | 0.00 | 0.00 | 0.00 | 0.00 |
| Offsite Worker | 444500 | 3767150 | 0.00 | 0.00 | 0.00 | 0.00 | 0.00 | 0.00 | 0.00 |
| Offsite Worker | 444550 | 3767150 | 0.00 | 0.00 | 0.00 | 0.00 | 0.00 | 0.00 | 0.00 |
| Offsite Worker | 444600 | 3767150 | 0.00 | 0.00 | 0.00 | 0.00 | 0.00 | 0.00 | 0.00 |
| Offsite Worker | 444650 | 3767150 | 0.00 | 0.00 | 0.00 | 0.00 | 0.00 | 0.00 | 0.00 |
| Offsite Worker | 444700 | 3767150 | 0.00 | 0.00 | 0.00 | 0.00 | 0.00 | 0.00 | 0.00 |
| Offsite Worker | 444750 | 3767150 | 0.00 | 0.00 | 0.00 | 0.00 | 0.00 | 0.00 | 0.00 |
| Offsite Worker | 444800 | 3767150 | 0.00 | 0.00 | 0.00 | 0.00 | 0.00 | 0.00 | 0.00 |
| Offsite Worker | 444850 | 3767150 | 0.00 | 0.00 | 0.00 | 0.00 | 0.00 | 0.00 | 0.00 |
| Offsite Worker | 444900 | 3767150 | 0.00 | 0.00 | 0.00 | 0.00 | 0.00 | 0.00 | 0.00 |
| Offsite Worker | 444950 | 3767150 | 0.00 | 0.00 | 0.00 | 0.00 | 0.00 | 0.00 | 0.00 |
| Offsite Worker | 445000 | 3767150 | 0.00 | 0.00 | 0.00 | 0.00 | 0.00 | 0.00 | 0.00 |
| Offsite Worker | 445050 | 3767150 | 0.00 | 0.00 | 0.00 | 0.00 | 0.00 | 0.00 | 0.00 |
| Offsite Worker | 445100 | 3767150 | 0.00 | 0.00 | 0.00 | 0.00 | 0.00 | 0.00 | 0.00 |
| Offsite Worker | 445150 | 3767150 | 0.00 | 0.00 | 0.00 | 0.00 | 0.00 | 0.00 | 0.00 |
| Offsite Worker | 445200 | 3767150 | 0.00 | 0.00 | 0.00 |      |      | 0.00 | 0.00 |
|                |        |         |      |      |      | 0.00 | 0.00 |      |      |
| Offsite Worker | 444050 | 3767200 | 0.00 | 0.00 | 0.00 | 0.00 | 0.00 | 0.00 | 0.00 |
| Offsite Worker | 444100 | 3767200 | 0.00 | 0.00 | 0.00 | 0.00 | 0.00 | 0.00 | 0.00 |
| Offsite Worker | 444150 | 3767200 | 0.00 | 0.00 | 0.00 | 0.00 | 0.00 | 0.00 | 0.00 |
| Offsite Worker | 444200 | 3767200 | 0.00 | 0.00 | 0.00 | 0.00 | 0.00 | 0.00 | 0.00 |
| Offsite Worker | 444250 | 3767200 | 0.00 | 0.00 | 0.00 | 0.00 | 0.00 | 0.00 | 0.00 |
| Offsite Worker | 444300 | 3767200 | 0.00 | 0.00 | 0.00 | 0.00 | 0.00 | 0.00 | 0.00 |
| Offsite Worker | 444350 | 3767200 | 0.00 | 0.00 | 0.00 | 0.00 | 0.00 | 0.00 | 0.00 |
| Offsite Worker | 444400 | 3767200 | 0.00 | 0.00 | 0.00 | 0.00 | 0.00 | 0.00 | 0.00 |
| Offsite Worker | 444450 | 3767200 | 0.00 | 0.00 | 0.00 | 0.00 | 0.00 | 0.00 | 0.00 |
| Offsite Worker | 444500 | 3767200 | 0.00 | 0.00 | 0.00 | 0.00 | 0.00 | 0.00 | 0.00 |
| Offsite Worker | 444550 | 3767200 | 0.00 | 0.00 | 0.00 | 0.00 | 0.00 | 0.00 | 0.00 |
| Offsite Worker | 444600 | 3767200 | 0.00 | 0.00 | 0.00 | 0.00 | 0.00 | 0.00 | 0.00 |
|                |        |         |      |      |      |      |      |      |      |

| Offsite Worker | 444650 | 3767200 | 0.00 | 0.00 | 0.00 | 0.00 | 0.00 | 0.00 | 0.00 |
|----------------|--------|---------|------|------|------|------|------|------|------|
| Offsite Worker | 444700 | 3767200 | 0.00 | 0.00 | 0.00 | 0.00 | 0.00 | 0.00 | 0.00 |
| Offsite Worker | 444750 | 3767200 | 0.00 | 0.00 | 0.00 | 0.00 | 0.00 | 0.00 | 0.00 |
| Offsite Worker | 444800 | 3767200 | 0.00 | 0.00 | 0.00 | 0.00 | 0.00 | 0.00 | 0.00 |
| Offsite Worker | 444850 | 3767200 | 0.00 | 0.00 | 0.00 | 0.00 | 0.00 | 0.00 | 0.00 |
| Offsite Worker | 444900 | 3767200 | 0.00 | 0.00 | 0.00 | 0.00 | 0.00 | 0.00 | 0.00 |
| Offsite Worker | 444950 | 3767200 | 0.00 | 0.00 | 0.00 | 0.00 | 0.00 | 0.00 | 0.00 |
| Offsite Worker | 445000 | 3767200 | 0.00 | 0.00 | 0.00 | 0.00 | 0.00 | 0.00 | 0.00 |
| Offsite Worker | 445050 | 3767200 | 0.00 | 0.00 | 0.00 | 0.00 | 0.00 | 0.00 | 0.00 |
| Offsite Worker | 445100 | 3767200 | 0.00 | 0.00 | 0.00 | 0.00 | 0.00 | 0.00 | 0.00 |
| Offsite Worker | 445150 | 3767200 | 0.00 | 0.00 | 0.00 | 0.00 | 0.00 | 0.00 | 0.00 |
| Offsite Worker | 444050 | 3767250 | 0.00 | 0.00 | 0.00 | 0.00 | 0.00 | 0.00 | 0.00 |
| Offsite Worker | 444100 | 3767250 | 0.00 | 0.00 | 0.00 | 0.00 | 0.00 | 0.00 | 0.00 |
| Offsite Worker | 444150 | 3767250 | 0.00 | 0.00 | 0.00 | 0.00 | 0.00 | 0.00 | 0.00 |
| Offsite Worker | 444200 | 3767250 | 0.00 | 0.00 | 0.00 | 0.00 | 0.00 | 0.00 | 0.00 |
| Offsite Worker | 444250 | 3767250 | 0.00 | 0.00 | 0.00 | 0.00 | 0.00 | 0.00 | 0.00 |
| Offsite Worker | 444300 | 3767250 | 0.00 | 0.00 | 0.00 | 0.00 | 0.00 | 0.00 | 0.00 |
| Offsite Worker | 444350 | 3767250 | 0.00 | 0.00 | 0.00 | 0.00 | 0.00 | 0.00 | 0.00 |
| Offsite Worker | 444400 | 3767250 | 0.00 | 0.00 | 0.00 | 0.00 | 0.00 | 0.00 | 0.00 |
| Offsite Worker | 444450 | 3767250 | 0.00 | 0.00 | 0.00 | 0.00 | 0.00 | 0.00 | 0.00 |
| Offsite Worker | 444500 | 3767250 | 0.00 | 0.00 | 0.00 | 0.00 | 0.00 | 0.00 | 0.00 |
| Offsite Worker | 444550 | 3767250 | 0.00 | 0.00 | 0.00 | 0.00 | 0.00 | 0.00 | 0.00 |
| Offsite Worker | 444600 | 3767250 | 0.00 | 0.00 | 0.00 | 0.00 | 0.00 | 0.00 | 0.00 |
| Offsite Worker | 444650 | 3767250 | 0.00 | 0.00 | 0.00 | 0.00 | 0.00 | 0.00 | 0.00 |
|                |        |         |      |      |      |      |      |      |      |
| Offsite Worker | 444700 | 3767250 | 0.00 | 0.00 | 0.00 | 0.00 | 0.00 | 0.00 | 0.00 |
| Offsite Worker | 444750 | 3767250 | 0.00 | 0.00 | 0.00 | 0.00 | 0.00 | 0.00 | 0.00 |
| Offsite Worker | 444800 | 3767250 | 0.00 | 0.00 | 0.00 | 0.00 | 0.00 | 0.00 | 0.00 |
| Offsite Worker | 444850 | 3767250 | 0.00 | 0.00 | 0.00 | 0.00 | 0.00 | 0.00 | 0.00 |
| Offsite Worker | 444900 | 3767250 | 0.00 | 0.00 | 0.00 | 0.00 | 0.00 | 0.00 | 0.00 |
| Offsite Worker | 444950 | 3767250 | 0.00 | 0.00 | 0.00 | 0.00 | 0.00 | 0.00 | 0.00 |
| Offsite Worker | 445000 | 3767250 | 0.00 | 0.00 | 0.00 | 0.00 | 0.00 | 0.00 | 0.00 |
| Offsite Worker | 444050 | 3767300 | 0.00 | 0.00 | 0.00 | 0.00 | 0.00 | 0.00 | 0.00 |
| Offsite Worker | 444100 | 3767300 | 0.00 | 0.00 | 0.00 | 0.00 | 0.00 | 0.00 | 0.00 |
| Offsite Worker | 444150 | 3767300 | 0.00 | 0.00 | 0.00 | 0.00 | 0.00 | 0.00 | 0.00 |
| Offsite Worker | 444200 | 3767300 | 0.00 | 0.00 | 0.00 | 0.00 | 0.00 | 0.00 | 0.00 |
| Offsite Worker | 444250 | 3767300 | 0.00 | 0.00 | 0.00 | 0.00 | 0.00 | 0.00 | 0.00 |
| Offsite Worker | 444300 | 3767300 | 0.00 | 0.00 | 0.00 | 0.00 | 0.00 | 0.00 | 0.00 |
| Offsite Worker | 444350 | 3767300 | 0.00 | 0.00 | 0.00 | 0.00 | 0.00 | 0.00 | 0.00 |
| Offsite Worker | 444400 | 3767300 | 0.00 | 0.00 | 0.00 | 0.00 | 0.00 | 0.00 | 0.00 |
| Offsite Worker | 444450 | 3767300 | 0.00 | 0.00 | 0.00 | 0.00 | 0.00 | 0.00 | 0.00 |
| Offsite Worker | 444500 | 3767300 | 0.00 | 0.00 | 0.00 | 0.00 | 0.00 | 0.00 | 0.00 |
| Offsite Worker | 444550 | 3767300 | 0.00 | 0.00 | 0.00 | 0.00 | 0.00 | 0.00 | 0.00 |
| Offsite Worker | 444600 | 3767300 | 0.00 | 0.00 | 0.00 | 0.00 | 0.00 | 0.00 | 0.00 |
| Offsite Worker | 444650 | 3767300 | 0.00 | 0.00 | 0.00 | 0.00 | 0.00 | 0.00 | 0.00 |
| Offsite Worker | 444700 | 3767300 | 0.00 | 0.00 | 0.00 | 0.00 | 0.00 | 0.00 | 0.00 |
| Offsite Worker | 444750 | 3767300 | 0.00 | 0.00 | 0.00 | 0.00 | 0.00 | 0.00 | 0.00 |
| Offsite Worker | 444800 | 3767300 | 0.00 | 0.00 | 0.00 | 0.00 | 0.00 | 0.00 | 0.00 |
| Offsite Worker | 444850 | 3767300 | 0.00 | 0.00 | 0.00 | 0.00 | 0.00 | 0.00 | 0.00 |
| Offsite Worker | 444900 | 3767300 | 0.00 | 0.00 | 0.00 | 0.00 | 0.00 | 0.00 | 0.00 |
| Offsite Worker | 444050 | 3767350 | 0.00 | 0.00 | 0.00 | 0.00 | 0.00 | 0.00 | 0.00 |
| Offsite Worker | 444100 | 3767350 | 0.00 | 0.00 | 0.00 | 0.00 | 0.00 | 0.00 | 0.00 |
| Offsite Worker | 444150 | 3767350 | 0.00 | 0.00 | 0.00 | 0.00 | 0.00 | 0.00 | 0.00 |
| Offsite Worker | 444200 | 3767350 | 0.00 | 0.00 | 0.00 | 0.00 | 0.00 | 0.00 | 0.00 |
| Offsite Worker | 444250 | 3767350 | 0.00 | 0.00 | 0.00 | 0.00 | 0.00 | 0.00 | 0.00 |
| Offsite Worker | 444300 | 3767350 | 0.00 | 0.00 | 0.00 | 0.00 | 0.00 | 0.00 | 0.00 |
| Offsite Worker | 444350 | 3767350 | 0.00 | 0.00 | 0.00 | 0.00 | 0.00 | 0.00 | 0.00 |
| Offsite Worker | 444400 | 3767350 | 0.00 | 0.00 | 0.00 | 0.00 | 0.00 | 0.00 | 0.00 |
| Offsite Worker | 444450 | 3767350 | 0.00 | 0.00 | 0.00 | 0.00 | 0.00 | 0.00 | 0.00 |
| 2 WOLKE        | 130    | 2.2,330 | 0.00 | 3.00 | 0.00 | 0.00 | 3.50 | 5.50 | 0.50 |

| 0.00           | 444500 | 2767250 | 0.00 | 0.00 | 0.00 | 0.00 | 0.00 | 0.00 | 0.00 |
|----------------|--------|---------|------|------|------|------|------|------|------|
| Offsite Worker | 444500 | 3767350 | 0.00 | 0.00 | 0.00 | 0.00 | 0.00 | 0.00 | 0.00 |
| Offsite Worker | 444550 | 3767350 | 0.00 | 0.00 | 0.00 | 0.00 | 0.00 | 0.00 | 0.00 |
| Offsite Worker | 444600 | 3767350 | 0.00 | 0.00 | 0.00 | 0.00 | 0.00 | 0.00 | 0.00 |
| Offsite Worker | 444650 | 3767350 | 0.00 | 0.00 | 0.00 | 0.00 | 0.00 | 0.00 | 0.00 |
| Offsite Worker | 444700 | 3767350 | 0.00 | 0.00 | 0.00 | 0.00 | 0.00 | 0.00 | 0.00 |
| Offsite Worker | 444750 | 3767350 | 0.00 | 0.00 | 0.00 | 0.00 | 0.00 | 0.00 | 0.00 |
| Offsite Worker | 444050 | 3767400 | 0.00 | 0.00 | 0.00 | 0.00 | 0.00 | 0.00 | 0.00 |
| Offsite Worker | 444100 | 3767400 | 0.00 | 0.00 | 0.00 | 0.00 | 0.00 | 0.00 | 0.00 |
| Offsite Worker | 444150 | 3767400 | 0.00 | 0.00 | 0.00 | 0.00 | 0.00 | 0.00 | 0.00 |
|                |        |         |      |      |      |      |      |      |      |
| Offsite Worker | 444200 | 3767400 | 0.00 | 0.00 | 0.00 | 0.00 | 0.00 | 0.00 | 0.00 |
| Offsite Worker | 444250 | 3767400 | 0.00 | 0.00 | 0.00 | 0.00 | 0.00 | 0.00 | 0.00 |
| Offsite Worker | 444300 | 3767400 | 0.00 | 0.00 | 0.00 | 0.00 | 0.00 | 0.00 | 0.00 |
| Offsite Worker | 444350 | 3767400 | 0.00 | 0.00 | 0.00 | 0.00 | 0.00 | 0.00 | 0.00 |
| Offsite Worker | 444400 | 3767400 | 0.00 | 0.00 | 0.00 | 0.00 | 0.00 | 0.00 | 0.00 |
| Offsite Worker | 444450 | 3767400 | 0.00 | 0.00 | 0.00 | 0.00 | 0.00 | 0.00 | 0.00 |
| Offsite Worker | 444500 | 3767400 | 0.00 | 0.00 | 0.00 | 0.00 | 0.00 | 0.00 | 0.00 |
| Offsite Worker | 444550 | 3767400 | 0.00 | 0.00 | 0.00 | 0.00 | 0.00 | 0.00 | 0.00 |
| Offsite Worker | 444600 | 3767400 | 0.00 | 0.00 | 0.00 | 0.00 | 0.00 | 0.00 | 0.00 |
| Offsite Worker | 444650 | 3767400 | 0.00 | 0.00 | 0.00 | 0.00 | 0.00 | 0.00 | 0.00 |
| Offsite Worker | 444050 | 3767450 | 0.00 | 0.00 | 0.00 | 0.00 | 0.00 | 0.00 | 0.00 |
| Offsite Worker | 444100 | 3767450 | 0.00 | 0.00 | 0.00 | 0.00 | 0.00 | 0.00 | 0.00 |
|                |        |         |      |      |      |      |      |      |      |
| Offsite Worker | 444150 | 3767450 | 0.00 | 0.00 | 0.00 | 0.00 | 0.00 | 0.00 | 0.00 |
| Offsite Worker | 444200 | 3767450 | 0.00 | 0.00 | 0.00 | 0.00 | 0.00 | 0.00 | 0.00 |
| Offsite Worker | 444250 | 3767450 | 0.00 | 0.00 | 0.00 | 0.00 | 0.00 | 0.00 | 0.00 |
| Offsite Worker | 444300 | 3767450 | 0.00 | 0.00 | 0.00 | 0.00 | 0.00 | 0.00 | 0.00 |
| Offsite Worker | 444350 | 3767450 | 0.00 | 0.00 | 0.00 | 0.00 | 0.00 | 0.00 | 0.00 |
| Offsite Worker | 444400 | 3767450 | 0.00 | 0.00 | 0.00 | 0.00 | 0.00 | 0.00 | 0.00 |
| Offsite Worker | 444450 | 3767450 | 0.00 | 0.00 | 0.00 | 0.00 | 0.00 | 0.00 | 0.00 |
| Offsite Worker | 444500 | 3767450 | 0.00 | 0.00 | 0.00 | 0.00 | 0.00 | 0.00 | 0.00 |
| Offsite Worker | 444550 | 3767450 | 0.00 | 0.00 | 0.00 | 0.00 | 0.00 | 0.00 | 0.00 |
| Offsite Worker | 444050 | 3767500 | 0.00 | 0.00 | 0.00 | 0.00 | 0.00 | 0.00 | 0.00 |
| Offsite Worker | 444100 | 3767500 | 0.00 | 0.00 | 0.00 | 0.00 | 0.00 | 0.00 | 0.00 |
| Offsite Worker | 444150 | 3767500 | 0.00 | 0.00 | 0.00 | 0.00 | 0.00 | 0.00 | 0.00 |
| Offsite Worker | 444200 | 3767500 | 0.00 | 0.00 | 0.00 | 0.00 | 0.00 | 0.00 | 0.00 |
| Offsite Worker | 444250 | 3767500 | 0.00 | 0.00 | 0.00 | 0.00 | 0.00 | 0.00 | 0.00 |
|                |        |         |      |      |      |      |      |      |      |
| Offsite Worker | 444300 | 3767500 | 0.00 | 0.00 | 0.00 | 0.00 | 0.00 | 0.00 | 0.00 |
| Offsite Worker | 444350 | 3767500 | 0.00 | 0.00 | 0.00 | 0.00 | 0.00 | 0.00 | 0.00 |
| Offsite Worker | 444400 | 3767500 | 0.00 | 0.00 | 0.00 | 0.00 | 0.00 | 0.00 | 0.00 |
| Offsite Worker | 444050 | 3767550 | 0.00 | 0.00 | 0.00 | 0.00 | 0.00 | 0.00 | 0.00 |
| Offsite Worker | 444100 | 3767550 | 0.00 | 0.00 | 0.00 | 0.00 | 0.00 | 0.00 | 0.00 |
| Offsite Worker | 444150 | 3767550 | 0.00 | 0.00 | 0.00 | 0.00 | 0.00 | 0.00 | 0.00 |
| Offsite Worker | 444200 | 3767550 | 0.00 | 0.00 | 0.00 | 0.00 | 0.00 | 0.00 | 0.00 |
| Offsite Worker | 444250 | 3767550 | 0.00 | 0.00 | 0.00 | 0.00 | 0.00 | 0.00 | 0.00 |
| Offsite Worker | 444300 | 3767550 | 0.00 | 0.00 | 0.00 | 0.00 | 0.00 | 0.00 | 0.00 |
| Offsite Worker | 444050 | 3767600 | 0.00 | 0.00 | 0.00 | 0.00 | 0.00 | 0.00 | 0.00 |
| Offsite Worker | 444100 | 3767600 | 0.00 | 0.00 | 0.00 | 0.00 | 0.00 | 0.00 | 0.00 |
| Offsite Worker | 444150 | 3767600 | 0.00 | 0.00 | 0.00 | 0.00 | 0.00 | 0.00 | 0.00 |
| Offsite Worker | 444050 | 3767650 | 0.00 | 0.00 | 0.00 | 0.00 | 0.00 | 0.00 | 0.00 |
|                |        |         |      |      |      |      |      |      |      |
| Offsite Worker | 445300 | 3766800 | 0.00 | 0.00 | 0.00 | 0.00 | 0.00 | 0.00 | 0.00 |
| Offsite Worker | 445350 | 3766800 | 0.00 | 0.00 | 0.00 | 0.00 | 0.00 | 0.00 | 0.00 |
| Offsite Worker | 445400 | 3766800 | 0.00 | 0.00 | 0.00 | 0.00 | 0.00 | 0.00 | 0.00 |
| Offsite Worker | 445450 | 3766800 | 0.00 | 0.00 | 0.00 | 0.00 | 0.00 | 0.00 | 0.00 |
| Offsite Worker | 445500 | 3766800 | 0.00 | 0.00 | 0.00 | 0.00 | 0.00 | 0.00 | 0.00 |
| Offsite Worker | 445550 | 3766800 | 0.00 | 0.00 | 0.00 | 0.00 | 0.00 | 0.00 | 0.00 |
| Offsite Worker | 445600 | 3766800 | 0.00 | 0.00 | 0.00 | 0.00 | 0.00 | 0.00 | 0.00 |
| Offsite Worker | 445650 | 3766800 | 0.00 | 0.00 | 0.00 | 0.00 | 0.00 | 0.00 | 0.00 |
| Offsite Worker | 445700 | 3766800 | 0.00 | 0.00 | 0.00 | 0.00 | 0.00 | 0.00 | 0.00 |
| Offsite Worker | 445750 | 3766800 | 0.00 | 0.00 | 0.00 | 0.00 | 0.00 | 0.00 | 0.00 |
|                |        |         |      |      |      |      |      |      | 2.23 |

| Office Mandage | 445000 | 2766000 | 0.00 | 0.00 | 0.00 | 0.00 | 0.00 | 0.00 | 0.00 |
|----------------|--------|---------|------|------|------|------|------|------|------|
| Offsite Worker | 445800 | 3766800 | 0.00 | 0.00 | 0.00 | 0.00 | 0.00 | 0.00 | 0.00 |
| Offsite Worker | 445850 | 3766800 | 0.00 | 0.00 | 0.00 | 0.00 | 0.00 | 0.00 | 0.00 |
| Offsite Worker | 445900 | 3766800 | 0.00 | 0.00 | 0.00 | 0.00 | 0.00 | 0.00 | 0.00 |
| Offsite Worker | 445950 | 3766800 | 0.00 | 0.00 | 0.00 | 0.00 | 0.00 | 0.00 | 0.00 |
| Offsite Worker | 446000 | 3766800 | 0.00 | 0.00 | 0.00 | 0.00 | 0.00 | 0.00 | 0.00 |
| Offsite Worker | 446050 | 3766800 | 0.00 | 0.00 | 0.00 | 0.00 | 0.00 | 0.00 | 0.00 |
| Offsite Worker | 446100 | 3766800 | 0.00 | 0.00 | 0.00 | 0.00 | 0.00 | 0.00 | 0.00 |
| Offsite Worker | 446150 | 3766800 | 0.00 | 0.00 | 0.00 | 0.00 | 0.00 | 0.00 | 0.00 |
| Offsite Worker | 445300 | 3766850 | 0.00 | 0.00 | 0.00 | 0.00 | 0.00 | 0.00 | 0.00 |
| Offsite Worker | 445350 | 3766850 | 0.00 | 0.00 | 0.00 | 0.00 | 0.00 | 0.00 | 0.00 |
| Offsite Worker | 445400 | 3766850 | 0.00 | 0.00 | 0.00 | 0.00 | 0.00 | 0.00 | 0.00 |
|                |        |         |      |      |      |      |      |      |      |
| Offsite Worker | 445450 | 3766850 | 0.00 | 0.00 | 0.00 | 0.00 | 0.00 | 0.00 | 0.00 |
| Offsite Worker | 445500 | 3766850 | 0.00 | 0.00 | 0.00 | 0.00 | 0.00 | 0.00 | 0.00 |
| Offsite Worker | 445550 | 3766850 | 0.00 | 0.00 | 0.00 | 0.00 | 0.00 | 0.00 | 0.00 |
| Offsite Worker | 445600 | 3766850 | 0.00 | 0.00 | 0.00 | 0.00 | 0.00 | 0.00 | 0.00 |
| Offsite Worker | 445650 | 3766850 | 0.00 | 0.00 | 0.00 | 0.00 | 0.00 | 0.00 | 0.00 |
| Offsite Worker | 445700 | 3766850 | 0.00 | 0.00 | 0.00 | 0.00 | 0.00 | 0.00 | 0.00 |
| Offsite Worker | 445750 | 3766850 | 0.00 | 0.00 | 0.00 | 0.00 | 0.00 | 0.00 | 0.00 |
| Offsite Worker | 445800 | 3766850 | 0.00 | 0.00 | 0.00 | 0.00 | 0.00 | 0.00 | 0.00 |
| Offsite Worker | 445850 | 3766850 | 0.00 | 0.00 | 0.00 | 0.00 | 0.00 | 0.00 | 0.00 |
| Offsite Worker | 445900 | 3766850 | 0.00 | 0.00 | 0.00 | 0.00 | 0.00 | 0.00 | 0.00 |
| Offsite Worker | 445950 | 3766850 | 0.00 | 0.00 | 0.00 | 0.00 | 0.00 | 0.00 | 0.00 |
| Offsite Worker | 446000 | 3766850 | 0.00 | 0.00 | 0.00 | 0.00 | 0.00 | 0.00 | 0.00 |
| Offsite Worker | 445300 | 3766900 | 0.00 | 0.00 | 0.00 | 0.00 | 0.00 | 0.00 | 0.00 |
| Offsite Worker | 445350 | 3766900 | 0.00 | 0.00 | 0.00 | 0.00 | 0.00 | 0.00 | 0.00 |
|                | 445400 |         | 0.00 | 0.00 | 0.00 | 0.00 | 0.00 | 0.00 | 0.00 |
| Offsite Worker |        | 3766900 |      |      |      |      |      |      |      |
| Offsite Worker | 445450 | 3766900 | 0.00 | 0.00 | 0.00 | 0.00 | 0.00 | 0.00 | 0.00 |
| Offsite Worker | 445500 | 3766900 | 0.00 | 0.00 | 0.00 | 0.00 | 0.00 | 0.00 | 0.00 |
| Offsite Worker | 445550 | 3766900 | 0.00 | 0.00 | 0.00 | 0.00 | 0.00 | 0.00 | 0.00 |
| Offsite Worker | 445600 | 3766900 | 0.00 | 0.00 | 0.00 | 0.00 | 0.00 | 0.00 | 0.00 |
| Offsite Worker | 445650 | 3766900 | 0.00 | 0.00 | 0.00 | 0.00 | 0.00 | 0.00 | 0.00 |
| Offsite Worker | 445700 | 3766900 | 0.00 | 0.00 | 0.00 | 0.00 | 0.00 | 0.00 | 0.00 |
| Offsite Worker | 445750 | 3766900 | 0.00 | 0.00 | 0.00 | 0.00 | 0.00 | 0.00 | 0.00 |
| Offsite Worker | 445800 | 3766900 | 0.00 | 0.00 | 0.00 | 0.00 | 0.00 | 0.00 | 0.00 |
| Offsite Worker | 445850 | 3766900 | 0.00 | 0.00 | 0.00 | 0.00 | 0.00 | 0.00 | 0.00 |
| Offsite Worker | 446100 | 3766900 | 0.00 | 0.00 | 0.00 | 0.00 | 0.00 | 0.00 | 0.00 |
| Offsite Worker | 446150 | 3766900 | 0.00 | 0.00 | 0.00 | 0.00 | 0.00 | 0.00 | 0.00 |
| Offsite Worker | 445300 | 3766950 | 0.00 | 0.00 | 0.00 | 0.00 | 0.00 | 0.00 | 0.00 |
| Offsite Worker | 445350 | 3766950 | 0.00 | 0.00 | 0.00 | 0.00 | 0.00 | 0.00 | 0.00 |
| Offsite Worker | 445400 | 3766950 | 0.00 | 0.00 | 0.00 | 0.00 | 0.00 | 0.00 | 0.00 |
| Offsite Worker | 445450 | 3766950 | 0.00 | 0.00 | 0.00 | 0.00 | 0.00 | 0.00 | 0.00 |
| Offsite Worker | 445500 | 3766950 | 0.00 | 0.00 | 0.00 | 0.00 | 0.00 | 0.00 | 0.00 |
|                |        |         |      |      |      |      |      |      |      |
| Offsite Worker | 445550 | 3766950 | 0.00 | 0.00 | 0.00 | 0.00 | 0.00 | 0.00 | 0.00 |
| Offsite Worker | 445600 | 3766950 | 0.00 | 0.00 | 0.00 | 0.00 | 0.00 | 0.00 | 0.00 |
| Offsite Worker | 445650 | 3766950 | 0.00 | 0.00 | 0.00 | 0.00 | 0.00 | 0.00 | 0.00 |
| Offsite Worker | 445700 | 3766950 | 0.00 | 0.00 | 0.00 | 0.00 | 0.00 | 0.00 | 0.00 |
| Offsite Worker | 445750 | 3766950 | 0.00 | 0.00 | 0.00 | 0.00 | 0.00 | 0.00 | 0.00 |
| Offsite Worker | 445950 | 3766950 | 0.00 | 0.00 | 0.00 | 0.00 | 0.00 | 0.00 | 0.00 |
| Offsite Worker | 446000 | 3766950 | 0.00 | 0.00 | 0.00 | 0.00 | 0.00 | 0.00 | 0.00 |
| Offsite Worker | 446050 | 3766950 | 0.00 | 0.00 | 0.00 | 0.00 | 0.00 | 0.00 | 0.00 |
| Offsite Worker | 446100 | 3766950 | 0.00 | 0.00 | 0.00 | 0.00 | 0.00 | 0.00 | 0.00 |
| Offsite Worker | 446150 | 3766950 | 0.00 | 0.00 | 0.00 | 0.00 | 0.00 | 0.00 | 0.00 |
| Offsite Worker | 445300 | 3767000 | 0.00 | 0.00 | 0.00 | 0.00 | 0.00 | 0.00 | 0.00 |
| Offsite Worker | 445350 | 3767000 | 0.00 | 0.00 | 0.00 | 0.00 | 0.00 | 0.00 | 0.00 |
| Offsite Worker | 445400 | 3767000 | 0.00 | 0.00 | 0.00 | 0.00 | 0.00 | 0.00 | 0.00 |
| Offsite Worker | 445450 | 3767000 | 0.00 | 0.00 | 0.00 | 0.00 | 0.00 | 0.00 | 0.00 |
| Offsite Worker |        |         |      |      | 0.00 | 0.00 | 0.00 | 0.00 | 0.00 |
|                | 445500 | 3767000 | 0.00 | 0.00 |      |      |      |      |      |
| Offsite Worker | 445550 | 3767000 | 0.00 | 0.00 | 0.00 | 0.00 | 0.00 | 0.00 | 0.00 |
|                |        |         |      |      |      |      |      |      |      |

| Official Marillan | 445600 | 2767000 | 0.00 | 0.00 | 0.00 | 0.00     | 0.00 | 0.00 | 0.00 |
|-------------------|--------|---------|------|------|------|----------|------|------|------|
| Offsite Worker    | 445600 | 3767000 | 0.00 | 0.00 | 0.00 | 0.00     | 0.00 | 0.00 | 0.00 |
| Offsite Worker    | 445650 | 3767000 | 0.00 | 0.00 | 0.00 | 0.00     | 0.00 | 0.00 | 0.00 |
| Offsite Worker    | 445850 | 3767000 | 0.00 | 0.00 | 0.00 | 0.00     | 0.00 | 0.00 | 0.00 |
| Offsite Worker    | 445900 | 3767000 | 0.00 | 0.00 | 0.00 | 0.00     | 0.00 | 0.00 | 0.00 |
| Offsite Worker    | 445950 | 3767000 | 0.00 | 0.00 | 0.00 | 0.00     | 0.00 | 0.00 | 0.00 |
| Offsite Worker    | 446000 | 3767000 | 0.00 | 0.00 | 0.00 | 0.00     | 0.00 | 0.00 | 0.00 |
| Offsite Worker    | 446050 | 3767000 | 0.00 | 0.00 | 0.00 | 0.00     | 0.00 | 0.00 | 0.00 |
| Offsite Worker    | 446100 | 3767000 | 0.00 | 0.00 | 0.00 | 0.00     | 0.00 | 0.00 | 0.00 |
| Offsite Worker    | 446150 | 3767000 | 0.00 | 0.00 | 0.00 | 0.00     | 0.00 | 0.00 | 0.00 |
| Offsite Worker    | 445300 | 3767050 | 0.00 | 0.00 | 0.00 | 0.00     | 0.00 | 0.00 | 0.00 |
| Offsite Worker    | 445350 | 3767050 | 0.00 | 0.00 | 0.00 | 0.00     | 0.00 | 0.00 | 0.00 |
|                   |        |         |      |      |      |          |      |      |      |
| Offsite Worker    | 445400 | 3767050 | 0.00 | 0.00 | 0.00 | 0.00     | 0.00 | 0.00 | 0.00 |
| Offsite Worker    | 445450 | 3767050 | 0.00 | 0.00 | 0.00 | 0.00     | 0.00 | 0.00 | 0.00 |
| Offsite Worker    | 445500 | 3767050 | 0.00 | 0.00 | 0.00 | 0.00     | 0.00 | 0.00 | 0.00 |
| Offsite Worker    | 445750 | 3767050 | 0.00 | 0.00 | 0.00 | 0.00     | 0.00 | 0.00 | 0.00 |
| Offsite Worker    | 445800 | 3767050 | 0.00 | 0.00 | 0.00 | 0.00     | 0.00 | 0.00 | 0.00 |
| Offsite Worker    | 445850 | 3767050 | 0.00 | 0.00 | 0.00 | 0.00     | 0.00 | 0.00 | 0.00 |
| Offsite Worker    | 445900 | 3767050 | 0.00 | 0.00 | 0.00 | 0.00     | 0.00 | 0.00 | 0.00 |
| Offsite Worker    | 445950 | 3767050 | 0.00 | 0.00 | 0.00 | 0.00     | 0.00 | 0.00 | 0.00 |
| Offsite Worker    | 446000 | 3767050 | 0.00 | 0.00 | 0.00 | 0.00     | 0.00 | 0.00 | 0.00 |
| Offsite Worker    | 446050 | 3767050 | 0.00 | 0.00 | 0.00 | 0.00     | 0.00 | 0.00 | 0.00 |
| Offsite Worker    | 446100 | 3767050 | 0.00 | 0.00 | 0.00 | 0.00     | 0.00 | 0.00 | 0.00 |
| Offsite Worker    | 446150 | 3767050 | 0.00 | 0.00 | 0.00 | 0.00     | 0.00 | 0.00 | 0.00 |
| Offsite Worker    | 445300 | 3767100 | 0.00 | 0.00 | 0.00 | 0.00     | 0.00 | 0.00 | 0.00 |
| Offsite Worker    | 445350 | 3767100 | 0.00 | 0.00 | 0.00 | 0.00     | 0.00 | 0.00 | 0.00 |
| Offsite Worker    | 445600 | 3767100 | 0.00 | 0.00 | 0.00 | 0.00     | 0.00 | 0.00 | 0.00 |
| Offsite Worker    | 445650 | 3767100 | 0.00 | 0.00 | 0.00 | 0.00     | 0.00 | 0.00 | 0.00 |
|                   |        |         |      |      |      |          |      |      |      |
| Offsite Worker    | 445700 | 3767100 | 0.00 | 0.00 | 0.00 | 0.00     | 0.00 | 0.00 | 0.00 |
| Offsite Worker    | 445750 | 3767100 | 0.00 | 0.00 | 0.00 | 0.00     | 0.00 | 0.00 | 0.00 |
| Offsite Worker    | 445800 | 3767100 | 0.00 | 0.00 | 0.00 | 0.00     | 0.00 | 0.00 | 0.00 |
| Offsite Worker    | 445850 | 3767100 | 0.00 | 0.00 | 0.00 | 0.00     | 0.00 | 0.00 | 0.00 |
| Offsite Worker    | 445900 | 3767100 | 0.00 | 0.00 | 0.00 | 0.00     | 0.00 | 0.00 | 0.00 |
| Offsite Worker    | 445950 | 3767100 | 0.00 | 0.00 | 0.00 | 0.00     | 0.00 | 0.00 | 0.00 |
| Offsite Worker    | 446000 | 3767100 | 0.00 | 0.00 | 0.00 | 0.00     | 0.00 | 0.00 | 0.00 |
| Offsite Worker    | 446050 | 3767100 | 0.00 | 0.00 | 0.00 | 0.00     | 0.00 | 0.00 | 0.00 |
| Offsite Worker    | 446100 | 3767100 | 0.00 | 0.00 | 0.00 | 0.00     | 0.00 | 0.00 | 0.00 |
| Offsite Worker    | 446150 | 3767100 | 0.00 | 0.00 | 0.00 | 0.00     | 0.00 | 0.00 | 0.00 |
| Offsite Worker    | 445450 | 3767150 | 0.00 | 0.00 | 0.00 | 0.00     | 0.00 | 0.00 | 0.00 |
| Offsite Worker    | 445500 | 3767150 | 0.00 | 0.00 | 0.00 | 0.00     | 0.00 | 0.00 | 0.00 |
| Offsite Worker    | 445550 | 3767150 | 0.00 | 0.00 | 0.00 | 0.00     | 0.00 | 0.00 | 0.00 |
| Offsite Worker    | 445600 | 3767150 | 0.00 | 0.00 | 0.00 | 0.00     | 0.00 | 0.00 | 0.00 |
| Offsite Worker    | 445650 | 3767150 | 0.00 | 0.00 | 0.00 | 0.00     | 0.00 | 0.00 | 0.00 |
| Offsite Worker    | 445700 | 3767150 | 0.00 | 0.00 | 0.00 | 0.00     | 0.00 | 0.00 | 0.00 |
| Offsite Worker    | 445750 | 3767150 | 0.00 | 0.00 | 0.00 | 0.00     | 0.00 | 0.00 | 0.00 |
| Offsite Worker    | 445800 | 3767150 | 0.00 | 0.00 | 0.00 | 0.00     | 0.00 | 0.00 | 0.00 |
| Offsite Worker    | 445850 | 3767150 | 0.00 | 0.00 | 0.00 | 0.00     | 0.00 | 0.00 | 0.00 |
|                   |        |         |      |      |      |          |      |      |      |
| Offsite Worker    | 445900 | 3767150 | 0.00 | 0.00 | 0.00 | 0.00     | 0.00 | 0.00 | 0.00 |
| Offsite Worker    | 445950 | 3767150 | 0.00 | 0.00 | 0.00 | 0.00     | 0.00 | 0.00 | 0.00 |
| Offsite Worker    | 446000 | 3767150 | 0.00 | 0.00 | 0.00 | 0.00     | 0.00 | 0.00 | 0.00 |
| Offsite Worker    | 446050 | 3767150 | 0.00 | 0.00 | 0.00 | 0.00     | 0.00 | 0.00 | 0.00 |
| Offsite Worker    | 446100 | 3767150 | 0.00 | 0.00 | 0.00 | 0.00     | 0.00 | 0.00 | 0.00 |
| Offsite Worker    | 446150 | 3767150 | 0.00 | 0.00 | 0.00 | 0.00     | 0.00 | 0.00 | 0.00 |
| Offsite Worker    | 445350 | 3767200 | 0.00 | 0.00 | 0.00 | 0.00     | 0.00 | 0.00 | 0.00 |
| Offsite Worker    | 445400 | 3767200 | 0.00 | 0.00 | 0.00 | 0.00     | 0.00 | 0.00 | 0.00 |
| Offsite Worker    | 445450 | 3767200 | 0.00 | 0.00 | 0.00 | 0.00     | 0.00 | 0.00 | 0.00 |
| Offsite Worker    | 445500 | 3767200 | 0.00 | 0.00 | 0.00 | 0.00     | 0.00 | 0.00 | 0.00 |
| Offsite Worker    | 445550 | 3767200 | 0.00 | 0.00 | 0.00 | 0.00     | 0.00 | 0.00 | 0.00 |
| Offsite Worker    | 445600 | 3767200 | 0.00 | 0.00 | 0.00 | 0.00     | 0.00 | 0.00 | 0.00 |
|                   |        |         |      |      |      | <b>.</b> |      |      | 2.23 |

| Office March   | 445650 | 2767200 | 0.00 | 0.00 | 0.00 | 0.00 | 0.00 | 0.00 | 0.00 |
|----------------|--------|---------|------|------|------|------|------|------|------|
| Offsite Worker | 445650 | 3767200 | 0.00 | 0.00 | 0.00 | 0.00 | 0.00 | 0.00 | 0.00 |
| Offsite Worker | 445700 | 3767200 | 0.00 | 0.00 | 0.00 | 0.00 | 0.00 | 0.00 | 0.00 |
| Offsite Worker | 445750 | 3767200 | 0.00 | 0.00 | 0.00 | 0.00 | 0.00 | 0.00 | 0.00 |
| Offsite Worker | 445800 | 3767200 | 0.00 | 0.00 | 0.00 | 0.00 | 0.00 | 0.00 | 0.00 |
| Offsite Worker | 445850 | 3767200 | 0.00 | 0.00 | 0.00 | 0.00 | 0.00 | 0.00 | 0.00 |
| Offsite Worker | 445900 | 3767200 | 0.00 | 0.00 | 0.00 | 0.00 | 0.00 | 0.00 | 0.00 |
| Offsite Worker | 445950 | 3767200 | 0.00 | 0.00 | 0.00 | 0.00 | 0.00 | 0.00 | 0.00 |
| Offsite Worker | 446000 | 3767200 | 0.00 | 0.00 | 0.00 | 0.00 | 0.00 | 0.00 | 0.00 |
| Offsite Worker | 446050 | 3767200 | 0.00 | 0.00 | 0.00 | 0.00 | 0.00 | 0.00 | 0.00 |
| Offsite Worker | 446100 | 3767200 | 0.00 | 0.00 | 0.00 | 0.00 | 0.00 | 0.00 | 0.00 |
| Offsite Worker | 446150 | 3767200 | 0.00 | 0.00 | 0.00 | 0.00 | 0.00 | 0.00 | 0.00 |
|                |        |         |      |      |      |      |      |      |      |
| Offsite Worker | 445300 | 3767250 | 0.00 | 0.00 | 0.00 | 0.00 | 0.00 | 0.00 | 0.00 |
| Offsite Worker | 445350 | 3767250 | 0.00 | 0.00 | 0.00 | 0.00 | 0.00 | 0.00 | 0.00 |
| Offsite Worker | 445400 | 3767250 | 0.00 | 0.00 | 0.00 | 0.00 | 0.00 | 0.00 | 0.00 |
| Offsite Worker | 445450 | 3767250 | 0.00 | 0.00 | 0.00 | 0.00 | 0.00 | 0.00 | 0.00 |
| Offsite Worker | 445500 | 3767250 | 0.00 | 0.00 | 0.00 | 0.00 | 0.00 | 0.00 | 0.00 |
| Offsite Worker | 445550 | 3767250 | 0.00 | 0.00 | 0.00 | 0.00 | 0.00 | 0.00 | 0.00 |
| Offsite Worker | 445600 | 3767250 | 0.00 | 0.00 | 0.00 | 0.00 | 0.00 | 0.00 | 0.00 |
| Offsite Worker | 445650 | 3767250 | 0.00 | 0.00 | 0.00 | 0.00 | 0.00 | 0.00 | 0.00 |
| Offsite Worker | 445700 | 3767250 | 0.00 | 0.00 | 0.00 | 0.00 | 0.00 | 0.00 | 0.00 |
| Offsite Worker | 445750 | 3767250 | 0.00 | 0.00 | 0.00 | 0.00 | 0.00 | 0.00 | 0.00 |
| Offsite Worker | 445800 | 3767250 | 0.00 | 0.00 | 0.00 | 0.00 | 0.00 | 0.00 | 0.00 |
| Offsite Worker | 445850 | 3767250 | 0.00 | 0.00 | 0.00 | 0.00 | 0.00 | 0.00 | 0.00 |
| Offsite Worker | 445900 | 3767250 | 0.00 | 0.00 | 0.00 | 0.00 | 0.00 | 0.00 | 0.00 |
| Offsite Worker | 445950 | 3767250 | 0.00 | 0.00 | 0.00 | 0.00 | 0.00 | 0.00 | 0.00 |
|                |        |         |      |      |      |      |      |      |      |
| Offsite Worker | 446000 | 3767250 | 0.00 | 0.00 | 0.00 | 0.00 | 0.00 | 0.00 | 0.00 |
| Offsite Worker | 446050 | 3767250 | 0.00 | 0.00 | 0.00 | 0.00 | 0.00 | 0.00 | 0.00 |
| Offsite Worker | 446100 | 3767250 | 0.00 | 0.00 | 0.00 | 0.00 | 0.00 | 0.00 | 0.00 |
| Offsite Worker | 446150 | 3767250 | 0.00 | 0.00 | 0.00 | 0.00 | 0.00 | 0.00 | 0.00 |
| Offsite Worker | 445300 | 3767300 | 0.00 | 0.00 | 0.00 | 0.00 | 0.00 | 0.00 | 0.00 |
| Offsite Worker | 445350 | 3767300 | 0.00 | 0.00 | 0.00 | 0.00 | 0.00 | 0.00 | 0.00 |
| Offsite Worker | 445400 | 3767300 | 0.00 | 0.00 | 0.00 | 0.00 | 0.00 | 0.00 | 0.00 |
| Offsite Worker | 445450 | 3767300 | 0.00 | 0.00 | 0.00 | 0.00 | 0.00 | 0.00 | 0.00 |
| Offsite Worker | 445500 | 3767300 | 0.00 | 0.00 | 0.00 | 0.00 | 0.00 | 0.00 | 0.00 |
| Offsite Worker | 445550 | 3767300 | 0.00 | 0.00 | 0.00 | 0.00 | 0.00 | 0.00 | 0.00 |
| Offsite Worker | 445600 | 3767300 | 0.00 | 0.00 | 0.00 | 0.00 | 0.00 | 0.00 | 0.00 |
| Offsite Worker | 445650 | 3767300 | 0.00 | 0.00 | 0.00 | 0.00 | 0.00 | 0.00 | 0.00 |
| Offsite Worker | 445700 | 3767300 | 0.00 | 0.00 | 0.00 | 0.00 | 0.00 | 0.00 | 0.00 |
| Offsite Worker | 445750 | 3767300 | 0.00 | 0.00 | 0.00 | 0.00 | 0.00 | 0.00 | 0.00 |
| Offsite Worker | 445800 | 3767300 | 0.00 | 0.00 | 0.00 | 0.00 | 0.00 | 0.00 | 0.00 |
| Offsite Worker |        | 3767300 | 0.00 | 0.00 | 0.00 | 0.00 | 0.00 | 0.00 | 0.00 |
|                | 445850 |         |      |      |      |      |      |      |      |
| Offsite Worker | 445900 | 3767300 | 0.00 | 0.00 | 0.00 | 0.00 | 0.00 | 0.00 | 0.00 |
| Offsite Worker | 445950 | 3767300 | 0.00 | 0.00 | 0.00 | 0.00 | 0.00 | 0.00 | 0.00 |
| Offsite Worker | 446000 | 3767300 | 0.00 | 0.00 | 0.00 | 0.00 | 0.00 | 0.00 | 0.00 |
| Offsite Worker | 446050 | 3767300 | 0.00 | 0.00 | 0.00 | 0.00 | 0.00 | 0.00 | 0.00 |
| Offsite Worker | 446100 | 3767300 | 0.00 | 0.00 | 0.00 | 0.00 | 0.00 | 0.00 | 0.00 |
| Offsite Worker | 446150 | 3767300 | 0.00 | 0.00 | 0.00 | 0.00 | 0.00 | 0.00 | 0.00 |
| Offsite Worker | 445300 | 3767350 | 0.00 | 0.00 | 0.00 | 0.00 | 0.00 | 0.00 | 0.00 |
| Offsite Worker | 445350 | 3767350 | 0.00 | 0.00 | 0.00 | 0.00 | 0.00 | 0.00 | 0.00 |
| Offsite Worker | 445400 | 3767350 | 0.00 | 0.00 | 0.00 | 0.00 | 0.00 | 0.00 | 0.00 |
| Offsite Worker | 445450 | 3767350 | 0.00 | 0.00 | 0.00 | 0.00 | 0.00 | 0.00 | 0.00 |
| Offsite Worker | 445500 | 3767350 | 0.00 | 0.00 | 0.00 | 0.00 | 0.00 | 0.00 | 0.00 |
| Offsite Worker | 445550 | 3767350 | 0.00 | 0.00 | 0.00 | 0.00 | 0.00 | 0.00 | 0.00 |
| Offsite Worker | 445550 | 3767350 |      | 0.00 | 0.00 | 0.00 | 0.00 | 0.00 | 0.00 |
|                |        |         | 0.00 |      |      |      |      |      |      |
| Offsite Worker | 445650 | 3767350 | 0.00 | 0.00 | 0.00 | 0.00 | 0.00 | 0.00 | 0.00 |
| Offsite Worker | 445700 | 3767350 | 0.00 | 0.00 | 0.00 | 0.00 | 0.00 | 0.00 | 0.00 |
| Offsite Worker | 445750 | 3767350 | 0.00 | 0.00 | 0.00 | 0.00 | 0.00 | 0.00 | 0.00 |
| Offsite Worker | 445800 | 3767350 | 0.00 | 0.00 | 0.00 | 0.00 | 0.00 | 0.00 | 0.00 |
|                |        |         |      |      |      |      |      |      |      |

| Office March   | 445050 | 2767250 | 0.00 | 0.00 | 0.00 | 0.00 | 0.00 | 0.00 | 0.00 |
|----------------|--------|---------|------|------|------|------|------|------|------|
| Offsite Worker | 445850 | 3767350 | 0.00 | 0.00 | 0.00 | 0.00 | 0.00 | 0.00 | 0.00 |
| Offsite Worker | 445900 | 3767350 | 0.00 | 0.00 | 0.00 | 0.00 | 0.00 | 0.00 | 0.00 |
| Offsite Worker | 445950 | 3767350 | 0.00 | 0.00 | 0.00 | 0.00 | 0.00 | 0.00 | 0.00 |
| Offsite Worker | 446000 | 3767350 | 0.00 | 0.00 | 0.00 | 0.00 | 0.00 | 0.00 | 0.00 |
| Offsite Worker | 446050 | 3767350 | 0.00 | 0.00 | 0.00 | 0.00 | 0.00 | 0.00 | 0.00 |
| Offsite Worker | 446100 | 3767350 | 0.00 | 0.00 | 0.00 | 0.00 | 0.00 | 0.00 | 0.00 |
| Offsite Worker | 446150 | 3767350 | 0.00 | 0.00 | 0.00 | 0.00 | 0.00 | 0.00 | 0.00 |
| Offsite Worker | 445300 | 3767400 | 0.00 | 0.00 | 0.00 | 0.00 | 0.00 | 0.00 | 0.00 |
| Offsite Worker | 445350 | 3767400 | 0.00 | 0.00 | 0.00 | 0.00 | 0.00 | 0.00 | 0.00 |
| Offsite Worker | 445400 | 3767400 | 0.00 | 0.00 | 0.00 | 0.00 | 0.00 | 0.00 | 0.00 |
| Offsite Worker | 445450 | 3767400 | 0.00 | 0.00 | 0.00 | 0.00 | 0.00 | 0.00 | 0.00 |
|                |        |         |      |      |      |      |      |      |      |
| Offsite Worker | 445500 | 3767400 | 0.00 | 0.00 | 0.00 | 0.00 | 0.00 | 0.00 | 0.00 |
| Offsite Worker | 445550 | 3767400 | 0.00 | 0.00 | 0.00 | 0.00 | 0.00 | 0.00 | 0.00 |
| Offsite Worker | 445600 | 3767400 | 0.00 | 0.00 | 0.00 | 0.00 | 0.00 | 0.00 | 0.00 |
| Offsite Worker | 445650 | 3767400 | 0.00 | 0.00 | 0.00 | 0.00 | 0.00 | 0.00 | 0.00 |
| Offsite Worker | 445700 | 3767400 | 0.00 | 0.00 | 0.00 | 0.00 | 0.00 | 0.00 | 0.00 |
| Offsite Worker | 445750 | 3767400 | 0.00 | 0.00 | 0.00 | 0.00 | 0.00 | 0.00 | 0.00 |
| Offsite Worker | 445800 | 3767400 | 0.00 | 0.00 | 0.00 | 0.00 | 0.00 | 0.00 | 0.00 |
| Offsite Worker | 445850 | 3767400 | 0.00 | 0.00 | 0.00 | 0.00 | 0.00 | 0.00 | 0.00 |
| Offsite Worker | 445900 | 3767400 | 0.00 | 0.00 | 0.00 | 0.00 | 0.00 | 0.00 | 0.00 |
| Offsite Worker | 445950 | 3767400 | 0.00 | 0.00 | 0.00 | 0.00 | 0.00 | 0.00 | 0.00 |
| Offsite Worker | 446000 | 3767400 | 0.00 | 0.00 | 0.00 | 0.00 | 0.00 | 0.00 | 0.00 |
| Offsite Worker | 446050 | 3767400 | 0.00 | 0.00 | 0.00 | 0.00 | 0.00 | 0.00 | 0.00 |
| Offsite Worker | 446100 | 3767400 | 0.00 | 0.00 | 0.00 | 0.00 | 0.00 | 0.00 | 0.00 |
| Offsite Worker | 446150 | 3767400 | 0.00 | 0.00 | 0.00 | 0.00 | 0.00 | 0.00 | 0.00 |
| Offsite Worker | 445300 | 3767450 | 0.00 | 0.00 | 0.00 | 0.00 | 0.00 | 0.00 | 0.00 |
|                |        |         |      |      |      |      |      |      |      |
| Offsite Worker | 445350 | 3767450 | 0.00 | 0.00 | 0.00 | 0.00 | 0.00 | 0.00 | 0.00 |
| Offsite Worker | 445400 | 3767450 | 0.00 | 0.00 | 0.00 | 0.00 | 0.00 | 0.00 | 0.00 |
| Offsite Worker | 445450 | 3767450 | 0.00 | 0.00 | 0.00 | 0.00 | 0.00 | 0.00 | 0.00 |
| Offsite Worker | 445500 | 3767450 | 0.00 | 0.00 | 0.00 | 0.00 | 0.00 | 0.00 | 0.00 |
| Offsite Worker | 445550 | 3767450 | 0.00 | 0.00 | 0.00 | 0.00 | 0.00 | 0.00 | 0.00 |
| Offsite Worker | 445600 | 3767450 | 0.00 | 0.00 | 0.00 | 0.00 | 0.00 | 0.00 | 0.00 |
| Offsite Worker | 445650 | 3767450 | 0.00 | 0.00 | 0.00 | 0.00 | 0.00 | 0.00 | 0.00 |
| Offsite Worker | 445700 | 3767450 | 0.00 | 0.00 | 0.00 | 0.00 | 0.00 | 0.00 | 0.00 |
| Offsite Worker | 445750 | 3767450 | 0.00 | 0.00 | 0.00 | 0.00 | 0.00 | 0.00 | 0.00 |
| Offsite Worker | 445800 | 3767450 | 0.00 | 0.00 | 0.00 | 0.00 | 0.00 | 0.00 | 0.00 |
| Offsite Worker | 445850 | 3767450 | 0.00 | 0.00 | 0.00 | 0.00 | 0.00 | 0.00 | 0.00 |
| Offsite Worker | 445900 | 3767450 | 0.00 | 0.00 | 0.00 | 0.00 | 0.00 | 0.00 | 0.00 |
| Offsite Worker | 445950 | 3767450 | 0.00 | 0.00 | 0.00 | 0.00 | 0.00 | 0.00 | 0.00 |
| Offsite Worker | 446000 | 3767450 | 0.00 | 0.00 | 0.00 | 0.00 | 0.00 | 0.00 | 0.00 |
| Offsite Worker | 446050 | 3767450 | 0.00 | 0.00 | 0.00 | 0.00 | 0.00 | 0.00 | 0.00 |
| Offsite Worker | 446100 | 3767450 | 0.00 | 0.00 | 0.00 | 0.00 | 0.00 | 0.00 | 0.00 |
| Offsite Worker | 446150 | 3767450 | 0.00 | 0.00 | 0.00 | 0.00 | 0.00 | 0.00 | 0.00 |
|                |        |         |      |      |      |      |      |      |      |
| Offsite Worker | 445300 | 3767500 | 0.00 | 0.00 | 0.00 | 0.00 | 0.00 | 0.00 | 0.00 |
| Offsite Worker | 445350 | 3767500 | 0.00 | 0.00 | 0.00 | 0.00 | 0.00 | 0.00 | 0.00 |
| Offsite Worker | 445400 | 3767500 | 0.00 | 0.00 | 0.00 | 0.00 | 0.00 | 0.00 | 0.00 |
| Offsite Worker | 445450 | 3767500 | 0.00 | 0.00 | 0.00 | 0.00 | 0.00 | 0.00 | 0.00 |
| Offsite Worker | 445500 | 3767500 | 0.00 | 0.00 | 0.00 | 0.00 | 0.00 | 0.00 | 0.00 |
| Offsite Worker | 445550 | 3767500 | 0.00 | 0.00 | 0.00 | 0.00 | 0.00 | 0.00 | 0.00 |
| Offsite Worker | 445600 | 3767500 | 0.00 | 0.00 | 0.00 | 0.00 | 0.00 | 0.00 | 0.00 |
| Offsite Worker | 445650 | 3767500 | 0.00 | 0.00 | 0.00 | 0.00 | 0.00 | 0.00 | 0.00 |
| Offsite Worker | 445700 | 3767500 | 0.00 | 0.00 | 0.00 | 0.00 | 0.00 | 0.00 | 0.00 |
| Offsite Worker | 445750 | 3767500 | 0.00 | 0.00 | 0.00 | 0.00 | 0.00 | 0.00 | 0.00 |
| Offsite Worker | 445800 | 3767500 | 0.00 | 0.00 | 0.00 | 0.00 | 0.00 | 0.00 | 0.00 |
| Offsite Worker | 445850 | 3767500 | 0.00 | 0.00 | 0.00 | 0.00 | 0.00 | 0.00 | 0.00 |
| Offsite Worker | 445900 | 3767500 | 0.00 | 0.00 | 0.00 | 0.00 | 0.00 | 0.00 | 0.00 |
| Offsite Worker | 445950 | 3767500 | 0.00 | 0.00 | 0.00 | 0.00 | 0.00 | 0.00 | 0.00 |
| Offsite Worker | 446000 | 3767500 | 0.00 | 0.00 | 0.00 | 0.00 | 0.00 | 0.00 | 0.00 |
| Offsite Worker | 440000 | 3/0/300 | 0.00 | 0.00 | 0.00 | 0.00 | 0.00 | 0.00 | 0.00 |

| Offsite Worker                | 446050           | 3767500            | 0.00         | 0.00 | 0.00         | 0.00         | 0.00         | 0.00         | 0.00         |
|-------------------------------|------------------|--------------------|--------------|------|--------------|--------------|--------------|--------------|--------------|
| Offsite Worker                | 446100           | 3767500            | 0.00         | 0.00 | 0.00         | 0.00         | 0.00         | 0.00         | 0.00         |
| Offsite Worker                | 446150           | 3767500            | 0.00         | 0.00 | 0.00         | 0.00         | 0.00         | 0.00         | 0.00         |
| Offsite Worker                | 445300           | 3767550            | 0.00         | 0.00 | 0.00         | 0.00         | 0.00         | 0.00         | 0.00         |
| Offsite Worker                | 445350           | 3767550            | 0.00         | 0.00 | 0.00         | 0.00         | 0.00         | 0.00         | 0.00         |
| Offsite Worker                | 445400           | 3767550            | 0.00         | 0.00 | 0.00         | 0.00         | 0.00         | 0.00         | 0.00         |
| Offsite Worker                | 445450           | 3767550            | 0.00         | 0.00 | 0.00         | 0.00         | 0.00         | 0.00         | 0.00         |
| Offsite Worker                | 445500           | 3767550            | 0.00         | 0.00 | 0.00         | 0.00         | 0.00         | 0.00         | 0.00         |
| Offsite Worker                | 445550           | 3767550            | 0.00         | 0.00 | 0.00         | 0.00         | 0.00         | 0.00         | 0.00         |
| Offsite Worker                | 445600           | 3767550            | 0.00         | 0.00 | 0.00         | 0.00         | 0.00         | 0.00         | 0.00         |
| Offsite Worker                | 445650           | 3767550            | 0.00         | 0.00 | 0.00         | 0.00         | 0.00         | 0.00         | 0.00         |
| Offsite Worker                | 445700           | 3767550            | 0.00         | 0.00 | 0.00         | 0.00         | 0.00         | 0.00         | 0.00         |
| Offsite Worker                | 445750           | 3767550            | 0.00         | 0.00 | 0.00         | 0.00         | 0.00         | 0.00         | 0.00         |
| Offsite Worker                | 445800           | 3767550            | 0.00         | 0.00 | 0.00         | 0.00         | 0.00         | 0.00         | 0.00         |
| Offsite Worker                | 445850           | 3767550            | 0.00         | 0.00 | 0.00         | 0.00         | 0.00         | 0.00         | 0.00         |
| Offsite Worker                | 445900           | 3767550            | 0.00         | 0.00 | 0.00         | 0.00         | 0.00         | 0.00         | 0.00         |
| Offsite Worker                | 445950           | 3767550            | 0.00         | 0.00 | 0.00         | 0.00         | 0.00         | 0.00         | 0.00         |
| Offsite Worker                | 446000           | 3767550            | 0.00         | 0.00 | 0.00         | 0.00         | 0.00         | 0.00         | 0.00         |
| Offsite Worker                | 446050           | 3767550            | 0.00         | 0.00 | 0.00         | 0.00         | 0.00         | 0.00         | 0.00         |
| Offsite Worker                | 446100           | 3767550            | 0.00         | 0.00 | 0.00         | 0.00         | 0.00         | 0.00         | 0.00         |
| Offsite Worker                | 446150           | 3767550            | 0.00         | 0.00 | 0.00         | 0.00         | 0.00         | 0.00         | 0.00         |
| Offsite Worker                | 445300           | 3767600            | 0.00         | 0.00 | 0.00         | 0.00         | 0.00         | 0.00         | 0.00         |
| Offsite Worker Offsite Worker | 445350<br>445400 | 3767600<br>3767600 | 0.00<br>0.00 | 0.00 | 0.00<br>0.00 | 0.00<br>0.00 | 0.00<br>0.00 | 0.00<br>0.00 | 0.00<br>0.00 |
| Offsite Worker                | 445450<br>445450 | 3767600            | 0.00         | 0.00 | 0.00         | 0.00         | 0.00         | 0.00         | 0.00         |
| Offsite Worker                | 445450           | 3767600            | 0.00         | 0.00 | 0.00         | 0.00         | 0.00         | 0.00         | 0.00         |
| Offsite Worker                | 445550           | 3767600            | 0.00         | 0.00 | 0.00         | 0.00         | 0.00         | 0.00         | 0.00         |
| Offsite Worker                | 445600           | 3767600            | 0.00         | 0.00 | 0.00         | 0.00         | 0.00         | 0.00         | 0.00         |
| Offsite Worker                | 445650           | 3767600            | 0.00         | 0.00 | 0.00         | 0.00         | 0.00         | 0.00         | 0.00         |
| Offsite Worker                | 445700           | 3767600            | 0.00         | 0.00 | 0.00         | 0.00         | 0.00         | 0.00         | 0.00         |
| Offsite Worker                | 445750           | 3767600            | 0.00         | 0.00 | 0.00         | 0.00         | 0.00         | 0.00         | 0.00         |
| Offsite Worker                | 445800           | 3767600            | 0.00         | 0.00 | 0.00         | 0.00         | 0.00         | 0.00         | 0.00         |
| Offsite Worker                | 445850           | 3767600            | 0.00         | 0.00 | 0.00         | 0.00         | 0.00         | 0.00         | 0.00         |
| Offsite Worker                | 445900           | 3767600            | 0.00         | 0.00 | 0.00         | 0.00         | 0.00         | 0.00         | 0.00         |
| Offsite Worker                | 445950           | 3767600            | 0.00         | 0.00 | 0.00         | 0.00         | 0.00         | 0.00         | 0.00         |
| Offsite Worker                | 446000           | 3767600            | 0.00         | 0.00 | 0.00         | 0.00         | 0.00         | 0.00         | 0.00         |
| Offsite Worker                | 446050           | 3767600            | 0.00         | 0.00 | 0.00         | 0.00         | 0.00         | 0.00         | 0.00         |
| Offsite Worker                | 446100           | 3767600            | 0.00         | 0.00 | 0.00         | 0.00         | 0.00         | 0.00         | 0.00         |
| Offsite Worker                | 446150           | 3767600            | 0.00         | 0.00 | 0.00         | 0.00         | 0.00         | 0.00         | 0.00         |
| Offsite Worker                | 445300           | 3767650            | 0.00         | 0.00 | 0.00         | 0.00         | 0.00         | 0.00         | 0.00         |
| Offsite Worker                | 445350           | 3767650            | 0.00         | 0.00 | 0.00         | 0.00         | 0.00         | 0.00         | 0.00         |
| Offsite Worker                | 445400           | 3767650            | 0.00         | 0.00 | 0.00         | 0.00         | 0.00         | 0.00         | 0.00         |
| Offsite Worker                | 445450           | 3767650            | 0.00         | 0.00 | 0.00         | 0.00         | 0.00         | 0.00         | 0.00         |
| Offsite Worker                | 445500           | 3767650            | 0.00         | 0.00 | 0.00         | 0.00         | 0.00         | 0.00         | 0.00         |
| Offsite Worker                | 445550           | 3767650            | 0.00         | 0.00 | 0.00         | 0.00         | 0.00         | 0.00         | 0.00         |
| Offsite Worker                | 445600           | 3767650            | 0.00         | 0.00 | 0.00         | 0.00         | 0.00         | 0.00         | 0.00         |
| Offsite Worker                | 445650           | 3767650            | 0.00         | 0.00 | 0.00         | 0.00         | 0.00         | 0.00         | 0.00         |
| Offsite Worker                | 445700           | 3767650            | 0.00         | 0.00 | 0.00         | 0.00         | 0.00         | 0.00         | 0.00         |
| Offsite Worker                | 445750           | 3767650            | 0.00         | 0.00 | 0.00         | 0.00         | 0.00         | 0.00         | 0.00         |
| Offsite Worker                | 445800           | 3767650            | 0.00         | 0.00 | 0.00         | 0.00         | 0.00         | 0.00         | 0.00         |
| Offsite Worker                | 445850           | 3767650            | 0.00         | 0.00 | 0.00         | 0.00         | 0.00         | 0.00         | 0.00         |
| Offsite Worker                | 445900           | 3767650            | 0.00         | 0.00 | 0.00         | 0.00         | 0.00         | 0.00         | 0.00         |
| Offsite Worker                | 445950           | 3767650            | 0.00         | 0.00 | 0.00         | 0.00         | 0.00         | 0.00         | 0.00         |
| Offsite Worker                | 446000           | 3767650            | 0.00         | 0.00 | 0.00         | 0.00         | 0.00         | 0.00         | 0.00         |
| Offsite Worker                | 446050           | 3767650            | 0.00         | 0.00 | 0.00         | 0.00         | 0.00         | 0.00         | 0.00         |
| Offsite Worker                | 446100           | 3767650            | 0.00         | 0.00 | 0.00         | 0.00         | 0.00         | 0.00         | 0.00         |
| Offsite Worker                | 446150           | 3767650            | 0.00         | 0.00 | 0.00         | 0.00         | 0.00         | 0.00         | 0.00         |
| Residence                     | 445968           | 3767800            | 0.00         | 0.00 | 0.00         | 0.00         | 0.00         | 0.00         | 0.00         |

Health Impacts from Operational Activities Project Compared to Baseline – Residence and School - Cancer

| ID  | X (m)  | Y (m)  | UTM X (m) | UTM Y (m) | Phase 1 | Phase 2 |
|-----|--------|--------|-----------|-----------|---------|---------|
| R01 | 1,429  | -739   | 445,947   | 3,767,790 | 2.52    | 4.66    |
| R02 | 3,484  | -3,450 | 448,002   | 3,765,079 | 0.16    | 0.24    |
| R03 | 2,605  | -3,150 | 447,123   | 3,765,379 | 0.27    | 0.33    |
| R04 | 1,525  | -2,879 | 446,043   | 3,765,650 | 0.42    | 0.61    |
| R05 | -1,580 | -2,471 | 442,938   | 3,766,057 | 0.66    | 1.15    |
| R06 | -3,026 | -2,312 | 441,491   | 3,766,217 | 0.55    | 0.78    |
| R07 | -4,014 | -652   | 440,503   | 3,767,877 | 0.33    | 0.42    |
| R08 | -2,481 | -440   | 442,037   | 3,768,089 | 1.11    | 1.37    |
| R09 | -3,195 | -178   | 441,322   | 3,768,350 | 0.55    | 0.71    |
| R10 | -3,174 | -84    | 441,344   | 3,768,445 | 0.56    | 0.73    |
| R11 | -3,360 | 619    | 441,158   | 3,769,147 | 0.37    | 0.51    |
| R12 | -3,320 | 651    | 441,198   | 3,769,180 | 0.36    | 0.50    |
| R13 | -2,994 | 700    | 441,523   | 3,769,229 | 0.39    | 0.53    |
| R14 | -2,398 | 746    | 442,120   | 3,769,275 | 0.48    | 0.66    |
| R15 | -1,989 | 801    | 442,529   | 3,769,330 | 0.63    | 0.82    |
| R16 | -599   | 1,196  | 443,919   | 3,769,725 | 1.00    | 1.31    |
| R17 | 364    | 1,557  | 444,882   | 3,770,086 | 0.97    | 1.21    |
| R18 | 1,506  | 1,549  | 446,024   | 3,770,078 | 1.14    | 1.43    |
| R19 | 2,792  | 1,931  | 447,309   | 3,770,459 | 0.78    | 1.09    |
| R20 | -3,406 | 221    | 441,112   | 3,768,750 | 0.47    | 0.62    |
| R21 | -2,618 | 371    | 441,900   | 3,768,900 | 0.77    | 0.95    |
| R22 | -2,518 | 471    | 442,000   | 3,769,000 | 0.72    | 0.89    |
| R23 | -4,318 | 247    | 440,200   | 3,768,776 | 0.30    | 0.40    |
| R24 | -5,208 | 37     | 439,310   | 3,768,566 | 0.22    | 0.28    |
| R25 | -4,465 | -1,358 | 440,053   | 3,767,171 | 0.26    | 0.37    |
| R26 | -4,494 | -2,183 | 440,024   | 3,766,346 | 0.28    | 0.41    |
| R27 | -4,079 | -2,715 | 440,439   | 3,765,814 | 0.36    | 0.50    |
| R28 | -2,439 | -3,174 | 442,079   | 3,765,355 | 0.47    | 0.76    |
| R29 | -726   | -3,969 | 443,792   | 3,764,560 | 0.24    | 0.48    |
| R30 | 917    | -4,031 | 445,435   | 3,764,498 | 0.26    | 0.41    |
| R31 | 2,569  | -3,950 | 447,087   | 3,764,579 | 0.23    | 0.28    |
| R32 | 3,822  | 3,039  | 448,340   | 3,771,568 | 0.40    | 0.58    |
| R33 | 313    | 3,071  | 444,831   | 3,771,600 | 0.29    | 0.37    |
| R34 | -819   | 2,823  | 443,699   | 3,771,352 | 0.21    | 0.31    |
| R35 | -1,475 | 2,426  | 443,043   | 3,770,955 | 0.22    | 0.31    |
| R36 | -3,640 | 2,426  | 440,878   | 3,770,955 | 0.11    | 0.17    |
| S1  | -4,119 | -1,686 | 440,399   | 3,766,843 | 0.18    | 0.25    |
| S2  | -4,255 | -1,885 | 440,262   | 3,766,643 | 0.17    | 0.24    |
| S3  | -4,222 | -890   | 440,296   | 3,767,639 | 0.16    | 0.21    |
| S4  | -3,905 | 1,397  | 440,612   | 3,769,926 | 0.09    | 0.13    |
| S5  | -3,319 | 1,201  | 441,199   | 3,769,730 | 0.11    | 0.16    |
| H1  | -700   | -2,595 | 443,818   | 3,765,934 | 0.33    | 0.57    |

Health Impacts from Operational Activities Project Compared to Baseline – Residence and School - Chronic

| ID  | X (m)  | Y (m)  | UTM X (m) | UTM Y (m) | Phase 1 | Phase 2 |
|-----|--------|--------|-----------|-----------|---------|---------|
| R01 | 1,429  | -739   | 445,947   | 3,767,790 | 0.02    | 0.03    |
| R02 | 3,484  | -3,450 | 448,002   | 3,765,079 | 0.00    | 0.00    |
| R03 | 2,605  | -3,150 | 447,123   | 3,765,379 | 0.00    | 0.00    |
| R04 | 1,525  | -2,879 | 446,043   | 3,765,650 | 0.00    | 0.00    |
| R05 | -1,580 | -2,471 | 442,938   | 3,766,057 | 0.00    | 0.01    |
| R06 | -3,026 | -2,312 | 441,491   | 3,766,217 | 0.00    | 0.01    |
| R07 | -4,014 | -652   | 440,503   | 3,767,877 | 0.00    | 0.00    |
| R08 | -2,481 | -440   | 442,037   | 3,768,089 | 0.01    | 0.01    |
| R09 | -3,195 | -178   | 441,322   | 3,768,350 | 0.00    | 0.00    |
| R10 | -3,174 | -84    | 441,344   | 3,768,445 | 0.00    | 0.01    |
| R11 | -3,360 | 619    | 441,158   | 3,769,147 | 0.00    | 0.00    |
| R12 | -3,320 | 651    | 441,198   | 3,769,180 | 0.00    | 0.00    |
| R13 | -2,994 | 700    | 441,523   | 3,769,229 | 0.00    | 0.00    |
| R14 | -2,398 | 746    | 442,120   | 3,769,275 | 0.00    | 0.00    |
| R15 | -1,989 | 801    | 442,529   | 3,769,330 | 0.00    | 0.01    |
| R16 | -599   | 1,196  | 443,919   | 3,769,725 | 0.01    | 0.01    |
| R17 | 364    | 1,557  | 444,882   | 3,770,086 | 0.01    | 0.01    |
| R18 | 1,506  | 1,549  | 446,024   | 3,770,078 | 0.01    | 0.01    |
| R19 | 2,792  | 1,931  | 447,309   | 3,770,459 | 0.01    | 0.01    |
| R20 | -3,406 | 221    | 441,112   | 3,768,750 | 0.00    | 0.00    |
| R21 | -2,618 | 371    | 441,900   | 3,768,900 | 0.01    | 0.01    |
| R22 | -2,518 | 471    | 442,000   | 3,769,000 | 0.01    | 0.01    |
| R23 | -4,318 | 247    | 440,200   | 3,768,776 | 0.00    | 0.00    |
| R24 | -5,208 | 37     | 439,310   | 3,768,566 | 0.00    | 0.00    |
| R25 | -4,465 | -1,358 | 440,053   | 3,767,171 | 0.00    | 0.00    |
| R26 | -4,494 | -2,183 | 440,024   | 3,766,346 | 0.00    | 0.00    |
| R27 | -4,079 | -2,715 | 440,439   | 3,765,814 | 0.00    | 0.00    |
| R28 | -2,439 | -3,174 | 442,079   | 3,765,355 | 0.00    | 0.01    |
| R29 | -726   | -3,969 | 443,792   | 3,764,560 | 0.00    | 0.00    |
| R30 | 917    | -4,031 | 445,435   | 3,764,498 | 0.00    | 0.00    |
| R31 | 2,569  | -3,950 | 447,087   | 3,764,579 | 0.00    | 0.00    |
| R32 | 3,822  | 3,039  | 448,340   | 3,771,568 | 0.00    | 0.00    |
| R33 | 313    | 3,071  | 444,831   | 3,771,600 | 0.00    | 0.00    |
| R34 | -819   | 2,823  | 443,699   | 3,771,352 | 0.00    | 0.00    |
| R35 | -1,475 | 2,426  | 443,043   | 3,770,955 | 0.00    | 0.00    |
| R36 | -3,640 | 2,426  | 440,878   | 3,770,955 | 0.00    | 0.00    |
| S1  | -4,119 | -1,686 | 440,399   | 3,766,843 | 0.00    | 0.00    |
| S2  | -4,255 | -1,885 | 440,262   | 3,766,643 | 0.00    | 0.00    |
| S3  | -4,222 | -890   | 440,296   | 3,767,639 | 0.00    | 0.00    |
| S4  | -3,905 | 1,397  | 440,612   | 3,769,926 | 0.00    | 0.00    |
| S5  | -3,319 | 1,201  | 441,199   | 3,769,730 | 0.00    | 0.00    |
| H1  | -700   | -2,595 | 443,818   | 3,765,934 | 0.00    | 0.01    |

Health Impacts from Operational Activities Project Compared to Baseline – Residence and School - Acute

| ID  | X (m)  | Y (m)  | UTM X (m) | UTM Y (m) | Phase 1 | Phase 2 |
|-----|--------|--------|-----------|-----------|---------|---------|
| R01 | 1,429  | -739   | 445,947   | 3,767,790 | -0.08   | 0.06    |
| R02 | 3,484  | -3,450 | 448,002   | 3,765,079 | 0.01    | 0.00    |
| R03 | 2,605  | -3,150 | 447,123   | 3,765,379 | -0.03   | -0.01   |
| R04 | 1,525  | -2,879 | 446,043   | 3,765,650 | 0.03    | 0.05    |
| R05 | -1,580 | -2,471 | 442,938   | 3,766,057 | -0.01   | 0.04    |
| R06 | -3,026 | -2,312 | 441,491   | 3,766,217 | 0.02    | 0.06    |
| R07 | -4,014 | -652   | 440,503   | 3,767,877 | -0.02   | 0.05    |
| R08 | -2,481 | -440   | 442,037   | 3,768,089 | -0.07   | 0.06    |
| R09 | -3,195 | -178   | 441,322   | 3,768,350 | 0.11    | 0.18    |
| R10 | -3,174 | -84    | 441,344   | 3,768,445 | 0.15    | 0.21    |
| R11 | -3,360 | 619    | 441,158   | 3,769,147 | 0.14    | 0.10    |
| R12 | -3,320 | 651    | 441,198   | 3,769,180 | 0.13    | 0.09    |
| R13 | -2,994 | 700    | 441,523   | 3,769,229 | 0.12    | 0.08    |
| R14 | -2,398 | 746    | 442,120   | 3,769,275 | 0.10    | 0.03    |
| R15 | -1,989 | 801    | 442,529   | 3,769,330 | 0.06    | 0.01    |
| R16 | -599   | 1,196  | 443,919   | 3,769,725 | 0.01    | -0.02   |
| R17 | 364    | 1,557  | 444,882   | 3,770,086 | 0.01    | -0.01   |
| R18 | 1,506  | 1,549  | 446,024   | 3,770,078 | 0.03    | 0.05    |
| R19 | 2,792  | 1,931  | 447,309   | 3,770,459 | -0.01   | 0.03    |
| R20 | -3,406 | 221    | 441,112   | 3,768,750 | 0.16    | 0.16    |
| R21 | -2,618 | 371    | 441,900   | 3,768,900 | 0.30    | 0.22    |
| R22 | -2,518 | 471    | 442,000   | 3,769,000 | 0.21    | 0.15    |
| R23 | -4,318 | 247    | 440,200   | 3,768,776 | 0.11    | 0.09    |
| R24 | -5,208 | 37     | 439,310   | 3,768,566 | 0.08    | 0.09    |
| R25 | -4,465 | -1,358 | 440,053   | 3,767,171 | 0.00    | 0.05    |
| R26 | -4,494 | -2,183 | 440,024   | 3,766,346 | 0.01    | 0.02    |
| R27 | -4,079 | -2,715 | 440,439   | 3,765,814 | -0.01   | 0.01    |
| R28 | -2,439 | -3,174 | 442,079   | 3,765,355 | 0.00    | 0.03    |
| R29 | -726   | -3,969 | 443,792   | 3,764,560 | 0.01    | 0.00    |
| R30 | 917    | -4,031 | 445,435   | 3,764,498 | 0.04    | 0.04    |
| R31 | 2,569  | -3,950 | 447,087   | 3,764,579 | -0.03   | -0.01   |
| R32 | 3,822  | 3,039  | 448,340   | 3,771,568 | -0.01   | 0.00    |
| R33 | 313    | 3,071  | 444,831   | 3,771,600 | -0.01   | -0.02   |
| R34 | -819   | 2,823  | 443,699   | 3,771,352 | 0.01    | -0.01   |
| R35 | -1,475 | 2,426  | 443,043   | 3,770,955 | 0.00    | -0.01   |
| R36 | -3,640 | 2,426  | 440,878   | 3,770,955 | 0.01    | 0.04    |
| S1  | -4,119 | -1,686 | 440,399   | 3,766,843 | 0.01    | 0.02    |
| S2  | -4,255 | -1,885 | 440,262   | 3,766,643 | 0.02    | 0.03    |
| S3  | -4,222 | -890   | 440,296   | 3,767,639 | -0.03   | 0.01    |
| S4  | -3,905 | 1,397  | 440,612   | 3,769,926 | 0.04    | -0.01   |
| S5  | -3,319 | 1,201  | 441,199   | 3,769,730 | 0.05    | -0.02   |
| H1  | -700   | -2,595 | 443,818   | 3,765,934 | -0.01   | 0.01    |

Health Impacts from Operational Activities Project Compared to Without Project – Residence and School - Cancer

| ID  | X (m)  | Y (m)  | UTM X (m) | UTM Y (m) | Phase 1 | Phase 2 |
|-----|--------|--------|-----------|-----------|---------|---------|
| R01 | 1,429  | -739   | 445,947   | 3,767,790 | 2.02    | 3.20    |
| R02 | 3,484  | -3,450 | 448,002   | 3,765,079 | 0.13    | 0.25    |
| R03 | 2,605  | -3,150 | 447,123   | 3,765,379 | 0.19    | 0.39    |
| R04 | 1,525  | -2,879 | 446,043   | 3,765,650 | 0.35    | 0.68    |
| R05 | -1,580 | -2,471 | 442,938   | 3,766,057 | 0.66    | 0.90    |
| R06 | -3,026 | -2,312 | 441,491   | 3,766,217 | 0.36    | 0.36    |
| R07 | -4,014 | -652   | 440,503   | 3,767,877 | 0.23    | 0.14    |
| R08 | -2,481 | -440   | 442,037   | 3,768,089 | 0.44    | 0.28    |
| R09 | -3,195 | -178   | 441,322   | 3,768,350 | 0.30    | 0.21    |
| R10 | -3,174 | -84    | 441,344   | 3,768,445 | 0.29    | 0.23    |
| R11 | -3,360 | 619    | 441,158   | 3,769,147 | 0.17    | 0.19    |
| R12 | -3,320 | 651    | 441,198   | 3,769,180 | 0.17    | 0.18    |
| R13 | -2,994 | 700    | 441,523   | 3,769,229 | 0.17    | 0.17    |
| R14 | -2,398 | 746    | 442,120   | 3,769,275 | 0.20    | 0.13    |
| R15 | -1,989 | 801    | 442,529   | 3,769,330 | 0.22    | 0.13    |
| R16 | -599   | 1,196  | 443,919   | 3,769,725 | 0.32    | 0.09    |
| R17 | 364    | 1,557  | 444,882   | 3,770,086 | 0.37    | 0.12    |
| R18 | 1,506  | 1,549  | 446,024   | 3,770,078 | 0.56    | -0.71   |
| R19 | 2,792  | 1,931  | 447,309   | 3,770,459 | 0.50    | -1.01   |
| R20 | -3,406 | 221    | 441,112   | 3,768,750 | 0.23    | 0.25    |
| R21 | -2,618 | 371    | 441,900   | 3,768,900 | 0.28    | 0.29    |
| R22 | -2,518 | 471    | 442,000   | 3,769,000 | 0.25    | 0.24    |
| R23 | -4,318 | 247    | 440,200   | 3,768,776 | 0.17    | 0.17    |
| R24 | -5,208 | 37     | 439,310   | 3,768,566 | 0.14    | 0.12    |
| R25 | -4,465 | -1,358 | 440,053   | 3,767,171 | 0.18    | 0.15    |
| R26 | -4,494 | -2,183 | 440,024   | 3,766,346 | 0.16    | 0.15    |
| R27 | -4,079 | -2,715 | 440,439   | 3,765,814 | 0.21    | 0.20    |
| R28 | -2,439 | -3,174 | 442,079   | 3,765,355 | 0.41    | 0.52    |
| R29 | -726   | -3,969 | 443,792   | 3,764,560 | 0.28    | 0.52    |
| R30 | 917    | -4,031 | 445,435   | 3,764,498 | 0.24    | 0.38    |
| R31 | 2,569  | -3,950 | 447,087   | 3,764,579 | 0.17    | 0.28    |
| R32 | 3,822  | 3,039  | 448,340   | 3,771,568 | 0.25    | -0.19   |
| R33 | 313    | 3,071  | 444,831   | 3,771,600 | 0.15    | 0.11    |
| R34 | -819   | 2,823  | 443,699   | 3,771,352 | 0.10    | 0.12    |
| R35 | -1,475 | 2,426  | 443,043   | 3,770,955 | 0.11    | 0.11    |
| R36 | -3,640 | 2,426  | 440,878   | 3,770,955 | 0.06    | 0.06    |
| S1  | -4,119 | -1,686 | 440,399   | 3,766,843 | 0.10    | 0.09    |
| S2  | -4,255 | -1,885 | 440,262   | 3,766,643 | 0.10    | 0.09    |
| S3  | -4,222 | -890   | 440,296   | 3,767,639 | 0.11    | 0.08    |
| S4  | -3,905 | 1,397  | 440,612   | 3,769,926 | 0.05    | 0.04    |
| S5  | -3,319 | 1,201  | 441,199   | 3,769,730 | 0.06    | 0.04    |
| H1  | -700   | -2,595 | 443,818   | 3,765,934 | 0.34    | 0.56    |

Health Impacts from Operational Activities Project Compared to Without Project – Residence and School - Chronic

| ID  | X (m)  | Y (m)  | UTM X (m) | UTM Y (m) | Phase 1 | Phase 2 |
|-----|--------|--------|-----------|-----------|---------|---------|
| R01 | 1,429  | -739   | 445,947   | 3,767,790 | 0.01    | 0.02    |
| R02 | 3,484  | -3,450 | 448,002   | 3,765,079 | 0.00    | 0.00    |
| R03 | 2,605  | -3,150 | 447,123   | 3,765,379 | 0.00    | 0.00    |
| R04 | 1,525  | -2,879 | 446,043   | 3,765,650 | 0.00    | 0.00    |
| R05 | -1,580 | -2,471 | 442,938   | 3,766,057 | 0.00    | 0.01    |
| R06 | -3,026 | -2,312 | 441,491   | 3,766,217 | 0.00    | 0.00    |
| R07 | -4,014 | -652   | 440,503   | 3,767,877 | 0.00    | 0.00    |
| R08 | -2,481 | -440   | 442,037   | 3,768,089 | 0.00    | 0.00    |
| R09 | -3,195 | -178   | 441,322   | 3,768,350 | 0.00    | 0.00    |
| R10 | -3,174 | -84    | 441,344   | 3,768,445 | 0.00    | 0.00    |
| R11 | -3,360 | 619    | 441,158   | 3,769,147 | 0.00    | 0.00    |
| R12 | -3,320 | 651    | 441,198   | 3,769,180 | 0.00    | 0.00    |
| R13 | -2,994 | 700    | 441,523   | 3,769,229 | 0.00    | 0.00    |
| R14 | -2,398 | 746    | 442,120   | 3,769,275 | 0.00    | 0.00    |
| R15 | -1,989 | 801    | 442,529   | 3,769,330 | 0.00    | 0.00    |
| R16 | -599   | 1,196  | 443,919   | 3,769,725 | 0.00    | 0.00    |
| R17 | 364    | 1,557  | 444,882   | 3,770,086 | 0.00    | 0.00    |
| R18 | 1,506  | 1,549  | 446,024   | 3,770,078 | 0.00    | 0.00    |
| R19 | 2,792  | 1,931  | 447,309   | 3,770,459 | 0.00    | -0.01   |
| R20 | -3,406 | 221    | 441,112   | 3,768,750 | 0.00    | 0.00    |
| R21 | -2,618 | 371    | 441,900   | 3,768,900 | 0.00    | 0.00    |
| R22 | -2,518 | 471    | 442,000   | 3,769,000 | 0.00    | 0.00    |
| R23 | -4,318 | 247    | 440,200   | 3,768,776 | 0.00    | 0.00    |
| R24 | -5,208 | 37     | 439,310   | 3,768,566 | 0.00    | 0.00    |
| R25 | -4,465 | -1,358 | 440,053   | 3,767,171 | 0.00    | 0.00    |
| R26 | -4,494 | -2,183 | 440,024   | 3,766,346 | 0.00    | 0.00    |
| R27 | -4,079 | -2,715 | 440,439   | 3,765,814 | 0.00    | 0.00    |
| R28 | -2,439 | -3,174 | 442,079   | 3,765,355 | 0.00    | 0.00    |
| R29 | -726   | -3,969 | 443,792   | 3,764,560 | 0.00    | 0.00    |
| R30 | 917    | -4,031 | 445,435   | 3,764,498 | 0.00    | 0.00    |
| R31 | 2,569  | -3,950 | 447,087   | 3,764,579 | 0.00    | 0.00    |
| R32 | 3,822  | 3,039  | 448,340   | 3,771,568 | 0.00    | 0.00    |
| R33 | 313    | 3,071  | 444,831   | 3,771,600 | 0.00    | 0.00    |
| R34 | -819   | 2,823  | 443,699   | 3,771,352 | 0.00    | 0.00    |
| R35 | -1,475 | 2,426  | 443,043   | 3,770,955 | 0.00    | 0.00    |
| R36 | -3,640 | 2,426  | 440,878   | 3,770,955 | 0.00    | 0.00    |
| S1  | -4,119 | -1,686 | 440,399   | 3,766,843 | 0.00    | 0.00    |
| S2  | -4,255 | -1,885 | 440,262   | 3,766,643 | 0.00    | 0.00    |
| S3  | -4,222 | -890   | 440,296   | 3,767,639 | 0.00    | 0.00    |
| S4  | -3,905 | 1,397  | 440,612   | 3,769,926 | 0.00    | 0.00    |
| S5  | -3,319 | 1,201  | 441,199   | 3,769,730 | 0.00    | 0.00    |
| H1  | -700   | -2,595 | 443,818   | 3,765,934 | 0.00    | 0.01    |

Health Impacts from Operational Activities Project Compared to Without Project – Residence and School - Acute

| Name   | ·          | <u> </u> |        | •         |           |         |         |
|--|------------|----------|--------|-----------|-----------|---------|---------|
| R02         3,484         -3,450         448,002         3,765,079         0.02         0.03           R03         2,605         -3,150         447,123         3,765,379         0.01         0.01           R04         1,525         -2,879         446,043         3,765,650         0.00         0.01           R05         -1,580         -2,471         442,938         3,766,057         0.04         0.01           R06         -3,026         -2,312         441,491         3,766,217         0.05         0.01           R07         -4,014         -652         440,503         3,768,089         0.07         0.11           R08         -2,481         -440         442,037         3,768,089         0.07         0.11           R09         -3,195         -178         441,322         3,768,350         0.09         0.10           R10         -3,174         -84         441,344         3,768,455         0.09         0.11           R11         -3,360         619         441,158         3,769,147         0.00         -0.06           R12         -3,320         651         441,198         3,769,229         0.00         -0.05           R13  | ID         | X (m)    | Y (m)  | UTM X (m) | UTM Y (m) | Phase 1 | Phase 2 |
| R03         2,605         -3,150         447,123         3,765,379         0.01         0.01           R04         1,525         -2,879         446,043         3,765,650         0.00         0.01           R05         -1,580         -2,471         442,938         3,766,057         0.04         0.01           R06         -3,026         -2,312         441,491         3,766,217         0.05         0.01           R07         -4,014         -652         440,503         3,767,877         0.04         0.05           R08         -2,481         -440         442,037         3,768,089         0.07         0.11           R09         -3,195         -178         441,322         3,768,350         0.09         0.10           R10         -3,174         -84         441,344         3,768,445         0.09         0.11           R11         -3,360         619         441,158         3,769,147         0.00         -0.06           R12         -3,320         651         441,198         3,769,180         0.00         -0.05           R13         -2,994         700         441,523         3,769,275         0.04         -0.04           R14   | R01        | 1,429    | -739   | 445,947   | 3,767,790 | -0.03   | 0.13    |
| R04         1,525         -2,879         446,043         3,765,650         0.00         0.01           R05         -1,580         -2,471         442,938         3,766,057         0.04         0.01           R06         -3,026         -2,312         441,491         3,766,217         0.05         0.01           R07         -4,014         -652         440,503         3,767,877         0.04         0.05           R08         -2,481         -440         442,037         3,768,089         0.07         0.11           R09         -3,195         -178         441,322         3,768,350         0.09         0.10           R10         -3,174         -84         441,344         3,768,445         0.09         0.11           R11         -3,360         619         441,158         3,769,147         0.00         -0.06           R12         -3,320         651         441,198         3,769,180         0.00         -0.05           R13         -2,994         700         441,523         3,769,229         0.00         -0.05           R14         -2,398         746         442,120         3,769,330         0.06         -0.04           R15  | R02        | 3,484    | -3,450 | 448,002   | 3,765,079 | 0.02    | 0.03    |
| R05         -1,580         -2,471         442,938         3,766,057         0.04         0.01           R06         -3,026         -2,312         441,491         3,766,217         0.05         0.01           R07         -4,014         -652         440,503         3,767,877         0.04         0.05           R08         -2,481         -440         442,037         3,768,089         0.07         0.11           R09         -3,195         -178         441,322         3,768,350         0.09         0.10           R10         -3,174         -84         441,344         3,768,445         0.09         0.11           R11         -3,360         619         441,158         3,769,147         0.00         -0.06           R12         -3,320         651         441,198         3,769,180         0.00         -0.05           R13         -2,994         700         441,523         3,769,229         0.00         -0.05           R14         -2,398         746         442,120         3,769,330         0.06         -0.04           R15         -1,989         801         442,529         3,769,330         0.06         -0.04           R16         <   | R03        | 2,605    | -3,150 | 447,123   | 3,765,379 | 0.01    | 0.01    |
| R06         -3,026         -2,312         441,491         3,766,217         0.05         0.01           R07         -4,014         -652         440,503         3,767,877         0.04         0.05           R08         -2,481         -440         442,037         3,768,089         0.07         0.11           R09         -3,195         -178         441,322         3,768,350         0.09         0.10           R10         -3,174         -84         441,344         3,768,445         0.09         0.11           R11         -3,360         619         441,158         3,769,147         0.00         -0.06           R12         -3,320         651         441,198         3,769,180         0.00         -0.05           R13         -2,994         700         441,523         3,769,229         0.00         -0.05           R14         -2,398         746         442,120         3,769,275         0.04         -0.04           R15         -1,989         801         442,529         3,769,330         0.06         -0.04           R16         -599         1,196         443,919         3,769,725         -0.01         -0.04           R17 <t< td=""><td>R04</td><td>1,525</td><td>-2,879</td><td>446,043</td><td>3,765,650</td><td>0.00</td><td>0.01</td></t<>   | R04        | 1,525    | -2,879 | 446,043   | 3,765,650 | 0.00    | 0.01    |
| R07         -4,014         -652         440,503         3,767,877         0.04         0.05           R08         -2,481         -440         442,037         3,768,089         0.07         0.11           R09         -3,195         -178         441,322         3,768,350         0.09         0.10           R10         -3,174         -84         441,344         3,768,445         0.09         0.11           R11         -3,360         619         441,158         3,769,180         0.00         -0.06           R12         -3,320         651         441,198         3,769,180         0.00         -0.05           R13         -2,994         700         441,523         3,769,229         0.00         -0.05           R14         -2,398         746         442,120         3,769,275         0.04         -0.04           R15         -1,989         801         442,529         3,769,330         0.06         -0.04           R16         -599         1,196         443,919         3,769,725         -0.01         -0.04           R17         364         1,557         444,882         3,770,086         -0.01         -0.14           R18  | R05        | -1,580   | -2,471 | 442,938   | 3,766,057 | 0.04    | 0.01    |
| R08         -2,481         -440         442,037         3,768,089         0.07         0.11           R09         -3,195         -178         441,322         3,768,350         0.09         0.10           R10         -3,174         -84         441,344         3,768,445         0.09         0.11           R11         -3,360         619         441,158         3,769,147         0.00         -0.06           R12         -3,320         651         441,198         3,769,180         0.00         -0.05           R13         -2,994         700         441,523         3,769,229         0.00         -0.05           R14         -2,398         746         442,120         3,769,229         0.04         -0.04           R15         -1,989         801         442,529         3,769,330         0.06         -0.04           R16         -599         1,196         443,919         3,769,725         -0.01         -0.04           R17         364         1,557         444,882         3,770,086         -0.01         -0.14           R18         1,506         1,549         446,024         3,770,078         0.00         -0.25           R19 <td< td=""><td>R06</td><td>-3,026</td><td>-2,312</td><td>441,491</td><td>3,766,217</td><td>0.05</td><td>0.01</td></td<> | R06        | -3,026   | -2,312 | 441,491   | 3,766,217 | 0.05    | 0.01    |
| R09         -3,195         -178         441,322         3,768,350         0.09         0.10           R10         -3,174         -84         441,344         3,768,445         0.09         0.11           R11         -3,360         619         441,158         3,769,147         0.00         -0.06           R12         -3,320         651         441,198         3,769,180         0.00         -0.05           R13         -2,994         700         441,523         3,769,229         0.00         -0.05           R14         -2,398         746         442,120         3,769,275         0.04         -0.04           R15         -1,989         801         442,529         3,769,330         0.06         -0.04           R16         -599         1,196         443,919         3,769,725         -0.01         -0.04           R17         364         1,557         444,882         3,770,086         -0.01         -0.14           R18         1,506         1,549         446,024         3,770,078         0.00         -0.25           R19         2,792         1,931         447,309         3,770,459         0.01         -0.05           R20 <t< td=""><td>R07</td><td>-4,014</td><td>-652</td><td>440,503</td><td>3,767,877</td><td>0.04</td><td>0.05</td></t<>    | R07        | -4,014   | -652   | 440,503   | 3,767,877 | 0.04    | 0.05    |
| R10         -3,174         -84         441,344         3,768,445         0.09         0.11           R11         -3,360         619         441,158         3,769,147         0.00         -0.06           R12         -3,320         651         441,198         3,769,180         0.00         -0.05           R13         -2,994         700         441,523         3,769,229         0.00         -0.05           R14         -2,398         746         442,120         3,769,275         0.04         -0.04           R15         -1,989         801         442,529         3,769,330         0.06         -0.04           R16         -599         1,196         443,919         3,769,725         -0.01         -0.04           R17         364         1,557         444,882         3,770,086         -0.01         -0.14           R18         1,506         1,549         446,024         3,770,078         0.00         -0.25           R19         2,792         1,931         447,309         3,770,459         0.01         -0.05           R20         -3,406         221         441,112         3,768,750         0.07         0.08           R21 <td< td=""><td>R08</td><td>-2,481</td><td>-440</td><td>442,037</td><td>3,768,089</td><td>0.07</td><td>0.11</td></td<>   | R08        | -2,481   | -440   | 442,037   | 3,768,089 | 0.07    | 0.11    |
| R11         -3,360         619         441,158         3,769,147         0.00         -0.06           R12         -3,320         651         441,198         3,769,180         0.00         -0.05           R13         -2,994         700         441,523         3,769,229         0.00         -0.05           R14         -2,398         746         442,120         3,769,275         0.04         -0.04           R15         -1,989         801         442,529         3,769,330         0.06         -0.04           R16         -599         1,196         443,919         3,769,725         -0.01         -0.04           R17         364         1,557         444,882         3,770,086         -0.01         -0.14           R18         1,506         1,549         446,024         3,770,078         0.00         -0.25           R19         2,792         1,931         447,309         3,770,459         0.01         -0.05           R20         -3,406         221         441,112         3,768,750         0.07         0.08           R21         -2,618         371         441,900         3,768,900         0.08         -0.07           R22 <t< td=""><td>R09</td><td>-3,195</td><td>-178</td><td>441,322</td><td>3,768,350</td><td>0.09</td><td>0.10</td></t<>    | R09        | -3,195   | -178   | 441,322   | 3,768,350 | 0.09    | 0.10    |
| R12         -3,320         651         441,198         3,769,180         0.00         -0.05           R13         -2,994         700         441,523         3,769,229         0.00         -0.05           R14         -2,398         746         442,120         3,769,275         0.04         -0.04           R15         -1,989         801         442,529         3,769,330         0.06         -0.04           R16         -599         1,196         443,919         3,769,725         -0.01         -0.04           R17         364         1,557         444,882         3,770,086         -0.01         -0.14           R18         1,506         1,549         446,024         3,770,078         0.00         -0.25           R19         2,792         1,931         447,309         3,770,459         0.01         -0.05           R20         -3,406         221         441,112         3,768,750         0.07         0.08           R21         -2,618         371         441,900         3,768,900         0.08         -0.07           R22         -2,518         471         442,000         3,768,766         0.05         0.05           R24 <td< td=""><td>R10</td><td>-3,174</td><td>-84</td><td>441,344</td><td>3,768,445</td><td>0.09</td><td>0.11</td></td<>    | R10        | -3,174   | -84    | 441,344   | 3,768,445 | 0.09    | 0.11    |
| R13         -2,994         700         441,523         3,769,229         0.00         -0.05           R14         -2,398         746         442,120         3,769,275         0.04         -0.04           R15         -1,989         801         442,529         3,769,330         0.06         -0.04           R16         -599         1,196         443,919         3,769,725         -0.01         -0.04           R17         364         1,557         444,882         3,770,086         -0.01         -0.14           R18         1,506         1,549         446,024         3,770,078         0.00         -0.25           R19         2,792         1,931         447,309         3,770,459         0.01         -0.05           R20         -3,406         221         441,112         3,768,750         0.07         0.08           R21         -2,618         371         441,900         3,768,900         0.08         -0.07           R22         -2,518         471         442,000         3,768,766         0.05         0.05           R24         -5,208         37         439,310         3,768,566         0.05         0.08           R25         -   | R11        | -3,360   | 619    | 441,158   | 3,769,147 | 0.00    | -0.06   |
| R14         -2,398         746         442,120         3,769,275         0.04         -0.04           R15         -1,989         801         442,529         3,769,330         0.06         -0.04           R16         -599         1,196         443,919         3,769,725         -0.01         -0.04           R17         364         1,557         444,882         3,770,086         -0.01         -0.14           R18         1,506         1,549         446,024         3,770,078         0.00         -0.25           R19         2,792         1,931         447,309         3,770,459         0.01         -0.05           R20         -3,406         221         441,112         3,768,750         0.07         0.08           R21         -2,618         371         441,900         3,768,900         0.08         -0.07           R22         -2,518         471         442,000         3,768,766         0.05         0.05           R24         -5,208         37         439,310         3,768,566         0.05         0.08           R25         -4,465         -1,358         440,053         3,767,171         0.01         0.05           R26 <td< td=""><td>R12</td><td>-3,320</td><td>651</td><td>441,198</td><td>3,769,180</td><td>0.00</td><td>-0.05</td></td<>   | R12        | -3,320   | 651    | 441,198   | 3,769,180 | 0.00    | -0.05   |
| R15         -1,989         801         442,529         3,769,330         0.06         -0.04           R16         -599         1,196         443,919         3,769,725         -0.01         -0.04           R17         364         1,557         444,882         3,770,086         -0.01         -0.14           R18         1,506         1,549         446,024         3,770,078         0.00         -0.25           R19         2,792         1,931         447,309         3,770,459         0.01         -0.05           R20         -3,406         221         441,112         3,768,750         0.07         0.08           R21         -2,618         371         441,900         3,768,900         0.08         -0.07           R22         -2,518         471         442,000         3,768,766         0.05         0.05           R23         -4,318         247         440,200         3,768,766         0.05         0.05           R24         -5,208         37         439,310         3,768,566         0.05         0.08           R25         -4,465         -1,358         440,053         3,767,171         0.01         0.05           R26  | R13        | -2,994   | 700    | 441,523   | 3,769,229 | 0.00    | -0.05   |
| R16         -599         1,196         443,919         3,769,725         -0.01         -0.04           R17         364         1,557         444,882         3,770,086         -0.01         -0.14           R18         1,506         1,549         446,024         3,770,078         0.00         -0.25           R19         2,792         1,931         447,309         3,770,459         0.01         -0.05           R20         -3,406         221         441,112         3,768,750         0.07         0.08           R21         -2,618         371         441,900         3,768,900         0.08         -0.07           R22         -2,518         471         442,000         3,769,000         0.02         -0.09           R23         -4,318         247         440,200         3,768,776         0.05         0.05           R24         -5,208         37         439,310         3,768,566         0.05         0.08           R25         -4,465         -1,358         440,053         3,767,171         0.01         0.05           R26         -4,494         -2,183         440,024         3,766,346         0.01         0.00           R28         <   | R14        | -2,398   | 746    | 442,120   | 3,769,275 | 0.04    | -0.04   |
| R17       364       1,557       444,882       3,770,086       -0.01       -0.14         R18       1,506       1,549       446,024       3,770,078       0.00       -0.25         R19       2,792       1,931       447,309       3,770,459       0.01       -0.05         R20       -3,406       221       441,112       3,768,750       0.07       0.08         R21       -2,618       371       441,900       3,768,900       0.08       -0.07         R22       -2,518       471       442,000       3,769,000       0.02       -0.09         R23       -4,318       247       440,200       3,768,776       0.05       0.05         R24       -5,208       37       439,310       3,768,566       0.05       0.08         R25       -4,465       -1,358       440,053       3,767,171       0.01       0.05         R26       -4,494       -2,183       440,024       3,766,346       0.01       0.00         R27       -4,079       -2,715       440,439       3,765,814       0.01       0.00         R28       -2,439       -3,174       442,079       3,765,355       0.04       0.01  | R15        | -1,989   | 801    | 442,529   | 3,769,330 | 0.06    | -0.04   |
| R18         1,506         1,549         446,024         3,770,078         0.00         -0.25           R19         2,792         1,931         447,309         3,770,459         0.01         -0.05           R20         -3,406         221         441,112         3,768,750         0.07         0.08           R21         -2,618         371         441,900         3,768,900         0.08         -0.07           R22         -2,518         471         442,000         3,769,000         0.02         -0.09           R23         -4,318         247         440,200         3,768,776         0.05         0.05           R24         -5,208         37         439,310         3,768,566         0.05         0.08           R25         -4,465         -1,358         440,053         3,767,171         0.01         0.05           R26         -4,494         -2,183         440,024         3,766,346         0.01         0.00           R27         -4,079         -2,715         440,439         3,765,814         0.01         0.00           R28         -2,439         -3,174         442,079         3,765,355         0.04         0.01           R29  | R16        | -599     | 1,196  | 443,919   | 3,769,725 | -0.01   | -0.04   |
| R19         2,792         1,931         447,309         3,770,459         0.01         -0.05           R20         -3,406         221         441,112         3,768,750         0.07         0.08           R21         -2,618         371         441,900         3,768,900         0.08         -0.07           R22         -2,518         471         442,000         3,769,000         0.02         -0.09           R23         -4,318         247         440,200         3,768,776         0.05         0.05           R24         -5,208         37         439,310         3,768,566         0.05         0.08           R25         -4,465         -1,358         440,053         3,767,171         0.01         0.05           R26         -4,494         -2,183         440,024         3,766,346         0.01         0.00           R27         -4,079         -2,715         440,439         3,765,814         0.01         0.00           R28         -2,439         -3,174         442,079         3,765,355         0.04         0.01           R29         -726         -3,969         443,792         3,764,560         0.00         -0.02           R30  | R17        | 364      | 1,557  | 444,882   | 3,770,086 | -0.01   | -0.14   |
| R20         -3,406         221         441,112         3,768,750         0.07         0.08           R21         -2,618         371         441,900         3,768,900         0.08         -0.07           R22         -2,518         471         442,000         3,769,000         0.02         -0.09           R23         -4,318         247         440,200         3,768,776         0.05         0.05           R24         -5,208         37         439,310         3,768,566         0.05         0.08           R25         -4,465         -1,358         440,053         3,767,171         0.01         0.05           R26         -4,494         -2,183         440,024         3,766,346         0.01         0.00           R27         -4,079         -2,715         440,439         3,765,814         0.01         0.00           R28         -2,439         -3,174         442,079         3,765,355         0.04         0.01           R29         -726         -3,969         443,792         3,764,560         0.00         -0.02           R30         917         -4,031         445,435         3,764,498         -0.01         -0.01  | R18        | 1,506    | 1,549  | 446,024   | 3,770,078 | 0.00    | -0.25   |
| R21       -2,618       371       441,900       3,768,900       0.08       -0.07         R22       -2,518       471       442,000       3,769,000       0.02       -0.09         R23       -4,318       247       440,200       3,768,776       0.05       0.05         R24       -5,208       37       439,310       3,768,566       0.05       0.08         R25       -4,465       -1,358       440,053       3,767,171       0.01       0.05         R26       -4,494       -2,183       440,024       3,766,346       0.01       0.00         R27       -4,079       -2,715       440,439       3,765,814       0.01       0.00         R28       -2,439       -3,174       442,079       3,765,355       0.04       0.01         R29       -726       -3,969       443,792       3,764,560       0.00       -0.02         R30       917       -4,031       445,435       3,764,498       -0.01       -0.01   | R19        | 2,792    | 1,931  | 447,309   | 3,770,459 | 0.01    | -0.05   |
| R22       -2,518       471       442,000       3,769,000       0.02       -0.09         R23       -4,318       247       440,200       3,768,776       0.05       0.05         R24       -5,208       37       439,310       3,768,566       0.05       0.08         R25       -4,465       -1,358       440,053       3,767,171       0.01       0.05         R26       -4,494       -2,183       440,024       3,766,346       0.01       0.00         R27       -4,079       -2,715       440,439       3,765,814       0.01       0.00         R28       -2,439       -3,174       442,079       3,765,355       0.04       0.01         R29       -726       -3,969       443,792       3,764,560       0.00       -0.02         R30       917       -4,031       445,435       3,764,498       -0.01       -0.01   | R20        | -3,406   | 221    | 441,112   | 3,768,750 | 0.07    | 0.08    |
| R23       -4,318       247       440,200       3,768,776       0.05       0.05         R24       -5,208       37       439,310       3,768,566       0.05       0.08         R25       -4,465       -1,358       440,053       3,767,171       0.01       0.05         R26       -4,494       -2,183       440,024       3,766,346       0.01       0.00         R27       -4,079       -2,715       440,439       3,765,814       0.01       0.00         R28       -2,439       -3,174       442,079       3,765,355       0.04       0.01         R29       -726       -3,969       443,792       3,764,560       0.00       -0.02         R30       917       -4,031       445,435       3,764,498       -0.01       -0.01   | R21        | -2,618   | 371    | 441,900   | 3,768,900 | 0.08    | -0.07   |
| R24       -5,208       37       439,310       3,768,566       0.05       0.08         R25       -4,465       -1,358       440,053       3,767,171       0.01       0.05         R26       -4,494       -2,183       440,024       3,766,346       0.01       0.00         R27       -4,079       -2,715       440,439       3,765,814       0.01       0.00         R28       -2,439       -3,174       442,079       3,765,355       0.04       0.01         R29       -726       -3,969       443,792       3,764,560       0.00       -0.02         R30       917       -4,031       445,435       3,764,498       -0.01       -0.01  | R22        | -2,518   | 471    | 442,000   | 3,769,000 | 0.02    | -0.09   |
| R25       -4,465       -1,358       440,053       3,767,171       0.01       0.05         R26       -4,494       -2,183       440,024       3,766,346       0.01       0.00         R27       -4,079       -2,715       440,439       3,765,814       0.01       0.00         R28       -2,439       -3,174       442,079       3,765,355       0.04       0.01         R29       -726       -3,969       443,792       3,764,560       0.00       -0.02         R30       917       -4,031       445,435       3,764,498       -0.01       -0.01  | R23        | -4,318   | 247    | 440,200   | 3,768,776 | 0.05    | 0.05    |
| R26       -4,494       -2,183       440,024       3,766,346       0.01       0.00         R27       -4,079       -2,715       440,439       3,765,814       0.01       0.00         R28       -2,439       -3,174       442,079       3,765,355       0.04       0.01         R29       -726       -3,969       443,792       3,764,560       0.00       -0.02         R30       917       -4,031       445,435       3,764,498       -0.01       -0.01  | R24        | -5,208   | 37     | 439,310   | 3,768,566 | 0.05    | 0.08    |
| R27     -4,079     -2,715     440,439     3,765,814     0.01     0.00       R28     -2,439     -3,174     442,079     3,765,355     0.04     0.01       R29     -726     -3,969     443,792     3,764,560     0.00     -0.02       R30     917     -4,031     445,435     3,764,498     -0.01     -0.01  | R25        | -4,465   | -1,358 | 440,053   | 3,767,171 | 0.01    | 0.05    |
| R28       -2,439       -3,174       442,079       3,765,355       0.04       0.01         R29       -726       -3,969       443,792       3,764,560       0.00       -0.02         R30       917       -4,031       445,435       3,764,498       -0.01       -0.01  | R26        | -4,494   | -2,183 | 440,024   | 3,766,346 | 0.01    | 0.00    |
| R29     -726     -3,969     443,792     3,764,560     0.00     -0.02       R30     917     -4,031     445,435     3,764,498     -0.01     -0.01  | R27        | -4,079   | -2,715 | 440,439   | 3,765,814 | 0.01    | 0.00    |
| R30 917 -4,031 445,435 3,764,498 -0.01 -0.01   | R28        | -2,439   | -3,174 | 442,079   | 3,765,355 | 0.04    | 0.01    |
|  | R29        | -726     | -3,969 | 443,792   | 3,764,560 | 0.00    | -0.02   |
|  | R30        | 917      | -4,031 | 445,435   | 3,764,498 | -0.01   | -0.01   |
| R31 2,569 -3,950 447,087 3,764,579 0.00 0.00   | R31        | 2,569    | -3,950 | 447,087   | 3,764,579 | 0.00    | 0.00    |
| R32 3,822 3,039 448,340 3,771,568 0.00 -0.03   | R32        | 3,822    | 3,039  | 448,340   | 3,771,568 | 0.00    | -0.03   |
| R33 313 3,071 444,831 3,771,600 0.00 -0.03   | R33        | 313      | 3,071  | 444,831   | 3,771,600 | 0.00    | -0.03   |
| R34 -819 2,823 443,699 3,771,352 0.00 -0.06  | R34        | -819     | 2,823  | 443,699   | 3,771,352 | 0.00    | -0.06   |
| R35 -1,475 2,426 443,043 3,770,955 0.00 -0.03  | R35        | -1,475   | 2,426  | 443,043   | 3,770,955 | 0.00    | -0.03   |
| R36 -3,640 2,426 440,878 3,770,955 -0.01 0.01  | R36        | -3,640   | 2,426  | 440,878   | 3,770,955 | -0.01   | 0.01    |
| S1 -4,119 -1,686 440,399 3,766,843 0.01 0.00   | S1         | -4,119   | -1,686 | 440,399   | 3,766,843 | 0.01    | 0.00    |
| S2 -4,255 -1,885 440,262 3,766,643 0.00 0.00   | S2         | -4,255   | -1,885 | 440,262   | 3,766,643 | 0.00    | 0.00    |
| S3 -4,222 -890 440,296 3,767,639 0.03 0.02   | S3         | -4,222   | -890   | 440,296   | 3,767,639 | 0.03    | 0.02    |
| \$4         -3,905         1,397         440,612         3,769,926         0.03         -0.02  | <b>S4</b>  | -3,905   | 1,397  | 440,612   | 3,769,926 | 0.03    | -0.02   |
| S5 -3,319 1,201 441,199 3,769,730 0.04 -0.03   | <b>S</b> 5 | -3,319   | 1,201  | 441,199   | 3,769,730 | 0.04    | -0.03   |
| H1 -700 -2 595 443 818 3 765 934 0 00 -0 04  | H1         | -700     | -2,595 | 443,818   | 3,765,934 | 0.00    | -0.04   |

Health Impacts from Operational Activities Project Compared to Baseline – Onsite Worker - Cancer

| ID | X (m)  | Y (m) | UTM X (m) | UTM Y (m) | Phase 1 | Phase 2 |
|----|--------|-------|-----------|-----------|---------|---------|
| 1  | -1,858 | 544   | 442,660   | 3,769,073 | 0.10    | 0.12    |
| 2  | -1,769 | 541   | 442,749   | 3,769,070 | 0.12    | 0.15    |
| 3  | -1,659 | 544   | 442,859   | 3,769,073 | 0.14    | 0.18    |
| 4  | -1,566 | 550   | 442,951   | 3,769,078 | 0.16    | 0.20    |
| 5  | -1,419 | 639   | 443,099   | 3,769,168 | 0.13    | 0.17    |
| 6  | -1,327 | 500   | 443,191   | 3,769,029 | 0.28    | 0.33    |
| 7  | -1,295 | 633   | 443,223   | 3,769,162 | 0.15    | 0.20    |
| 8  | -1,177 | 613   | 443,341   | 3,769,142 | 0.19    | 0.24    |
| 9  | -1,177 | 492   | 443,341   | 3,769,021 | 0.33    | 0.39    |
| 10 | -992   | 590   | 443,526   | 3,769,119 | 0.25    | 0.31    |
| 11 | -824   | 339   | 443,693   | 3,768,868 | 0.80    | 0.91    |
| 12 | -717   | 385   | 443,800   | 3,768,914 | 0.65    | 0.76    |
| 13 | -654   | 449   | 443,864   | 3,768,977 | 0.50    | 0.59    |
| 14 | -486   | 607   | 444,031   | 3,769,136 | 0.30    | 0.36    |
| 15 | -212   | 521   | 444,306   | 3,769,050 | 0.40    | 0.47    |
| 16 | 261    | 489   | 444,779   | 3,769,018 | 0.37    | 0.43    |
| 17 | 380    | 486   | 444,898   | 3,769,015 | 0.37    | 0.42    |
| 18 | 553    | 477   | 445,071   | 3,769,006 | 0.37    | 0.43    |
| 19 | 1,096  | 463   | 445,614   | 3,768,992 | 0.38    | 0.41    |
| 20 | 1,194  | 466   | 445,712   | 3,768,995 | 0.36    | 0.37    |
| 21 | 1,287  | 472   | 445,804   | 3,769,000 | 0.34    | 0.34    |
| 22 | 1,396  | 466   | 445,914   | 3,768,995 | 0.34    | 0.30    |
| 23 | 1,211  | -597  | 445,729   | 3,767,932 | 0.23    | 0.42    |
| 24 | 1,220  | -738  | 445,738   | 3,767,791 | 0.18    | 0.33    |
| 25 | -1,153 | -438  | 443,364   | 3,768,091 | 0.06    | 0.15    |
| 26 | -1,000 | -525  | 443,517   | 3,768,004 | 0.20    | 0.38    |
| 27 | -804   | -351  | 443,714   | 3,768,177 | 1.30    | 2.12    |
| 28 | -608   | -386  | 443,910   | 3,768,143 | 1.71    | 2.74    |
| 29 | -625   | -450  | 443,893   | 3,768,079 | 1.75    | 2.79    |
| 30 | -510   | -374  | 444,008   | 3,768,154 | 1.76    | 2.83    |
| 31 | -484   | -525  | 444,034   | 3,768,004 | 1.63    | 2.60    |
| 32 | -16    | -657  | 444,502   | 3,767,871 | 1.83    | 2.86    |
| 33 | -270   | -458  | 444,248   | 3,768,071 | 1.98    | 3.22    |

Health Impacts from Operational Activities Project Compared to Baseline – Onsite Worker - Chronic

| ID | X (m)  | Y (m) | UTM X (m) | UTM Y (m) | Phase 1 | Phase 2 |
|----|--------|-------|-----------|-----------|---------|---------|
| 1  | -1,858 | 544   | 442,660   | 3,769,073 | 0.01    | 0.01    |
| 2  | -1,769 | 541   | 442,749   | 3,769,070 | 0.01    | 0.01    |
| 3  | -1,659 | 544   | 442,859   | 3,769,073 | 0.01    | 0.02    |
| 4  | -1,566 | 550   | 442,951   | 3,769,078 | 0.02    | 0.02    |
| 5  | -1,419 | 639   | 443,099   | 3,769,168 | 0.01    | 0.02    |
| 6  | -1,327 | 500   | 443,191   | 3,769,029 | 0.03    | 0.03    |
| 7  | -1,295 | 633   | 443,223   | 3,769,162 | 0.01    | 0.02    |
| 8  | -1,177 | 613   | 443,341   | 3,769,142 | 0.02    | 0.02    |
| 9  | -1,177 | 492   | 443,341   | 3,769,021 | 0.03    | 0.04    |
| 10 | -992   | 590   | 443,526   | 3,769,119 | 0.02    | 0.03    |
| 11 | -824   | 339   | 443,693   | 3,768,868 | 0.08    | 0.09    |
| 12 | -717   | 385   | 443,800   | 3,768,914 | 0.06    | 0.07    |
| 13 | -654   | 449   | 443,864   | 3,768,977 | 0.05    | 0.06    |
| 14 | -486   | 607   | 444,031   | 3,769,136 | 0.03    | 0.04    |
| 15 | -212   | 521   | 444,306   | 3,769,050 | 0.04    | 0.05    |
| 16 | 261    | 489   | 444,779   | 3,769,018 | 0.04    | 0.04    |
| 17 | 380    | 486   | 444,898   | 3,769,015 | 0.04    | 0.04    |
| 18 | 553    | 477   | 445,071   | 3,769,006 | 0.04    | 0.04    |
| 19 | 1,096  | 463   | 445,614   | 3,768,992 | 0.04    | 0.04    |
| 20 | 1,194  | 466   | 445,712   | 3,768,995 | 0.04    | 0.04    |
| 21 | 1,287  | 472   | 445,804   | 3,769,000 | 0.03    | 0.03    |
| 22 | 1,396  | 466   | 445,914   | 3,768,995 | 0.03    | 0.03    |
| 23 | 1,211  | -597  | 445,729   | 3,767,932 | 0.02    | 0.04    |
| 24 | 1,220  | -738  | 445,738   | 3,767,791 | 0.02    | 0.03    |
| 25 | -1,153 | -438  | 443,364   | 3,768,091 | 0.01    | 0.01    |
| 26 | -1,000 | -525  | 443,517   | 3,768,004 | 0.02    | 0.04    |
| 27 | -804   | -351  | 443,714   | 3,768,177 | 0.13    | 0.21    |
| 28 | -608   | -386  | 443,910   | 3,768,143 | 0.17    | 0.27    |
| 29 | -625   | -450  | 443,893   | 3,768,079 | 0.17    | 0.27    |
| 30 | -510   | -374  | 444,008   | 3,768,154 | 0.17    | 0.27    |
| 31 | -484   | -525  | 444,034   | 3,768,004 | 0.16    | 0.25    |
| 32 | -16    | -657  | 444,502   | 3,767,871 | 0.18    | 0.28    |
| 33 | -270   | -458  | 444,248   | 3,768,071 | 0.19    | 0.31    |

Health Impacts from Operational Activities Project Compared to Baseline – Onsite Worker - Acute

| ID | X (m)  | Y (m) | UTM X (m) | UTM Y (m) | Phase 1 | Phase 2 |
|----|--------|-------|-----------|-----------|---------|---------|
| 1  | -1,858 | 544   | 442,660   | 3,769,073 | 0.14    | 0.07    |
| 2  | -1,769 | 541   | 442,749   | 3,769,070 | 0.14    | 0.07    |
| 3  | -1,659 | 544   | 442,859   | 3,769,073 | 0.13    | 0.06    |
| 4  | -1,566 | 550   | 442,951   | 3,769,078 | 0.12    | 0.05    |
| 5  | -1,419 | 639   | 443,099   | 3,769,168 | 0.07    | 0.01    |
| 6  | -1,327 | 500   | 443,191   | 3,769,029 | 0.13    | 0.06    |
| 7  | -1,295 | 633   | 443,223   | 3,769,162 | 0.06    | 0.00    |
| 8  | -1,177 | 613   | 443,341   | 3,769,142 | 0.06    | 0.01    |
| 9  | -1,177 | 492   | 443,341   | 3,769,021 | 0.12    | 0.05    |
| 10 | -992   | 590   | 443,526   | 3,769,119 | 0.09    | 0.03    |
| 11 | -824   | 339   | 443,693   | 3,768,868 | 0.24    | 0.21    |
| 12 | -717   | 385   | 443,800   | 3,768,914 | 0.21    | 0.10    |
| 13 | -654   | 449   | 443,864   | 3,768,977 | 0.10    | 0.04    |
| 14 | -486   | 607   | 444,031   | 3,769,136 | -0.01   | 0.01    |
| 15 | -212   | 521   | 444,306   | 3,769,050 | -0.01   | -0.01   |
| 16 | 261    | 489   | 444,779   | 3,769,018 | 0.11    | 0.12    |
| 17 | 380    | 486   | 444,898   | 3,769,015 | 0.11    | 0.20    |
| 18 | 553    | 477   | 445,071   | 3,769,006 | 0.09    | 0.21    |
| 19 | 1,096  | 463   | 445,614   | 3,768,992 | -0.05   | 0.09    |
| 20 | 1,194  | 466   | 445,712   | 3,768,995 | -0.05   | 0.11    |
| 21 | 1,287  | 472   | 445,804   | 3,769,000 | 0.03    | 0.13    |
| 22 | 1,396  | 466   | 445,914   | 3,768,995 | 0.13    | 0.15    |
| 23 | 1,211  | -597  | 445,729   | 3,767,932 | -0.08   | 0.18    |
| 24 | 1,220  | -738  | 445,738   | 3,767,791 | -0.05   | 0.12    |
| 25 | -1,153 | -438  | 443,364   | 3,768,091 | -0.05   | 0.12    |
| 26 | -1,000 | -525  | 443,517   | 3,768,004 | 0.16    | 0.44    |
| 27 | -804   | -351  | 443,714   | 3,768,177 | 0.05    | 0.30    |
| 28 | -608   | -386  | 443,910   | 3,768,143 | 0.17    | 0.49    |
| 29 | -625   | -450  | 443,893   | 3,768,079 | 0.28    | 0.66    |
| 30 | -510   | -374  | 444,008   | 3,768,154 | 0.16    | 0.47    |
| 31 | -484   | -525  | 444,034   | 3,768,004 | 0.40    | 0.59    |
| 32 | -16    | -657  | 444,502   | 3,767,871 | 0.25    | 0.60    |
| 33 | -270   | -458  | 444,248   | 3,768,071 | 0.30    | 0.59    |

Health Impacts from Operational Activities Project Compared to Without Project – Onsite Worker - Cancer

| ID | X (m)  | Y (m) | UTM X (m) | UTM Y (m) | Phase 1 | Phase 2 |
|----|--------|-------|-----------|-----------|---------|---------|
| 1  | -1,858 | 544   | 442,660   | 3,769,073 | 0.02    | 0.01    |
| 2  | -1,769 | 541   | 442,749   | 3,769,070 | 0.02    | 0.01    |
| 3  | -1,659 | 544   | 442,859   | 3,769,073 | 0.03    | 0.01    |
| 4  | -1,566 | 550   | 442,951   | 3,769,078 | 0.03    | 0.01    |
| 5  | -1,419 | 639   | 443,099   | 3,769,168 | 0.03    | 0.01    |
| 6  | -1,327 | 500   | 443,191   | 3,769,029 | 0.03    | 0.01    |
| 7  | -1,295 | 633   | 443,223   | 3,769,162 | 0.03    | 0.01    |
| 8  | -1,177 | 613   | 443,341   | 3,769,142 | 0.03    | 0.00    |
| 9  | -1,177 | 492   | 443,341   | 3,769,021 | 0.04    | 0.00    |
| 10 | -992   | 590   | 443,526   | 3,769,119 | 0.04    | 0.00    |
| 11 | -824   | 339   | 443,693   | 3,768,868 | 0.07    | -0.09   |
| 12 | -717   | 385   | 443,800   | 3,768,914 | 0.07    | -0.07   |
| 13 | -654   | 449   | 443,864   | 3,768,977 | 0.06    | -0.04   |
| 14 | -486   | 607   | 444,031   | 3,769,136 | 0.05    | -0.02   |
| 15 | -212   | 521   | 444,306   | 3,769,050 | 0.08    | -0.06   |
| 16 | 261    | 489   | 444,779   | 3,769,018 | 0.12    | -0.37   |
| 17 | 380    | 486   | 444,898   | 3,769,015 | 0.13    | -0.59   |
| 18 | 553    | 477   | 445,071   | 3,769,006 | 0.14    | -0.96   |
| 19 | 1,096  | 463   | 445,614   | 3,768,992 | 0.19    | -1.98   |
| 20 | 1,194  | 466   | 445,712   | 3,768,995 | 0.20    | -2.47   |
| 21 | 1,287  | 472   | 445,804   | 3,769,000 | 0.20    | -2.94   |
| 22 | 1,396  | 466   | 445,914   | 3,768,995 | 0.21    | -3.62   |
| 23 | 1,211  | -597  | 445,729   | 3,767,932 | 0.24    | 0.80    |
| 24 | 1,220  | -738  | 445,738   | 3,767,791 | 0.17    | 0.64    |
| 25 | -1,153 | -438  | 443,364   | 3,768,091 | 0.17    | 0.24    |
| 26 | -1,000 | -525  | 443,517   | 3,768,004 | 0.32    | 0.46    |
| 27 | -804   | -351  | 443,714   | 3,768,177 | 1.59    | 2.40    |
| 28 | -608   | -386  | 443,910   | 3,768,143 | 2.00    | 2.96    |
| 29 | -625   | -450  | 443,893   | 3,768,079 | 1.98    | 2.93    |
| 30 | -510   | -374  | 444,008   | 3,768,154 | 2.09    | 3.07    |
| 31 | -484   | -525  | 444,034   | 3,768,004 | 1.85    | 2.69    |
| 32 | -16    | -657  | 444,502   | 3,767,871 | 1.95    | 2.92    |
| 33 | -270   | -458  | 444,248   | 3,768,071 | 2.34    | 3.38    |

Health Impacts from Operational Activities Project Compared to Without Project – Onsite Worker - Chronic

| ID | X (m)  | Y (m) | UTM X (m) | UTM Y (m) | Phase 1 | Phase 2 |
|----|--------|-------|-----------|-----------|---------|---------|
| 1  | -1,858 | 544   | 442,660   | 3,769,073 | 0.00    | 0.00    |
| 2  | -1,769 | 541   | 442,749   | 3,769,070 | 0.00    | 0.00    |
| 3  | -1,659 | 544   | 442,859   | 3,769,073 | 0.00    | 0.00    |
| 4  | -1,566 | 550   | 442,951   | 3,769,078 | 0.00    | 0.00    |
| 5  | -1,419 | 639   | 443,099   | 3,769,168 | 0.00    | 0.00    |
| 6  | -1,327 | 500   | 443,191   | 3,769,029 | 0.00    | 0.00    |
| 7  | -1,295 | 633   | 443,223   | 3,769,162 | 0.00    | 0.00    |
| 8  | -1,177 | 613   | 443,341   | 3,769,142 | 0.00    | 0.00    |
| 9  | -1,177 | 492   | 443,341   | 3,769,021 | 0.00    | 0.00    |
| 10 | -992   | 590   | 443,526   | 3,769,119 | 0.00    | 0.00    |
| 11 | -824   | 339   | 443,693   | 3,768,868 | 0.01    | -0.01   |
| 12 | -717   | 385   | 443,800   | 3,768,914 | 0.01    | -0.01   |
| 13 | -654   | 449   | 443,864   | 3,768,977 | 0.01    | 0.00    |
| 14 | -486   | 607   | 444,031   | 3,769,136 | 0.00    | 0.00    |
| 15 | -212   | 521   | 444,306   | 3,769,050 | 0.01    | -0.01   |
| 16 | 261    | 489   | 444,779   | 3,769,018 | 0.01    | -0.04   |
| 17 | 380    | 486   | 444,898   | 3,769,015 | 0.01    | -0.06   |
| 18 | 553    | 477   | 445,071   | 3,769,006 | 0.01    | -0.09   |
| 19 | 1,096  | 463   | 445,614   | 3,768,992 | 0.02    | -0.19   |
| 20 | 1,194  | 466   | 445,712   | 3,768,995 | 0.02    | -0.24   |
| 21 | 1,287  | 472   | 445,804   | 3,769,000 | 0.02    | -0.29   |
| 22 | 1,396  | 466   | 445,914   | 3,768,995 | 0.02    | -0.35   |
| 23 | 1,211  | -597  | 445,729   | 3,767,932 | 0.02    | 0.08    |
| 24 | 1,220  | -738  | 445,738   | 3,767,791 | 0.02    | 0.06    |
| 25 | -1,153 | -438  | 443,364   | 3,768,091 | 0.02    | 0.02    |
| 26 | -1,000 | -525  | 443,517   | 3,768,004 | 0.03    | 0.04    |
| 27 | -804   | -351  | 443,714   | 3,768,177 | 0.15    | 0.23    |
| 28 | -608   | -386  | 443,910   | 3,768,143 | 0.19    | 0.29    |
| 29 | -625   | -450  | 443,893   | 3,768,079 | 0.19    | 0.28    |
| 30 | -510   | -374  | 444,008   | 3,768,154 | 0.20    | 0.30    |
| 31 | -484   | -525  | 444,034   | 3,768,004 | 0.18    | 0.26    |
| 32 | -16    | -657  | 444,502   | 3,767,871 | 0.19    | 0.28    |
| 33 | -270   | -458  | 444,248   | 3,768,071 | 0.23    | 0.33    |

Health Impacts from Operational Activities Project Compared to Without Project – Onsite Worker - Acute

| ID | X (m)  | Y (m) | UTM X (m) | UTM Y (m) | Phase 1 | Phase 2 |
|----|--------|-------|-----------|-----------|---------|---------|
| 1  | -1,858 | 544   | 442,660   | 3,769,073 | 0.00    | -0.08   |
| 2  | -1,769 | 541   | 442,749   | 3,769,070 | 0.01    | -0.09   |
| 3  | -1,659 | 544   | 442,859   | 3,769,073 | 0.03    | -0.08   |
| 4  | -1,566 | 550   | 442,951   | 3,769,078 | 0.04    | -0.08   |
| 5  | -1,419 | 639   | 443,099   | 3,769,168 | 0.07    | -0.10   |
| 6  | -1,327 | 500   | 443,191   | 3,769,029 | 0.05    | -0.10   |
| 7  | -1,295 | 633   | 443,223   | 3,769,162 | 0.07    | -0.12   |
| 8  | -1,177 | 613   | 443,341   | 3,769,142 | 0.06    | -0.13   |
| 9  | -1,177 | 492   | 443,341   | 3,769,021 | 0.07    | -0.11   |
| 10 | -992   | 590   | 443,526   | 3,769,119 | 0.06    | -0.13   |
| 11 | -824   | 339   | 443,693   | 3,768,868 | 0.09    | -0.19   |
| 12 | -717   | 385   | 443,800   | 3,768,914 | 0.09    | -0.17   |
| 13 | -654   | 449   | 443,864   | 3,768,977 | 0.08    | -0.24   |
| 14 | -486   | 607   | 444,031   | 3,769,136 | 0.00    | -0.18   |
| 15 | -212   | 521   | 444,306   | 3,769,050 | -0.06   | -0.27   |
| 16 | 261    | 489   | 444,779   | 3,769,018 | 0.01    | -0.34   |
| 17 | 380    | 486   | 444,898   | 3,769,015 | 0.01    | -0.29   |
| 18 | 553    | 477   | 445,071   | 3,769,006 | 0.01    | -0.40   |
| 19 | 1,096  | 463   | 445,614   | 3,768,992 | 0.02    | -0.84   |
| 20 | 1,194  | 466   | 445,712   | 3,768,995 | 0.02    | -0.96   |
| 21 | 1,287  | 472   | 445,804   | 3,769,000 | 0.08    | -0.90   |
| 22 | 1,396  | 466   | 445,914   | 3,768,995 | 0.09    | -0.90   |
| 23 | 1,211  | -597  | 445,729   | 3,767,932 | 0.01    | 0.25    |
| 24 | 1,220  | -738  | 445,738   | 3,767,791 | 0.03    | 0.16    |
| 25 | -1,153 | -438  | 443,364   | 3,768,091 | 0.21    | 0.36    |
| 26 | -1,000 | -525  | 443,517   | 3,768,004 | 0.30    | 0.50    |
| 27 | -804   | -351  | 443,714   | 3,768,177 | 0.50    | 0.70    |
| 28 | -608   | -386  | 443,910   | 3,768,143 | 0.54    | 0.73    |
| 29 | -625   | -450  | 443,893   | 3,768,079 | 0.51    | 0.70    |
| 30 | -510   | -374  | 444,008   | 3,768,154 | 0.54    | 0.65    |
| 31 | -484   | -525  | 444,034   | 3,768,004 | 0.56    | 0.41    |
| 32 | -16    | -657  | 444,502   | 3,767,871 | 0.30    | 0.49    |
| 33 | -270   | -458  | 444,248   | 3,768,071 | 0.48    | 0.32    |

Health Impacts from Operational Activities Project Compared to Baseline – Offsite Worker - Cancer

| D  | •  |        |        | •         | •         |         |         |
|--|----|--------|--------|-----------|-----------|---------|---------|
| 2         -214         -1,028         444,304         3,767,501         0.22         0.40           3         -320         -985         444,198         3,767,561         0.23         0.42           4         -402         -968         444,116         3,767,586         0.22         0.41           5         -458         -943         444,059         3,767,686         0.22         0.41           6         -540         -871         443,978         3,767,686         0.23         0.43           7         -614         -843         443,904         3,767,686         0.23         0.43           8         -684         -841         443,834         3,767,688         0.22         0.40           9         -742         -799         443,775         3,767,780         0.22         0.41           10         -841         -773         443,677         3,767,796         0.12         0.22           11         -1,172         -733         443,364         3,767,527         0.14         0.25           13         -1,447         -746         443,071         3,767,932         0.10         0.16           14         -1,598         -534  | ID | X (m)  | Y (m)  | UTM X (m) | UTM Y (m) | Phase 1 | Phase 2 |
| 3         -320         -985         444,198         3,767,544         0.23         0.42           4         -402         -968         444,116         3,767,561         0.23         0.41           5         -458         -943         444,059         3,767,586         0.22         0.41           6         -540         -871         443,978         3,767,686         0.23         0.43           7         -614         -843         443,994         3,767,686         0.22         0.40           9         -742         -799         443,775         3,767,730         0.22         0.41           10         -841         -773         443,677         3,767,756         0.21         0.38           11         -1,172         -733         443,677         3,767,956         0.21         0.38           11         -1,127         -733         443,677         3,767,956         0.21         0.38           11         -1,127         -733         443,071         3,767,956         0.12         0.22           12         -966         -1,002         443,552         3,767,959         0.13         0.10           13         -1,447         -746 <td>1</td> <td></td> <td></td> <td></td> <td></td> <td>0.17</td> <td>0.29</td>                                   | 1  |        |        |           |           | 0.17    | 0.29    |
| 4         -402         -968         444,116         3,767,561         0.23         0.41           5         -458         -943         444,059         3,767,586         0.22         0.41           6         -540         -871         443,978         3,767,686         0.23         0.43           7         -614         -843         443,904         3,767,688         0.22         0.40           9         -742         -799         443,775         3,767,730         0.22         0.41           10         -841         -773         443,667         3,767,756         0.21         0.38           11         -1,172         -733         443,366         3,767,796         0.12         0.22           12         -966         -1,002         443,552         3,767,527         0.14         0.25           13         -1,447         -746         443,071         3,767,933         0.10         0.16           14         -1,598         -534         442,920         3,767,932         0.11         0.15           15         -1,600         -716         442,918         3,767,813         0.10         0.15           17         -2,090         -578<  | 2  | -214   | -1,028 | 444,304   | 3,767,501 | 0.22    | 0.40    |
| 5         -458         -943         444,059         3,767,586         0.22         0.41           6         -540         -871         443,978         3,767,658         0.24         0.43           7         -614         -843         443,904         3,767,686         0.22         0.40           8         -684         -841         443,834         3,767,730         0.22         0.41           10         -841         -773         443,677         3,767,756         0.21         0.38           11         -1,172         -733         443,346         3,767,796         0.12         0.22           12         -966         -1,002         443,552         3,767,527         0.14         0.25           13         -1,447         -746         443,071         3,767,833         0.10         0.16           14         -1,598         -534         442,920         3,767,935         0.13         0.17           15         -1,600         -716         442,707         3,767,932         0.11         0.15           16         -1,810         -597         442,707         3,767,813         0.10         0.13           18         -2,099         -7  | 3  | -320   | -985   | 444,198   | 3,767,544 | 0.23    | 0.42    |
| 6         -540         -871         443,978         3,767,658         0.24         0.43           7         -614         -843         443,904         3,767,686         0.23         0.43           8         -684         -841         443,834         3,767,688         0.22         0.40           9         -742         -799         443,775         3,767,730         0.22         0.41           10         -841         -773         443,677         3,767,756         0.21         0.38           11         -1,172         -733         443,366         3,767,796         0.12         0.22           12         -966         -1,002         443,552         3,767,783         0.10         0.16           14         -1,598         -534         442,920         3,767,955         0.13         0.17           15         -1,600         -716         442,918         3,767,913         0.10         0.15           16         -1,810         -597         442,707         3,767,932         0.11         0.15           17         -2,090         -578         442,707         3,767,815         0.09         0.12           19         -1,812         -7  | 4  | -402   | -968   | 444,116   | 3,767,561 | 0.23    | 0.41    |
| 7         -614         -843         443,904         3,767,686         0.23         0.43           8         -684         -841         443,834         3,767,688         0.22         0.40           9         -742         -799         443,775         3,767,730         0.22         0.41           10         -841         -773         443,677         3,767,796         0.12         0.22           11         -1,172         -733         443,346         3,767,796         0.12         0.22           12         -966         -1,002         443,552         3,767,957         0.14         0.25           13         -1,447         -746         443,071         3,767,983         0.10         0.16           14         -1,598         -534         442,920         3,767,995         0.13         0.17           15         -1,600         -716         442,918         3,767,813         0.10         0.15           16         -1,810         -597         442,707         3,767,951         0.10         0.13           17         -2,090         -578         442,427         3,767,815         0.09         0.12           19         -1,812 <td< td=""><td>5</td><td>-458</td><td>-943</td><td>444,059</td><td>3,767,586</td><td>0.22</td><td>0.41</td></td<>    | 5  | -458   | -943   | 444,059   | 3,767,586 | 0.22    | 0.41    |
| 8         -684         -841         443,834         3,767,688         0.22         0.40           9         -742         -799         443,775         3,767,730         0.22         0.41           10         -841         -773         443,677         3,767,756         0.21         0.38           11         -1,172         -733         443,346         3,767,576         0.12         0.22           12         -966         -1,002         443,552         3,767,527         0.14         0.25           13         -1,447         -746         443,071         3,767,795         0.10         0.16           14         -1,598         -534         442,920         3,767,995         0.13         0.17           15         -1,600         -716         442,918         3,767,813         0.10         0.15           16         -1,810         -597         442,707         3,767,932         0.11         0.15           17         -2,090         -578         442,427         3,767,815         0.09         0.12           19         -1,812         -716         442,706         3,767,813         0.10         0.14           20         -1,856   | 6  | -540   | -871   | 443,978   | 3,767,658 | 0.24    | 0.43    |
| 9  | 7  | -614   | -843   | 443,904   | 3,767,686 | 0.23    | 0.43    |
| 10         -841         -773         443,677         3,767,756         0.21         0.38           11         -1,172         -733         443,346         3,767,796         0.12         0.22           12         -966         -1,002         443,552         3,767,527         0.14         0.25           13         -1,447         -746         443,071         3,767,783         0.10         0.16           14         -1,598         -534         442,920         3,767,995         0.13         0.17           15         -1,600         -716         442,918         3,767,932         0.11         0.15           16         -1,810         -597         442,707         3,767,932         0.11         0.15           17         -2,090         -578         442,427         3,767,813         0.10         0.13           18         -2,089         -714         442,429         3,767,815         0.09         0.12           19         -1,812         -716         442,706         3,768,133         0.10         0.14           20         -1,856         -388         442,662         3,768,140         0.14         0.17           21         -2,104   | 8  | -684   | -841   | 443,834   | 3,767,688 | 0.22    | 0.40    |
| 11         -1,172         -733         443,346         3,767,796         0.12         0.22           12         -966         -1,002         443,552         3,767,527         0.14         0.25           13         -1,447         -746         443,071         3,767,783         0.10         0.16           14         -1,598         -534         442,920         3,767,995         0.13         0.17           15         -1,600         -716         442,918         3,767,813         0.10         0.15           16         -1,810         -597         442,707         3,767,951         0.10         0.15           17         -2,090         -578         442,427         3,767,951         0.10         0.13           18         -2,089         -714         442,429         3,767,815         0.09         0.12           19         -1,812         -716         442,706         3,768,183         0.10         0.14           20         -1,856         -388         442,662         3,768,140         0.14         0.17           21         -2,104         -421         442,144         3,768,284         0.11         0.14           22         -2,240   | 9  | -742   | -799   | 443,775   | 3,767,730 | 0.22    | 0.41    |
| 12         -966         -1,002         443,552         3,767,527         0.14         0.25           13         -1,447         -746         443,071         3,767,783         0.10         0.16           14         -1,598         -534         442,920         3,767,995         0.13         0.17           15         -1,600         -716         442,918         3,767,813         0.10         0.15           16         -1,810         -597         442,707         3,767,932         0.11         0.15           17         -2,090         -578         442,427         3,767,815         0.09         0.12           18         -2,089         -714         442,429         3,767,815         0.09         0.12           19         -1,812         -716         442,706         3,768,181         0.10         0.14           20         -1,856         -388         442,662         3,768,140         0.14         0.17           21         -2,104         -421         442,214         3,768,184         0.11         0.13           23         -2,391         -248         442,126         3,768,281         0.10         0.12           24         -2,609   | 10 | -841   | -773   | 443,677   | 3,767,756 | 0.21    | 0.38    |
| 13         -1,447         -746         443,071         3,767,783         0.10         0.16           14         -1,598         -534         442,920         3,767,995         0.13         0.17           15         -1,600         -716         442,918         3,767,813         0.10         0.15           16         -1,810         -597         442,707         3,767,932         0.11         0.15           17         -2,090         -578         442,427         3,767,951         0.10         0.13           18         -2,089         -714         442,429         3,767,815         0.09         0.12           19         -1,812         -716         442,706         3,767,813         0.10         0.14           20         -1,856         -388         442,662         3,768,140         0.14         0.17           21         -2,104         -421         442,144         3,768,184         0.11         0.14           22         -2,240         -345         442,278         3,768,184         0.11         0.13           23         -2,391         -248         442,126         3,768,281         0.10         0.12           24         -2,609   | 11 | -1,172 | -733   | 443,346   | 3,767,796 | 0.12    | 0.22    |
| 14         -1,598         -534         442,920         3,767,995         0.13         0.17           15         -1,600         -716         442,918         3,767,813         0.10         0.15           16         -1,810         -597         442,707         3,767,932         0.11         0.15           17         -2,090         -578         442,427         3,767,951         0.10         0.13           18         -2,089         -714         442,429         3,767,815         0.09         0.12           19         -1,812         -716         442,706         3,768,13         0.10         0.14           20         -1,856         -388         442,662         3,768,140         0.14         0.17           21         -2,104         -421         442,414         3,768,108         0.11         0.14           22         -2,240         -345         442,278         3,768,281         0.10         0.12           24         -2,609         -48         441,909         3,768,281         0.10         0.12           24         -2,609         -48         441,909         3,768,368         0.07         0.09           25         -2,473  | 12 | -966   | -1,002 | 443,552   | 3,767,527 | 0.14    | 0.25    |
| 15         -1,600         -716         442,918         3,767,813         0.10         0.15           16         -1,810         -597         442,707         3,767,932         0.11         0.15           17         -2,090         -578         442,427         3,767,951         0.10         0.13           18         -2,089         -714         442,429         3,767,815         0.09         0.12           19         -1,812         -716         442,706         3,767,813         0.10         0.14           20         -1,856         -388         442,662         3,768,140         0.14         0.17           21         -2,104         -421         442,414         3,768,108         0.11         0.14           22         -2,240         -345         442,278         3,768,184         0.11         0.13           23         -2,391         -248         442,126         3,768,281         0.10         0.12           24         -2,609         -48         441,909         3,768,284         0.07         0.09           25         -2,473         -265         442,045         3,768,264         0.08         0.11           26         -2,579  | 13 | -1,447 | -746   | 443,071   | 3,767,783 | 0.10    | 0.16    |
| 16         -1,810         -597         442,707         3,767,932         0.11         0.15           17         -2,090         -578         442,427         3,767,951         0.10         0.13           18         -2,089         -714         442,429         3,767,815         0.09         0.12           19         -1,812         -716         442,706         3,767,813         0.10         0.14           20         -1,856         -388         442,662         3,768,140         0.14         0.17           21         -2,104         -421         442,414         3,768,108         0.11         0.14           22         -2,240         -345         442,278         3,768,184         0.11         0.13           23         -2,391         -248         442,126         3,768,281         0.10         0.12           24         -2,609         -48         441,909         3,768,481         0.07         0.09           25         -2,473         -265         442,045         3,768,264         0.08         0.11           26         -2,579         -161         441,939         3,768,368         0.07         0.09           27         827   | 14 | -1,598 | -534   | 442,920   | 3,767,995 | 0.13    | 0.17    |
| 17         -2,090         -578         442,427         3,767,951         0.10         0.13           18         -2,089         -714         442,429         3,767,815         0.09         0.12           19         -1,812         -716         442,706         3,767,813         0.10         0.14           20         -1,856         -388         442,662         3,768,140         0.14         0.17           21         -2,104         -421         442,414         3,768,108         0.11         0.14           22         -2,240         -345         442,278         3,768,184         0.11         0.13           23         -2,391         -248         442,126         3,768,281         0.10         0.12           24         -2,609         -48         441,909         3,768,481         0.07         0.09           25         -2,473         -265         442,045         3,768,264         0.08         0.11           26         -2,579         -161         441,939         3,768,368         0.07         0.09           27         827         -940         445,345         3,767,588         0.14         0.24           28         1,016  | 15 | -1,600 | -716   | 442,918   | 3,767,813 | 0.10    | 0.15    |
| 18         -2,089         -714         442,429         3,767,815         0.09         0.12           19         -1,812         -716         442,706         3,767,813         0.10         0.14           20         -1,856         -388         442,662         3,768,140         0.14         0.17           21         -2,104         -421         442,414         3,768,108         0.11         0.14           22         -2,240         -345         442,278         3,768,184         0.11         0.13           23         -2,391         -248         442,126         3,768,281         0.10         0.12           24         -2,609         -48         441,909         3,768,481         0.07         0.09           25         -2,473         -265         442,045         3,768,264         0.08         0.11           26         -2,579         -161         441,939         3,768,368         0.07         0.09           27         827         -940         445,345         3,767,588         0.14         0.24           28         1,016         -940         445,534         3,767,408         0.12         0.20           30         961   | 16 | -1,810 | -597   | 442,707   | 3,767,932 | 0.11    | 0.15    |
| 19         -1,812         -716         442,706         3,767,813         0.10         0.14           20         -1,856         -388         442,662         3,768,140         0.14         0.17           21         -2,104         -421         442,414         3,768,108         0.11         0.14           22         -2,240         -345         442,278         3,768,184         0.11         0.13           23         -2,391         -248         442,126         3,768,281         0.10         0.12           24         -2,609         -48         441,909         3,768,281         0.07         0.09           25         -2,473         -265         442,045         3,768,264         0.08         0.11           26         -2,579         -161         441,939         3,768,368         0.07         0.09           27         827         -940         445,345         3,767,588         0.14         0.24           28         1,016         -940         445,534         3,767,488         0.14         0.24           29         785         -1,121         445,303         3,767,498         0.12         0.20           30         961         <  | 17 | -2,090 | -578   | 442,427   | 3,767,951 | 0.10    | 0.13    |
| 20         -1,856         -388         442,662         3,768,140         0.14         0.17           21         -2,104         -421         442,414         3,768,108         0.11         0.14           22         -2,240         -345         442,278         3,768,184         0.11         0.13           23         -2,391         -248         442,126         3,768,281         0.10         0.12           24         -2,609         -48         441,909         3,768,281         0.07         0.09           25         -2,473         -265         442,045         3,768,264         0.08         0.11           26         -2,579         -161         441,939         3,768,368         0.07         0.09           27         827         -940         445,345         3,767,588         0.14         0.24           28         1,016         -940         445,534         3,767,408         0.12         0.20           30         961         -1,074         445,478         3,767,408         0.12         0.20           31         987         -1,275         445,505         3,767,254         0.09         0.16           32         252 <t< td=""><td>18</td><td>-2,089</td><td>-714</td><td>442,429</td><td>3,767,815</td><td>0.09</td><td>0.12</td></t<>  | 18 | -2,089 | -714   | 442,429   | 3,767,815 | 0.09    | 0.12    |
| 21         -2,104         -421         442,414         3,768,108         0.11         0.14           22         -2,240         -345         442,278         3,768,184         0.11         0.13           23         -2,391         -248         442,126         3,768,281         0.10         0.12           24         -2,609         -48         441,909         3,768,481         0.07         0.09           25         -2,473         -265         442,045         3,768,264         0.08         0.11           26         -2,579         -161         441,939         3,768,368         0.07         0.09           27         827         -940         445,345         3,767,588         0.14         0.24           28         1,016         -940         445,534         3,767,588         0.14         0.24           29         785         -1,121         445,303         3,767,408         0.12         0.20           30         961         -1,074         445,478         3,767,455         0.12         0.20           31         987         -1,275         445,505         3,767,254         0.09         0.16           32         252 <td< td=""><td>19</td><td>-1,812</td><td>-716</td><td>442,706</td><td>3,767,813</td><td>0.10</td><td>0.14</td></td<> | 19 | -1,812 | -716   | 442,706   | 3,767,813 | 0.10    | 0.14    |
| 22         -2,240         -345         442,278         3,768,184         0.11         0.13           23         -2,391         -248         442,126         3,768,281         0.10         0.12           24         -2,609         -48         441,909         3,768,481         0.07         0.09           25         -2,473         -265         442,045         3,768,264         0.08         0.11           26         -2,579         -161         441,939         3,768,368         0.07         0.09           27         827         -940         445,345         3,767,588         0.14         0.24           28         1,016         -940         445,534         3,767,588         0.14         0.24           29         785         -1,121         445,303         3,767,408         0.12         0.20           30         961         -1,074         445,478         3,767,455         0.12         0.20           31         987         -1,275         445,505         3,767,254         0.09         0.16           32         252         -1,254         444,770         3,767,274         0.13         0.21           33         455   | 20 | -1,856 | -388   | 442,662   | 3,768,140 | 0.14    | 0.17    |
| 23         -2,391         -248         442,126         3,768,281         0.10         0.12           24         -2,609         -48         441,909         3,768,481         0.07         0.09           25         -2,473         -265         442,045         3,768,264         0.08         0.11           26         -2,579         -161         441,939         3,768,368         0.07         0.09           27         827         -940         445,345         3,767,588         0.14         0.24           28         1,016         -940         445,534         3,767,588         0.14         0.24           29         785         -1,121         445,303         3,767,408         0.12         0.20           30         961         -1,074         445,478         3,767,455         0.12         0.20           31         987         -1,275         445,505         3,767,254         0.09         0.16           32         252         -1,254         444,770         3,767,274         0.13         0.21           33         455         -1,330         444,973         3,767,094         0.10         0.15           35         1,248 <td< td=""><td>21</td><td>-2,104</td><td>-421</td><td>442,414</td><td>3,768,108</td><td>0.11</td><td>0.14</td></td<> | 21 | -2,104 | -421   | 442,414   | 3,768,108 | 0.11    | 0.14    |
| 24         -2,609         -48         441,909         3,768,481         0.07         0.09           25         -2,473         -265         442,045         3,768,264         0.08         0.11           26         -2,579         -161         441,939         3,768,368         0.07         0.09           27         827         -940         445,345         3,767,588         0.14         0.24           28         1,016         -940         445,534         3,767,588         0.14         0.24           29         785         -1,121         445,303         3,767,408         0.12         0.20           30         961         -1,074         445,478         3,767,455         0.12         0.20           31         987         -1,275         445,505         3,767,254         0.09         0.16           32         252         -1,254         444,770         3,767,274         0.13         0.21           33         455         -1,330         444,973         3,767,094         0.10         0.15           35         1,248         -969         445,766         3,767,559         0.12         0.22           36         1,239   | 22 | -2,240 | -345   | 442,278   | 3,768,184 | 0.11    | 0.13    |
| 25         -2,473         -265         442,045         3,768,264         0.08         0.11           26         -2,579         -161         441,939         3,768,368         0.07         0.09           27         827         -940         445,345         3,767,588         0.14         0.24           28         1,016         -940         445,534         3,767,588         0.14         0.24           29         785         -1,121         445,303         3,767,408         0.12         0.20           30         961         -1,074         445,478         3,767,455         0.12         0.20           31         987         -1,275         445,505         3,767,254         0.09         0.16           32         252         -1,254         444,770         3,767,274         0.13         0.21           33         455         -1,330         444,973         3,767,199         0.11         0.18           34         613         -1,435         445,131         3,767,559         0.12         0.22           36         1,239         -1,188         445,766         3,767,341         0.09         0.16           37         1,244 <t< td=""><td>23</td><td>-2,391</td><td>-248</td><td>442,126</td><td>3,768,281</td><td>0.10</td><td>0.12</td></t<>  | 23 | -2,391 | -248   | 442,126   | 3,768,281 | 0.10    | 0.12    |
| 26         -2,579         -161         441,939         3,768,368         0.07         0.09           27         827         -940         445,345         3,767,588         0.14         0.24           28         1,016         -940         445,534         3,767,588         0.14         0.24           29         785         -1,121         445,303         3,767,408         0.12         0.20           30         961         -1,074         445,478         3,767,455         0.12         0.20           31         987         -1,275         445,505         3,767,254         0.09         0.16           32         252         -1,254         444,770         3,767,274         0.13         0.21           33         455         -1,330         444,973         3,767,199         0.11         0.18           34         613         -1,435         445,131         3,767,094         0.10         0.15           35         1,248         -969         445,766         3,767,559         0.12         0.22           36         1,239         -1,188         445,757         3,767,341         0.09         0.16           37         1,244 <td< td=""><td>24</td><td>-2,609</td><td>-48</td><td>441,909</td><td>3,768,481</td><td>0.07</td><td>0.09</td></td<>  | 24 | -2,609 | -48    | 441,909   | 3,768,481 | 0.07    | 0.09    |
| 27       827       -940       445,345       3,767,588       0.14       0.24         28       1,016       -940       445,534       3,767,588       0.14       0.24         29       785       -1,121       445,303       3,767,408       0.12       0.20         30       961       -1,074       445,478       3,767,455       0.12       0.20         31       987       -1,275       445,505       3,767,254       0.09       0.16         32       252       -1,254       444,770       3,767,274       0.13       0.21         33       455       -1,330       444,973       3,767,199       0.11       0.18         34       613       -1,435       445,131       3,767,094       0.10       0.15         35       1,248       -969       445,766       3,767,559       0.12       0.22         36       1,239       -1,188       445,757       3,767,341       0.09       0.16         37       1,244       -1,381       445,761       3,767,147       0.07       0.13         38       1,382       -972       445,899       3,767,355       0.09       0.16         40       1,3   | 25 | -2,473 | -265   | 442,045   | 3,768,264 | 0.08    | 0.11    |
| 28       1,016       -940       445,534       3,767,588       0.14       0.24         29       785       -1,121       445,303       3,767,408       0.12       0.20         30       961       -1,074       445,478       3,767,455       0.12       0.20         31       987       -1,275       445,505       3,767,254       0.09       0.16         32       252       -1,254       444,770       3,767,274       0.13       0.21         33       455       -1,330       444,973       3,767,199       0.11       0.18         34       613       -1,435       445,131       3,767,094       0.10       0.15         35       1,248       -969       445,766       3,767,559       0.12       0.22         36       1,239       -1,188       445,757       3,767,341       0.09       0.16         37       1,244       -1,381       445,761       3,767,147       0.07       0.13         38       1,382       -972       445,899       3,767,557       0.12       0.22         39       1,382       -1,174       445,899       3,767,355       0.09       0.16         40 <td< td=""><td>26</td><td>-2,579</td><td>-161</td><td>441,939</td><td>3,768,368</td><td>0.07</td><td>0.09</td></td<>  | 26 | -2,579 | -161   | 441,939   | 3,768,368 | 0.07    | 0.09    |
| 29       785       -1,121       445,303       3,767,408       0.12       0.20         30       961       -1,074       445,478       3,767,455       0.12       0.20         31       987       -1,275       445,505       3,767,254       0.09       0.16         32       252       -1,254       444,770       3,767,274       0.13       0.21         33       455       -1,330       444,973       3,767,199       0.11       0.18         34       613       -1,435       445,131       3,767,094       0.10       0.15         35       1,248       -969       445,766       3,767,559       0.12       0.22         36       1,239       -1,188       445,757       3,767,341       0.09       0.16         37       1,244       -1,381       445,761       3,767,147       0.07       0.13         38       1,382       -972       445,899       3,767,557       0.12       0.22         39       1,382       -1,174       445,899       3,767,138       0.07       0.12         40       1,391       -1,390       445,908       3,767,138       0.07       0.12  | 27 | 827    | -940   | 445,345   | 3,767,588 | 0.14    | 0.24    |
| 30         961         -1,074         445,478         3,767,455         0.12         0.20           31         987         -1,275         445,505         3,767,254         0.09         0.16           32         252         -1,254         444,770         3,767,274         0.13         0.21           33         455         -1,330         444,973         3,767,199         0.11         0.18           34         613         -1,435         445,131         3,767,094         0.10         0.15           35         1,248         -969         445,766         3,767,559         0.12         0.22           36         1,239         -1,188         445,757         3,767,341         0.09         0.16           37         1,244         -1,381         445,761         3,767,147         0.07         0.13           38         1,382         -972         445,899         3,767,557         0.12         0.22           39         1,382         -1,174         445,899         3,767,138         0.07         0.16           40         1,391         -1,390         445,908         3,767,138         0.07         0.12  | 28 | 1,016  | -940   | 445,534   | 3,767,588 | 0.14    | 0.24    |
| 31     987     -1,275     445,505     3,767,254     0.09     0.16       32     252     -1,254     444,770     3,767,274     0.13     0.21       33     455     -1,330     444,973     3,767,199     0.11     0.18       34     613     -1,435     445,131     3,767,094     0.10     0.15       35     1,248     -969     445,766     3,767,559     0.12     0.22       36     1,239     -1,188     445,757     3,767,341     0.09     0.16       37     1,244     -1,381     445,761     3,767,147     0.07     0.13       38     1,382     -972     445,899     3,767,557     0.12     0.22       39     1,382     -1,174     445,899     3,767,355     0.09     0.16       40     1,391     -1,390     445,908     3,767,138     0.07     0.12  | 29 | 785    | -1,121 | 445,303   | 3,767,408 | 0.12    | 0.20    |
| 32       252       -1,254       444,770       3,767,274       0.13       0.21         33       455       -1,330       444,973       3,767,199       0.11       0.18         34       613       -1,435       445,131       3,767,094       0.10       0.15         35       1,248       -969       445,766       3,767,559       0.12       0.22         36       1,239       -1,188       445,757       3,767,341       0.09       0.16         37       1,244       -1,381       445,761       3,767,147       0.07       0.13         38       1,382       -972       445,899       3,767,557       0.12       0.22         39       1,382       -1,174       445,899       3,767,355       0.09       0.16         40       1,391       -1,390       445,908       3,767,138       0.07       0.12  | 30 | 961    | -1,074 | 445,478   | 3,767,455 | 0.12    | 0.20    |
| 33     455     -1,330     444,973     3,767,199     0.11     0.18       34     613     -1,435     445,131     3,767,094     0.10     0.15       35     1,248     -969     445,766     3,767,559     0.12     0.22       36     1,239     -1,188     445,757     3,767,341     0.09     0.16       37     1,244     -1,381     445,761     3,767,147     0.07     0.13       38     1,382     -972     445,899     3,767,557     0.12     0.22       39     1,382     -1,174     445,899     3,767,355     0.09     0.16       40     1,391     -1,390     445,908     3,767,138     0.07     0.12  | 31 | 987    | -1,275 | 445,505   | 3,767,254 | 0.09    | 0.16    |
| 34       613       -1,435       445,131       3,767,094       0.10       0.15         35       1,248       -969       445,766       3,767,559       0.12       0.22         36       1,239       -1,188       445,757       3,767,341       0.09       0.16         37       1,244       -1,381       445,761       3,767,147       0.07       0.13         38       1,382       -972       445,899       3,767,557       0.12       0.22         39       1,382       -1,174       445,899       3,767,355       0.09       0.16         40       1,391       -1,390       445,908       3,767,138       0.07       0.12  | 32 | 252    | -1,254 | 444,770   | 3,767,274 | 0.13    | 0.21    |
| 34     613     -1,435     445,131     3,767,094     0.10     0.15       35     1,248     -969     445,766     3,767,559     0.12     0.22       36     1,239     -1,188     445,757     3,767,341     0.09     0.16       37     1,244     -1,381     445,761     3,767,147     0.07     0.13       38     1,382     -972     445,899     3,767,557     0.12     0.22       39     1,382     -1,174     445,899     3,767,355     0.09     0.16       40     1,391     -1,390     445,908     3,767,138     0.07     0.12  | 33 | 455    | -1,330 | 444,973   | 3,767,199 | 0.11    | 0.18    |
| 35     1,248     -969     445,766     3,767,559     0.12     0.22       36     1,239     -1,188     445,757     3,767,341     0.09     0.16       37     1,244     -1,381     445,761     3,767,147     0.07     0.13       38     1,382     -972     445,899     3,767,557     0.12     0.22       39     1,382     -1,174     445,899     3,767,355     0.09     0.16       40     1,391     -1,390     445,908     3,767,138     0.07     0.12  | 34 | 613    |        | 445,131   | 3,767,094 | 0.10    | 0.15    |
| 36     1,239     -1,188     445,757     3,767,341     0.09     0.16       37     1,244     -1,381     445,761     3,767,147     0.07     0.13       38     1,382     -972     445,899     3,767,557     0.12     0.22       39     1,382     -1,174     445,899     3,767,355     0.09     0.16       40     1,391     -1,390     445,908     3,767,138     0.07     0.12  | 35 | 1,248  | -969   |           |           |         |         |
| 37     1,244     -1,381     445,761     3,767,147     0.07     0.13       38     1,382     -972     445,899     3,767,557     0.12     0.22       39     1,382     -1,174     445,899     3,767,355     0.09     0.16       40     1,391     -1,390     445,908     3,767,138     0.07     0.12  | 36 |        | -1,188 |           |           |         | 0.16    |
| 38     1,382     -972     445,899     3,767,557     0.12     0.22       39     1,382     -1,174     445,899     3,767,355     0.09     0.16       40     1,391     -1,390     445,908     3,767,138     0.07     0.12  |    |        |        |           |           |         |         |
| 39     1,382     -1,174     445,899     3,767,355     0.09     0.16       40     1,391     -1,390     445,908     3,767,138     0.07     0.12  |    |        |        |           |           |         |         |
| 40 1,391 -1,390 445,908 3,767,138 0.07 0.12  |    |        |        | ·         |           |         |         |
|  |    |        |        |           |           |         |         |
|  | 41 |        |        |           |           | 0.11    | 0.18    |

|    | 1      |        | I       |           |      |      |
|----|--------|--------|---------|-----------|------|------|
| 42 | 1,736  | -1,263 | 446,254 | 3,767,265 | 0.07 | 0.12 |
| 43 | 2,602  | -579   | 447,119 | 3,767,950 | 0.12 | 0.16 |
| 44 | 2,599  | -760   | 447,117 | 3,767,769 | 0.07 | 0.11 |
| 45 | 2,782  | -579   | 447,300 | 3,767,950 | 0.10 | 0.13 |
| 46 | 2,785  | -749   | 447,303 | 3,767,780 | 0.06 | 0.09 |
| 47 | 3,005  | -705   | 447,523 | 3,767,824 | 0.06 | 0.08 |
| 48 | 2,442  | -946   | 446,959 | 3,767,583 | 0.07 | 0.11 |
| 49 | 2,586  | -954   | 447,104 | 3,767,575 | 0.06 | 0.09 |
| 50 | 2,769  | -951   | 447,287 | 3,767,578 | 0.05 | 0.08 |
| 51 | 2,982  | -951   | 447,499 | 3,767,578 | 0.04 | 0.07 |
| 52 | 2,463  | -1,087 | 446,980 | 3,767,442 | 0.06 | 0.09 |
| 53 | 2,623  | -1,090 | 447,140 | 3,767,439 | 0.05 | 0.08 |
| 54 | 2,811  | -1,087 | 447,329 | 3,767,442 | 0.04 | 0.07 |
| 55 | 2,434  | -1,252 | 446,952 | 3,767,276 | 0.05 | 0.08 |
| 56 | 2,628  | -1,266 | 447,145 | 3,767,263 | 0.04 | 0.07 |
| 57 | 2,795  | -1,252 | 447,313 | 3,767,276 | 0.03 | 0.06 |
| 58 | 2,035  | -1,507 | 446,553 | 3,767,022 | 0.05 | 0.08 |
| 59 | 2,114  | -1,653 | 446,632 | 3,766,875 | 0.05 | 0.06 |
| 60 | 2,083  | -985   | 446,600 | 3,767,544 | 0.10 | 0.15 |
| 61 | 2,415  | -1,425 | 446,933 | 3,767,103 | 0.05 | 0.07 |
| 62 | 3,404  | -181   | 447,922 | 3,768,348 | 0.12 | 0.16 |
| 63 | 3,396  | -361   | 447,914 | 3,768,167 | 0.10 | 0.12 |
| 64 | 3,525  | -422   | 448,042 | 3,768,107 | 0.08 | 0.10 |
| 65 | 3,530  | -209   | 448,048 | 3,768,319 | 0.11 | 0.14 |
| 66 | 3,420  | -561   | 447,938 | 3,767,968 | 0.07 | 0.08 |
| 67 | 3,386  | 13     | 447,903 | 3,768,542 | 0.15 | 0.20 |
| 68 | 3,556  | 5      | 448,074 | 3,768,534 | 0.13 | 0.17 |
| 69 | 3,525  | 244    | 448,042 | 3,768,773 | 0.14 | 0.19 |
| 70 | 3,210  | 265    | 447,728 | 3,768,794 | 0.17 | 0.24 |
| 71 | 3,210  | 448    | 447,728 | 3,768,977 | 0.16 | 0.23 |
| 72 | 3,409  | 380    | 447,927 | 3,768,909 | 0.15 | 0.21 |
| 73 | 3,179  | 716    | 447,696 | 3,769,244 | 0.15 | 0.20 |
| 74 | 3,370  | 721    | 447,888 | 3,769,250 | 0.14 | 0.19 |
| 75 | 3,024  | 687    | 447,542 | 3,769,216 | 0.16 | 0.22 |
| 76 | 2,791  | 708    | 447,309 | 3,769,237 | 0.17 | 0.22 |
| 77 | -2,356 | 533    | 442,161 | 3,769,062 | 0.05 | 0.07 |
| 78 | -2,353 | 617    | 442,165 | 3,769,146 | 0.04 | 0.06 |
| 79 | -2,453 | 616    | 442,065 | 3,769,145 | 0.04 | 0.05 |
| 80 | -2,454 | 524    | 442,064 | 3,769,053 | 0.05 | 0.06 |
| 81 | -2,076 | 786    | 442,442 | 3,769,314 | 0.04 | 0.06 |
| 82 | -2,019 | 788    | 442,499 | 3,769,317 | 0.04 | 0.06 |
| 83 | -1,595 | 781    | 442,923 | 3,769,310 | 0.07 | 0.09 |
| 84 | -1,505 | 786    | 443,013 | 3,769,314 | 0.07 | 0.10 |
| 85 | -1,678 | 742    | 442,839 | 3,769,271 | 0.07 | 0.09 |

|     | ı      | I     | I       |           |      |      |
|-----|--------|-------|---------|-----------|------|------|
| 86  | -1,854 | 776   | 442,664 | 3,769,304 | 0.05 | 0.07 |
| 87  | -1,965 | 776   | 442,553 | 3,769,305 | 0.05 | 0.06 |
| 88  | -1,911 | 775   | 442,606 | 3,769,304 | 0.05 | 0.07 |
| 89  | -1,394 | 986   | 443,124 | 3,769,515 | 0.05 | 0.07 |
| 90  | -1,282 | 993   | 443,236 | 3,769,522 | 0.06 | 0.08 |
| 91  | -1,186 | 1,005 | 443,332 | 3,769,534 | 0.06 | 0.09 |
| 92  | -1,181 | 959   | 443,337 | 3,769,488 | 0.07 | 0.09 |
| 93  | -1,186 | 914   | 443,331 | 3,769,442 | 0.07 | 0.10 |
| 94  | -1,189 | 871   | 443,329 | 3,769,400 | 0.08 | 0.11 |
| 95  | -1,292 | 880   | 443,226 | 3,769,409 | 0.07 | 0.10 |
| 96  | -1,286 | 918   | 443,232 | 3,769,447 | 0.06 | 0.09 |
| 97  | -1,401 | 898   | 443,117 | 3,769,427 | 0.06 | 0.09 |
| 98  | -1,066 | 901   | 443,451 | 3,769,429 | 0.09 | 0.12 |
| 99  | -1,060 | 991   | 443,458 | 3,769,520 | 0.07 | 0.10 |
| 100 | -1,068 | 1,059 | 443,450 | 3,769,588 | 0.06 | 0.09 |
| 101 | -966   | 1,080 | 443,552 | 3,769,609 | 0.07 | 0.09 |
| 102 | -948   | 976   | 443,570 | 3,769,505 | 0.08 | 0.11 |
| 103 | -1,011 | 926   | 443,507 | 3,769,454 | 0.09 | 0.12 |
| 104 | -999   | 874   | 443,519 | 3,769,402 | 0.10 | 0.13 |
| 105 | -934   | 915   | 443,584 | 3,769,444 | 0.10 | 0.13 |
| 106 | -736   | 929   | 443,781 | 3,769,458 | 0.11 | 0.14 |
| 107 | -789   | 911   | 443,729 | 3,769,439 | 0.11 | 0.15 |
| 108 | -831   | 1,001 | 443,687 | 3,769,530 | 0.09 | 0.12 |
| 109 | -797   | 1,056 | 443,721 | 3,769,585 | 0.08 | 0.11 |
| 110 | -725   | 1,051 | 443,793 | 3,769,579 | 0.09 | 0.11 |
| 111 | -724   | 1,131 | 443,794 | 3,769,660 | 0.07 | 0.10 |
| 112 | -796   | 1,116 | 443,721 | 3,769,644 | 0.07 | 0.10 |
| 113 | -799   | 1,176 | 443,719 | 3,769,704 | 0.06 | 0.09 |
| 114 | -671   | 1,113 | 443,847 | 3,769,642 | 0.08 | 0.10 |
| 115 | -303   | 1,090 | 444,215 | 3,769,619 | 0.11 | 0.13 |
| 116 | -284   | 1,041 | 444,234 | 3,769,570 | 0.12 | 0.14 |
| 117 | -233   | 1,064 | 444,285 | 3,769,592 | 0.12 | 0.14 |
| 118 | -149   | 1,112 | 444,368 | 3,769,641 | 0.11 | 0.13 |
| 119 | -76    | 1,151 | 444,442 | 3,769,680 | 0.11 | 0.13 |
| 120 | -176   | 1,178 | 444,341 | 3,769,707 | 0.10 | 0.12 |
| 121 | -231   | 1,163 | 444,286 | 3,769,692 | 0.10 | 0.12 |
| 122 | -285   | 1,237 | 444,233 | 3,769,766 | 0.08 | 0.10 |
| 123 | -380   | 1,200 | 444,138 | 3,769,729 | 0.08 | 0.10 |
| 124 | -390   | 828   | 444,128 | 3,769,357 | 0.18 | 0.21 |
| 125 | -516   | 1,087 | 444,001 | 3,769,616 | 0.09 | 0.12 |
| 126 | 279    | 1,124 | 444,797 | 3,769,653 | 0.13 | 0.15 |
| 127 | 440    | 1,149 | 444,957 | 3,769,677 | 0.13 | 0.15 |
| 128 | 1,137  | 966   | 445,654 | 3,769,495 | 0.15 | 0.19 |
| 129 | 1,116  | 869   | 445,634 | 3,769,398 | 0.17 | 0.21 |

| 130 | 1,051 | 1,171 | 445,569 | 3,769,699 | 0.12 | 0.15 |
|-----|-------|-------|---------|-----------|------|------|
| 131 | 1,606 | 847   | 446,124 | 3,769,376 | 0.17 | 0.20 |
| 132 | 1,593 | 975   | 446,111 | 3,769,504 | 0.14 | 0.18 |
| 133 | 1,607 | 1,072 | 446,125 | 3,769,601 | 0.13 | 0.16 |
| 134 | 1,611 | 1,152 | 446,129 | 3,769,681 | 0.12 | 0.15 |
| 135 | 1,774 | 990   | 446,291 | 3,769,519 | 0.14 | 0.17 |
| 136 | 1,876 | 1,070 | 446,394 | 3,769,599 | 0.12 | 0.16 |
| 137 | 1,938 | 1,068 | 446,456 | 3,769,597 | 0.12 | 0.16 |
| 138 | 1,966 | 999   | 446,484 | 3,769,528 | 0.13 | 0.17 |
| 139 | 1,790 | 916   | 446,308 | 3,769,445 | 0.15 | 0.19 |
| 140 | 2,127 | 907   | 446,645 | 3,769,436 | 0.15 | 0.18 |
| 141 | 2,015 | 838   | 446,533 | 3,769,367 | 0.16 | 0.20 |
| 142 | 2,091 | 844   | 446,609 | 3,769,373 | 0.16 | 0.19 |
| 143 | 2,252 | 931   | 446,770 | 3,769,460 | 0.14 | 0.18 |
| 144 | 2,686 | 885   | 447,204 | 3,769,414 | 0.15 | 0.19 |
| 145 | 2,628 | 1,042 | 447,146 | 3,769,570 | 0.13 | 0.16 |
| 146 | 2,473 | 1,050 | 446,991 | 3,769,578 | 0.12 | 0.16 |
| 147 | 2,739 | 1,096 | 447,257 | 3,769,625 | 0.12 | 0.16 |

Health Impacts from Operational Activities Project Compared to Baseline – Offsite Worker - Chronic

| ID | X (m)  | Y (m)  | UTM X (m) | UTM Y (m) | Phase 1 | Phase 2 |
|----|--------|--------|-----------|-----------|---------|---------|
| 1  | 7      | -1,125 | 444,525   | 3,767,404 | 0.02    | 0.03    |
| 2  | -214   | -1,028 | 444,304   | 3,767,501 | 0.02    | 0.04    |
| 3  | -320   | -985   | 444,198   | 3,767,544 | 0.02    | 0.04    |
| 4  | -402   | -968   | 444,116   | 3,767,561 | 0.02    | 0.04    |
| 5  | -458   | -943   | 444,059   | 3,767,586 | 0.02    | 0.04    |
| 6  | -540   | -871   | 443,978   | 3,767,658 | 0.02    | 0.04    |
| 7  | -614   | -843   | 443,904   | 3,767,686 | 0.02    | 0.04    |
| 8  | -684   | -841   | 443,834   | 3,767,688 | 0.02    | 0.04    |
| 9  | -742   | -799   | 443,775   | 3,767,730 | 0.02    | 0.04    |
| 10 | -841   | -773   | 443,677   | 3,767,756 | 0.02    | 0.04    |
| 11 | -1,172 | -733   | 443,346   | 3,767,796 | 0.01    | 0.02    |
| 12 | -966   | -1,002 | 443,552   | 3,767,527 | 0.01    | 0.02    |
| 13 | -1,447 | -746   | 443,071   | 3,767,783 | 0.01    | 0.02    |
| 14 | -1,598 | -534   | 442,920   | 3,767,995 | 0.01    | 0.02    |
| 15 | -1,600 | -716   | 442,918   | 3,767,813 | 0.01    | 0.01    |
| 16 | -1,810 | -597   | 442,707   | 3,767,932 | 0.01    | 0.01    |
| 17 | -2,090 | -578   | 442,427   | 3,767,951 | 0.01    | 0.01    |
| 18 | -2,089 | -714   | 442,429   | 3,767,815 | 0.01    | 0.01    |
| 19 | -1,812 | -716   | 442,706   | 3,767,813 | 0.01    | 0.01    |
| 20 | -1,856 | -388   | 442,662   | 3,768,140 | 0.01    | 0.02    |
| 21 | -2,104 | -421   | 442,414   | 3,768,108 | 0.01    | 0.01    |
| 22 | -2,240 | -345   | 442,278   | 3,768,184 | 0.01    | 0.01    |
| 23 | -2,391 | -248   | 442,126   | 3,768,281 | 0.01    | 0.01    |
| 24 | -2,609 | -48    | 441,909   | 3,768,481 | 0.01    | 0.01    |
| 25 | -2,473 | -265   | 442,045   | 3,768,264 | 0.01    | 0.01    |
| 26 | -2,579 | -161   | 441,939   | 3,768,368 | 0.01    | 0.01    |
| 27 | 827    | -940   | 445,345   | 3,767,588 | 0.01    | 0.02    |
| 28 | 1,016  | -940   | 445,534   | 3,767,588 | 0.01    | 0.02    |
| 29 | 785    | -1,121 | 445,303   | 3,767,408 | 0.01    | 0.02    |
| 30 | 961    | -1,074 | 445,478   | 3,767,455 | 0.01    | 0.02    |
| 31 | 987    | -1,275 | 445,505   | 3,767,254 | 0.01    | 0.02    |
| 32 | 252    | -1,254 | 444,770   | 3,767,274 | 0.01    | 0.02    |
| 33 | 455    | -1,330 | 444,973   | 3,767,199 | 0.01    | 0.02    |
| 34 | 613    | -1,435 | 445,131   | 3,767,094 | 0.01    | 0.02    |
| 35 | 1,248  | -969   | 445,766   | 3,767,559 | 0.01    | 0.02    |
| 36 | 1,239  | -1,188 | 445,757   | 3,767,341 | 0.01    | 0.02    |
| 37 | 1,244  | -1,381 | 445,761   | 3,767,147 | 0.01    | 0.01    |
| 38 | 1,382  | -972   | 445,899   | 3,767,557 | 0.01    | 0.02    |
| 39 | 1,382  | -1,174 | 445,899   | 3,767,355 | 0.01    | 0.02    |
| 40 | 1,391  | -1,390 | 445,908   | 3,767,138 | 0.01    | 0.01    |
| 41 | 1,682  | -1,009 | 446,200   | 3,767,519 | 0.01    | 0.02    |
| 42 | 1,736  | -1,263 | 446,254   | 3,767,265 | 0.01    | 0.01    |

|    | I      |        |         |           | I    |      |
|----|--------|--------|---------|-----------|------|------|
| 43 | 2,602  | -579   | 447,119 | 3,767,950 | 0.01 | 0.02 |
| 44 | 2,599  | -760   | 447,117 | 3,767,769 | 0.01 | 0.01 |
| 45 | 2,782  | -579   | 447,300 | 3,767,950 | 0.01 | 0.01 |
| 46 | 2,785  | -749   | 447,303 | 3,767,780 | 0.01 | 0.01 |
| 47 | 3,005  | -705   | 447,523 | 3,767,824 | 0.01 | 0.01 |
| 48 | 2,442  | -946   | 446,959 | 3,767,583 | 0.01 | 0.01 |
| 49 | 2,586  | -954   | 447,104 | 3,767,575 | 0.01 | 0.01 |
| 50 | 2,769  | -951   | 447,287 | 3,767,578 | 0.00 | 0.01 |
| 51 | 2,982  | -951   | 447,499 | 3,767,578 | 0.00 | 0.01 |
| 52 | 2,463  | -1,087 | 446,980 | 3,767,442 | 0.01 | 0.01 |
| 53 | 2,623  | -1,090 | 447,140 | 3,767,439 | 0.00 | 0.01 |
| 54 | 2,811  | -1,087 | 447,329 | 3,767,442 | 0.00 | 0.01 |
| 55 | 2,434  | -1,252 | 446,952 | 3,767,276 | 0.00 | 0.01 |
| 56 | 2,628  | -1,266 | 447,145 | 3,767,263 | 0.00 | 0.01 |
| 57 | 2,795  | -1,252 | 447,313 | 3,767,276 | 0.00 | 0.01 |
| 58 | 2,035  | -1,507 | 446,553 | 3,767,022 | 0.01 | 0.01 |
| 59 | 2,114  | -1,653 | 446,632 | 3,766,875 | 0.00 | 0.01 |
| 60 | 2,083  | -985   | 446,600 | 3,767,544 | 0.01 | 0.01 |
| 61 | 2,415  | -1,425 | 446,933 | 3,767,103 | 0.00 | 0.01 |
| 62 | 3,404  | -181   | 447,922 | 3,768,348 | 0.01 | 0.02 |
| 63 | 3,396  | -361   | 447,914 | 3,768,167 | 0.01 | 0.01 |
| 64 | 3,525  | -422   | 448,042 | 3,768,107 | 0.01 | 0.01 |
| 65 | 3,530  | -209   | 448,048 | 3,768,319 | 0.01 | 0.01 |
| 66 | 3,420  | -561   | 447,938 | 3,767,968 | 0.01 | 0.01 |
| 67 | 3,386  | 13     | 447,903 | 3,768,542 | 0.01 | 0.02 |
| 68 | 3,556  | 5      | 448,074 | 3,768,534 | 0.01 | 0.02 |
| 69 | 3,525  | 244    | 448,042 | 3,768,773 | 0.01 | 0.02 |
| 70 | 3,210  | 265    | 447,728 | 3,768,794 | 0.02 | 0.02 |
| 71 | 3,210  | 448    | 447,728 | 3,768,977 | 0.02 | 0.02 |
| 72 | 3,409  | 380    | 447,927 | 3,768,909 | 0.01 | 0.02 |
| 73 | 3,179  | 716    | 447,696 | 3,769,244 | 0.01 | 0.02 |
| 74 | 3,370  | 721    | 447,888 | 3,769,250 | 0.01 | 0.02 |
| 75 | 3,024  | 687    | 447,542 | 3,769,216 | 0.02 | 0.02 |
| 76 | 2,791  | 708    | 447,309 | 3,769,237 | 0.02 | 0.02 |
| 77 | -2,356 | 533    | 442,161 | 3,769,062 | 0.01 | 0.01 |
| 78 | -2,353 | 617    | 442,165 | 3,769,146 | 0.00 | 0.01 |
| 79 | -2,453 | 616    | 442,065 | 3,769,145 | 0.00 | 0.01 |
| 80 | -2,454 | 524    | 442,064 | 3,769,053 | 0.00 | 0.01 |
| 81 | -2,076 | 786    | 442,442 | 3,769,314 | 0.00 | 0.01 |
| 82 | -2,019 | 788    | 442,499 | 3,769,317 | 0.00 | 0.01 |
| 83 | -1,595 | 781    | 442,923 | 3,769,310 | 0.01 | 0.01 |
| 84 | -1,505 | 786    | 443,013 | 3,769,314 | 0.01 | 0.01 |
| 85 | -1,678 | 742    | 442,839 | 3,769,271 | 0.01 | 0.01 |
| 86 | -1,854 | 776    | 442,664 | 3,769,304 | 0.01 | 0.01 |

|     | I      | 1     | I       | I         | ı    |      |
|-----|--------|-------|---------|-----------|------|------|
| 87  | -1,965 | 776   | 442,553 | 3,769,305 | 0.00 | 0.01 |
| 88  | -1,911 | 775   | 442,606 | 3,769,304 | 0.00 | 0.01 |
| 89  | -1,394 | 986   | 443,124 | 3,769,515 | 0.00 | 0.01 |
| 90  | -1,282 | 993   | 443,236 | 3,769,522 | 0.01 | 0.01 |
| 91  | -1,186 | 1,005 | 443,332 | 3,769,534 | 0.01 | 0.01 |
| 92  | -1,181 | 959   | 443,337 | 3,769,488 | 0.01 | 0.01 |
| 93  | -1,186 | 914   | 443,331 | 3,769,442 | 0.01 | 0.01 |
| 94  | -1,189 | 871   | 443,329 | 3,769,400 | 0.01 | 0.01 |
| 95  | -1,292 | 880   | 443,226 | 3,769,409 | 0.01 | 0.01 |
| 96  | -1,286 | 918   | 443,232 | 3,769,447 | 0.01 | 0.01 |
| 97  | -1,401 | 898   | 443,117 | 3,769,427 | 0.01 | 0.01 |
| 98  | -1,066 | 901   | 443,451 | 3,769,429 | 0.01 | 0.01 |
| 99  | -1,060 | 991   | 443,458 | 3,769,520 | 0.01 | 0.01 |
| 100 | -1,068 | 1,059 | 443,450 | 3,769,588 | 0.01 | 0.01 |
| 101 | -966   | 1,080 | 443,552 | 3,769,609 | 0.01 | 0.01 |
| 102 | -948   | 976   | 443,570 | 3,769,505 | 0.01 | 0.01 |
| 103 | -1,011 | 926   | 443,507 | 3,769,454 | 0.01 | 0.01 |
| 104 | -999   | 874   | 443,519 | 3,769,402 | 0.01 | 0.01 |
| 105 | -934   | 915   | 443,584 | 3,769,444 | 0.01 | 0.01 |
| 106 | -736   | 929   | 443,781 | 3,769,458 | 0.01 | 0.01 |
| 107 | -789   | 911   | 443,729 | 3,769,439 | 0.01 | 0.01 |
| 108 | -831   | 1,001 | 443,687 | 3,769,530 | 0.01 | 0.01 |
| 109 | -797   | 1,056 | 443,721 | 3,769,585 | 0.01 | 0.01 |
| 110 | -725   | 1,051 | 443,793 | 3,769,579 | 0.01 | 0.01 |
| 111 | -724   | 1,131 | 443,794 | 3,769,660 | 0.01 | 0.01 |
| 112 | -796   | 1,116 | 443,721 | 3,769,644 | 0.01 | 0.01 |
| 113 | -799   | 1,176 | 443,719 | 3,769,704 | 0.01 | 0.01 |
| 114 | -671   | 1,113 | 443,847 | 3,769,642 | 0.01 | 0.01 |
| 115 | -303   | 1,090 | 444,215 | 3,769,619 | 0.01 | 0.01 |
| 116 | -284   | 1,041 | 444,234 | 3,769,570 | 0.01 | 0.01 |
| 117 | -233   | 1,064 | 444,285 | 3,769,592 | 0.01 | 0.01 |
| 118 | -149   | 1,112 | 444,368 | 3,769,641 | 0.01 | 0.01 |
| 119 | -76    | 1,151 | 444,442 | 3,769,680 | 0.01 | 0.01 |
| 120 | -176   | 1,178 | 444,341 | 3,769,707 | 0.01 | 0.01 |
| 121 | -231   | 1,163 | 444,286 | 3,769,692 | 0.01 | 0.01 |
| 122 | -285   | 1,237 | 444,233 | 3,769,766 | 0.01 | 0.01 |
| 123 | -380   | 1,200 | 444,138 | 3,769,729 | 0.01 | 0.01 |
| 124 | -390   | 828   | 444,128 | 3,769,357 | 0.02 | 0.02 |
| 125 | -516   | 1,087 | 444,001 | 3,769,616 | 0.01 | 0.01 |
| 126 | 279    | 1,124 | 444,797 | 3,769,653 | 0.01 | 0.01 |
| 127 | 440    | 1,149 | 444,957 | 3,769,677 | 0.01 | 0.01 |
| 128 | 1,137  | 966   | 445,654 | 3,769,495 | 0.01 | 0.02 |
| 129 | 1,116  | 869   | 445,634 | 3,769,398 | 0.02 | 0.02 |
| 130 | 1,051  | 1,171 | 445,569 | 3,769,699 | 0.01 | 0.01 |

| 131         1,606         847         446,124         3,769,376         0.02         0.02           132         1,593         975         446,111         3,769,504         0.01         0.02           133         1,607         1,072         446,125         3,769,601         0.01         0.02           134         1,611         1,152         446,129         3,769,681         0.01         0.01           135         1,774         990         446,291         3,769,519         0.01         0.02           136         1,876         1,070         446,394         3,769,599         0.01         0.02           137         1,938         1,068         446,456         3,769,597         0.01         0.02           138         1,966         999         446,484         3,769,528         0.01         0.02           139         1,790         916         446,308         3,769,445         0.01         0.02           140         2,127         907         446,645         3,769,436         0.01         0.02           141         2,015         838         446,533         3,769,373         0.02         0.02           142         2,091 |     |       |       |         |           |      |      |
|---|-----|-------|-------|---------|-----------|------|------|
| 133         1,607         1,072         446,125         3,769,601         0.01         0.02           134         1,611         1,152         446,129         3,769,681         0.01         0.01           135         1,774         990         446,291         3,769,519         0.01         0.02           136         1,876         1,070         446,394         3,769,599         0.01         0.02           137         1,938         1,068         446,456         3,769,597         0.01         0.02           138         1,966         999         446,484         3,769,528         0.01         0.02           139         1,790         916         446,308         3,769,445         0.01         0.02           140         2,127         907         446,645         3,769,436         0.01         0.02           141         2,015         838         446,533         3,769,367         0.02         0.02           142         2,091         844         446,609         3,769,373         0.02         0.02           143         2,252         931         446,770         3,769,460         0.01         0.02           144         2,686 | 131 | 1,606 | 847   | 446,124 | 3,769,376 | 0.02 | 0.02 |
| 134         1,611         1,152         446,129         3,769,681         0.01         0.01           135         1,774         990         446,291         3,769,519         0.01         0.02           136         1,876         1,070         446,394         3,769,599         0.01         0.02           137         1,938         1,068         446,456         3,769,597         0.01         0.02           138         1,966         999         446,484         3,769,528         0.01         0.02           139         1,790         916         446,308         3,769,445         0.01         0.02           140         2,127         907         446,645         3,769,436         0.01         0.02           141         2,015         838         446,533         3,769,367         0.02         0.02           142         2,091         844         446,609         3,769,373         0.02         0.02           143         2,252         931         446,770         3,769,460         0.01         0.02           144         2,686         885         447,204         3,769,570         0.01         0.02           145         2,628   | 132 | 1,593 | 975   | 446,111 | 3,769,504 | 0.01 | 0.02 |
| 135         1,774         990         446,291         3,769,519         0.01         0.02           136         1,876         1,070         446,394         3,769,599         0.01         0.02           137         1,938         1,068         446,456         3,769,597         0.01         0.02           138         1,966         999         446,484         3,769,528         0.01         0.02           139         1,790         916         446,308         3,769,445         0.01         0.02           140         2,127         907         446,645         3,769,436         0.01         0.02           141         2,015         838         446,533         3,769,367         0.02         0.02           142         2,091         844         446,609         3,769,373         0.02         0.02           143         2,252         931         446,770         3,769,460         0.01         0.02           144         2,686         885         447,204         3,769,570         0.01         0.02           145         2,628         1,042         447,146         3,769,578         0.01         0.02           146         2,473   | 133 | 1,607 | 1,072 | 446,125 | 3,769,601 | 0.01 | 0.02 |
| 136         1,876         1,070         446,394         3,769,599         0.01         0.02           137         1,938         1,068         446,456         3,769,597         0.01         0.02           138         1,966         999         446,484         3,769,528         0.01         0.02           139         1,790         916         446,308         3,769,445         0.01         0.02           140         2,127         907         446,645         3,769,436         0.01         0.02           141         2,015         838         446,533         3,769,367         0.02         0.02           142         2,091         844         446,609         3,769,373         0.02         0.02           143         2,252         931         446,770         3,769,460         0.01         0.02           144         2,686         885         447,204         3,769,414         0.01         0.02           145         2,628         1,042         447,146         3,769,570         0.01         0.02           146         2,473         1,050         446,991         3,769,578         0.01         0.02                             | 134 | 1,611 | 1,152 | 446,129 | 3,769,681 | 0.01 | 0.01 |
| 137         1,938         1,068         446,456         3,769,597         0.01         0.02           138         1,966         999         446,484         3,769,528         0.01         0.02           139         1,790         916         446,308         3,769,445         0.01         0.02           140         2,127         907         446,645         3,769,436         0.01         0.02           141         2,015         838         446,533         3,769,367         0.02         0.02           142         2,091         844         446,609         3,769,373         0.02         0.02           143         2,252         931         446,770         3,769,460         0.01         0.02           144         2,686         885         447,204         3,769,414         0.01         0.02           145         2,628         1,042         447,146         3,769,570         0.01         0.02           146         2,473         1,050         446,991         3,769,578         0.01         0.02   | 135 | 1,774 | 990   | 446,291 | 3,769,519 | 0.01 | 0.02 |
| 138         1,966         999         446,484         3,769,528         0.01         0.02           139         1,790         916         446,308         3,769,445         0.01         0.02           140         2,127         907         446,645         3,769,436         0.01         0.02           141         2,015         838         446,533         3,769,367         0.02         0.02           142         2,091         844         446,609         3,769,373         0.02         0.02           143         2,252         931         446,770         3,769,460         0.01         0.02           144         2,686         885         447,204         3,769,414         0.01         0.02           145         2,628         1,042         447,146         3,769,570         0.01         0.02           146         2,473         1,050         446,991         3,769,578         0.01         0.02   | 136 | 1,876 | 1,070 | 446,394 | 3,769,599 | 0.01 | 0.02 |
| 139     1,790     916     446,308     3,769,445     0.01     0.02       140     2,127     907     446,645     3,769,436     0.01     0.02       141     2,015     838     446,533     3,769,367     0.02     0.02       142     2,091     844     446,609     3,769,373     0.02     0.02       143     2,252     931     446,770     3,769,460     0.01     0.02       144     2,686     885     447,204     3,769,414     0.01     0.02       145     2,628     1,042     447,146     3,769,570     0.01     0.02       146     2,473     1,050     446,991     3,769,578     0.01     0.02   | 137 | 1,938 | 1,068 | 446,456 | 3,769,597 | 0.01 | 0.02 |
| 140     2,127     907     446,645     3,769,436     0.01     0.02       141     2,015     838     446,533     3,769,367     0.02     0.02       142     2,091     844     446,609     3,769,373     0.02     0.02       143     2,252     931     446,770     3,769,460     0.01     0.02       144     2,686     885     447,204     3,769,414     0.01     0.02       145     2,628     1,042     447,146     3,769,570     0.01     0.02       146     2,473     1,050     446,991     3,769,578     0.01     0.02   | 138 | 1,966 | 999   | 446,484 | 3,769,528 | 0.01 | 0.02 |
| 141     2,015     838     446,533     3,769,367     0.02     0.02       142     2,091     844     446,609     3,769,373     0.02     0.02       143     2,252     931     446,770     3,769,460     0.01     0.02       144     2,686     885     447,204     3,769,414     0.01     0.02       145     2,628     1,042     447,146     3,769,570     0.01     0.02       146     2,473     1,050     446,991     3,769,578     0.01     0.02   | 139 | 1,790 | 916   | 446,308 | 3,769,445 | 0.01 | 0.02 |
| 142     2,091     844     446,609     3,769,373     0.02     0.02       143     2,252     931     446,770     3,769,460     0.01     0.02       144     2,686     885     447,204     3,769,414     0.01     0.02       145     2,628     1,042     447,146     3,769,570     0.01     0.02       146     2,473     1,050     446,991     3,769,578     0.01     0.02   | 140 | 2,127 | 907   | 446,645 | 3,769,436 | 0.01 | 0.02 |
| 143     2,252     931     446,770     3,769,460     0.01     0.02       144     2,686     885     447,204     3,769,414     0.01     0.02       145     2,628     1,042     447,146     3,769,570     0.01     0.02       146     2,473     1,050     446,991     3,769,578     0.01     0.02   | 141 | 2,015 | 838   | 446,533 | 3,769,367 | 0.02 | 0.02 |
| 144     2,686     885     447,204     3,769,414     0.01     0.02       145     2,628     1,042     447,146     3,769,570     0.01     0.02       146     2,473     1,050     446,991     3,769,578     0.01     0.02   | 142 | 2,091 | 844   | 446,609 | 3,769,373 | 0.02 | 0.02 |
| 145     2,628     1,042     447,146     3,769,570     0.01     0.02       146     2,473     1,050     446,991     3,769,578     0.01     0.02   | 143 | 2,252 | 931   | 446,770 | 3,769,460 | 0.01 | 0.02 |
| 146 2,473 1,050 446,991 3,769,578 0.01 0.02   | 144 | 2,686 | 885   | 447,204 | 3,769,414 | 0.01 | 0.02 |
|   | 145 | 2,628 | 1,042 | 447,146 | 3,769,570 | 0.01 | 0.02 |
| 147         2,739         1,096         447,257         3,769,625         0.01         0.02   | 146 | 2,473 | 1,050 | 446,991 | 3,769,578 | 0.01 | 0.02 |
|   | 147 | 2,739 | 1,096 | 447,257 | 3,769,625 | 0.01 | 0.02 |

Health Impacts from Operational Activities Project Compared to Baseline – Offsite Worker - Acute

| 1       7       -1,125       444,525       3,767,404       0.05         2       -214       -1,028       444,304       3,767,501       -0.02         3       -320       -985       444,198       3,767,544       0.03         4       -402       -968       444,116       3,767,561       0.05         5       -458       -943       444,059       3,767,586       0.06         6       -540       -871       443,978       3,767,658       0.07         7       -614       -843       443,904       3,767,686       0.09         8       -684       -841       443,834       3,767,688       0.10         9       -742       -799       443,775       3,767,730       0.11         10       -841       -773       443,677       3,767,756       0.12   | 0.12<br>0.19<br>0.25<br>0.27<br>0.27<br>0.26<br>0.24<br>0.23<br>0.21<br>0.18 |
|--|--|
| 2       -214       -1,028       444,304       3,767,501       -0.02         3       -320       -985       444,198       3,767,544       0.03         4       -402       -968       444,116       3,767,561       0.05         5       -458       -943       444,059       3,767,586       0.06         6       -540       -871       443,978       3,767,658       0.07         7       -614       -843       443,904       3,767,686       0.09         8       -684       -841       443,834       3,767,688       0.10         9       -742       -799       443,775       3,767,730       0.11         10       -841       -773       443,677       3,767,756       0.12         11       -1,172       -733       443,346       3,767,796       0.08         12       -966       -1,002       443,552       3,767,527       0.07         13       -1,447       -746       443,071       3,767,933       0.00         14       -1,598       -534       442,920       3,767,995       -0.09         15       -1,600       -716       442,918       3,767,932       -0.07 <th>0.19<br/>0.25<br/>0.27<br/>0.27<br/>0.26<br/>0.24<br/>0.23<br/>0.21</th>  | 0.19<br>0.25<br>0.27<br>0.27<br>0.26<br>0.24<br>0.23<br>0.21                 |
| 3         -320         -985         444,198         3,767,544         0.03           4         -402         -968         444,116         3,767,561         0.05           5         -458         -943         444,059         3,767,586         0.06           6         -540         -871         443,978         3,767,688         0.07           7         -614         -843         443,904         3,767,686         0.09           8         -684         -841         443,834         3,767,688         0.10           9         -742         -799         443,775         3,767,756         0.12           10         -841         -773         443,677         3,767,756         0.12           11         -1,172         -733         443,346         3,767,796         0.08           12         -966         -1,002         443,552         3,767,527         0.07           13         -1,447         -746         443,071         3,767,983         0.00           14         -1,598         -534         442,920         3,767,995         -0.09           15         -1,600         -716         442,918         3,767,932         -0.07 <td>0.25<br/>0.27<br/>0.27<br/>0.26<br/>0.24<br/>0.23<br/>0.21</td> | 0.25<br>0.27<br>0.27<br>0.26<br>0.24<br>0.23<br>0.21                         |
| 4       -402       -968       444,116       3,767,561       0.05         5       -458       -943       444,059       3,767,586       0.06         6       -540       -871       443,978       3,767,658       0.07         7       -614       -843       443,904       3,767,686       0.09         8       -684       -841       443,834       3,767,688       0.10         9       -742       -799       443,775       3,767,730       0.11         10       -841       -773       443,677       3,767,756       0.12         11       -1,172       -733       443,346       3,767,796       0.08         12       -966       -1,002       443,552       3,767,527       0.07         13       -1,447       -746       443,071       3,767,783       0.00         14       -1,598       -534       442,920       3,767,995       -0.09         15       -1,600       -716       442,918       3,767,913       -0.03         16       -1,810       -597       442,707       3,767,951       -0.09         18       -2,089       -714       442,429       3,767,815       -0.05  | 0.27<br>0.27<br>0.26<br>0.24<br>0.23<br>0.21                                 |
| 5         -458         -943         444,059         3,767,586         0.06           6         -540         -871         443,978         3,767,658         0.07           7         -614         -843         443,904         3,767,686         0.09           8         -684         -841         443,834         3,767,688         0.10           9         -742         -799         443,775         3,767,730         0.11           10         -841         -773         443,677         3,767,756         0.12           11         -1,172         -733         443,346         3,767,796         0.08           12         -966         -1,002         443,552         3,767,527         0.07           13         -1,447         -746         443,071         3,767,783         0.00           14         -1,598         -534         442,920         3,767,995         -0.09           15         -1,600         -716         442,918         3,767,813         -0.03           16         -1,810         -597         442,707         3,767,951         -0.09           18         -2,089         -714         442,429         3,767,815         -0.05   | 0.27<br>0.26<br>0.24<br>0.23<br>0.21<br>0.18                                 |
| 6         -540         -871         443,978         3,767,658         0.07           7         -614         -843         443,904         3,767,686         0.09           8         -684         -841         443,834         3,767,688         0.10           9         -742         -799         443,775         3,767,730         0.11           10         -841         -773         443,677         3,767,756         0.12           11         -1,172         -733         443,346         3,767,796         0.08           12         -966         -1,002         443,552         3,767,527         0.07           13         -1,447         -746         443,071         3,767,783         0.00           14         -1,598         -534         442,920         3,767,995         -0.09           15         -1,600         -716         442,918         3,767,813         -0.03           16         -1,810         -597         442,707         3,767,932         -0.07           17         -2,090         -578         442,427         3,767,815         -0.05           18         -2,089         -714         442,429         3,767,815         -0.05 </td <td>0.26<br/>0.24<br/>0.23<br/>0.21<br/>0.18</td>  | 0.26<br>0.24<br>0.23<br>0.21<br>0.18   |
| 7       -614       -843       443,904       3,767,686       0.09         8       -684       -841       443,834       3,767,688       0.10         9       -742       -799       443,775       3,767,730       0.11         10       -841       -773       443,677       3,767,756       0.12         11       -1,172       -733       443,346       3,767,796       0.08         12       -966       -1,002       443,552       3,767,527       0.07         13       -1,447       -746       443,071       3,767,783       0.00         14       -1,598       -534       442,920       3,767,995       -0.09         15       -1,600       -716       442,918       3,767,813       -0.03         16       -1,810       -597       442,707       3,767,932       -0.07         17       -2,090       -578       442,427       3,767,815       -0.05         18       -2,089       -714       442,429       3,767,815       -0.05  | 0.24<br>0.23<br>0.21<br>0.18   |
| 8       -684       -841       443,834       3,767,688       0.10         9       -742       -799       443,775       3,767,730       0.11         10       -841       -773       443,677       3,767,756       0.12         11       -1,172       -733       443,346       3,767,796       0.08         12       -966       -1,002       443,552       3,767,527       0.07         13       -1,447       -746       443,071       3,767,783       0.00         14       -1,598       -534       442,920       3,767,995       -0.09         15       -1,600       -716       442,918       3,767,813       -0.03         16       -1,810       -597       442,707       3,767,932       -0.07         17       -2,090       -578       442,427       3,767,951       -0.09         18       -2,089       -714       442,429       3,767,815       -0.05   | 0.23<br>0.21<br>0.18   |
| 9       -742       -799       443,775       3,767,730       0.11         10       -841       -773       443,677       3,767,756       0.12         11       -1,172       -733       443,346       3,767,796       0.08         12       -966       -1,002       443,552       3,767,527       0.07         13       -1,447       -746       443,071       3,767,783       0.00         14       -1,598       -534       442,920       3,767,995       -0.09         15       -1,600       -716       442,918       3,767,813       -0.03         16       -1,810       -597       442,707       3,767,932       -0.07         17       -2,090       -578       442,427       3,767,951       -0.09         18       -2,089       -714       442,429       3,767,815       -0.05  | 0.21   |
| 10     -841     -773     443,677     3,767,756     0.12       11     -1,172     -733     443,346     3,767,796     0.08       12     -966     -1,002     443,552     3,767,527     0.07       13     -1,447     -746     443,071     3,767,783     0.00       14     -1,598     -534     442,920     3,767,995     -0.09       15     -1,600     -716     442,918     3,767,813     -0.03       16     -1,810     -597     442,707     3,767,932     -0.07       17     -2,090     -578     442,427     3,767,951     -0.09       18     -2,089     -714     442,429     3,767,815     -0.05   | 0.18   |
| 11     -1,172     -733     443,346     3,767,796     0.08       12     -966     -1,002     443,552     3,767,527     0.07       13     -1,447     -746     443,071     3,767,783     0.00       14     -1,598     -534     442,920     3,767,995     -0.09       15     -1,600     -716     442,918     3,767,813     -0.03       16     -1,810     -597     442,707     3,767,932     -0.07       17     -2,090     -578     442,427     3,767,951     -0.09       18     -2,089     -714     442,429     3,767,815     -0.05   |  |
| 12     -966     -1,002     443,552     3,767,527     0.07       13     -1,447     -746     443,071     3,767,783     0.00       14     -1,598     -534     442,920     3,767,995     -0.09       15     -1,600     -716     442,918     3,767,813     -0.03       16     -1,810     -597     442,707     3,767,932     -0.07       17     -2,090     -578     442,427     3,767,951     -0.09       18     -2,089     -714     442,429     3,767,815     -0.05   | 0.09   |
| 13     -1,447     -746     443,071     3,767,783     0.00       14     -1,598     -534     442,920     3,767,995     -0.09       15     -1,600     -716     442,918     3,767,813     -0.03       16     -1,810     -597     442,707     3,767,932     -0.07       17     -2,090     -578     442,427     3,767,951     -0.09       18     -2,089     -714     442,429     3,767,815     -0.05   |  |
| 14     -1,598     -534     442,920     3,767,995     -0.09       15     -1,600     -716     442,918     3,767,813     -0.03       16     -1,810     -597     442,707     3,767,932     -0.07       17     -2,090     -578     442,427     3,767,951     -0.09       18     -2,089     -714     442,429     3,767,815     -0.05   | 0.16   |
| 15     -1,600     -716     442,918     3,767,813     -0.03       16     -1,810     -597     442,707     3,767,932     -0.07       17     -2,090     -578     442,427     3,767,951     -0.09       18     -2,089     -714     442,429     3,767,815     -0.05  | 0.11   |
| 16     -1,810     -597     442,707     3,767,932     -0.07       17     -2,090     -578     442,427     3,767,951     -0.09       18     -2,089     -714     442,429     3,767,815     -0.05   | 0.01   |
| 17     -2,090     -578     442,427     3,767,951     -0.09       18     -2,089     -714     442,429     3,767,815     -0.05  | 0.13   |
| 18 -2,089 -714 442,429 3,767,815 -0.05   | 0.02   |
|  | 0.00   |
| 19 -1.812 -716 442.706 3.767.813 -0.04   | 0.06   |
|  | 0.11   |
| 20 -1,856 -388 442,662 3,768,140 -0.13   | 0.04   |
| 21 -2,104 -421 442,414 3,768,108 -0.10   | 0.04   |
| 22 -2,240 -345 442,278 3,768,184 -0.03   | 0.09   |
| 23 -2,391 -248 442,126 3,768,281 0.06  | 0.15   |
| 24 -2,609 -48 441,909 3,768,481 0.19   | 0.27   |
| 25 -2,473 -265 442,045 3,768,264 0.05  | 0.14   |
| 26 -2,579 -161 441,939 3,768,368 0.13  | 0.21   |
| 27 827 -940 445,345 3,767,588 -0.03  | 0.11   |
| 28 1,016 -940 445,534 3,767,588 -0.04  | 0.07   |
| 29 785 -1,121 445,303 3,767,408 0.01   | 0.09   |
| 30 961 -1,074 445,478 3,767,455 -0.02  | 0.05   |
| 31 987 -1,275 445,505 3,767,254 -0.04  | -0.04  |
| 32 252 -1,254 444,770 3,767,274 0.02   | 0.10   |
| 33 455 -1,330 444,973 3,767,199 0.07   | 0.10   |
| 34 613 -1,435 445,131 3,767,094 0.03   | 0.02   |
| 35 1,248 -969 445,766 3,767,559 -0.07  | -0.02  |
| 36 1,239 -1,188 445,757 3,767,341 -0.03  | -0.04  |
|  | 0.00   |
|  | -0.03  |
|  | 0.01   |
| 40 1,391 -1,390 445,908 3,767,138 0.03   |  |
| 41 1,682 -1,009 446,200 3,767,519 0.07   | 0.04   |
| 42 1,736 -1,263 446,254 3,767,265 0.02   | 0.04<br>0.15   |

|    | 1      |        |         |           |       |       |
|----|--------|--------|---------|-----------|-------|-------|
| 43 | 2,602  | -579   | 447,119 | 3,767,950 | 0.25  | 0.25  |
| 44 | 2,599  | -760   | 447,117 | 3,767,769 | 0.02  | 0.03  |
| 45 | 2,782  | -579   | 447,300 | 3,767,950 | 0.21  | 0.17  |
| 46 | 2,785  | -749   | 447,303 | 3,767,780 | 0.11  | 0.17  |
| 47 | 3,005  | -705   | 447,523 | 3,767,824 | 0.16  | 0.17  |
| 48 | 2,442  | -946   | 446,959 | 3,767,583 | -0.22 | -0.20 |
| 49 | 2,586  | -954   | 447,104 | 3,767,575 | -0.15 | -0.15 |
| 50 | 2,769  | -951   | 447,287 | 3,767,578 | 0.00  | 0.00  |
| 51 | 2,982  | -951   | 447,499 | 3,767,578 | 0.05  | 0.04  |
| 52 | 2,463  | -1,087 | 446,980 | 3,767,442 | -0.13 | -0.14 |
| 53 | 2,623  | -1,090 | 447,140 | 3,767,439 | -0.17 | -0.17 |
| 54 | 2,811  | -1,087 | 447,329 | 3,767,442 | -0.06 | -0.06 |
| 55 | 2,434  | -1,252 | 446,952 | 3,767,276 | -0.03 | -0.08 |
| 56 | 2,628  | -1,266 | 447,145 | 3,767,263 | -0.11 | -0.11 |
| 57 | 2,795  | -1,252 | 447,313 | 3,767,276 | -0.13 | -0.13 |
| 58 | 2,035  | -1,507 | 446,553 | 3,767,022 | -0.06 | -0.05 |
| 59 | 2,114  | -1,653 | 446,632 | 3,766,875 | -0.04 | -0.04 |
| 60 | 2,083  | -985   | 446,600 | 3,767,544 | 0.03  | -0.03 |
| 61 | 2,415  | -1,425 | 446,933 | 3,767,103 | 0.03  | -0.01 |
| 62 | 3,404  | -181   | 447,922 | 3,768,348 | 0.00  | -0.09 |
| 63 | 3,396  | -361   | 447,914 | 3,768,167 | 0.06  | -0.04 |
| 64 | 3,525  | -422   | 448,042 | 3,768,107 | 0.09  | -0.01 |
| 65 | 3,530  | -209   | 448,048 | 3,768,319 | 0.02  | -0.07 |
| 66 | 3,420  | -561   | 447,938 | 3,767,968 | 0.12  | 0.03  |
| 67 | 3,386  | 13     | 447,903 | 3,768,542 | -0.01 | -0.09 |
| 68 | 3,556  | 5      | 448,074 | 3,768,534 | -0.01 | -0.09 |
| 69 | 3,525  | 244    | 448,042 | 3,768,773 | -0.01 | -0.03 |
| 70 | 3,210  | 265    | 447,728 | 3,768,794 | -0.03 | -0.03 |
| 71 | 3,210  | 448    | 447,728 | 3,768,977 | -0.02 | 0.02  |
| 72 | 3,409  | 380    | 447,927 | 3,768,909 | -0.04 | -0.01 |
| 73 | 3,179  | 716    | 447,696 | 3,769,244 | 0.02  | 0.08  |
| 74 | 3,370  | 721    | 447,888 | 3,769,250 | 0.01  | 0.07  |
| 75 | 3,024  | 687    | 447,542 | 3,769,216 | 0.02  | 0.09  |
| 76 | 2,791  | 708    | 447,309 | 3,769,237 | 0.05  | 0.10  |
| 77 | -2,356 | 533    | 442,161 | 3,769,062 | 0.15  | 0.07  |
| 78 | -2,353 | 617    | 442,165 | 3,769,146 | 0.13  | 0.05  |
| 79 | -2,453 | 616    | 442,065 | 3,769,145 | 0.13  | 0.06  |
| 80 | -2,454 | 524    | 442,064 | 3,769,053 | 0.16  | 0.09  |
| 81 | -2,076 | 786    | 442,442 | 3,769,314 | 0.07  | 0.01  |
| 82 | -2,019 | 788    | 442,499 | 3,769,317 | 0.06  | 0.01  |
| 83 | -1,595 | 781    | 442,923 | 3,769,310 | 0.04  | 0.00  |
| 84 | -1,505 | 786    | 443,013 | 3,769,314 | 0.04  | 0.00  |
| 85 | -1,678 | 742    | 442,839 | 3,769,271 | 0.06  | 0.00  |
| 86 | -1,854 | 776    | 442,664 | 3,769,304 | 0.06  | 0.01  |

|     | I      | 1     |         | I         | I     |       |
|-----|--------|-------|---------|-----------|-------|-------|
| 87  | -1,965 | 776   | 442,553 | 3,769,305 | 0.06  | 0.01  |
| 88  | -1,911 | 775   | 442,606 | 3,769,304 | 0.06  | 0.01  |
| 89  | -1,394 | 986   | 443,124 | 3,769,515 | 0.07  | 0.04  |
| 90  | -1,282 | 993   | 443,236 | 3,769,522 | 0.09  | 0.05  |
| 91  | -1,186 | 1,005 | 443,332 | 3,769,534 | 0.08  | 0.04  |
| 92  | -1,181 | 959   | 443,337 | 3,769,488 | 0.09  | 0.05  |
| 93  | -1,186 | 914   | 443,331 | 3,769,442 | 0.09  | 0.05  |
| 94  | -1,189 | 871   | 443,329 | 3,769,400 | 0.09  | 0.04  |
| 95  | -1,292 | 880   | 443,226 | 3,769,409 | 0.07  | 0.03  |
| 96  | -1,286 | 918   | 443,232 | 3,769,447 | 0.08  | 0.04  |
| 97  | -1,401 | 898   | 443,117 | 3,769,427 | 0.05  | 0.03  |
| 98  | -1,066 | 901   | 443,451 | 3,769,429 | 0.09  | 0.05  |
| 99  | -1,060 | 991   | 443,458 | 3,769,520 | 0.06  | 0.03  |
| 100 | -1,068 | 1,059 | 443,450 | 3,769,588 | 0.05  | 0.02  |
| 101 | -966   | 1,080 | 443,552 | 3,769,609 | 0.01  | 0.01  |
| 102 | -948   | 976   | 443,570 | 3,769,505 | 0.03  | 0.02  |
| 103 | -1,011 | 926   | 443,507 | 3,769,454 | 0.07  | 0.04  |
| 104 | -999   | 874   | 443,519 | 3,769,402 | 0.08  | 0.04  |
| 105 | -934   | 915   | 443,584 | 3,769,444 | 0.05  | 0.03  |
| 106 | -736   | 929   | 443,781 | 3,769,458 | -0.02 | 0.01  |
| 107 | -789   | 911   | 443,729 | 3,769,439 | 0.00  | 0.01  |
| 108 | -831   | 1,001 | 443,687 | 3,769,530 | -0.01 | 0.01  |
| 109 | -797   | 1,056 | 443,721 | 3,769,585 | -0.02 | 0.00  |
| 110 | -725   | 1,051 | 443,793 | 3,769,579 | -0.02 | -0.01 |
| 111 | -724   | 1,131 | 443,794 | 3,769,660 | -0.01 | -0.02 |
| 112 | -796   | 1,116 | 443,721 | 3,769,644 | -0.02 | -0.01 |
| 113 | -799   | 1,176 | 443,719 | 3,769,704 | -0.01 | -0.02 |
| 114 | -671   | 1,113 | 443,847 | 3,769,642 | -0.01 | -0.02 |
| 115 | -303   | 1,090 | 444,215 | 3,769,619 | 0.02  | -0.02 |
| 116 | -284   | 1,041 | 444,234 | 3,769,570 | 0.02  | -0.02 |
| 117 | -233   | 1,064 | 444,285 | 3,769,592 | 0.02  | -0.02 |
| 118 | -149   | 1,112 | 444,368 | 3,769,641 | 0.02  | -0.01 |
| 119 | -76    | 1,151 | 444,442 | 3,769,680 | 0.02  | -0.01 |
| 120 | -176   | 1,178 | 444,341 | 3,769,707 | 0.02  | -0.01 |
| 121 | -231   | 1,163 | 444,286 | 3,769,692 | 0.02  | -0.02 |
| 122 | -285   | 1,237 | 444,233 | 3,769,766 | 0.02  | -0.02 |
| 123 | -380   | 1,200 | 444,138 | 3,769,729 | 0.02  | -0.02 |
| 124 | -390   | 828   | 444,128 | 3,769,357 | 0.00  | -0.02 |
| 125 | -516   | 1,087 | 444,001 | 3,769,616 | 0.01  | -0.02 |
| 126 | 279    | 1,124 | 444,797 | 3,769,653 | 0.00  | 0.01  |
| 127 | 440    | 1,149 | 444,957 | 3,769,677 | 0.00  | 0.01  |
| 128 | 1,137  | 966   | 445,654 | 3,769,495 | 0.00  | 0.07  |
| 129 | 1,116  | 869   | 445,634 | 3,769,398 | 0.00  | 0.07  |
| 130 | 1,051  | 1,171 | 445,569 | 3,769,699 | 0.00  | 0.06  |

| 131 | 1,606 | 847   | 446,124 | 3,769,376 | 0.02  | 0.04  |
|-----|-------|-------|---------|-----------|-------|-------|
| 132 | 1,593 | 975   | 446,111 | 3,769,504 | 0.02  | 0.03  |
| 133 | 1,607 | 1,072 | 446,125 | 3,769,601 | 0.01  | 0.02  |
| 134 | 1,611 | 1,152 | 446,129 | 3,769,681 | 0.01  | 0.02  |
| 135 | 1,774 | 990   | 446,291 | 3,769,519 | -0.07 | -0.01 |
| 136 | 1,876 | 1,070 | 446,394 | 3,769,599 | -0.07 | 0.00  |
| 137 | 1,938 | 1,068 | 446,456 | 3,769,597 | -0.06 | 0.01  |
| 138 | 1,966 | 999   | 446,484 | 3,769,528 | -0.02 | 0.03  |
| 139 | 1,790 | 916   | 446,308 | 3,769,445 | -0.08 | -0.02 |
| 140 | 2,127 | 907   | 446,645 | 3,769,436 | 0.07  | 0.07  |
| 141 | 2,015 | 838   | 446,533 | 3,769,367 | 0.07  | 0.07  |
| 142 | 2,091 | 844   | 446,609 | 3,769,373 | 0.09  | 0.07  |
| 143 | 2,252 | 931   | 446,770 | 3,769,460 | 0.08  | 0.06  |
| 144 | 2,686 | 885   | 447,204 | 3,769,414 | 0.08  | 0.03  |
| 145 | 2,628 | 1,042 | 447,146 | 3,769,570 | 0.09  | 0.05  |
| 146 | 2,473 | 1,050 | 446,991 | 3,769,578 | 0.08  | 0.06  |
| 147 | 2,739 | 1,096 | 447,257 | 3,769,625 | 0.08  | 0.05  |

Health Impacts from Operational Activities Project Compared to Without Project – Offsite Worker - Cancer

| ID | X (m)  | Y (m)  | UTM X (m) | UTM Y (m) | Phase 1 | Phase 2 |
|----|--------|--------|-----------|-----------|---------|---------|
| 1  | 7      | -1,125 | 444,525   | 3,767,404 | 0.20    | 0.29    |
| 2  | -214   | -1,028 | 444,304   | 3,767,501 | 0.27    | 0.40    |
| 3  | -320   | -985   | 444,198   | 3,767,544 | 0.29    | 0.42    |
| 4  | -402   | -968   | 444,116   | 3,767,561 | 0.29    | 0.41    |
| 5  | -458   | -943   | 444,059   | 3,767,586 | 0.29    | 0.41    |
| 6  | -540   | -871   | 443,978   | 3,767,658 | 0.32    | 0.43    |
| 7  | -614   | -843   | 443,904   | 3,767,686 | 0.32    | 0.43    |
| 8  | -684   | -841   | 443,834   | 3,767,688 | 0.30    | 0.40    |
| 9  | -742   | -799   | 443,775   | 3,767,730 | 0.31    | 0.41    |
| 10 | -841   | -773   | 443,677   | 3,767,756 | 0.29    | 0.39    |
| 11 | -1,172 | -733   | 443,346   | 3,767,796 | 0.17    | 0.21    |
| 12 | -966   | -1,002 | 443,552   | 3,767,527 | 0.18    | 0.23    |
| 13 | -1,447 | -746   | 443,071   | 3,767,783 | 0.10    | 0.12    |
| 14 | -1,598 | -534   | 442,920   | 3,767,995 | 0.08    | 0.08    |
| 15 | -1,600 | -716   | 442,918   | 3,767,813 | 0.08    | 0.09    |
| 16 | -1,810 | -597   | 442,707   | 3,767,932 | 0.06    | 0.05    |
| 17 | -2,090 | -578   | 442,427   | 3,767,951 | 0.04    | 0.03    |
| 18 | -2,089 | -714   | 442,429   | 3,767,815 | 0.04    | 0.04    |
| 19 | -1,812 | -716   | 442,706   | 3,767,813 | 0.06    | 0.06    |
| 20 | -1,856 | -388   | 442,662   | 3,768,140 | 0.05    | 0.04    |
| 21 | -2,104 | -421   | 442,414   | 3,768,108 | 0.04    | 0.03    |
| 22 | -2,240 | -345   | 442,278   | 3,768,184 | 0.04    | 0.02    |
| 23 | -2,391 | -248   | 442,126   | 3,768,281 | 0.03    | 0.02    |
| 24 | -2,609 | -48    | 441,909   | 3,768,481 | 0.03    | 0.02    |
| 25 | -2,473 | -265   | 442,045   | 3,768,264 | 0.03    | 0.02    |
| 26 | -2,579 | -161   | 441,939   | 3,768,368 | 0.03    | 0.02    |
| 27 | 827    | -940   | 445,345   | 3,767,588 | 0.15    | 0.36    |
| 28 | 1,016  | -940   | 445,534   | 3,767,588 | 0.13    | 0.41    |
| 29 | 785    | -1,121 | 445,303   | 3,767,408 | 0.12    | 0.29    |
| 30 | 961    | -1,074 | 445,478   | 3,767,455 | 0.11    | 0.33    |
| 31 | 987    | -1,275 | 445,505   | 3,767,254 | 0.09    | 0.27    |
| 32 | 252    | -1,254 | 444,770   | 3,767,274 | 0.14    | 0.22    |
| 33 | 455    | -1,330 | 444,973   | 3,767,199 | 0.12    | 0.21    |
| 34 | 613    | -1,435 | 445,131   | 3,767,094 | 0.10    | 0.21    |
| 35 | 1,248  | -969   | 445,766   | 3,767,559 | 0.11    | 0.45    |
| 36 | 1,239  | -1,188 | 445,757   | 3,767,341 | 0.08    | 0.32    |
| 37 | 1,244  | -1,381 | 445,761   | 3,767,147 | 0.07    | 0.24    |
| 38 | 1,382  | -972   | 445,899   | 3,767,557 | 0.10    | 0.48    |
| 39 | 1,382  | -1,174 | 445,899   | 3,767,355 | 0.07    | 0.33    |
| 40 | 1,391  | -1,390 | 445,908   | 3,767,138 | 0.06    | 0.23    |
| 41 | 1,682  | -1,009 | 446,200   | 3,767,519 | 0.07    | 0.46    |
| 42 | 1,736  | -1,263 | 446,254   | 3,767,265 | 0.05    | 0.27    |

|    |        |        |         |           | 1    |       |
|----|--------|--------|---------|-----------|------|-------|
| 43 | 2,602  | -579   | 447,119 | 3,767,950 | 0.06 | 0.48  |
| 44 | 2,599  | -760   | 447,117 | 3,767,769 | 0.05 | 0.26  |
| 45 | 2,782  | -579   | 447,300 | 3,767,950 | 0.06 | 0.38  |
| 46 | 2,785  | -749   | 447,303 | 3,767,780 | 0.04 | 0.21  |
| 47 | 3,005  | -705   | 447,523 | 3,767,824 | 0.04 | 0.20  |
| 48 | 2,442  | -946   | 446,959 | 3,767,583 | 0.04 | 0.24  |
| 49 | 2,586  | -954   | 447,104 | 3,767,575 | 0.04 | 0.19  |
| 50 | 2,769  | -951   | 447,287 | 3,767,578 | 0.03 | 0.14  |
| 51 | 2,982  | -951   | 447,499 | 3,767,578 | 0.03 | 0.12  |
| 52 | 2,463  | -1,087 | 446,980 | 3,767,442 | 0.04 | 0.18  |
| 53 | 2,623  | -1,090 | 447,140 | 3,767,439 | 0.03 | 0.15  |
| 54 | 2,811  | -1,087 | 447,329 | 3,767,442 | 0.03 | 0.12  |
| 55 | 2,434  | -1,252 | 446,952 | 3,767,276 | 0.03 | 0.15  |
| 56 | 2,628  | -1,266 | 447,145 | 3,767,263 | 0.03 | 0.12  |
| 57 | 2,795  | -1,252 | 447,313 | 3,767,276 | 0.03 | 0.10  |
| 58 | 2,035  | -1,507 | 446,553 | 3,767,022 | 0.03 | 0.15  |
| 59 | 2,114  | -1,653 | 446,632 | 3,766,875 | 0.03 | 0.12  |
| 60 | 2,083  | -985   | 446,600 | 3,767,544 | 0.05 | 0.37  |
| 61 | 2,415  | -1,425 | 446,933 | 3,767,103 | 0.03 | 0.12  |
| 62 | 3,404  | -181   | 447,922 | 3,768,348 | 0.07 | 0.46  |
| 63 | 3,396  | -361   | 447,914 | 3,768,167 | 0.05 | 0.34  |
| 64 | 3,525  | -422   | 448,042 | 3,768,107 | 0.04 | 0.26  |
| 65 | 3,530  | -209   | 448,048 | 3,768,319 | 0.06 | 0.38  |
| 66 | 3,420  | -561   | 447,938 | 3,767,968 | 0.04 | 0.20  |
| 67 | 3,386  | 13     | 447,903 | 3,768,542 | 0.08 | 0.52  |
| 68 | 3,556  | 5      | 448,074 | 3,768,534 | 0.07 | 0.43  |
| 69 | 3,525  | 244    | 448,042 | 3,768,773 | 0.09 | 0.39  |
| 70 | 3,210  | 265    | 447,728 | 3,768,794 | 0.11 | 0.44  |
| 71 | 3,210  | 448    | 447,728 | 3,768,977 | 0.12 | 0.21  |
| 72 | 3,409  | 380    | 447,927 | 3,768,909 | 0.10 | 0.31  |
| 73 | 3,179  | 716    | 447,696 | 3,769,244 | 0.11 | -0.11 |
| 74 | 3,370  | 721    | 447,888 | 3,769,250 | 0.10 | -0.03 |
| 75 | 3,024  | 687    | 447,542 | 3,769,216 | 0.12 | -0.18 |
| 76 | 2,791  | 708    | 447,309 | 3,769,237 | 0.12 | -0.40 |
| 77 | -2,356 | 533    | 442,161 | 3,769,062 | 0.02 | 0.01  |
| 78 | -2,353 | 617    | 442,165 | 3,769,146 | 0.02 | 0.01  |
| 79 | -2,453 | 616    | 442,065 | 3,769,145 | 0.02 | 0.01  |
| 80 | -2,454 | 524    | 442,064 | 3,769,053 | 0.02 | 0.02  |
| 81 | -2,076 | 786    | 442,442 | 3,769,314 | 0.02 | 0.01  |
| 82 | -2,019 | 788    | 442,499 | 3,769,317 | 0.02 | 0.01  |
| 83 | -1,595 | 781    | 442,923 | 3,769,310 | 0.02 | 0.01  |
| 84 | -1,505 | 786    | 443,013 | 3,769,314 | 0.02 | 0.01  |
| 85 | -1,678 | 742    | 442,839 | 3,769,271 | 0.02 | 0.01  |
| 86 | -1,854 | 776    | 442,664 | 3,769,304 | 0.02 | 0.01  |

|     | ı      | 1     |         |           |      |       |
|-----|--------|-------|---------|-----------|------|-------|
| 87  | -1,965 | 776   | 442,553 | 3,769,305 | 0.02 | 0.01  |
| 88  | -1,911 | 775   | 442,606 | 3,769,304 | 0.02 | 0.01  |
| 89  | -1,394 | 986   | 443,124 | 3,769,515 | 0.02 | 0.01  |
| 90  | -1,282 | 993   | 443,236 | 3,769,522 | 0.02 | 0.01  |
| 91  | -1,186 | 1,005 | 443,332 | 3,769,534 | 0.02 | 0.01  |
| 92  | -1,181 | 959   | 443,337 | 3,769,488 | 0.02 | 0.01  |
| 93  | -1,186 | 914   | 443,331 | 3,769,442 | 0.02 | 0.01  |
| 94  | -1,189 | 871   | 443,329 | 3,769,400 | 0.02 | 0.01  |
| 95  | -1,292 | 880   | 443,226 | 3,769,409 | 0.02 | 0.01  |
| 96  | -1,286 | 918   | 443,232 | 3,769,447 | 0.02 | 0.01  |
| 97  | -1,401 | 898   | 443,117 | 3,769,427 | 0.02 | 0.01  |
| 98  | -1,066 | 901   | 443,451 | 3,769,429 | 0.02 | 0.01  |
| 99  | -1,060 | 991   | 443,458 | 3,769,520 | 0.02 | 0.01  |
| 100 | -1,068 | 1,059 | 443,450 | 3,769,588 | 0.02 | 0.01  |
| 101 | -966   | 1,080 | 443,552 | 3,769,609 | 0.02 | 0.01  |
| 102 | -948   | 976   | 443,570 | 3,769,505 | 0.02 | 0.01  |
| 103 | -1,011 | 926   | 443,507 | 3,769,454 | 0.02 | 0.01  |
| 104 | -999   | 874   | 443,519 | 3,769,402 | 0.02 | 0.01  |
| 105 | -934   | 915   | 443,584 | 3,769,444 | 0.02 | 0.01  |
| 106 | -736   | 929   | 443,781 | 3,769,458 | 0.03 | 0.00  |
| 107 | -789   | 911   | 443,729 | 3,769,439 | 0.03 | 0.00  |
| 108 | -831   | 1,001 | 443,687 | 3,769,530 | 0.02 | 0.01  |
| 109 | -797   | 1,056 | 443,721 | 3,769,585 | 0.02 | 0.01  |
| 110 | -725   | 1,051 | 443,793 | 3,769,579 | 0.02 | 0.01  |
| 111 | -724   | 1,131 | 443,794 | 3,769,660 | 0.02 | 0.01  |
| 112 | -796   | 1,116 | 443,721 | 3,769,644 | 0.02 | 0.01  |
| 113 | -799   | 1,176 | 443,719 | 3,769,704 | 0.02 | 0.01  |
| 114 | -671   | 1,113 | 443,847 | 3,769,642 | 0.02 | 0.01  |
| 115 | -303   | 1,090 | 444,215 | 3,769,619 | 0.03 | 0.00  |
| 116 | -284   | 1,041 | 444,234 | 3,769,570 | 0.03 | 0.00  |
| 117 | -233   | 1,064 | 444,285 | 3,769,592 | 0.03 | 0.00  |
| 118 | -149   | 1,112 | 444,368 | 3,769,641 | 0.03 | 0.00  |
| 119 | -76    | 1,151 | 444,442 | 3,769,680 | 0.03 | 0.00  |
| 120 | -176   | 1,178 | 444,341 | 3,769,707 | 0.03 | 0.00  |
| 121 | -231   | 1,163 | 444,286 | 3,769,692 | 0.03 | 0.00  |
| 122 | -285   | 1,237 | 444,233 | 3,769,766 | 0.03 | 0.00  |
| 123 | -380   | 1,200 | 444,138 | 3,769,729 | 0.03 | 0.00  |
| 124 | -390   | 828   | 444,128 | 3,769,357 | 0.04 | -0.01 |
| 125 | -516   | 1,087 | 444,001 | 3,769,616 | 0.03 | 0.00  |
| 126 | 279    | 1,124 | 444,797 | 3,769,653 | 0.04 | -0.01 |
| 127 | 440    | 1,149 | 444,957 | 3,769,677 | 0.04 | -0.01 |
| 128 | 1,137  | 966   | 445,654 | 3,769,495 | 0.07 | -0.20 |
| 129 | 1,116  | 869   | 445,634 | 3,769,398 | 0.08 | -0.29 |
| 130 | 1,051  | 1,171 | 445,569 | 3,769,699 | 0.05 | -0.07 |

| 131 | 1,606 | 847   | 446,124 | 3,769,376 | 0.10 | -0.61 |
|-----|-------|-------|---------|-----------|------|-------|
| 132 | 1,593 | 975   | 446,111 | 3,769,504 | 0.08 | -0.38 |
| 133 | 1,607 | 1,072 | 446,125 | 3,769,601 | 0.07 | -0.27 |
| 134 | 1,611 | 1,152 | 446,129 | 3,769,681 | 0.06 | -0.21 |
| 135 | 1,774 | 990   | 446,291 | 3,769,519 | 0.09 | -0.43 |
| 136 | 1,876 | 1,070 | 446,394 | 3,769,599 | 0.08 | -0.37 |
| 137 | 1,938 | 1,068 | 446,456 | 3,769,597 | 0.08 | -0.39 |
| 138 | 1,966 | 999   | 446,484 | 3,769,528 | 0.09 | -0.50 |
| 139 | 1,790 | 916   | 446,308 | 3,769,445 | 0.10 | -0.57 |
| 140 | 2,127 | 907   | 446,645 | 3,769,436 | 0.11 | -0.71 |
| 141 | 2,015 | 838   | 446,533 | 3,769,367 | 0.12 | -0.87 |
| 142 | 2,091 | 844   | 446,609 | 3,769,373 | 0.12 | -0.86 |
| 143 | 2,252 | 931   | 446,770 | 3,769,460 | 0.10 | -0.67 |
| 144 | 2,686 | 885   | 447,204 | 3,769,414 | 0.11 | -0.53 |
| 145 | 2,628 | 1,042 | 447,146 | 3,769,570 | 0.09 | -0.46 |
| 146 | 2,473 | 1,050 | 446,991 | 3,769,578 | 0.09 | -0.49 |
| 147 | 2,739 | 1,096 | 447,257 | 3,769,625 | 0.09 | -0.40 |

Health Impacts from Operational Activities Project Compared to Without Project – Offsite Worker - Chronic

| ID | X (m)  | Y (m)  | UTM X (m) | UTM Y (m) | Phase 1 | Phase 2 |
|----|--------|--------|-----------|-----------|---------|---------|
| 1  | 7      | -1,125 | 444,525   | 3,767,404 | 0.02    | 0.03    |
| 2  | -214   | -1,028 | 444,304   | 3,767,501 | 0.03    | 0.04    |
| 3  | -320   | -985   | 444,198   | 3,767,544 | 0.03    | 0.04    |
| 4  | -402   | -968   | 444,116   | 3,767,561 | 0.03    | 0.04    |
| 5  | -458   | -943   | 444,059   | 3,767,586 | 0.03    | 0.04    |
| 6  | -540   | -871   | 443,978   | 3,767,658 | 0.03    | 0.04    |
| 7  | -614   | -843   | 443,904   | 3,767,686 | 0.03    | 0.04    |
| 8  | -684   | -841   | 443,834   | 3,767,688 | 0.03    | 0.04    |
| 9  | -742   | -799   | 443,775   | 3,767,730 | 0.03    | 0.04    |
| 10 | -841   | -773   | 443,677   | 3,767,756 | 0.03    | 0.04    |
| 11 | -1,172 | -733   | 443,346   | 3,767,796 | 0.02    | 0.02    |
| 12 | -966   | -1,002 | 443,552   | 3,767,527 | 0.02    | 0.02    |
| 13 | -1,447 | -746   | 443,071   | 3,767,783 | 0.01    | 0.01    |
| 14 | -1,598 | -534   | 442,920   | 3,767,995 | 0.01    | 0.01    |
| 15 | -1,600 | -716   | 442,918   | 3,767,813 | 0.01    | 0.01    |
| 16 | -1,810 | -597   | 442,707   | 3,767,932 | 0.01    | 0.01    |
| 17 | -2,090 | -578   | 442,427   | 3,767,951 | 0.00    | 0.00    |
| 18 | -2,089 | -714   | 442,429   | 3,767,815 | 0.00    | 0.00    |
| 19 | -1,812 | -716   | 442,706   | 3,767,813 | 0.01    | 0.01    |
| 20 | -1,856 | -388   | 442,662   | 3,768,140 | 0.00    | 0.00    |
| 21 | -2,104 | -421   | 442,414   | 3,768,108 | 0.00    | 0.00    |
| 22 | -2,240 | -345   | 442,278   | 3,768,184 | 0.00    | 0.00    |
| 23 | -2,391 | -248   | 442,126   | 3,768,281 | 0.00    | 0.00    |
| 24 | -2,609 | -48    | 441,909   | 3,768,481 | 0.00    | 0.00    |
| 25 | -2,473 | -265   | 442,045   | 3,768,264 | 0.00    | 0.00    |
| 26 | -2,579 | -161   | 441,939   | 3,768,368 | 0.00    | 0.00    |
| 27 | 827    | -940   | 445,345   | 3,767,588 | 0.01    | 0.04    |
| 28 | 1,016  | -940   | 445,534   | 3,767,588 | 0.01    | 0.04    |
| 29 | 785    | -1,121 | 445,303   | 3,767,408 | 0.01    | 0.03    |
| 30 | 961    | -1,074 | 445,478   | 3,767,455 | 0.01    | 0.03    |
| 31 | 987    | -1,275 | 445,505   | 3,767,254 | 0.01    | 0.03    |
| 32 | 252    | -1,254 | 444,770   | 3,767,274 | 0.01    | 0.02    |
| 33 | 455    | -1,330 | 444,973   | 3,767,199 | 0.01    | 0.02    |
| 34 | 613    | -1,435 | 445,131   | 3,767,094 | 0.01    | 0.02    |
| 35 | 1,248  | -969   | 445,766   | 3,767,559 | 0.01    | 0.04    |
| 36 | 1,239  | -1,188 | 445,757   | 3,767,341 | 0.01    | 0.03    |
| 37 | 1,244  | -1,381 | 445,761   | 3,767,147 | 0.01    | 0.02    |
| 38 | 1,382  | -972   | 445,899   | 3,767,557 | 0.01    | 0.05    |
| 39 | 1,382  | -1,174 | 445,899   | 3,767,355 | 0.01    | 0.03    |
| 40 | 1,391  | -1,390 | 445,908   | 3,767,138 | 0.01    | 0.02    |
| 41 | 1,682  | -1,009 | 446,200   | 3,767,519 | 0.01    | 0.04    |
| 42 | 1,736  | -1,263 | 446,254   | 3,767,265 | 0.00    | 0.03    |

|    |        |        |         |           | I    |       |
|----|--------|--------|---------|-----------|------|-------|
| 43 | 2,602  | -579   | 447,119 | 3,767,950 | 0.01 | 0.05  |
| 44 | 2,599  | -760   | 447,117 | 3,767,769 | 0.00 | 0.03  |
| 45 | 2,782  | -579   | 447,300 | 3,767,950 | 0.01 | 0.04  |
| 46 | 2,785  | -749   | 447,303 | 3,767,780 | 0.00 | 0.02  |
| 47 | 3,005  | -705   | 447,523 | 3,767,824 | 0.00 | 0.02  |
| 48 | 2,442  | -946   | 446,959 | 3,767,583 | 0.00 | 0.02  |
| 49 | 2,586  | -954   | 447,104 | 3,767,575 | 0.00 | 0.02  |
| 50 | 2,769  | -951   | 447,287 | 3,767,578 | 0.00 | 0.01  |
| 51 | 2,982  | -951   | 447,499 | 3,767,578 | 0.00 | 0.01  |
| 52 | 2,463  | -1,087 | 446,980 | 3,767,442 | 0.00 | 0.02  |
| 53 | 2,623  | -1,090 | 447,140 | 3,767,439 | 0.00 | 0.01  |
| 54 | 2,811  | -1,087 | 447,329 | 3,767,442 | 0.00 | 0.01  |
| 55 | 2,434  | -1,252 | 446,952 | 3,767,276 | 0.00 | 0.01  |
| 56 | 2,628  | -1,266 | 447,145 | 3,767,263 | 0.00 | 0.01  |
| 57 | 2,795  | -1,252 | 447,313 | 3,767,276 | 0.00 | 0.01  |
| 58 | 2,035  | -1,507 | 446,553 | 3,767,022 | 0.00 | 0.01  |
| 59 | 2,114  | -1,653 | 446,632 | 3,766,875 | 0.00 | 0.01  |
| 60 | 2,083  | -985   | 446,600 | 3,767,544 | 0.00 | 0.04  |
| 61 | 2,415  | -1,425 | 446,933 | 3,767,103 | 0.00 | 0.01  |
| 62 | 3,404  | -181   | 447,922 | 3,768,348 | 0.01 | 0.04  |
| 63 | 3,396  | -361   | 447,914 | 3,768,167 | 0.01 | 0.03  |
| 64 | 3,525  | -422   | 448,042 | 3,768,107 | 0.00 | 0.02  |
| 65 | 3,530  | -209   | 448,048 | 3,768,319 | 0.01 | 0.04  |
| 66 | 3,420  | -561   | 447,938 | 3,767,968 | 0.00 | 0.02  |
| 67 | 3,386  | 13     | 447,903 | 3,768,542 | 0.01 | 0.05  |
| 68 | 3,556  | 5      | 448,074 | 3,768,534 | 0.01 | 0.04  |
| 69 | 3,525  | 244    | 448,042 | 3,768,773 | 0.01 | 0.04  |
| 70 | 3,210  | 265    | 447,728 | 3,768,794 | 0.01 | 0.04  |
| 71 | 3,210  | 448    | 447,728 | 3,768,977 | 0.01 | 0.02  |
| 72 | 3,409  | 380    | 447,927 | 3,768,909 | 0.01 | 0.03  |
| 73 | 3,179  | 716    | 447,696 | 3,769,244 | 0.01 | -0.01 |
| 74 | 3,370  | 721    | 447,888 | 3,769,250 | 0.01 | 0.00  |
| 75 | 3,024  | 687    | 447,542 | 3,769,216 | 0.01 | -0.02 |
| 76 | 2,791  | 708    | 447,309 | 3,769,237 | 0.01 | -0.04 |
| 77 | -2,356 | 533    | 442,161 | 3,769,062 | 0.00 | 0.00  |
| 78 | -2,353 | 617    | 442,165 | 3,769,146 | 0.00 | 0.00  |
| 79 | -2,453 | 616    | 442,065 | 3,769,145 | 0.00 | 0.00  |
| 80 | -2,454 | 524    | 442,064 | 3,769,053 | 0.00 | 0.00  |
| 81 | -2,076 | 786    | 442,442 | 3,769,314 | 0.00 | 0.00  |
| 82 | -2,019 | 788    | 442,499 | 3,769,317 | 0.00 | 0.00  |
| 83 | -1,595 | 781    | 442,923 | 3,769,310 | 0.00 | 0.00  |
| 84 | -1,505 | 786    | 443,013 | 3,769,314 | 0.00 | 0.00  |
| 85 | -1,678 | 742    | 442,839 | 3,769,271 | 0.00 | 0.00  |
| 86 | -1,854 | 776    | 442,664 | 3,769,304 | 0.00 | 0.00  |

| 87  | -1,965 | 776   | 442,553 | 3,769,305 | 0.00 | 0.00  |
|-----|--------|-------|---------|-----------|------|-------|
| 88  | -1,911 | 775   | 442,606 | 3,769,304 | 0.00 | 0.00  |
| 89  | -1,394 | 986   | 443,124 | 3,769,515 | 0.00 | 0.00  |
| 90  | -1,282 | 993   | 443,236 | 3,769,522 | 0.00 | 0.00  |
| 91  | -1,186 | 1,005 | 443,332 | 3,769,534 | 0.00 | 0.00  |
| 92  | -1,181 | 959   | 443,337 | 3,769,488 | 0.00 | 0.00  |
| 93  | -1,186 | 914   | 443,331 | 3,769,442 | 0.00 | 0.00  |
| 94  | -1,189 | 871   | 443,329 | 3,769,400 | 0.00 | 0.00  |
| 95  | -1,292 | 880   | 443,226 | 3,769,409 | 0.00 | 0.00  |
| 96  | -1,286 | 918   | 443,232 | 3,769,447 | 0.00 | 0.00  |
| 97  | -1,401 | 898   | 443,117 | 3,769,427 | 0.00 | 0.00  |
| 98  | -1,066 | 901   | 443,451 | 3,769,429 | 0.00 | 0.00  |
| 99  | -1,060 | 991   | 443,458 | 3,769,520 | 0.00 | 0.00  |
| 100 | -1,068 | 1,059 | 443,450 | 3,769,588 | 0.00 | 0.00  |
| 101 | -966   | 1,080 | 443,552 | 3,769,609 | 0.00 | 0.00  |
| 102 | -948   | 976   | 443,570 | 3,769,505 | 0.00 | 0.00  |
| 103 | -1,011 | 926   | 443,507 | 3,769,454 | 0.00 | 0.00  |
| 104 | -999   | 874   | 443,519 | 3,769,402 | 0.00 | 0.00  |
| 105 | -934   | 915   | 443,584 | 3,769,444 | 0.00 | 0.00  |
| 106 | -736   | 929   | 443,781 | 3,769,458 | 0.00 | 0.00  |
| 107 | -789   | 911   | 443,729 | 3,769,439 | 0.00 | 0.00  |
| 108 | -831   | 1,001 | 443,687 | 3,769,530 | 0.00 | 0.00  |
| 109 | -797   | 1,056 | 443,721 | 3,769,585 | 0.00 | 0.00  |
| 110 | -725   | 1,051 | 443,793 | 3,769,579 | 0.00 | 0.00  |
| 111 | -724   | 1,131 | 443,794 | 3,769,660 | 0.00 | 0.00  |
| 112 | -796   | 1,116 | 443,721 | 3,769,644 | 0.00 | 0.00  |
| 113 | -799   | 1,176 | 443,719 | 3,769,704 | 0.00 | 0.00  |
| 114 | -671   | 1,113 | 443,847 | 3,769,642 | 0.00 | 0.00  |
| 115 | -303   | 1,090 | 444,215 | 3,769,619 | 0.00 | 0.00  |
| 116 | -284   | 1,041 | 444,234 | 3,769,570 | 0.00 | 0.00  |
| 117 | -233   | 1,064 | 444,285 | 3,769,592 | 0.00 | 0.00  |
| 118 | -149   | 1,112 | 444,368 | 3,769,641 | 0.00 | 0.00  |
| 119 | -76    | 1,151 | 444,442 | 3,769,680 | 0.00 | 0.00  |
| 120 | -176   | 1,178 | 444,341 | 3,769,707 | 0.00 | 0.00  |
| 121 | -231   | 1,163 | 444,286 | 3,769,692 | 0.00 | 0.00  |
| 122 | -285   | 1,237 | 444,233 | 3,769,766 | 0.00 | 0.00  |
| 123 | -380   | 1,200 | 444,138 | 3,769,729 | 0.00 | 0.00  |
| 124 | -390   | 828   | 444,128 | 3,769,357 | 0.00 | 0.00  |
| 125 | -516   | 1,087 | 444,001 | 3,769,616 | 0.00 | 0.00  |
| 126 | 279    | 1,124 | 444,797 | 3,769,653 | 0.00 | 0.00  |
| 127 | 440    | 1,149 | 444,957 | 3,769,677 | 0.00 | 0.00  |
| 128 | 1,137  | 966   | 445,654 | 3,769,495 | 0.01 | -0.02 |
| 129 | 1,116  | 869   | 445,634 | 3,769,398 | 0.01 | -0.03 |
| 130 | 1,051  | 1,171 | 445,569 | 3,769,699 | 0.01 | -0.01 |

| 131 | 1,606 | 847   | 446,124 | 3,769,376 | 0.01 | -0.06 |
|-----|-------|-------|---------|-----------|------|-------|
| 132 | 1,593 | 975   | 446,111 | 3,769,504 | 0.01 | -0.04 |
| 133 | 1,607 | 1,072 | 446,125 | 3,769,601 | 0.01 | -0.03 |
| 134 | 1,611 | 1,152 | 446,129 | 3,769,681 | 0.01 | -0.02 |
| 135 | 1,774 | 990   | 446,291 | 3,769,519 | 0.01 | -0.04 |
| 136 | 1,876 | 1,070 | 446,394 | 3,769,599 | 0.01 | -0.04 |
| 137 | 1,938 | 1,068 | 446,456 | 3,769,597 | 0.01 | -0.04 |
| 138 | 1,966 | 999   | 446,484 | 3,769,528 | 0.01 | -0.05 |
| 139 | 1,790 | 916   | 446,308 | 3,769,445 | 0.01 | -0.06 |
| 140 | 2,127 | 907   | 446,645 | 3,769,436 | 0.01 | -0.07 |
| 141 | 2,015 | 838   | 446,533 | 3,769,367 | 0.01 | -0.08 |
| 142 | 2,091 | 844   | 446,609 | 3,769,373 | 0.01 | -0.08 |
| 143 | 2,252 | 931   | 446,770 | 3,769,460 | 0.01 | -0.06 |
| 144 | 2,686 | 885   | 447,204 | 3,769,414 | 0.01 | -0.05 |
| 145 | 2,628 | 1,042 | 447,146 | 3,769,570 | 0.01 | -0.05 |
| 146 | 2,473 | 1,050 | 446,991 | 3,769,578 | 0.01 | -0.05 |
| 147 | 2,739 | 1,096 | 447,257 | 3,769,625 | 0.01 | -0.04 |

Health Impacts from Operational Activities Project Compared to Without Project – Offsite Worker - Acute

| ID | X (m)  | Y (m)  | UTM X (m) | UTM Y (m) | Phase 1 | Phase 2 |
|----|--------|--------|-----------|-----------|---------|---------|
| 1  | 7      | -1,125 | 444,525   | 3,767,404 | 0.08    | 0.09    |
| 2  | -214   | -1,028 | 444,304   | 3,767,501 | 0.05    | 0.15    |
| 3  | -320   | -985   | 444,198   | 3,767,544 | 0.09    | 0.18    |
| 4  | -402   | -968   | 444,116   | 3,767,561 | 0.11    | 0.17    |
| 5  | -458   | -943   | 444,059   | 3,767,586 | 0.11    | 0.16    |
| 6  | -540   | -871   | 443,978   | 3,767,658 | 0.14    | 0.11    |
| 7  | -614   | -843   | 443,904   | 3,767,686 | 0.16    | 0.09    |
| 8  | -684   | -841   | 443,834   | 3,767,688 | 0.17    | 0.07    |
| 9  | -742   | -799   | 443,775   | 3,767,730 | 0.19    | 0.06    |
| 10 | -841   | -773   | 443,677   | 3,767,756 | 0.21    | 0.06    |
| 11 | -1,172 | -733   | 443,346   | 3,767,796 | 0.19    | 0.10    |
| 12 | -966   | -1,002 | 443,552   | 3,767,527 | 0.14    | 0.04    |
| 13 | -1,447 | -746   | 443,071   | 3,767,783 | 0.08    | 0.13    |
| 14 | -1,598 | -534   | 442,920   | 3,767,995 | 0.11    | 0.18    |
| 15 | -1,600 | -716   | 442,918   | 3,767,813 | 0.03    | 0.15    |
| 16 | -1,810 | -597   | 442,707   | 3,767,932 | 0.08    | 0.14    |
| 17 | -2,090 | -578   | 442,427   | 3,767,951 | 0.07    | 0.10    |
| 18 | -2,089 | -714   | 442,429   | 3,767,815 | 0.04    | 0.13    |
| 19 | -1,812 | -716   | 442,706   | 3,767,813 | 0.03    | 0.14    |
| 20 | -1,856 | -388   | 442,662   | 3,768,140 | 0.11    | 0.20    |
| 21 | -2,104 | -421   | 442,414   | 3,768,108 | 0.09    | 0.15    |
| 22 | -2,240 | -345   | 442,278   | 3,768,184 | 0.13    | 0.14    |
| 23 | -2,391 | -248   | 442,126   | 3,768,281 | 0.14    | 0.12    |
| 24 | -2,609 | -48    | 441,909   | 3,768,481 | 0.12    | 0.13    |
| 25 | -2,473 | -265   | 442,045   | 3,768,264 | 0.13    | 0.12    |
| 26 | -2,579 | -161   | 441,939   | 3,768,368 | 0.13    | 0.12    |
| 27 | 827    | -940   | 445,345   | 3,767,588 | -0.02   | 0.14    |
| 28 | 1,016  | -940   | 445,534   | 3,767,588 | 0.00    | 0.08    |
| 29 | 785    | -1,121 | 445,303   | 3,767,408 | -0.02   | 0.08    |
| 30 | 961    | -1,074 | 445,478   | 3,767,455 | -0.02   | 0.03    |
| 31 | 987    | -1,275 | 445,505   | 3,767,254 | -0.04   | -0.07   |
| 32 | 252    | -1,254 | 444,770   | 3,767,274 | -0.02   | 0.05    |
| 33 | 455    | -1,330 | 444,973   | 3,767,199 | -0.01   | 0.04    |
| 34 | 613    | -1,435 | 445,131   | 3,767,094 | -0.03   | 0.00    |
| 35 | 1,248  | -969   | 445,766   | 3,767,559 | -0.03   | -0.02   |
| 36 | 1,239  | -1,188 | 445,757   | 3,767,341 | -0.04   | -0.07   |
| 37 | 1,244  | -1,381 | 445,761   | 3,767,147 | -0.03   | -0.05   |
| 38 | 1,382  | -972   | 445,899   | 3,767,557 | -0.04   | -0.03   |
| 39 | 1,382  | -1,174 | 445,899   | 3,767,355 | -0.02   | -0.01   |
| 40 | 1,391  | -1,390 | 445,908   | 3,767,138 | -0.01   | 0.01    |
| 41 | 1,682  | -1,009 | 446,200   | 3,767,519 | 0.03    | 0.18    |
| 42 | 1,736  | -1,263 | 446,254   | 3,767,265 | 0.02    | 0.10    |

|    | 1      |        |         | 1         | I    | 1     |
|----|--------|--------|---------|-----------|------|-------|
| 43 | 2,602  | -579   | 447,119 | 3,767,950 | 0.17 | 0.46  |
| 44 | 2,599  | -760   | 447,117 | 3,767,769 | 0.02 | 0.19  |
| 45 | 2,782  | -579   | 447,300 | 3,767,950 | 0.15 | 0.37  |
| 46 | 2,785  | -749   | 447,303 | 3,767,780 | 0.09 | 0.22  |
| 47 | 3,005  | -705   | 447,523 | 3,767,824 | 0.13 | 0.28  |
| 48 | 2,442  | -946   | 446,959 | 3,767,583 | 0.01 | 0.09  |
| 49 | 2,586  | -954   | 447,104 | 3,767,575 | 0.01 | 0.10  |
| 50 | 2,769  | -951   | 447,287 | 3,767,578 | 0.02 | 0.11  |
| 51 | 2,982  | -951   | 447,499 | 3,767,578 | 0.01 | 0.08  |
| 52 | 2,463  | -1,087 | 446,980 | 3,767,442 | 0.03 | 0.07  |
| 53 | 2,623  | -1,090 | 447,140 | 3,767,439 | 0.01 | 0.04  |
| 54 | 2,811  | -1,087 | 447,329 | 3,767,442 | 0.02 | 0.07  |
| 55 | 2,434  | -1,252 | 446,952 | 3,767,276 | 0.04 | 0.06  |
| 56 | 2,628  | -1,266 | 447,145 | 3,767,263 | 0.02 | 0.04  |
| 57 | 2,795  | -1,252 | 447,313 | 3,767,276 | 0.02 | 0.02  |
| 58 | 2,035  | -1,507 | 446,553 | 3,767,022 | 0.01 | 0.03  |
| 59 | 2,114  | -1,653 | 446,632 | 3,766,875 | 0.02 | 0.03  |
| 60 | 2,083  | -985   | 446,600 | 3,767,544 | 0.06 | 0.13  |
| 61 | 2,415  | -1,425 | 446,933 | 3,767,103 | 0.04 | 0.07  |
| 62 | 3,404  | -181   | 447,922 | 3,768,348 | 0.09 | -0.08 |
| 63 | 3,396  | -361   | 447,914 | 3,768,167 | 0.04 | -0.10 |
| 64 | 3,525  | -422   | 448,042 | 3,768,107 | 0.03 | -0.10 |
| 65 | 3,530  | -209   | 448,048 | 3,768,319 | 0.08 | -0.07 |
| 66 | 3,420  | -561   | 447,938 | 3,767,968 | 0.04 | -0.04 |
| 67 | 3,386  | 13     | 447,903 | 3,768,542 | 0.05 | -0.02 |
| 68 | 3,556  | 5      | 448,074 | 3,768,534 | 0.06 | 0.00  |
| 69 | 3,525  | 244    | 448,042 | 3,768,773 | 0.03 | -0.05 |
| 70 | 3,210  | 265    | 447,728 | 3,768,794 | 0.03 | -0.08 |
| 71 | 3,210  | 448    | 447,728 | 3,768,977 | 0.01 | -0.09 |
| 72 | 3,409  | 380    | 447,927 | 3,768,909 | 0.01 | -0.08 |
| 73 | 3,179  | 716    | 447,696 | 3,769,244 | 0.01 | -0.05 |
| 74 | 3,370  | 721    | 447,888 | 3,769,250 | 0.01 | -0.03 |
| 75 | 3,024  | 687    | 447,542 | 3,769,216 | 0.01 | -0.07 |
| 76 | 2,791  | 708    | 447,309 | 3,769,237 | 0.04 | -0.12 |
| 77 | -2,356 | 533    | 442,161 | 3,769,062 | 0.01 | -0.09 |
| 78 | -2,353 | 617    | 442,165 | 3,769,146 | 0.02 | -0.06 |
| 79 | -2,453 | 616    | 442,065 | 3,769,145 | 0.02 | -0.06 |
| 80 | -2,454 | 524    | 442,064 | 3,769,053 | 0.00 | -0.09 |
| 81 | -2,076 | 786    | 442,442 | 3,769,314 | 0.06 | -0.04 |
| 82 | -2,019 | 788    | 442,499 | 3,769,317 | 0.06 | -0.04 |
| 83 | -1,595 | 781    | 442,923 | 3,769,310 | 0.05 | -0.07 |
| 84 | -1,505 | 786    | 443,013 | 3,769,314 | 0.05 | -0.07 |
| 85 | -1,678 | 742    | 442,839 | 3,769,271 | 0.06 | -0.08 |
| 86 | -1,854 | 776    | 442,664 | 3,769,304 | 0.06 | -0.05 |

|     | ı      | 1     |         | I         | 1     | I     |
|-----|--------|-------|---------|-----------|-------|-------|
| 87  | -1,965 | 776   | 442,553 | 3,769,305 | 0.06  | -0.04 |
| 88  | -1,911 | 775   | 442,606 | 3,769,304 | 0.06  | -0.04 |
| 89  | -1,394 | 986   | 443,124 | 3,769,515 | 0.03  | 0.01  |
| 90  | -1,282 | 993   | 443,236 | 3,769,522 | 0.04  | 0.01  |
| 91  | -1,186 | 1,005 | 443,332 | 3,769,534 | 0.04  | 0.01  |
| 92  | -1,181 | 959   | 443,337 | 3,769,488 | 0.04  | 0.01  |
| 93  | -1,186 | 914   | 443,331 | 3,769,442 | 0.04  | -0.01 |
| 94  | -1,189 | 871   | 443,329 | 3,769,400 | 0.04  | -0.03 |
| 95  | -1,292 | 880   | 443,226 | 3,769,409 | 0.04  | -0.03 |
| 96  | -1,286 | 918   | 443,232 | 3,769,447 | 0.04  | -0.01 |
| 97  | -1,401 | 898   | 443,117 | 3,769,427 | 0.03  | -0.03 |
| 98  | -1,066 | 901   | 443,451 | 3,769,429 | 0.04  | -0.01 |
| 99  | -1,060 | 991   | 443,458 | 3,769,520 | 0.04  | 0.01  |
| 100 | -1,068 | 1,059 | 443,450 | 3,769,588 | 0.03  | 0.01  |
| 101 | -966   | 1,080 | 443,552 | 3,769,609 | 0.02  | 0.01  |
| 102 | -948   | 976   | 443,570 | 3,769,505 | 0.03  | 0.01  |
| 103 | -1,011 | 926   | 443,507 | 3,769,454 | 0.04  | 0.01  |
| 104 | -999   | 874   | 443,519 | 3,769,402 | 0.04  | -0.02 |
| 105 | -934   | 915   | 443,584 | 3,769,444 | 0.03  | 0.01  |
| 106 | -736   | 929   | 443,781 | 3,769,458 | -0.01 | 0.01  |
| 107 | -789   | 911   | 443,729 | 3,769,439 | 0.02  | 0.01  |
| 108 | -831   | 1,001 | 443,687 | 3,769,530 | 0.01  | 0.01  |
| 109 | -797   | 1,056 | 443,721 | 3,769,585 | -0.02 | 0.00  |
| 110 | -725   | 1,051 | 443,793 | 3,769,579 | -0.02 | -0.01 |
| 111 | -724   | 1,131 | 443,794 | 3,769,660 | -0.02 | -0.02 |
| 112 | -796   | 1,116 | 443,721 | 3,769,644 | -0.02 | -0.01 |
| 113 | -799   | 1,176 | 443,719 | 3,769,704 | -0.02 | -0.02 |
| 114 | -671   | 1,113 | 443,847 | 3,769,642 | -0.02 | -0.03 |
| 115 | -303   | 1,090 | 444,215 | 3,769,619 | 0.00  | -0.06 |
| 116 | -284   | 1,041 | 444,234 | 3,769,570 | 0.00  | -0.06 |
| 117 | -233   | 1,064 | 444,285 | 3,769,592 | 0.00  | -0.06 |
| 118 | -149   | 1,112 | 444,368 | 3,769,641 | 0.01  | -0.06 |
| 119 | -76    | 1,151 | 444,442 | 3,769,680 | 0.01  | -0.07 |
| 120 | -176   | 1,178 | 444,341 | 3,769,707 | 0.01  | -0.06 |
| 121 | -231   | 1,163 | 444,286 | 3,769,692 | 0.00  | -0.06 |
| 122 | -285   | 1,237 | 444,233 | 3,769,766 | 0.00  | -0.06 |
| 123 | -380   | 1,200 | 444,138 | 3,769,729 | 0.00  | -0.05 |
| 124 | -390   | 828   | 444,128 | 3,769,357 | -0.03 | -0.04 |
| 125 | -516   | 1,087 | 444,001 | 3,769,616 | -0.01 | -0.04 |
| 126 | 279    | 1,124 | 444,797 | 3,769,653 | 0.01  | -0.15 |
| 127 | 440    | 1,149 | 444,957 | 3,769,677 | 0.00  | -0.20 |
| 128 | 1,137  | 966   | 445,654 | 3,769,495 | 0.01  | -0.19 |
| 129 | 1,116  | 869   | 445,634 | 3,769,398 | 0.01  | -0.22 |
| 130 | 1,051  | 1,171 | 445,569 | 3,769,699 | 0.01  | -0.08 |

| 131 | 1,606 | 847   | 446,124 | 3,769,376 | 0.00 | -0.60 |
|-----|-------|-------|---------|-----------|------|-------|
| 132 | 1,593 | 975   | 446,111 | 3,769,504 | 0.00 | -0.53 |
| 133 | 1,607 | 1,072 | 446,125 | 3,769,601 | 0.00 | -0.49 |
| 134 | 1,611 | 1,152 | 446,129 | 3,769,681 | 0.00 | -0.45 |
| 135 | 1,774 | 990   | 446,291 | 3,769,519 | 0.01 | -0.41 |
| 136 | 1,876 | 1,070 | 446,394 | 3,769,599 | 0.01 | -0.26 |
| 137 | 1,938 | 1,068 | 446,456 | 3,769,597 | 0.01 | -0.16 |
| 138 | 1,966 | 999   | 446,484 | 3,769,528 | 0.03 | -0.20 |
| 139 | 1,790 | 916   | 446,308 | 3,769,445 | 0.03 | -0.40 |
| 140 | 2,127 | 907   | 446,645 | 3,769,436 | 0.06 | -0.24 |
| 141 | 2,015 | 838   | 446,533 | 3,769,367 | 0.06 | -0.29 |
| 142 | 2,091 | 844   | 446,609 | 3,769,373 | 0.06 | -0.28 |
| 143 | 2,252 | 931   | 446,770 | 3,769,460 | 0.06 | -0.24 |
| 144 | 2,686 | 885   | 447,204 | 3,769,414 | 0.06 | -0.16 |
| 145 | 2,628 | 1,042 | 447,146 | 3,769,570 | 0.05 | -0.19 |
| 146 | 2,473 | 1,050 | 446,991 | 3,769,578 | 0.05 | -0.19 |
| 147 | 2,739 | 1,096 | 447,257 | 3,769,625 | 0.05 | -0.17 |

## Attachment D

# **Electronic Modeling Files (upon request)**

Two types of air quality analysis were performed in support of the SACC Project – emission inventories and dispersion analysis. The emission inventories provide an indication of total air pollutant emissions (carbon monoxide, nitrogen oxides, sulfur oxides, volatile organic compounds, particulate matter less than or equal to 10 micrometers, and particulate matter less than or equal to 2.5 micrometers) with the Baseline Condition, 2025 (Phase 1), and 2029 (Phase 2) for construction and aircraft operations.

The dispersion modeling analysis evaluates local criteria pollutant concentrations due to aircraft-related emission sources for direct comparison to the Ambient Air Quality Standards for carbon monoxide, nitrogen dioxide, sulfur oxides, particulate matter less than or equal to 10 micrometers, and particulate matter less than or equal to 2.5 micrometers on and in the vicinity of the Airport.

#### Construction

CALEEMOD Emissions Inventory
Phase 1 – Annual, Summer, Winter
Phase 2 – Annual, Summer, Winter
Recycling Plant Onsite Emission Sources

AERMOD AAQS Dispersion Modeling Input/Output Input/Output (at unit emission rate of 1 g/s)
AERMOD HRA Dispersion Modeling Input/Output Input/Output (at unit emission rate of 1 g/s)

## **Operations**

AEDT Emission inventory
2021 Baseline Condition
2025 No Action
2029 No Action
Phase 1 SACC
Phase 2 SACC

AEDT Dispersion Modeling Input/Output
ONT 2021 Baseline
ONT 2025 No Action
ONT 2025 No Action with SACC
ONT 2029 No Action
ONT 2029 No Action with SACC

AERMOD AAQS Dispersion Modeling Input/Output

Input/Output including plot files for CO, NO2, SO2, PM10, and PM2.5 (at modeled emission rates)

### AERMOD HRA Dispersion Modeling Input/Output

Input/Output including plot files for VOC (at modeled emission rates)

ONT 2021 Baseline

ONT 2025 No Action

ONT 2025 No Action with SACC

ONT 2029 No Action

ONT 2029 No Action with SACC

#### HARP Input/Output

ONT 2021 Baseline

ONT 2025 No Action

ONT 2025 No Action with SACC

ONT 2029 No Action

ONT 2029 No Action with SACC